2020-21 VIRGINIA MEN'S BASKETBALL · GAME 19 AT FLORIDA STATE · TALLAHASSEE, FLA. (DONALD L. TUCKER CENTER)

KGIN

VIRGINIA ATHLETICS MEDIA RELATIONS 295 Massie Road, Room 154 Charlottesville, VA 22904 Men's Basketball Contact: Frich Bacher 0: (434) 982-5530 C: (720) 318-5538 E-mail: bacher@virginia.edu Web: VirginiaSports.com Twitter: @UVAMensHoops, @ErichJBacher

23 NCAA TOURNAMENT APPEARANCES · 2019 NCAA CHAMPIONS · 3 NCAA FINAL FOURS · 11 ALL-AMERICANS · 26 ALL-ACC FIRST TEAM SELECTIONS

GAME INFORMATION

Date / Time: Monday, Feb. 15, 2021 / 7 p.m. Site: Tallahassee, Fla. / Donald L. Tucker Center (12,100) TV: ESPN: Online: WatchESPN.com Sean McDonough & Jay Bilas ESPN Radio: Sean Kelley & Bob Valvano Radio: Virginia Sports Radio Network Dave Koehn & Jimmy Miller Satellite Radio: Sirius (138), XM (193), Internet (955) Live Stats: VirginiaSports.com Twitter: @UVAMensHoops Virginia vs. Florida State: 26-26 Charlottesville: 16-9 (6-4 John Paul Jones Arena) Tallahassee: 8-16 (8-16 Tucker Center) Neutral: 2-1 First: Jan. 4, 1992 (W, 77-68 OT in Tallahassee) Last: Jan. 28, 2020 (W, 56-51 in Charlottesville) Winning Streak: Virginia, 1 game

| 2020-21 SCHEDULE/RESULTS - 15-3, 11-1 ACC | | | | | | |
|---|-----------------------------------|-------|-------------|--|--|--|
| Date | Opponent | TV | Time/Result | | | |
| Nov. 25 | [4] vs. Towson ^ | TBA | W, 89-54 | | | |
| Nov. 27 | [4] vs. San Francisco ^ | ESPN | L, 61-60 | | | |
| Dec. 1 | [15] St. Francis (Pa.) | ACCN | W, 76-51 | | | |
| Dec. 4 | [15] Kent State | ACCN | W, 71-64 ot | | | |
| Dec. 9 | [18] Michigan St. (4) % | ESPN | Postponed | | | |
| Dec. 16 | [17] at Wake Forest * | ACCN | Postponed | | | |
| Dec. 19 | [17] vs. Villanova (7) # | FOX | Canceled | | | |
| Dec. 22 | [16] William & Mary | ACCN | W, 76-40 | | | |
| Dec. 26 | [16] vs. Gonzaga (1) & | CBS | L, 98-75 | | | |
| Dec. 30 | [23] at Notre Dame * | ACCN | W, 66-57 | | | |
| Jan. 2 | [23] Virginia Tech (24) * | ACCN | Postponed | | | |
| Jan. 6 | [22] Wake Forest * | RSN | W, 70-61 | | | |
| Jan. 9 | [22] at Boston College * | ACCN | W, 61-49 | | | |
| Jan. 13 | [18] Notre Dame * | ACCN | W, 80-68 | | | |
| Jan. 16 | [18] at Clemson (12) * | ESPN | W, 85-50 | | | |
| Jan. 23 | [13] Georgia Tech * | ACCN | W, 64-62 | | | |
| Jan. 25 | [8] Syracuse * | ESPN | W, 81-58 | | | |
| Jan. 30 | [8] at Virginia Tech (20) * | | L, 65-51 | | | |
| Feb. 3 | [14] at NC State * | ACCN | W, 64-57 | | | |
| Feb. 6 | [14] Pitt * | ESPN | W, 73-66 | | | |
| Feb. 10 | [9] at Georgia Tech * | RSN | W, 57-49 | | | |
| Feb. 13 | [9] No. Carolina (RV) * | ESPN | W, 60-48 | | | |
| Feb. 15 | [9] at Florida St. (17) * | ESPN | 7 p.m. | | | |
| Feb. 20 | [9] at Duke * | ESPN | 8 p.m. | | | |
| Feb. 24 | NC State * | ACCN | 6:30 p.m. | | | |
| Mar. 1 | Miami * | ESPN/ | · · | | | |
| Mar. 6 | at Louisville * | ESPN/ | | | | |
| Mar. 10-14 | Mar. 10-14 ACC Tournament TBA TBA | | | | | |

Home Games in Bold

^ - Bubbleville, Uncasville, Conn.

- # Madison Square Garden, New York, N.Y.
- % ACC/B1G Challenge
- * ACC game
- All Times Eastern

PRONUNCIATION GUIDE

| Juh-Bree Ab-der Ruh-heem |
|--------------------------|
| Key-Hey |
| Cuh-FAR-oh |
| How-Zer |
| More-SELL |
| Thomas Wool-duh-TEN-sigh |
| |



[9/9] VIRGINIA CAVALIERS (15-3, 11-1 ACC)

Head Coach: Tony Bennett (Green Bay, 1992)

Virginia: 292-99 (12th season), Career: 361-132 (15th season)

[17/19] FLORIDA STATE (11-3, 7-2 ACC)

Head Coach: Leonard Hamilton (Tennessee-Martin, 1971) Florida State: 371-224 (19th season), Career: 571-434 (33rd season)

FOR OPENERS

No. 9 Virginia (15-3, 11-1 ACC) travels to No. 17 Florida State (11-3, 7-2 ACC) in ACC action on Monday, Feb. 15. UVA is first in the ACC at 11-1, while FSU is second at 7-2.

· UVA makes its second appearance on ESPN/ACC Big Monday, defeating Syracuse 81-58 on Jan. 25.

- As of Feb. 14, Virginia ranks second nationally in personal fouls per game (12.7), third in turnovers per game (9.3), fourth in scoring defense (58.8) and 3-point field goal percentage (39.9), fifth in free throw percentage (80.0%), 11th in assist/turnover ratio (1.5) and 18th in field goal percentage (49%). · UVA is 5-1 in true road games (all in league play).

HOO ARE THESE CAVALIERS?

· Kihei Clark, Sam Hauser and Jay Huff lead the Cavaliers into action at Florida State.

· Clark, who has handed out six or more assists in six contests. has averaged 9.8 points and team-high 4.6 assists.

· Hauser leads the team in scoring (15.1 ppg) and rebound-

ing (7.1 rpg), and is shooting 51 percent from the field, 43.9 percent from 3-point range and 82.8 percent from the foul line. · Huff leads the team in blocked shots (2.4 bpg) and is second

in scoring (13.4 ppg) and rebounding (6.4 rpg).

• Trey Murphy III (11.5 ppg) leads UVA in free throw shooting (90.3%) and 3-point shooting (48.8%), and is second with 39 3-pointers.

· Reece Beekman has a team-high 25 steals, 52 assists and 58 rebounds.

• Tomas Woldetensae (41.5 3FG%) provides bench scoring, while Casey Morsell (5.1 ppg) is UVA's top perimeter defender.

· Justin McKoy (3.4 ppg and 2.8 rpg) and Kadin Shedrick (2.8 ppg & 2.3 rpg) have added depth, while Kody Stattmann (4.7 ppg, 2.3 rpg) remains sidelined with a non-COVID-19 related cardiac issue.

GETTING OFFENSIVE IN 2020

· Virginia has scored 70 or more points in 10 games (9-1) and is averaging 69.9 points per game.

 \cdot UVA is shooting 49 percent from the field, best since 49.1 percent in 2015-16.

· UVA's 89 points against Towson were its most since scoring 100 against Marshall during the 2018-19 season.

· UVA ranks fourth nationally in 3-point field goal percentage (39.9%), fifth in free throw percentage (80%) and 19th in field goal percentage (49.0%).

· UVA's 80 percent free throw shooting is its best in school history, while its 39.9 percent 3-point shooting ranks second.

| VIRGINIA'S STARTING LINEUP VS. NORTH CAROLINA (2/13/21) | | | | | | | |
|---|-----|--|-------|------|-----|------|--|
| Pos. | No. | Player (Hometown) | Yr. | Ht. | Ŵt. | PPG | |
| G | 0 | Kihei Clark (Woodland Hills, Calif.) | Jr. | 5-9 | 160 | 9.8 | |
| G | 2 | Reece Beekman (Baton Rouge, La.) | Fr. | 6-3 | 174 | 5.6 | |
| G | 25 | Trey Murphy III (Durham, N.C.) | Jr. | 6-9 | 206 | 11.5 | |
| F | 10 | Sam Hauser (Stevens Point, Wis.) | R-Sr. | 6-8 | 218 | 15.1 | |
| F | 30 | Jay Huff (Durham, N.C.) R-Sr. 7-1 240 13 | | | | | |
| 0FF | THE | BENCH | | | | | |
| G | 53 | Tomas Woldetensae (Bologna, Italy) | Sr. | 6-5 | 197 | 4.1 | |
| G | 13 | Casey Morsell (Fort Washington, Md.) | So. | 6-3 | 196 | 5.1 | |
| С | 22 | Francisco Caffaro (Sante Fe, Argentina) | R-So. | 7-0 | 250 | 1.1 | |
| F | 21 | Kadin Shedrick (Raleigh, N.C.) | R-Fr. | 6-11 | 216 | 2.8 | |
| F | 4 | Justin McKoy (Cary, N.C.) | So. | 6-8 | 215 | 3.4 | |

A WIN VS. FLORIDA STATE WOULD GIVE UVA:

- Twelve or more ACC wins for the fourth straight year.
- · A two-game winning streak vs. the Seminoles.
- · A five-game winning streak overall. · A 6-1 road record (all in ACC play).

ALL-TIME VS. FLORIDA STATE

· Virginia is 26-26 all-time vs. Florida State, including an 8-16 mark in Tallahassee, in a series that began in 1991-92. · UVA split a two-game series last season against the Seminoles, losing 54-50 in Tallahassee and winning 61-56 at JPJ.

- The Cavaliers are 2-3 in their last five games at Tucker Center.
- · UVA has won eight of the last 12 meetings between the teams.
- · UVA has limited Florida State to fewer than 70 points in each of
- the last 19 meetings.
- · Head coach Tony Bennett is 9-9 all-time vs. Florida State.

LAST TIME VS. THE SEMINOLES

· Mamadi Diakite scored 19 points and Kihei Clark added 15 as Virginia upset then-No. 5 Florida State 61-56 on Jan. 28 at JPJ. · Braxton Key added 13 points and nine rebounds as Virginia (14-6, 6-4 ACC) improved to 2-1 against ranked foes.

· Florida State started the game on an 8-0 run and led 28-27 at halftime.

· Virginia limited the Seminoles to 38.9 percent field goal shooting and owned a 24-20 advantage on points in the paint.

Virginia converted a season-high 20 free throws in the win.

UVA VS. RANKED OPPONENTS

· UVA is 1-2 vs. ranked opponents, dropping a 98-75 decision to top-ranked Gonzaga, defeating then-No. 12 Clemson and losing at then-No. 20 Virginia Tech.

•The Cavaliers were 4-2 against ranked opponents in 2019-20.

- LIVA is 47-38 against ranked opponents in the Tony Bennett era.
- · UVA's 11 ranked wins in 2018-19 marked a school record.
- · UVA is 160-333 vs. ranked opponents since 1953-54.
- · UVA is 1-31 all-time vs. No. 1-ranked opponents (86-73 win vs. No. 1 North Carolina on Jan. 30, 1986).

LAST TIME OUT

· Jay Huff had 18 points and 12 rebounds as No. 9 Virginia beat North Carolina 60-48 at John Paul Jones Arena on Feb. 13. · Sam Hauser added 17 points and Trey Murphy III chipped in 12 as the Cavaliers improved to 15-3, 11-1 ACC.

· UVA jumped to a 21-4 advantage and held the Tar Heels to 2 of 16 3-point shooting.

·Walker Kessler led UNC (12-7, 7-5) with nine points, first time no Tar Heel scored in double figures since March 4, 1966.

NOTES

| Yr. | Ht. | Wt. | PPG | RPG | NOTES |
|-------|------|-----|------|--------|---|
| Jr. | 5-9 | 160 | 9.8 | 4.6(a) | 14 points & career-high 4 3's at GT; 356 career assists |
| Fr. | 6-3 | 174 | 5.6 | 2.9 | Team-high 25 steals; 8 rebounds & 7 assists vs. UNC |
| Jr. | 6-9 | 206 | 11.5 | 3.3 | 10+ points in 12 games; 48.8 3FG%; 18 pts at NC State/GT |
| R-Sr. | 6-8 | 218 | 15.1 | 7.1 | 16.2 ppg & 7.7 rpg in ACC; 20+ pts in 3 gms; 1,553 career pts |
| R-Sr. | 7-1 | 240 | 13.4 | 6.7 | 62.5% FGs; 47.3% 3FGs; 14.6 ppg in ACC; 18p, 12r, 4b vs. UNC |
| | | | | | |
| Sr. | 6-5 | 197 | 4.1 | 1.3 | 14 pts (4-5 3's) vs. Pitt; 14 pts (4-6 3's) & 5 rebs at Clemson |
| So. | 6-3 | 196 | 5.1 | 1.3 | Started 3 games; Season-high 15 points vs. Notre Dame |
| R-So. | 7-0 | 250 | 1.1 | 1.2 | Played 13 games; Season-high 4 pts & 3 rebs vs. Georgia Tech |
| R-Fr. | 6-11 | 216 | 2.8 | 2.3 | Career-best 12p & 8r vs. SFU; Missed 8 games with illness |
| So. | 6-8 | 215 | 3.4 | 2.8 | Tallied 11 points and 6 rebounds vs. San Francisco; 4 starts |
| | | | | | |

VIRGINIA HEAD COACH TONY BENNETT

· Dean and Markel Families Head Men's Basketball Coach Tony Bennett has a 292-99 (.747) mark in 12 seasons at Virginia and 361-132 (.732) career mark in 15 seasons.

· With the Feb. 13 win over North Carolina, Bennett became just the third coach in ACC men's basketball history to lead his program to 10-straight winning conference seasons, joining Dean Smith and Mike Krzyzewski.

· In 2018-19, Bennett led the Cavaliers to their first NCAA national championship, a share of their ninth ACC regular-season title and school-record 35 wins.

·The three-time National and four-time ACC Coach of the Year led the Cavaliers to their eighth straight season with 23 or more wins in 2019-20.

· Bennett became the 80th active Division I head coach to win his 300th career game against Marshall on Dec. 31, 2018. · Bennett was named the USBWA Henry Iba National Coach of the Year for the third time in 2018 to rank second all-time behind legendary John Wooden, who captured the award six times. · He has led UVA to outright ACC regular-season and tournament championships in the same season two times (2014 and 2018). · Bennett guided UVA to six straight NCAA Tournament appearances from 2014-19 for the first time in school history and has led UVA to 29 or more wins in five of the past seven seasons. · Bennett is the sixth coach in ACC history to win at least three outright ACC regular-season titles (Frank McGuire, Vic Bubas, Dean Smith, Mike Krzyzewski and Roy Williams).

· Bennett has led UVA to a school-best 16 or more ACC wins in four of the last six seasons and a school-record nine straight seasons with 11 or more ACC wins.

· He has led UVA to a school-best nine straight 20-win seasons. · Bennett guided UVA to a school-record 89 wins over three seasons two times (2014-16, 2017-19 & 2018-20).

· Bennett led UVA to nine consecutive postseason appearances (2012-19) and six consecutive NCAA tournaments (2014-19). · Bennett led the Cavaliers to 30 wins in back-to-back seasons two times (2014-2015 and 2018-19).

· UVA is 147-59 (.714) in ACC play (83-20 at home & 64-39 away), 163-29 (.849) at home and 145-40 (.784) in nonconference action (82-7 at JPJ) under Bennett.

· Bennett ranks third all-time in winning percentage (.714) among ACC head coaches with 100 or more ACC regular-season wins.

TRANSFERS MAKING IMMEDIATE IMPACT

· Transfers Sam Hauser and Trey Murphy III have made immediate impacts for the Cavaliers in 2020-21.

· Hauser, who played three seasons at Marquette, leads UVA in scoring (15.1 ppg), rebounding (7.1 rpg) and 3-pointers (43). · Hauser has reached double figures in 16 games, including a season-high 23 points vs. Pitt, 22 points vs. Georgia Tech, 21 vs. Syracuse, 19 points against Towson and 18 at NC State.

· Hauser registered three straight double-doubles (13 points & 10 rebounds at Notre Dame, 16 points & 11 rebounds vs. Wake Forest and 17 points and 10 rebounds at Boston College).

· Hauser has made 26 of his last 47 3-point attempts, including a career-high tying seven against the Orange.

· Murphy III transferred to Virginia from Rice after the 2019-20 season and received his NCAA waiver on Nov. 24.

· Murphy III had a game-high 21 points in his UVA debut, recording his eighth career 20-point effort and tying a career-high with six 3-pointers off the bench.

· Murphy III, who has reached double figures in 12 games, led the Cavaliers with 18 points at Georgia Tech and tied for team high with 18 at NC State.

· Murphy leads UVA in free throw shooting (90.3%) and 3-point shooting (48.8%), and is second with 39 3-pointers.

OUR DEFENSE NEVER RESTS

· UVA has limited 14 opponents to 64 or fewer points and four foes to fewer than 50.

•The Cavaliers are limiting their opponents to 58.8 points per game, which ranks fourth nationally.

· UVA has forced 14 shot clock violations.

· UVA has limited 11 opponents to 40 percent or less field goal shooting and outrebounded 11 opponents.

· Bennett-coached teams have led the nation in scoring defense seven times and finished in the top-five nationally in 11 of 14 seasons.

NATIONAL DEFENSIVE POINTS PER GAME **RANKINGS UNDER TONY BENNETT**

| Year 2006-07 | School Washington State | Pts/Gm 59.5 | Rank 17th |
|------------------------|-----------------------------------|----------------|---------------------|
| 2007-08 | Washington State | 56.4 | 3rd |
| 2008-09 2009-10 | Washington State | 55.4 | 1st |
| 2009-10 | Virginia Virginia | 63.6 62.4 | 54th 36th |
| 2011-12 | Virginia | 54.2 | 2nd |
| 2012-13 | Virginia | 55.6 | 5th |
| 2013-14 | Virginia | 55.7 | 1st |
| 2014-15 | Virginia | 51.5 | 1st |
| 2015-16 | Virginia | 60.1 | 2nd |
| 2016-17 | Virginia | 56.4 | 1st |
| 2017-18 2018-19 | Virginia | 54.0 56.1 | 1st 1st |
| 2018-19 | Virginia Virginia | 52.4 | 1st 1st |
| 2019-20 | Virginia | 58.8 | 4th |

UVA RANKED NO. 9 IN LATEST AP POLL

Virginia is ranked No. 9 in the latest Associated Press poll. · UVA has been ranked in the top 25 of the AP poll for 14 straight weeks over the past two seasons.

· UVA was ranked No. 4 in both preseason polls, marking its third AP preseason top-5 ranking in school history (No. 1 in 1982-83 and No. 5 in 2018-19).

· UVA has been ranked in the top 25 in the preseason rankings in nine of the past 10 seasons.

FIVE CAVALIERS AMONG ACC LEADERS

• As of Feb. 14, Jay Huff ranks second in the ACC in field goal percentage (.625) and blocked shots (2.4), and 19th in scoring (13.4)

· Sam Hauser ranks third in made 3-pointers (2.4), eighth in field goal percentage (.510) and 11th in scoring (15.1) and rebounding (7.1).

· Kihei Clark ranks third in assist/turnover ratio (2.1) and fourth in assists (4.6).

• Trey Murphy III ranks ninth in made 3-pointers (2.2).

· Reece Beekman ranks 12th in steals (1.4).

RECORDS WATCH

· Jay Huff ranks fourth at UVA with 144 career blocked shots. · Huff needs five blocked shots to pass Chris Alexander (148 blocked shots from 1993-96) for third on the list.

· Huff leads the Cavaliers with 44 blocked shots and his 61 blocked shots in 2019-20 led the team and rank seventh on UVA's all-time single-season list.

· Huff has 40 career multi-block games, including 16 last season and 13 this season.

| No. | Name | Career Blocks |
|-----|---------------------------|---------------|
| 1. | Ralph Sampson (1980-83) | |
| 2. | Mamadi Diakite (2017-20) | 156 |
| 3. | Chris Alexander (1993-96) | 148 |
| 4. | Jay Huff (2017-present) | 144 |
| 5. | Isaiah Wilkins (2015-18) | 141 |
| 6. | Travis Watson (2000-03) | 130 |
| 7. | Kris Hunter (1997-99) | 126 |
| 8. | Jason Clark (2002-05) | 112 |
| 9. | Assane Sene (2009-12) | 108 |
| 10. | Steve Castellan (1976-79) | 108 |

THERE'S NO PLACE LIKE HOME

Virginia is 204-45 (.819), including a 9-0 mark in 2020-21, in 15 seasons at John Paul Jones Arena.

. The Cavaliers have a 15-game winning streak at JPJ with its last loss vs. NC State (53-51) on Jan. 20, 2020.

· UVA was 14-3 at JPJ in 2019-20 and is 163-29 (.849), including a 129-14 (.902) mark the past nine seasons, under Bennett. · Virginia is an ACC-leading 72-8 (.900) in league home games over the past nine seasons. Duke is second at 67-11 (.859). · UVA has won 11 or more home games for 11 straight seasons.

ABOUT THE 2020-21 SCHEDULE

·Three of Virginia's opponents are ranked in the latest AP Top-25 poll (Gonzaga, Florida State and Virginia Tech), while Louisville, North Carolina and Clemson received votes.



TONY BENNETT

PERSONAL

Birthdate: June 1, 1969 Birthplace: Clintonville, Wis. Family: wife, Laurel; daughter, Anna; son, Eli

EDUCATION

College: Green Bay, 1992

COACHING EXPERIENCE

| 1999-00 | Wisconsin (staff volunteer) |
|---------|---|
| 2000-01 | Wisconsin (assistant coach) |
| 2003-04 | Washington State (assistant coach) |
| 2004-06 | Washington State (associate head coach) |
| 2006-09 | Washington State (head coach) |
| 2009- | Virginia (head coach) |

THE BENNETT RECORD

| hool | Record (Conf) | Postseason |
|--------------|---|--|
| shington St. | 26-8 (13-5) | NCAA 2nd Round |
| shington St. | 26-9 (11-7) | NCAA Sweet 16 |
| shington St. | 17-16 (8-10) | NIT 1st Round |
| ginia | 15-16 (5-11) | |
| ginia | 16-15 (7-9) | |
| ginia | 22-10 (9-7) | NCAA 2nd Round |
| ginia | 23-12 (11-7) | NIT Quarterfinals |
| ginia | 30-7 (16-2) | NCAA Sweet 16 |
| ginia | 30-4 (16-2) | NCAA Third Round |
| ginia | 29-8 (13-5) | NCAA Elite Eight |
| ginia | 23-11 (11-7) | NCAA 2nd Round |
| ginia | 31-3 (17-1) | NCAA 1st Round |
| ginia | 35-3 (16-2) | NCAA Champions |
| ginia | 23-7 (15-5) | N/A |
| ginia | 15-3 (11-1) | |
| seasons | 361-132 | |
| seasons | 292-99 | |
| | shington St. Ishington St. Ishington St. ginia | shington St. 26-8 (13-5) ishington St. 26-9 (11-7) ishington St. 17-16 (8-10) ginia 15-16 (5-11) ginia 16-15 (7-9) ginia 23-12 (11-7) ginia 30-7 (16-2) ginia 30-4 (16-2) ginia 23-11 (11-7) ginia 31-3 (17-1) ginia 35-3 (16-2) ginia 15-3 (11-1) seasons 361-132 |

BENNETT VS. 2020-21 OPPONENTS

| Opponent | Career | Virginia |
|---------------------|--------|----------|
| Boston College | 9-4 | 9-4 |
| Clemson | 13-3 | 13-3 |
| Duke | 4-11 | 4-11 |
| Florida State | 9-9 | 9-9 |
| Georgia Tech | 15-2 | 15-2 |
| Gonzaga | 2-2 | 0-1 |
| Kent State | 1-0 | 1-0 |
| Louisville | 11-2 | 11-2 |
| Miami | 9-6 | 9-6 |
| Michigan State | 0-2 | 0-2 |
| North Carolina | 12-8 | 12-7 |
| NC State | 14-3 | 14-3 |
| Notre Dame | 12-1 | 11-1 |
| Pitt | 10-2 | 10-1 |
| Saint Francis (Pa.) | 1-0 | 1-0 |
| San Francisco | 0-1 | 0-1 |
| Syracuse | 8-3 | 8-3 |
| Towson | 3-0 | 3-0 |
| Villanova | 1-1 | 1-1 |
| Virginia Tech | 16-7 | 16-7 |
| Wake Forest | 10-4 | 10-4 |
| William & Mary | 4-0 | 4-0 |



NATIONAL RANKINGS

ACCOCINTED DDECC (Eab 9)

| ASSOCIATED PRESS (Feb. 8) | | | | | |
|--|----------------|------|------|--|--|
| 1 | Gonzaga (55) | 18-0 | 1567 | | |
| 2 | Baylor (8) | 17-0 | 1520 | | |
| 3 | Michigan | 13-1 | 1438 | | |
| 4 | Ohio State | 15-4 | 1365 | | |
| 5 | Villanova | 12-2 | 1281 | | |
| 6 | Illinois | 13-5 | 1239 | | |
| 7 | Texas Tech | 14-5 | 1102 | | |
| 8 | Houston | 16-2 | 1060 | | |
| 9 | Virginia | 13-3 | 969 | | |
| 10 | Missouri | 13-3 | 966 | | |
| 11 | Alabama | 15-5 | 911 | | |
| 12 | Oklahoma | 12-5 | 863 | | |
| 13 | Texas | 11-5 | 841 | | |
| 14 | West Virginia | 13-5 | 824 | | |
| 15 | Iowa | 13-6 | 757 | | |
| 16 | Tennessee | 13-4 | 690 | | |
| 17 | Florida State | 10-3 | 514 | | |
| 18 | Virginia Tech | 14-4 | 486 | | |
| 19 | Creighton | 14-5 | 465 | | |
| 20 | USC | 15-3 | 411 | | |
| 21 | Wisconsin | 14-6 | 358 | | |
| 22 | Loyola Chicago | 17-3 | 200 | | |
| 23 | Oklahoma State | 12-5 | 181 | | |
| 24 | Purdue | 13-7 | 85 | | |
| 25 | Rutgers | 11-6 | 65 | | |
| Others receiving votes: Colorado 41, San Diego State | | | | | |

38, Xavier 37, UCLA 35, Florida 29, Louisville 28, Belmont 25, Kansas 18, Drake 16, Minnesota 12, North Carolina 8, St. John's 7, Toledo 6, Clemson 6, Boise State 3, Arkansas 3, Saint Louis 2, VCU 1, BYU 1, UAB 1

USA TODAY COACHES (Eab 8)

| USA TODA | r COACHES (Feb. 8) | | |
|----------|--------------------|------|-----|
| 1 | Gonzaga (28) | 18-0 | 796 |
| 2 | Baylor (4) | 17-0 | 772 |
| 3 | Michigan | 13-1 | 722 |
| 4 | Villanova | 12-2 | 669 |
| 5 | Ohio State | 15-4 | 647 |
| 6 | Illinois | 13-5 | 562 |
| 7 | Houston | 16-2 | 556 |
| 8 | Texas Tech | 14-5 | 533 |
| 9 | Virginia | 13-3 | 491 |
| 10 | Missouri | 13-3 | 465 |
| 11 | Alabama | 15-5 | 453 |
| 12 | Oklahoma | 12-5 | 402 |
| 13 | Texas | 11-5 | 396 |
| 14 | West Virginia | 13-5 | 389 |
| 15 | Tennessee | 13-4 | 378 |
| 16 | Iowa | 13-6 | 314 |
| 17 | Virginia Tech | 14-4 | 304 |
| | Creighton | 14-5 | 304 |
| 19 | Florida State | 10-3 | 300 |
| 20 | USC | 15-3 | 187 |
| 21 | Wisconsin | 14-6 | 171 |
| 22 | Oklahoma State | 12-5 | 100 |
| 23 | Loyola Chicago | 17-3 | 92 |
| 24 | UCLA | 13-4 | 75 |
| 25 | Purdue | 13-7 | 45 |
| | | | |

Others receiving votes: Florida 43, Louisville 38, Kansas 30, Rutgers 30, Drake 23, San Diego State 18, Colorado 15, Oregon 14, Belmont 13, Minnesota 12, Xavier 10, UAB 6, Utah State 5, Clemson 5, LSU 4, Winthrop 3, Seton Hall 3, Arkansas 3, Toledo 1, Saint Louis 1

2020-21 Opponents in Bold

HOLDING FOES UNDER 50

 \cdot UVA is 4-0 when limiting opponents to fewer than 50 points (William & Mary, Boston College, Georgia Tech and UNC). · UVA is 103-2 when achieving the mark in the Tony Bennett era. · Bennett-coached teams are 127-3 when holding opponents to fewer than 50 points (25-1 in three years at Washington State). \cdot UVA is 27-0 when limiting opponents to fewer than 40 points

under Bennett. In 2019-20, UVA had four wins when scoring fewer than 50 points for the first time since accomplishing the feat seven times

in 1944-45.

WATCH ME NOW

· Sam Hauser was one of 25 players named to the Wooden Award midseason watch list on Jan. 5.

· Hauser was named a top-10 finalist for the Julius Erving Award, honoring college basketball's top small forward.

Kiheil Clark was named to the watch list for the 2021 Naismith Men's Defensive Player of the Year on Jan. 28.

· Kihei Clark (Bob Cousy Award) and Jay Huff (Kareem Abdul-

Jabbar Award) were named to Naismith Memorial Basketball Hall of Fame preseason award top-20 watch lists.

The Cousy Award honors the nation's top point guard, while the Abdul-Jabbar honors the top center.

· Clark was named to the Cousy top-20 watch list last year. · Hauser named to the preseason watch list for the 2021 Jersey Mike's Naismith Trophy Watch List for Men's Player of the Year and one of 20 players for the 2021 NABC Division I Player of the Year watch list.

THE ELECTRIC 70s AND AWESOME 80s

·Virginia is 9-1 when scoring 70 or more points in 2020-21. UVA is 135-10 when scoring at least 70 under Tony Bennett. The Cavaliers are 4-0 when scoring 80 or more points under Bennett and 39-1 all-time with their lone loss a 93-81 decision at North Carolina in 2012-13.

· UVA was 1-1 when scoring 70 or more points in 2019-20 after scoring 80 or more in nine games in 2018-19.

Bennett was 4-0 when scoring 80+ points at Washington State. UVA scored 100 points against Marshall (2018-19) for the first time under Tony Bennett and added 97 points against Coppin State.

· UVA is 4-0 all-time when scoring 90 or more under Bennett.

MURRAY SIGNS WITH CAVALIERS

 Virginia signed guard Taine Murray (Auckland, New Zealand/ Rosmini College) to a National Letter of Intent on Nov. 11. •The 6-5, 200-pound Murray helped Rosmini College High

School to an 82-14 record from 2017-19.

· Murray competed for Auckland of the New Zealand NBL in

2019-20, averaging 18 points, 4.0 rebounds and 3.0 assists.

2020-21 UNIVERSITY OF VIRGINIA CAVALIERS

| 2020-2 | 21 UNIVERSITY OF VIRGINIA | CAVALIERS | | | | |
|--------|---------------------------|-----------|------|------|-----|---|
| No. | Name | Yr. | Pos. | Ht. | Wt. | Hometown/High School [Previous College] |
| 0 | Kihei Clark ** | Jr | G | 5-9 | 160 | Woodland Hills, Calif./Taft Charter |
| 1 | Jabri Abdur-Rahim | Fr. | G | 6-7 | 214 | South Orange, N.J./Blair Academy |
| 2 | Reece Beekman | Fr. | G | 6-3 | 174 | Baton Rouge, La./Scotlandville Magnet |
| 4 | Justin McKoy * | So. | F | 6-8 | 215 | Cary, N.C./Panther Creek |
| 5 | Jayden Nixon ** | Jr. | G | 6-3 | 187 | Charlottesville, Va./Choate Rosemary Hall (Conn.) |
| 10 | Sam Hauser | R-Sr. | F | 6-8 | 218 | Stevens Point, Wis./SPASH/Marquette |
| 11 | Malachi Poindexter | Fr. | G | 6-2 | 193 | Mineral, Va./St. Anne's-Belfield School |
| 12 | Chase Coleman * | So. | G | 5-9 | 157 | Norfolk, Va./Maury |
| 13 | Casey Morsell * | So. | G | 6-3 | 196 | Fort Washington, Md./St. John's College |
| 21 | Kadin Shedrick | R-Fr. | F | 6-11 | 216 | Raleigh, N.C./Holly Springs |
| 22 | Francisco Caffaro * | R-So. | С | 7-0 | 250 | Sante Fe, Argentina/NBA Global Academy |
| 23 | Kody Stattmann ** | Jr. | G | 6-7 | 204 | Cairns, Australia/St. Augustine's College |
| 24 | Austin Katstra *** | Sr. | F | 6-6 | 237 | Charlottesville, Va./Albemarle |
| 25 | Trey Murphy III % | Jr. | G | 6-9 | 206 | Durham, N.C./Cary Academy/Rice |
| 30 | Jay Huff *** | R-Sr. | F | 7-1 | 240 | Durham, N.C./Voyager Academy |
| 33 | Carson McCorkle | Fr. | G | 6-3 | 184 | Greensboro, N.C./Greensboro Day School |
| 53 | Tomas Woldetensae * | Sr. | G | 6-5 | 196 | Bologna, Italy/Indian Hills CC (Iowa) |
| | | | | | | |

Head Coach: Tony Bennett (Green Bay '92/12th season); Associate Head Coach: Jason Williford (Virginia '95/12th season) Assistant Coach: Orlando Vandross (American International College '92/sixth season) Assistant Coach: Brad Soderberg (UW-Stevens Point '85/sixth season) Director of Recruiting/Player Development: Kyle Getter (Hanover College '01/third season) Director of Scouting/Recruiting: Larry Mangino (Montclair State '83/fifth season) Director of Player Personnel: Johnny Carpenter (Virginia '13/sixth season) Associate AD for Basketball Administration/Operations: Ronnie Wideman (Washington State '06/12th season) Strength and Conditioning Coach: Mike Curtis (Virginia '98/12th season) Associate AD / Head Athletic Trainer: Ethan Saliba (Kansas '79/37th season) Assistant AD for Public Relations: Erich Bacher (UW-Stevens Point '92/ninth season)

HAUSER AND CLARK EARN PRESEASON ALL-ACC HONORS

 Sam Hauser was named to the preseason All-ACC first team. while Kihei Clark was named to the second team.

· Hauser was joined on the first team by preseason ACC Player of the Year Garrison Brooks (North Carolina), Scottie Barnes (Florida State), Jalen Johnson (Duke), Aamir Simms (Clemson) and Chris Lykes (Miami).

· Clark was joined on the preseason All-ACC second team by David Johnson (Louisville), Jose Alvarado (Georgia Tech), M.J. Walker (Florida State) and Wendell Moore Jr. (Duke).

VIRGINIA PICKED FIRST IN THE ACC

· Virginia was selected first in the ACC Operation Basketball 2020-21 Preseason Poll.

The Cavaliers were named the Preseason ACC favorite for the first time since 1982-83 and second time in the 52-year history of the league poll.

· Virginia was followed Duke, Florida State, North Carolina and Louisville in the top five.

· ACC preseason voters selected Syracuse sixth, followed by Miami, NC State, Georgia Tech and Clemson. Virginia Tech was picked 11th, while Notre Dame, Pitt, Boston College and Wake Forest rounded out the voting.

• The Cavaliers have finished at or higher than their predicted finish in 11 of the last 12 seasons.

CAVALIERS IN THE NBA

- Malcolm Brogdon (Indiana), Joe Harris (Brooklyn), De'Andre Hunter (Atlanta), Ty Jerome (Oklahoma City), Mike Scott (Philadelphia), Kyle Guy (Sacramento), Anthony Gill (Washington) and Mamadi Diakite (Milwaukee) are former Virginia standouts on NBA rosters in 2020-21.

· In addition, Dallas head coach Rick Carlisle is a Virginia alum who helped the Cavaliers to an NCAA Final Four in 1984.

2019-20 IN REVIEW

· Virginia finished the season with a 23-7 overall record and tied for second in the ACC with a 15-5 record.

 The 2020 ACC and NCAA tournaments were canceled due to the coronavirus.

The Cavaliers won 23 or more games for the eighth consecutive season.

· UVA won 15 or more league games for the third straight season and fifth overall.

· UVA finished the season on an eight-game winning streak.

ON THE HORIZON

· No. 9 Virginia travels to Duke on Saturday, Feb. 20. Tipoff at Cameron Indoor Stadium is set for 8 p.m. on ESPN and Virginia Sports Radio Network.

MEDIA INFORMATION

Credential Requests

Requests for credentials may be directed via email to Erich Bacher (bacher@virginia.edu) .

 \cdot No season credentials will be issued for the 2020-21 season.

 Photo/video credentials will be issued to only the pool photographer and videographer, and each teams' designated two social media members.

All credentials will be distributed on a game-by-game basis.
 To the extent possible with severe space limitations, priority will be given to media outlets based upon those which have regularly participated in UVA news conferences, the reach of the entity and the history of coverage.

Media Parking

• Media parking for the 2020-21 season will be in the John Paul Jones Arena garage.

·There is no tailgating in University parking lots on game day.

Health and Safety Protocols

 Acceptance of a credential acknowledges and assumes risks associated with the COVID-19 pandemic and the bearer agrees not to use the credential in the event that he or she is sick or symptomatic.

•Temperature checks will be administered upon entry at the Media Will Call (second level of John Paul Jones Arena garage) on site and individuals must affirm that they do not feel ill or have been in contact with an individual who has the COVID-19 virus before they can receive a credential.

• A mask must be worn at all times at John Paul Jones Arena. Media representatives must bring their own mask that fully covers their nose and mouth, plus any other personal protective equipment they wish to use.

Media Entry/Will Call

• Game credentials will be distributed at Media Will Call (second level of John Paul Jones Arena garage).

Media Will Call opens 60 minutes prior to tipoff.
 Credentials allow access to the press seating in section 107

only and do not provide access to the court, JPJ press room, stands, suites or other arena areas.

 If you have been approved for a credential and cannot attend, you must alert Erich Bacher so the space may be reassigned.

Press Seating

 Individuals must sit in their assigned seat in section 107.
 Seats will be properly distanced and place cards may not be moved.

• Statistics will be available online at VirginiaSports.com. • To the greatest extent practicable, everyone must adhere to physical distancing guidelines (at least six feet apart) while moving within the press box and must wear a mask.

Press Seating Hours

 \cdot Press seating operations will open 60 minutes prior to the start of the game and close one hour after its conclusion.

Digital Notes

• Virginia will not provide printed game notes or media guides for the 2020-21 season.

• There will be no printed game notes or in-game statistics provided to the media.

• Copies of final game books will be available post-game and distributed in section 107.

Photographers/Videographers

• ACC operations permit one designated pool photographer & videographer with access to shoot the game from the baseline area.

• UVA will staff the pool positions for home basketball events. Bacher will provide media outlets access to a Box Folder that will include shared photos and video clips from the event. • There will be no baseline access for any additional photographers/videographers per ACC protocols with the exception of the team's two social media team members.

Food & Drinks

 \cdot Box lunches and bottled water will be available at each assigned media seat.

 \cdot Please eat at your assigned seat.

Postgame Press Conferences

 \cdot Both teams will hold virtual post-game press conferences, possibly at the same time.

 UVA's post-game press conference will be by Zoom and media will have the opportunity to ask questions.
 Please mute yourself at the start and use the "raise hand" option if you have a question. The moderator will call on media for their questions.

• Access to post-game press conferences will be distributed pre-game.

 On-site media in the press seating in section 107 are encouraged to bring and use headphones for postgame availability to help ensure quality audio and avoid potential echoes.

UVA Game-by-Game Box Folders

 \cdot Links to game-by-game Box folders will be provided to the media prior to the game.

• The Box folders will contain postgame statistics, quotes and video from head coach/student-athletes' Zoom press conferences

StatBroadcast

 \cdot UVA live stats are available on StatBroadcast. Links are available at VirginiaSports.com

 \cdot No password is required to access UVA's live stats.

Radio Seating

• Home and visiting radio seating will be in section 107. • Radio seats will be limited to three individuals for both home and visiting radio.

 \cdot Radio seating will include a stats monitor and television monitor feed.

UVA'S RECORD UNDER TONY BENNETT WHEN..

| | All | 2020-21 |
|----------------------------------|--------|---------|
| Leading at the half | 231-27 | 12-2 |
| Trailing at the half | 52-67 | 3-1 |
| Tied at the half | 9-5 | 0-0 |
| Playing Overtime | 10-10 | 1-0 |
| Shooting 50% or better | 114-9 | 7-0 |
| Shooting between 40-49.9% | 138-36 | 7-2 |
| Shooting less than 40% | 40-54 | 1-1 |
| Opponents shoot 50% or better | 21-28 | 1-2 |
| Opponents shoot less than 50% | 271-71 | 14-1 |
| UVA outrebounds its opponent | 208-32 | 10-1 |
| Opponent outrebounds UVA | 76-64 | 4-2 |
| Teams are tied in rebounds | 8-3 | 1-0 |
| UVA has 10 or more steals | 23-3 | 1-0 |
| UVA shoots 70% FT or better | 180-53 | 13-3 |
| UVA shoots less than 70% FT | 112-47 | 2-0 |
| Scoring less than 50 points | 10-16 | 0-0 |
| Scoring 50-59 points | 42-40 | 1-1 |
| Scoring 60-69 points | 105-32 | 5-1 |
| Scoring 70-79 points | 96-9 | 5-1 |
| Scoring 80-89 points | 35-1 | 4-0 |
| Scoring more than 90 points | 4-0 | 0-0 |
| Allowing fewer than 50 points | 103-2 | 4-0 |
| Allowing fewer than 40 points | 27-0 | 0-0 |
| Playing in John Paul Jones Arena | 166-29 | 9-0 |
| Playing on the road | 77-49 | 5-1 |
| Playing on a neutral court | 48-21 | 1-2 |
| Game decided by 1-4 points | 40-39 | 1-1 |
| Game decided by 5-10 points | 67-26 | 6-0 |
| Game decided by 11+ points | 183-34 | 8-2 |
| Playing at night | 198-67 | 9-1 |
| Playing in the afternoon | 94-32 | 6-2 |
| Playing on Monday | 27-12 | 1-0 |
| Playing on Tuesday | 48-8 | 2-0 |
| Playing on Wednesday | 50-13 | 6-0 |
| Playing on Thursday | 20-9 | 0-0 |
| Playing on Friday | 29-11 | 1-1 |
| Playing on Saturday | 82-36 | 5-2 |
| Playing on Sunday | 36-10 | 0-0 |
| Playing in November | 67-12 | 1-1 |
| Playing in December | 52-13 | 4-1 |
| Playing in January | 71-24 | 6-1 |
| Playing in February | 59-28 | 4-0 |
| Playing in March | 41-22 | 0-0 |
| Playing in April | 2-0 | 0-0 |

VIRGINIA IN THE POLLS

| Date | AP | USA Today | Date | AP | USA Today |
|-----------|----|-----------|--------|----|-----------|
| Preseason | 4 | 4 | Feb. 1 | 14 | 15 |
| Nov. 30 | 15 | N/A | Feb. 8 | 9 | 9 |
| Dec. 7 | 18 | 18 | | | |
| Dec. 14 | 17 | 16 | | | |
| Dec. 21 | 16 | 15 | | | |
| Dec. 28 | 23 | 24 | | | |
| Jan. 4 | 22 | 21 | | | |
| Jan. 11 | 18 | 22 | | | |
| Jan. 18 | 13 | 12 | | | |
| Jan. 25 | 8 | 8 | | | |

THE LAST TIME

VIRGINIA INDIVIDUALS

Scored 30 points: Kyle Guy vs. Marshall (12/31/18)
Scored 40 points: Sean Singletary (41) at Miami (3/1/08)
Two players with 20 points: Jay Huff (21) and Sam Hauser (21) vs. Syracuse (1/25/21)

• Three players with 20 points: Chris Williams (27), Roger Mason, Jr. (22) and Donald Hand (20) vs. Duke (1/5/00) • Four players with 20 points: Chris Williams (23), Donald Hand (22), Adam Hall (21) and Travis Watson (20) vs.Georgetown (3/15/00)

• A player with back-to-back 25-point games: Joe Harris, 26 vs. Virginia Tech (2/12/13), 27 at North Carolina (2/16/13)

• One player scored in double figures: Mamadi Diakite (20) vs. Notre Dame (2/11/20)

No players scored in double figures: vs. Florida (3/18/17)
 Five players scored in double figures: Sam Hauser (14), Tomas
Woldetensae (14), Trey Murphy III (13), Kihei Clark (12), Jay Huff (12)
at Clemson (1/16/21)

• Six players scored in double figures: Sean Singletary (27), Adrian Joseph (13), Jamil Tucker (13), Mamadi Diane (12), Calvin Baker (11) and Laurynas Mikalauskas (11) vs. Maryland (3/9/08)

Seven players scored in double figures: Cornel Parker (20), Junior
 Burrough (15), Ted Jeffries (14), Cory Alexander (13), Jason Williford (12), Yuri Barnes (11) and Doug Smith (11) vs. Clemson (1/13/93)
 Had 15 rebounds: Mike Tobey (16) vs. Tennessee State (11/25/14)
 Had 20 rebounds: Mike Tobey (20) vs. Louisville (3/5/16)

• Had 25 rebounds: Bob Mortell (25) vs. Washington & Lee (2/27/60) • Two players with 10 rebounds: Mamadi Diakite (10) and Braxton Key (10) vs. Virginia Tech (1/4/20)

• Three players with 10 rebounds: Jay Huff (12), Kihei Clark (11) and Braxton Key (10) at Syracuse (11/6/19)

• Double-Double: Jay Huff (18 points, 12 rebounds) vs. North Carolina (2/13/21).

• Two players had a double-double: Mamadi Diakite (19 pts, 13 rebs) and Braxton Key (14 pts, 10 rebs) vs. JMU (11/10/19)

• Three players had a double-double: Jason Williford (10 pts, 15 rebs), Ted Jeffries (23 pts, 10 rebs), and Cornel Parker (11 pts, 11 rebs) at William & Mary (1/25/93)

• Double-Double with points and assists: Ty Jerome (15 points, 11 assists) at North Carolina (2/11/19)

• **Triple-Double:** Ralph Sampson (15 pts, 22 rebs, 10 blks) vs. Old Dominion (12/29/79)

• Three Double-Doubles in a row: Sam Hauser [3] (13 pts, 10 rebs) at Notre Dame (12/30/20), (16 pts, 11 rebs) vs. Wake Forest (1/6/21), (17 pts, 10 rebs) at Boston College (1/9/21)

Four Double-Doubles in a row: Mike Scott [5] (27 pts, 15 rebs)
 vs. Oklahoma (11/23/10), (16 pts, 10 rebs) vs. Wichita State
 (11/24/10), (17 pts, 12 rebs) at Minnesota (11/29/10), (21 pts, 13 rebs) at Virginia Tech (12/5/10), (10 pts, 13 rebs) vs. Radford
 (12/7/10)

• 20 points and 20 rebounds: Travis Watson (21 points, 20 rebounds) vs. Wofford (1/2/03)

• 20 points and 10 rebounds: Kyle Guy (25 points, 10 rebounds) vs. Purdue (3/30/19)

• 10 assists: Kihei Clark (13) vs. Navy (12/29/19)

• 5 blocked Shots: Jay Huff (5) vs. Georgia Tech (1/23/21)

• 5 steals: Reece Beekman (5) vs. Wake Forest (1/6/21)

• Led UVA in points, rebounds and assists: Sam Hauser (16 points, 11 rebounds, 3 assists) vs. Wake Forest (1/6/21)

· Hit a last second shot to win a game: Kihei Clark at

Virginia Tech (2/26/20) [3-pointer with 2.6 seconds left] • Played more than 40 minutes: Kihei Clark (45) vs. Notre Dame

(2/11/20)

· Played 40 minutes: Kihei Clark (40), vs. Notre Dame (1/9/21)

VIRGINIA TEAM

• Won in Overtime: 71-64 vs. Kent State (12/4/20)

Lost in Overtime: 63-55 vs. Syracuse (1/11/20)

Played Two Overtimes: at Virginia Tech, 80-78 2 OT (2/12/17)

Played Three Overtimes: vs. Georgetown, L 115-111 (3/15/00)
 Shot 70 percent for a half: 70.4% (19-27) vs. Austin Peay - 1st Half (11/13/17)

Shot 60 percent in a game: 60.7% (34-56) at Clemson (1/16/21)
 Shot less than 30 percent in a game: 29.5% (13-44) vs. VCU (12/9/18)

• Shot 100 percent from the free throw line: 100% (2-2) at Georgia Tech (2/10/21)

• Shot 90 percent from the free throw line: 90.9% (20-22) at NC State (2/3/21)

• Shot 70 percent from 3-point line: 72% (18-25) at Syracuse (3/4/19)

• Shot less than 30 percent in a half: 28% (7-25) in 1st Half vs. San Francisco (11/27/20)

• Shot less than 20 percent in a half: 18.2% (4-22) in 1st Half vs. California (12/22/15)

• Shot 55 percent or better and lost: 58.5% (31-53) at North Carolina (2/16/13)

• Shot 50 percent or better and lost: 52.8% (28-53) at Duke (1/19/19)

• Attempted 50 FTs: 52 (made 34) vs. Howard (12/12/94) • Attempted 35 3-pointers: 38 (11-38) vs. Va. Tech (2/10/18)

• Did Not Attempt a FT: 0 vs. Wisconsin (11/27/17)

Made 30 FTs: 31 (31 of 36) vs. Tennessee (3/18/07)

• Made 15 3-pt FGs: 15 at Clemson (1/16/21)

• Failed to make a 3-pt FG: vs. St. Francis Brooklyn (11/15/16) • Had 50 rebounds: 50 vs. JMU (11/10/19)

· Had 25 assists: 26 vs. Iowa State (3/25/16)

· Had 15 steals: 16 vs. NC State (2/24/08)

· Had 10 blocks: 11 vs. Norfolk State (11/16/14)

• Scored 50 pts in a half: 52 at Clemson, 2nd half (1/16/21)

• Scored 60 pts in a half: 60 vs. Gonzaga, 1st half (1/3/07) • Scored 70 pts in a half: 70 vs. Coastal Carolina, 2nd half

(11/20/00)

• Scored 100 pts (ACC): 103 vs. Maryland (1/16/07)

• Scored 100 pts (non-conf): 100 vs. Marshall (12/31/18)

• Scored under 20 pts in 1st half: 17 at Purdue (12/4/19)

 \cdot Scored under 20 pts in 2nd half: 19 at No. Carolina (2/18/17)

Scored under 50 pts in a game: 40 at Purdue (12/4/20)

Defeated top-5 opponent: 61-56 vs. #5 Florida State (1/28/20)

• Defeated top-5 opponent on the road: 65-63 at #4 Duke (1/27/18)

• Defeated top-ranked opponent: 86-73 vs. #1 North Carolina (1/30/86)

• Won when trailing by 16 points: Trailed 32-16 during 63-61 vs. Ohio State (11/30/16)

• Won when trailing by 17 points: Trailed 31-14 during 61-58 overtime win vs. Maryland (3/10/13)

OPPONENT INDIVIDUALS

 \cdot Scored 30 points: Corey Kispert (32), Gonzaga (12/26/20)

Scored 35 points: Carsen Edwards (42), Purdue (3/30/19)

Scored 40 points: Carsen Edwards (42), Purdue (3/30/19)

Scored 50 points: Len Chappell (50), Wake (2/12/62)

• Two players with 20 points: Corey Kispert (32) and Drew Timme (29) vs. Gonzaga (12/26/20)

PAGE 5

• Two players with 25 points: Corey Kispert (32) and Drew Timme (29) vs. Gonzaga (12/26/20)

• Three players with 20 points: Jordan McRae (21), Jarnell Stokes (20), Josh Richardson (20), at Tennessee (12/30/13)

• Two players with 30 points: Trevor Powell (31) and Tony Smith (31), at Marquette (2/3/90)

• No players scored in double figures: Clemson (1/16/21)

• Five players scored in double figures: Brandone Francis (17), Davide Moretti (15), Jarrett Culver (15), Kyler Edwards (12) and Matt Mooney (10) vs. Texas Tech (4/8/19)

• Six players scored in double figures: C.J. Harris (15), Ari Stewart (12), Travis McKie (12), J.T. Terrell (11), Ty Walker (11), Gary Clark (10), at Wake Forest (1/29/11)

Seven players scored in double figures: Stanley Burrell (15), Drew Lavender (13), C.J. Anderson (12), B.J. Raymond (12), Josh Duncan (11), Charles Bronson (11) and Jason Love (10), at Xavier (1/3/08)
 Double-Double: Justin Champagnie (18 points, 10 rebounds), Pitt (2/6/21)

• Double-Double with points and assists: Keifer Sykes (21 pts, 10 assts), at Green Bay (12/7/13)

• Two players had a double-double: Marvin Bagley III (30 pts, 14 rebs) & Wendell Carter Jr. (14 pts, 15 rebs), Duke (1/27/18)

• Had 15 rebounds: Amando Bacot (16), No. Carolina (2/20/20)

• Had 20 rebounds: Tim Duncan (23), Wake Forest (2/22/97)

• Had 10 assists: Keifer Sykes (10), at Green Bay (12/7/13)

• 5 Blocked Shots: Moses Wright (5), Georgia Tech (1/23/21)

• 5 Steals: Jose Alvarado (6), Georgia Tech (1/23/21)

• Hit a last second shot to win a game: Donte DiVincenzo, Villanova (12/31/16), tip-in at the end of regulation

OPPONENT TEAM

• Shot less than 30 percent in a game: 28% (14-50), William & Mary (12/22/20)

• Shot less than 30 percent in a game (ACC): 27.1% (13-48), Virginia Tech (1/4/20)

• Shot 60 percent in a game: 60.3% (35-58), vs. Gonzaga (12/26/20)

• Shot 55 percent or better and lost: 55.3% (26-47), Cleveland State (11/25/09)

- Scored 100 pts: 106, Washington (11/22/10)

- Scored 90 pts in an ACC game: 93, North Carolina (2/16/13)
- Scored 60 pts in a half: 60, at Miami, 2nd half (3/1/08)

 \cdot Scored 50 pts in a half: 54, vs. Gonzaga, 2nd half (12/26/21)

- \cdot Scored 45 pts in the first half: 48, Tennessee (12/30/13)
- \cdot Scored under 10 pts in 1st half: 7, at Pitt (2/24/18)
- \cdot Scored under 20 pts in 1st half: 17, at Clemson (1/16/21)
- Scored under 20 pts in 2nd half: 19, vs. Towson (11/25/20)
- \cdot Scored under 40 pts in a game: 39, vs. Virginia Tech (1/4/20)
- Had 25 assists: 27, at Xavier (1/3/08)

• Failed to make a 3-pt FG: Georgia Tech (1/22/15)

Had 15 steals: 15, VMI (11/16/08)
Had 10 blocks: 10 at Maryland (3/5/11)

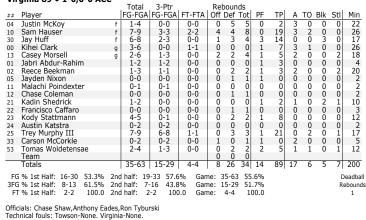


Official Basketball Box Score -- Game Totals -- Final Statistics Towson vs Virginia 11/25/20 1:30 pm at Montville, CT

Towson 54 • 0-1,0-0 CAA

| | | • | | | | | | | | | | | | | |
|----|--------------------------|-----|------------|----------|--------|-------|------|------|-----|----|---|----|-----|-----|---------|
| | | | Total | 3-Ptr | | | ooun | ds . | | | | | | | |
| ## | Player | | FG-FGA | FG-FGA | FT-FTA | Off | Def | Tot | PF | TP | Α | TO | Blk | Stl | Min |
| 22 | Solomon Uyaelunmo | f | 0-3 | 0-0 | 0-0 | 1 | 0 | 1 | 0 | 0 | 1 | 0 | 0 | 0 | 16 |
| 32 | Charles Thompson | f | 1-2 | 0-0 | 0-0 | 0 | 0 | 0 | 2 | 2 | 0 | 0 | 0 | 0 | 20 |
| 02 | Zane Martin | g | 3-9 | 0-4 | 0-0 | 0 | 2 | 2 | 0 | 6 | 3 | 3 | 0 | 0 | 24 |
| 11 | Jason Gibson | g | 3-4 | 1-2 | 2-2 | 0 | 2 | 2 | 2 | 9 | 1 | 1 | 0 | 0 | 18 |
| 25 | Nicolas Timberlake | g | 6-12 | 5-7 | 2-2 | 1 | 1 | 2 | 0 | 19 | 1 | 0 | 0 | 0 | 26 |
| 01 | Demetrius Mims | | 0-1 | 0-0 | 3-4 | 0 | 1 | 1 | 0 | 3 | 1 | 0 | 0 | 0 | 14 |
| 03 | Cam Allen | | 1-4 | 1-2 | 0-0 | 1 | 3 | 4 | 2 | | 1 | 2 | 0 | 0 | 21 |
| 05 | Jakigh Dottin | | 1-1 | 0-0 | 2-2 | 0 | 3 | 3 | 0 | 4 | 0 | 2 | 0 | 0 | 14 |
| 12 | Juwan Gray | | 1-4 | 0-1 | 1-2 | 0 | 2 | | 1 | 3 | 0 | 1 | 0 | 1 | 22 |
| 15 | Chris Caliguiran | | 0-1 | 0-0 | 0-0 | 0 | 0 | 0 | 0 | 0 | 0 | 0 | 0 | 0 | 2 |
| 23 | Derrick Jones Jr. | | 0-0 | 0-0 | 1-2 | 0 | 0 | 0 | 0 | 1 | 0 | 0 | 0 | 0 | 2 |
| 24 | Greg Cross | | 0-0 | 0-0 | 0-0 | 0 | 0 | 0 | 0 | 0 | 0 | 0 | 0 | 0 | 1 |
| 34 | Victor Uyaelunmo | | 1-7 | 0-0 | 0-0 | 3 | 3 | 6 | 2 | 2 | 1 | 0 | 0 | 0 | 17 |
| 35 | Chris Biekeu | | 1-1 | 0-0 | 0-0 | 0 | 1 | 1 | 0 | 2 | 0 | 0 | 0 | 0 | 3 |
| | Team | | | | | 1 | 1 | 2 | | | | 1 | | | |
| | Totals | | 18-49 | 7-16 | 11-14 | 7 | 19 | 26 | 9 | 54 | 9 | 10 | 0 | 1 | 200 |
| FG | 6 % 1st Half: 7-24 29.2% | 2nd | d half: 11 | -25 44.0 |)% Gan | ne: 1 | 8-49 | 36 | .7% | | | | | D | eadball |
| | 5 % 1st Half: 3-8 37.5% | | | -8 50.0 | | ne: | 7-16 | | .8% | | | | | R | ebounds |
| FT | 5 % 1st Half: 2-2 100.0 | 2nc | d half: 9- | 12 75.0 |)% Gan | ne: 1 | 1-14 | 78 | .6% | | | | | | 1 |
| | | | | | | | | | | | | | | | |

Virginia 89 • 1-0,0-0 ACC



Attendance: 2020-21 Men's Basketball Round: 0 Toy ve Virginia, Played at Mohegan Sun

| 2020-21 Mell S Daskeludii | . Kounu. u. | 1005 | JII VS VII GI | inia. Flayeu at Monegan Su |
|---------------------------|-------------|------|---------------|----------------------------|
| Score by periods | 1st | 2nd | Total | 1 |
| Towson | 19 | 35 | 54 | |
| Virginia | 42 | 47 | 89 | |

19 35 **54** 42 47 **89** Official Basketball Box Score -- Game Totals -- Final Statistics Saint Francis (PA) vs Virginia 12/01/20 4:00 pm at Charlottesville, VA

4CC

Saint Francis (PA) 51 • 1-2,0-0 NEC

 \mathbb{V}

| | | | Total | 3-Ptr | | Reb | oun | ds | | | | | | | |
|-----|---|---------|------------|-----------------------------------|--------|-------|----------------------|-----|-------------------|----|----|----|-----|-----|--------------------------|
| ## | Player | | FG-FGA | FG-FGA | FT-FTA | Off I | Def | Tot | PF | TP | Α | то | Blk | Stl | Min |
| 05 | Myles Thompson | | f 3-8 | 2-6 | 1-2 | 0 | 3 | 3 | 2 | 9 | 0 | 3 | 0 | 0 | 24 |
| 42 | Mark Flagg | | f 5-8 | 0-0 | 1-2 | 0 | 4 | 4 | 0 | 11 | 0 | 0 | 0 | 1 | 23 |
| 01 | Zahree Harrison | | g 0-2 | 0-1 | 3-4 | 0 | 3 | 3 | 1 | 3 | 5 | 2 | 0 | 0 | 31 |
| 11 | Maxwell Land | | g 1-4 | 1-2 | 0-0 | 2 | 3 | 5 | 2 | 3 | 0 | 1 | 0 | 1 | 26 |
| 24 | Bryce Laskey | | g 5-12 | 2-6 | 0-0 | 0 | 0 | 0 | 0 | 12 | 0 | 1 | 0 | 1 | 24 |
| 03 | Luke Ruggery | | 0-1 | 0-1 | 0-0 | 0 | 0 | 0 | 1 | 0 | 0 | 0 | 0 | 0 | 12 |
| 04 | Ronell Giles, Jr. | | 0-4 | 0-1 | 0-0 | 0 | 1 | 1 | 0 | 0 | 3 | 0 | 0 | 0 | 21 |
| 22 | Tyler Stewart | | 2-7 | 1-6 | 2-2 | 1 | 0 | 1 | 2 | 7 | 2 | 2 | 0 | 1 | 19 |
| 23 | A.J. Labriola | | 0-0 | 0-0 | 0-0 | 0 | 1 | 1 | 0 | 0 | 0 | 0 | 0 | 0 | 2 |
| 31 | Brad McCabe | | 1-1 | 1-1 | 0-0 | 0 | 0 | 0 | 0 | 3 | 0 | 0 | 0 | 0 | 2 |
| 32 | Jeriah Coleman | | 0-2 | 0-0 | 1-2 | 0 | 2 | 2 | 3 | 1 | 0 | 0 | 0 | 1 | 9 |
| 33 | Josh Cohen | | 1-1 | 0-0 | 0-1 | 0 | 1 | 1 | 1 | 2 | 0 | 0 | 0 | 0 | 7 |
| | Team | | | | | 2 | 2 | 4 | | | | 1 | | | |
| | Totals | | 18-50 | 7-24 | 8-13 | 5 | 20 | 25 | 12 | 51 | 10 | 10 | 0 | 5 | 200 |
| 3FC | % 1st Half: 4-23 % 1st Half: 2-14 % 1st Half: 3-6 | 14.3% 2 | nd half: 5 | 4-27 51.9 -10 50.0 5-7 71.4 | 0% Gan | ne: 7 | 8-50 7-24 3-13 | 29 | .0% .2% .5% | | | | | | Deadball ebounds 3 |

Virginia 76 • 2-1,0-0 ACC

| | | | Total | 3-Ptr | | Reb | ooun | ds | | | | | | | |
|-----|--|-----|--------|--------------------------------|--------|-------------------------|------|-----|-------------------|--------|----|----|-----|-----|-------------------------|
| ## | Player | | FG-FGA | FG-FGA | FT-FTA | Off | Def | Tot | PF | TP | Α | то | Blk | Stl | Min |
| 04 | Justin McKoy | f | 2-3 | 0-0 | 3-3 | 1 | 1 | 2 | 1 | 7 | 1 | 2 | 0 | 2 | 19 |
| 10 | Sam Hauser | f | 5-7 | 1-3 | 0-0 | 0 | 6 | 6 | 1 | 11 | 0 | 0 | 0 | 0 | 18 |
| 30 | Jay Huff | f | 6-7 | 0-1 | 1-2 | 2 | 3 | 5 | 1 | 13 | 0 | 0 | 3 | 0 | 14 |
| 02 | Reece Beekman | g | 1-3 | 0-1 | 0-0 | 0 | 2 | 2 | 0 | 2 8 | 4 | 0 | 0 | 3 | 22 |
| 53 | Tomas Woldetensae | g | 2-5 | 2-4 | 2-2 | 0 | 3 | 3 | 0 | 8 | 4 | 1 | 0 | 0 | 23 |
| 00 | Kihei Clark | | 0-2 | 0-1 | 0-0 | 0 | 0 | 0 | 2 | 0 | 3 | 3 | 0 | 0 | 15 |
| 01 | Jabri Abdur-Rahim | | 0-3 | 0-2 | 0-0 | 0 | 1 | 1 | 1 | 0 | 1 | 0 | 0 | 0 | 11 |
| 11 | Malachi Poindexter | | 0-1 | 0-1 | 0-0 | 0 | 0 | 0 | 0 | 0 | 0 | 0 | 0 | 0 | 1 |
| 12 | Chase Coleman | | 0-0 | 0-0 | 0-0 | 0 | 0 | 0 | 0 | 0 | 0 | 0 | 0 | 0 | 1 |
| 13 | Casey Morsell | | 3-6 | 1-3 | 0-0 | 0 | 0 | 0 | 1 | 7 | 2 | 1 | 0 | 0 | 15 |
| 21 | Kadin Shedrick | | 5-6 | 0-0 | 2-2 | 4 | 4 | 8 | 3 | 12 | 0 | 2 | 0 | 0 | 18 |
| 22 | Francisco Caffaro | | 0-1 | 0-0 | 0-0 | 0 | 0 | 0 | 2 | 0 | 0 | 0 | 0 | 0 | 6 |
| 23 | Kody Stattmann | | 2-4 | 0-1 | 0-0 | 0 | 4 | 4 | 0 | 4 | 2 | 0 | 0 | 0 | 14 |
| 24 | Austin Katstra | | 0-1 | 0-0 | 0-0 | 1 | 0 | 1 | 0 | 0 | 0 | 0 | 0 | 0 | 1 |
| 25 | Trey Murphy III | | 3-7 | 1-4 | 3-3 | 1 | 3 | 4 | 3 | 10 | 1 | 0 | 0 | 0 | 17 |
| 33 | Carson McCorkle | | 1-2 | 0-1 | 0-0 | 0 | 2 | 2 | 0 | 2 | 0 | 0 | 0 | 0 | 5 |
| | Team | | | | | 0 | 0 | 0 | | | | | | | |
| | Totals | | 30-58 | 5-22 | 11-12 | 9 | 29 | 38 | 15 | 76 | 18 | 9 | 3 | 5 | 200 |
| 3FC | 6 % 1st Half: 18-27 66.7% 6 % 1st Half: 3-10 30.0% 7 % 1st Half: 6-7 85.7% | 2nc | | -31 38.7 -12 16.7 -5 100 | % Gan | ne: 3 ne: 1 ne: 1 | 5-22 | 22 | .7% .7% .7% | | | | | | eadball ebounds 0 |

Officials: Sean Hull,Ramie Styons,Bill Covington, Jr. Technical fouls: Saint Francis (PA)-None. Virginia-None. Attendance: 250 220-21 Men's Basketball. Round: 0. Saint Francis (PA) vs Virginia. Played at

| Score by periods | 1st | 2nd | Total |
|--------------------|-----|-----|-------|
| Saint Francis (PA) | 13 | 38 | 51 |
| Virginia | 45 | 31 | 76 |



1CC

Official Basketball Box Score -- Game Totals -- Final Statistics Virginia vs San Francisco 11/27/20 11:30 am at Montville, CT

Virginia 60 • 1-1,0-0 ACC

| | | | Total | 3-Ptr | | Reb | oun | ds | | | | | | | |
|-----|---|-----|--------|--------------------------------|--------|-------------------------|------|-----|-----|----|---|----|-----|-----|--------------------------|
| ## | Player | | FG-FGA | FG-FGA | FT-FTA | Off | Def | Tot | PF | TP | Α | TO | Blk | Stl | Min |
| 04 | Justin McKoy | f | 4-8 | 1-2 | 2-2 | 0 | 6 | 6 | 1 | 11 | 1 | 1 | 0 | 0 | 18 |
| 10 | Sam Hauser | f | 5-11 | 0-3 | 0-0 | 0 | 6 | 6 | 1 | 10 | 0 | 3 | 1 | 0 | 34 |
| 30 | Jay Huff | f | 1-2 | 0-1 | 2-2 | 0 | 7 | 7 | 1 | 4 | 1 | 0 | 2 | 0 | 26 |
| 00 | Kihei Clark | g | 1-5 | 0-2 | 7-10 | 0 | 2 | 2 | 2 | 9 | 2 | 3 | 0 | 1 | 32 |
| 13 | Casey Morsell | g | 2-5 | 0-0 | 0-0 | 1 | 0 | 1 | 0 | 4 | 0 | 1 | 1 | 0 | 13 |
| 02 | Reece Beekman | | 5-6 | 1-1 | 0-0 | 0 | 4 | 4 | 4 | 11 | 0 | 0 | 1 | 0 | 27 |
| 21 | Kadin Shedrick | | 0-3 | 0-1 | 0-0 | 1 | 2 | 3 | 1 | 0 | 0 | 0 | 1 | 0 | 8 |
| 23 | Kody Stattmann | | 1-3 | 0-0 | 0-0 | 0 | 1 | 1 | 0 | 2 | 0 | 0 | 0 | 1 | 7 |
| 25 | Trey Murphy III | | 0-6 | 0-1 | 4-4 | 0 | 1 | 1 | 1 | 4 | 0 | 0 | 0 | 1 | 25 |
| 53 | Tomas Woldetensae | | 2-2 | 1-1 | 0-0 | 0 | 0 | 0 | 1 | 5 | 1 | 0 | 0 | 0 | 10 |
| | Team | | | | | 3 | 2 | 5 | | | | | | | |
| | Totals | | 21-51 | 3-12 | 15-18 | 5 | 31 | 36 | 12 | 60 | 5 | 8 | 6 | 3 | 200 |
| 3FC | 5 % 1st Half: 7-25 28.0% 5 % 1st Half: 2-8 25.0% 5 % 1st Half: 8-10 80.0% | 2nd | | -26 53.8 -4 25.0 -8 87.5 | % Gan | ne: 2 ne: 3 ne: 1 | 3-12 | 25 | .0% | | | | | | Deadball ebounds 2 |

San Francisco 61 • 2-1,0-0 WCC

| | | | Total | 3-Ptr | | Ret | oun | ds | | | | | | | |
|-----|--------------------------|-----|---------|---------------------------------|--------|-------------------------|-----|------|-------------------|----|----|----|-----|-----|--------------------------|
| ## | Player | | FG-FGA | FG-FGA | FT-FTA | Off | Def | Tot | PF | TP | Α | TO | Blk | Stl | Min |
| 34 | Taavi Jurkatamm | f | 3-9 | 2-4 | 0-0 | 2 | 3 | 5 | 4 | 8 | 1 | 3 | 0 | 1 | 31 |
| 43 | Samba Kane | с | 0-1 | 0-0 | 0-0 | 1 | 1 | 2 | 1 | 0 | 0 | 0 | 1 | 0 | 9 |
| 00 | Khalil Shabazz | g | 5-11 | 3-4 | 1-1 | 1 | 4 | 5 | 1 | 14 | 1 | 1 | 0 | 0 | 27 |
| 01 | Jamaree Bouyea | g | 8-15 | 3-6 | 0-0 | 0 | 3 | 3 | 2 | 19 | 6 | 0 | 0 | 2 | 35 |
| 11 | Damari Milstead | g | 0-5 | 0-1 | 0-0 | 1 | 2 | 3 | 1 | 0 | 4 | 1 | 0 | 1 | 23 |
| 03 | Isaiah Hawthorne | | 0-1 | 0-1 | 0-0 | 1 | 0 | 1 | 1 | 0 | 0 | 1 | 0 | 0 | 2 |
| 10 | Josh Kunen | | 3-5 | 2-2 | 0-1 | 0 | 7 | 7 | 3 | 8 | 0 | 1 | 1 | 1 | 29 |
| 22 | Dzmitry Ryuny | | 3-10 | 3-10 | 1-2 | 0 | 4 | 4 | 3 | 10 | 2 | 0 | 1 | 1 | 34 |
| 31 | Jonas Visser | | 1-1 | 0-0 | 0-0 | 0 | 1 | 1 | 0 | 2 | 0 | 0 | 0 | 0 | 10 |
| | Team | | | | | 0 | 1 | 1 | | | | 1 | | | |
| | Totals | | 23-58 | 13-28 | 2-4 | 6 | 26 | 32 | 16 | 61 | 14 | 8 | 3 | 6 | 200 |
| 3FC | 6 % 1st Half: 4-13 30.8% | 2nc | half: 9 | -29 51.7 -15 60.0 -2 50.0 | % Gan | ne: 2 ne: 1 ne: 1 | | 3 46 | .7% .4% .0% | | | | | | Deadball ebounds 0 |

Officials: Todd Austin,Lee Cassell,DJ Carstensen

Technical fouls: Virginia-None. San Francisco-None Attendance:

2020-21 Men's Basketball. Round: 0. San Francisco vs Virginia. Played at Moheg

| Score by periods | 1st | 2nd | Total |
|------------------|-----|-----|-------|
| Virginia | 24 | 36 | 60 |
| San Francisco | 21 | 40 | 61 |

Official Basketball Box Score -- Game Totals -- Final Statistics Kent St. vs Virginia 12/04/20 6:00 pm at Charlottesville, VA

Kent St. 64 • 1-1,0-0 MAC

| | | | Total | 3-Ptr | | Rel | ooun | ds | | | | | | | |
|----|--------------------|---|--------|--------|--------|-----|------|-----|----|----|----|----|-----|-----|-----|
| ## | Player | | FG-FGA | FG-FGA | FT-FTA | Off | Def | Tot | PF | TP | Α | TO | Blk | Stl | Min |
| 05 | Danny Pippen | f | 5-16 | 3-10 | 0-0 | 1 | 4 | 5 | 5 | 13 | 2 | 4 | 0 | 0 | 37 |
| 21 | Justyn Hamilton | f | 6-11 | 0-1 | 0-0 | 3 | 2 | 5 | 5 | 12 | 2 | 1 | 0 | 0 | 38 |
| 01 | Michael Nuga | g | 8-18 | 4-13 | 0-0 | 1 | 5 | 6 | 2 | 20 | 2 | 1 | 0 | 2 | 44 |
| 02 | Malique Jacobs | g | 2-6 | 0-1 | 3-4 | 2 | 3 | 5 | 5 | 7 | 3 | 2 | 0 | 4 | 30 |
| 11 | Giovanni Santiago | g | 3-7 | 2-4 | 0-0 | 0 | 5 | 5 | 5 | 8 | 0 | 1 | 0 | 0 | 38 |
| 23 | Evan Bainbridge | | 0-1 | 0-1 | 2-2 | 0 | 0 | 0 | 0 | 2 | 1 | 0 | 0 | 0 | 4 |
| 32 | Gabe O'Neal | | 0-0 | 0-0 | 0-0 | 1 | 0 | 1 | 2 | 0 | 0 | 1 | 0 | 1 | 11 |
| 33 | Jeremiah Hernandez | | 0-2 | 0-1 | 0-0 | 0 | 0 | 0 | 1 | 0 | 2 | 1 | 0 | 1 | 19 |
| 55 | James Jordan | | 1-2 | 0-1 | 0-0 | 1 | 1 | 2 | 0 | 2 | 0 | 0 | 0 | 0 | 4 |
| | Team | | | | | 1 | 0 | 1 | | | | 1 | | | |
| | Totals | | 25-63 | 9-32 | 5-6 | 10 | 20 | 30 | 25 | 64 | 12 | 12 | 0 | 8 | 225 |
| | | | | | | | | | _ | | | | | | |

 FG % 1st Half:
 9-25
 36.0%
 2nd half:
 15-27
 55.6%
 OT:
 1-11

 3FG % 1st Half:
 2-12
 16.7%
 2nd half:
 7-14
 50.0%
 OT:
 0-6

 FT % 1st Half:
 2-2
 100.0
 2nd half:
 3-4
 75.0%
 OT:
 0-0
 OT: 1-11 9.1% Game: 25-63 39.7% Deadball 0.0% Game: 9-32 28.1% Rebounds 2 0.0% Game. 5-6 83.3%

Virginia 71 • 3-1,0-0 ACC

| | | | Total | 3-Ptr | | Rel | ooun | ds | | | | | | | |
|----|---------------------------|---|--------|----------|--------|-----|------|------|----|------|----|----|-------|-----|---------------------|
| ## | Player | | FG-FGA | FG-FGA | FT-FTA | Off | Def | Tot | PF | TP | Α | то | Blk | Stl | Min |
| 04 | Justin McKoy | f | 0-1 | 0-0 | 0-0 | 0 | 2 | 2 | 2 | 0 | 1 | 1 | 0 | 0 | 11 |
| 10 | Sam Hauser | f | 7-14 | 3-7 | 1-2 | 2 | 5 | 7 | 1 | 18 | 4 | 2 | 1 | 0 | 41 |
| 30 | Jay Huff | f | 5-9 | 1-2 | 7-8 | 0 | 11 | 11 | 0 | 18 | 1 | 1 | 2 | 0 | 37 |
| 02 | Reece Beekman | g | 2-4 | 0-2 | 0-0 | 0 | 3 | 3 | 2 | 4 | 0 | 2 | 0 | 2 | 31 |
| 53 | Tomas Woldetensae | g | 2-6 | 1-4 | 0-0 | 0 | 1 | 1 | 4 | 5 | 2 | 3 | 0 | 2 | 31 |
| 00 | Kihei Clark | | 2-4 | 1-1 | 9-12 | 0 | 1 | 1 | 1 | 14 | 3 | 1 | 0 | 0 | 38 |
| 13 | Casey Morsell | | 1-2 | 0-0 | 2-2 | 0 | 0 | 0 | 1 | 4 | 1 | 0 | 0 | 0 | 11 |
| 21 | Kadin Shedrick | | 0-0 | 0-0 | 0-2 | 0 | 0 | 0 | 1 | 0 | 0 | 1 | 0 | 0 | 6 |
| 25 | Trey Murphy III | | 2-4 | 1-2 | 3-4 | 2 | 2 | 4 | 1 | 8 | 2 | 0 | 1 | 2 | 19 |
| | Team | | | | | 1 | 2 | 3 | | | | 1 | | | |
| | Totals | | 21-44 | 7-18 | 22-30 | 5 | 27 | 32 | 13 | 71 | 14 | 12 | 4 | 6 | 225 |
| | 6 % 1st Half: 11-24 45.8% | | | -15 53.3 | | 2-5 | | 0.0% | | ame: | | | 47.79 | | Deadball ebounds |

FT % 1st Half: 2-4 50.0% 2nd half: 1-5 35.3% OT: 1-2 50.0% Game: 2-30 73.3% Officials: Justin Porterfield, Lee Cassell, Ron Groover

Technical fouls: Kent St.-None. Virginia-None.

Attendance: 250 2020-21 Men's Basketball. Round: 0. Kent St. vs Virginia. Played at John Paul

| Score by periods | 1st | 2nd | ОТ | Total |
|------------------|-----|-----|----|-------|
| Kent St. | 22 | 40 | 2 | 64 |
| Virginia | 29 | 33 | 9 | 71 |



4C[

6



Official Basketball Box Score -- Game Totals -- Final Statistics William & Mary vs Virginia 12/22/20 2:00 pm at Charlottesville, VA

| WI | lliam & Ma | 1ry 40 | J • 2-3 | ,0-0 | Total | 3-Ptr | | Ret | boun | ds | | | | | | | |
|-----|---|---------------------|------------------------|------|-------|---------------------------------|--------|-----|-----------------------|----|-------------------|----|---|----|-----|-----|--------------------------|
| ## | Player | | | | | FG-FGA | FT-FTA | 1 | Def | | PF | TP | А | то | Blk | Stl | Min |
| 21 | Quinn Blair | | | f | 1-5 | 0-2 | 4-4 | 3 | 1 | 4 | 3 | 6 | 0 | 1 | 0 | 0 | 23 |
| 30 | Mehkel Har | vey | | с | 2-4 | 0-0 | 0-0 | 0 | 0 | 0 | 0 | 4 | 0 | 0 | 0 | 0 | 11 |
| 05 | Yuri Coving | gton | | g | 3-7 | 2-3 | 4-4 | 1 | 3 | 4 | 4 | 12 | 2 | 7 | 0 | 0 | 24 |
| 12 | Luke Loewe | 5 | | g | 2-10 | 0-4 | 1-1 | 0 | 1 | 1 | 3 | 5 | 4 | 3 | 0 | 1 | 35 |
| 23 | Connor Koo | chera | | g | 4-13 | 0-5 | 0-1 | 3 | 3 | 6 | 0 | 8 | 0 | 0 | 0 | 1 | 32 |
| 01 | Jake Milker | eit | | | 1-7 | 1-3 | 0-0 | 0 | 1 | 1 | 0 | 3 | 0 | 0 | 0 | 0 | 21 |
| 10 | Rainers Her | rmano | vskis | | 0-0 | 0-0 | 0-0 | 0 | 0 | 0 | 0 | 0 | 0 | 0 | 0 | 0 | 9 |
| 11 | Thornton S | cott | | | 0-0 | 0-0 | 0-0 | 0 | 0 | 0 | 1 | 0 | 0 | 1 | 0 | 1 | 13 |
| 15 | Miguel Ayes | sa | | | 0-0 | 0-0 | 0-0 | 0 | 0 | 0 | 0 | 0 | 0 | 0 | 0 | 0 | 3 |
| 24 | Austin Was | hburn | | | 0-0 | 0-0 | 0-0 | 0 | 0 | 0 | 0 | 0 | 0 | 1 | 0 | 0 | 3 |
| 35 | Ben Wight | | | | 1-4 | 0-0 | 0-0 | 4 | 3 | 7 | 5 | 2 | 0 | 1 | 0 | 0 | 26 |
| | Team | | | | | | | 3 | 3 | 6 | | | | 3 | | | |
| | Totals | | | | 14-50 | 3-17 | 9-10 | 14 | 15 | 29 | 16 | 40 | 6 | 17 | 0 | 3 | 200 |
| 3FG | % 1st Half: % 1st Half: % 1st Half: | 5-27 1-11 3-4 | 18.5% 9.1% 75.0% | 2nc | half: | -23 39.1 2-6 33.3 5-6 100 | 3% Gan | | L4-50 3-17 9-10 | 17 | .0% .6% .0% | | | | | | Deadball ebounds 1 |

Virginia 76 • 4-1.0-0 ACC

| | gina / 0 v + 1,0 v Acc | | Total | 3-Ptr | | Reb | ooun | ds | | | | | | | | | |
|---|------------------------|---|--------|--------|--|-----|------|-----|----|----|----|----|-----|-----|-----|--|--|
| ## | Player | | FG-FGA | FG-FGA | FT-FTA | Off | Def | Tot | PF | TP | Α | то | Blk | Stl | Min | | |
| 10 | Sam Hauser | f | 3-7 | 3-7 | 0-0 | 1 | 2 | 3 | 0 | 9 | 2 | 1 | 0 | 0 | 35 | | |
| 30 | Jay Huff | f | 4-7 | 1-2 | 0-0 | 2 | 2 | 4 | 1 | 9 | 1 | 1 | 3 | 1 | 17 | | |
| 00 | Kihei Clark | g | 3-6 | 0-1 | 0-0 | 0 | 2 | 2 | 1 | 6 | 4 | 1 | 0 | 2 | 34 | | |
| 25 | Trey Murphy III | g | 6-9 | 3-6 | 0-1 | 1 | 3 | 4 | 1 | 15 | 3 | 0 | 0 | 0 | 32 | | |
| 53 | Tomas Woldetensae | g | 1-4 | 1-4 | 2-2 | 0 | 2 | 2 | 2 | 5 | 0 | 0 | 0 | 1 | 16 | | |
| 01 | Jabri Abdur-Rahim | | 0-0 | 0-0 | 2-2 | 0 | 1 | 1 | 1 | 2 | 0 | 0 | 0 | 1 | 5 | | |
| 02 | Reece Beekman | | 3-6 | 0-1 | 0-0 | 0 | 2 | 2 | 0 | 6 | 4 | 0 | 0 | 1 | 11 | | |
| 04 | Justin McKoy | | 1-3 | 0-2 | 1-2 | 0 | 1 | 1 | 1 | 3 | 1 | 0 | 0 | 0 | 7 | | |
| 05 | Jayden Nixon | | 0-0 | 0-0 | 0-0 | 0 | 0 | 0 | 0 | 0 | 0 | 0 | 0 | 0 | 2 | | |
| 12 | Chase Coleman | | 0-0 | 0-0 | 0-0 | 0 | 0 | 0 | 0 | 0 | 0 | 0 | 0 | 0 | 2 | | |
| 13 | Casey Morsell | | 3-6 | 0-2 | 0-0 | 0 | 2 | 2 | 0 | 6 | 0 | 1 | 1 | 1 | 14 | | |
| 21 | Kadin Shedrick | | 3-6 | 0-0 | 4-5 | 5 | 2 | 7 | 1 | 10 | 0 | 2 | 1 | 0 | 16 | | |
| 22 | Francisco Caffaro | | 0-0 | 0-0 | 2-2 | 1 | 1 | 2 | 1 | 2 | 0 | 0 | 0 | 0 | 4 | | |
| 24 | Austin Katstra | | 1-1 | 1-1 | 0-0 | 0 | 0 | 0 | 0 | 3 | 0 | 0 | 0 | 0 | 2 | | |
| 33 | Carson McCorkle | | 0-0 | 0-0 | 0-0 | 0 | 0 | 0 | 0 | 0 | 1 | 0 | 0 | 1 | 3 | | |
| | Team | | | | | 3 | 2 | 5 | | | | 1 | | | | | |
| | Totals | | 28-55 | 9-26 | 11-14 | 13 | 22 | 35 | 9 | 76 | 16 | 7 | 5 | 8 | 200 | | |
| FG % 1st Half: 15-27 55.6% 2nd half: 13-28 46.4% Game: 28-55 50.9% Deadball 3FG % 1st Half: 4-13 30.8% 2nd half: 5-13 38.5% Game: 9-26 34.6% Rebounds FT % 1st Half: 2-3 66.7% 2nd half: 9-11 81.8% Game: 11-14 78.6% 2 | | | | | | | | | | | | | | | | | |
| | | | | | Officials: Brent Hampton,Tim Clougherty,Tony Henderson Technical fouls: William & Mary-None. Virainia-None. | | | | | | | | | | | | |

Attendance: 250

2020-21 Men's Basketball. Round: 0. Virginia vs William & Mary. Played at John

| Score by periods | 1st | 2nd | Total |
|------------------|-----|-----|-------|
| William & Mary | 14 | 26 | 40 |
| Virginia | 36 | 40 | 76 |

Official Basketball Box Score -- Game Totals -- Final Statistics Virginia vs Notre Dame 12/30/20 6:00 pm at Notre Dame, IN


Virginia 66 • 5-2,1-0 ACC

| | | | Total | 3-Ptr | | | | | | | | | | | |
|----|-------------------|---|--------|--------|--------|-----|-----|-----|----|----|---------------------------|----|-----|-----|-----|
| ## | Player | | FG-FGA | FG-FGA | FT-FTA | Off | Def | Tot | PF | TP | А | TO | Blk | Stl | Min |
| 10 | Sam Hauser | f | 5-13 | 3-8 | 0-0 | 2 | 8 | 10 | 1 | 13 | 4 | 1 | 0 | 0 | 38 |
| 30 | Jay Huff | f | 7-9 | 1-3 | 0-0 | 0 | 5 | 5 | 4 | 15 | 1 | 2 | 1 | 0 | 24 |
| 00 | Kihei Clark | g | 7-12 | 2-4 | 3-6 | 0 | 3 | 3 | 0 | 19 | 5 | 0 | 0 | 0 | 38 |
| 13 | Casey Morsell | g | 2-9 | 1-3 | 1-2 | 0 | 2 | 2 | 3 | 6 | 1 | 0 | 1 | 2 | 27 |
| 25 | Trey Murphy III | g | 2-5 | 1-4 | 0-0 | 1 | 3 | 4 | 1 | 5 | 1 | 0 | 1 | 0 | 31 |
| 02 | Reece Beekman | | 0-2 | 0-1 | 0-0 | 0 | 1 | 1 | 1 | 0 | 0 | 1 | 0 | 1 | 13 |
| 04 | Justin McKoy | | 3-5 | 0-1 | 0-0 | 3 | 3 | 6 | 4 | 6 | 1 | 0 | 0 | 0 | 10 |
| 21 | Kadin Shedrick | | 1-1 | 0-0 | 0-0 | 0 | 1 | 1 | 0 | 2 | 0 | 1 | 0 | 0 | 4 |
| 53 | Tomas Woldetensae | | 0-2 | 0-2 | 0-0 | 0 | 1 | 1 | 1 | 0 | 1 | 0 | 0 | 0 | 15 |
| | Team | | | | | 1 | 1 | 2 | | | | | | | |
| | Totals | | 27-58 | 8-26 | 4-8 | 7 | 28 | 35 | 15 | 66 | 14 | 5 | 3 | 3 | 200 |
| | | | | | | | | | | | Deadball lebounds 0 | | | | |

Notre Dame 57 • 3-5,0-2 ACC

| | | | Total | 3-Ptr | | Reb | oun | ds . | | | | | | | |
|-----|---|---|--------|--------|--------|-----|-----|------|----|----|----|----|-----|-----|-----|
| ## | Player | | FG-FGA | FG-FGA | FT-FTA | Off | Def | Tot | PF | TP | Α | TO | Blk | Stl | Min |
| 14 | Nate Laszewski | f | 8-11 | 4-7 | 8-10 | 1 | 5 | 6 | 2 | 28 | 1 | 0 | 0 | 1 | 37 |
| 02 | Trey Wertz | g | 0-2 | 0-0 | 1-2 | 0 | 2 | 2 | 0 | 1 | 1 | 0 | 0 | 0 | 10 |
| 03 | Prentiss Hubb | g | 1-8 | 0-6 | 2-2 | 0 | 2 | 2 | 2 | 4 | 8 | 3 | 0 | 1 | 39 |
| 05 | Cormac Ryan | g | 0-4 | 0-3 | 0-0 | 2 | 2 | 4 | 3 | 0 | 0 | 2 | 0 | 1 | 29 |
| 23 | Dane Goodwin | g | 2-8 | 1-3 | 0-0 | 0 | 7 | 7 | 0 | 5 | 1 | 0 | 0 | 0 | 34 |
| 11 | Juwan Durham | | 7-11 | 0-0 | 5-7 | 0 | 5 | 5 | 3 | 19 | 1 | 2 | 1 | 0 | 30 |
| 13 | Nikola Djogo | | 0-1 | 0-1 | 0-0 | 0 | 4 | 4 | 1 | 0 | 1 | 0 | 0 | 0 | 21 |
| | Team | | | | | 0 | 1 | 1 | | | | | | | |
| | Totals | | 18-45 | 5-20 | 16-21 | 3 | 28 | 31 | 11 | 57 | 13 | 7 | 1 | 3 | 200 |
| 3FC | FG % 1st Half: 7-22 31.8% 2nd half: 11-23 47.8% Game: 18-45 40.0% Deadball 3FG % 1st Half: 2-9 22.2% 2nd half: 3-11 27.3% Game: 18-45 40.0% Deadball FT % 1st Half: 8-11 72.7% 2nd half: 8-10 80.0% Game: 16-21 76.2% 1 | | | | | | | | | | | | | | |

Officials: Tommy Morrissey, Brian Dorsey, Bill Covington, Jr. Attendance: 86 2020-21 Men's Basketball. Round: 0. Notre Dame vs Virginia. Played at Purcell





4CC

4CC

Official Basketball Box Score -- Game Totals -- Final Statistics Virginia vs Gonzaga

Virginia 75 • 4-2,0-0 ACC

| Virginia 75 • 4-2,0-0 ACC Total 3-Ptr Rebounds | | | | | | | | | | | | | | |
|--|---|--|---|--|--|---|--|---|---|---|---|--|--------------------------------------|--|
| | | Total | 3-Ptr | | Rel | ooun | ds | | | | | | | |
| ## | Player | FG-FGA | FG-FGA | FT-FTA | Off | Def | Tot | PF | TP | Α | TO | Blk | Stl | Min |
| 10 | Sam Hauser | 3-11 | 0-4 | 4-4 | 1 | 4 | 5 | 1 | 10 | 1 | 1 | 0 | 1 | 33 |
| 30 | Jay Huff | 4-5 | 1-1 | 0-0 | 4 | 2 | 6 | 4 | 9 | 0 | 2 | 3 | 0 | 13 |
| 00 | Kihei Clark | 7-14 | 1-3 | 4-4 | 0 | 2 | 2 | 1 | 19 | 4 | 6 | 0 | 0 | 33 |
| 02 | Reece Beekman | 1-2 | 1-1 | 0-2 | 0 | 2 | 2 | 2 | 3 | 4 | 3 | 0 | 0 | 29 |
| 53 | Tomas Woldetensae | 2-5 | 2-4 | 0-0 | 0 | 0 | 0 | 3 | 6 | 0 | 0 | 0 | 1 | 16 |
| 01 | Jabri Abdur-Rahim | 0-1 | 0-1 | 0-0 | 0 | 0 | 0 | 4 | 0 | 0 | 0 | 1 | 0 | 8 |
| 04 | Justin McKoy | 1-2 | 1-2 | 2-2 | 0 | 2 | 2 | 0 | 5 | 0 | 0 | 0 | 0 | 8 |
| 13 | Casey Morsell | 3-6 | 0-3 | 2-2 | 0 | 1 | 1 | 2 | 8 | 0 | 2 | 0 | 0 | 18 |
| 21 | Kadin Shedrick | 0-1 | 0-0 | 0-0 | 2 | 2 | 4 | 2 | 0 | 2 | 0 | 0 | 1 | 10 |
| 22 | Francisco Caffaro | 0-0 | 0-0 | 0-0 | 0 | 0 | 0 | 0 | 0 | 1 | 0 | 0 | 0 | 5 |
| 25 | Trey Murphy III | 5-7 | 4-6 | 1-2 | 0 | 3 | 3 | 1 | 15 | 2 | 1 | 0 | 1 | 27 |
| | Team | | | | 0 | 0 | 0 | | | | | | | |
| | Totals | 26-54 | 10-25 | 13-16 | 7 | 18 | 25 | 20 | 75 | 14 | 15 | 4 | 4 | 200 |
| FG % 1st Half: 12-26 46.2% 2nd half: 14-28 50.0% Game: 26-54 48.1% Deadba 3FG % 1st Half: 4-12 33.3% 2nd half: 6-13 46.2% Game: 10-25 40.0% Rebound FT % 1st Half: 3 - 4 75.0% 2nd half: 10-12 83.3% Game: 13-16 81.3% 1,1 Gonzaga 98 • 7-0,0-0 WCC Total 3-Ptr Rebounds | | | | | | | | | | | | | | |
| Go | nzaga 98 • 7-0,0-0 WCC | | 3-Ptr | | Rel | ooun | ds | | | | | | | |
| Go ## | nzaga 98 ● 7-0,0-0 WCC Player | Total | 3-Ptr FG-FGA | FT-FTA | 1 | ooun Def | · · · | PF | TP | A | то | Blk | Stl | Min |
| | 2 | Total FG-FGA | | FT-FTA 11-13 | 1 | | · · · | PF 2 | TP 29 | <u>A</u> | <u>то</u> 1 | Blk 1 | Stl | Min 28 |
| ## | Player Drew Timme | Total FG-FGA | FG-FGA | | Off | Def | Tot | | | | | | | |
| ## 02 | Player Drew Timme | Total FG-FGA 9-15 3-4 | FG-FGA 0-1 | 11-13 | Off 3 | Def 5 | Tot 8 | 2 | 29 | 3 | 1 | 1 | 1 | 28 |
| ## 02 22 | Player Drew Timme Anton Watson | Total FG-FGA 9-15 3-4 11-15 | FG-FGA 0-1 0-0 | 11-13 0-1 | Off 3 1 | Def 5 1 | Tot 8 2 | 2 2 | 29 6 | 3 3 | 1 0 | 1 1 | 1 0 | 28 16 |
| ## 02 22 24 | Player Drew Timme Anton Watson Corey Kispert | Total FG-FGA 9-15 3-4 11-15 3-7 | FG-FGA 0-1 0-0 9-13 | 11-13 0-1 1-2 | Off 3 1 0 | Def 5 1 | Tot 8 2 1 | 2 2 3 | 29 6 32 | 3 3 3 | 1 0 1 | 1 1 0 | 1 0 0 | 28 16 30 |
| ## 02 22 24 01 | Player Drew Timme Anton Watson Corey Kispert Jalen Suggs | Total FG-FGA 9-15 3-4 11-15 3-7 | FG-FGA 0-1 0-0 9-13 0-1 | 11-13 0-1 1-2 2-2 | Off 3 1 0 2 | Def 5 1 1 5 | Tot 8 2 1 7 | 2 2 3 2 | 29 6 32 8 | 3 3 3 6 | 1 0 1 | 1 1 0 0 | 1 0 0 4 | 28 16 30 29 |
| ## 02 22 24 01 11 | Player Drew Timme Anton Watson Corey Kispert Jalen Suggs Joel Ayayi | Total FG-FGA 9-15 3-4 11-15 3-7 3-6 | FG-FGA 0-1 0-0 9-13 0-1 1-4 | 11-13 0-1 1-2 2-2 1-2 | Off 3 1 0 2 0 | Def 5 1 1 5 4 | Tot 8 2 1 7 4 0 4 | 2 2 3 2 2 | 29 6 32 8 8 0 7 | 3 3 6 2 | 1 0 1 1 0 | 1 1 0 0 | 1 0 4 0 | 28 16 30 29 35 |
| ## 02 22 24 01 11 00 | Player Drew Timme Anton Watson Corey Kispert Jalen Suggs Joel Ayayi Julian Strawther | Total FG-FGA 9-15 3-4 11-15 3-7 3-6 0-1 | FG-FGA 0-1 0-0 9-13 0-1 1-4 0-1 | 11-13 0-1 1-2 2-2 1-2 0-0 | Off 3 1 0 2 0 0 | Def 5 1 1 5 4 0 | Tot 8 2 1 7 4 0 | 2 2 3 2 2 0 | 29 6 32 8 8 0 | 3 3 6 2 0 | 1 0 1 1 0 0 | 1 1 0 0 0 0 | 1 0 4 0 | 28 16 30 29 35 5 |
| ## 02 22 24 01 11 00 03 | Player Drew Timme Anton Watson Corey Kispert Jalen Suggs Joel Ayayi Julian Strawther Andrew Nembhard | Total FG-FGA 9-15 3-4 11-15 3-7 3-6 0-1 3-3 | FG-FGA 0-1 0-0 9-13 0-1 1-4 0-1 0-0 | 11-13 0-1 1-2 2-2 1-2 0-0 1-1 | Off 3 1 0 2 0 0 0 0 | Def 5 1 5 4 0 4 | Tot 8 2 1 7 4 0 4 | 2 2 3 2 2 0 1 | 29 6 32 8 8 0 7 6 0 | 3 3 6 2 0 8 | 1 0 1 1 0 0 2 | 1 0 0 0 0 0 | 1 0 4 0 0 | 28 16 30 29 35 5 30 |
| ## 02 22 24 01 11 00 03 04 | Player Drew Timme Anton Watson Corey Kispert Jalen Suggs Joel Ayayi Julian Strawther Andrew Nembhard Aaron Cook | Total FG-FGA 9-15 3-4 11-15 3-7 3-6 0-1 3-3 2-3 | FG-FGA 0-1 0-0 9-13 0-1 1-4 0-1 0-0 0-0 | 11-13 0-1 1-2 2-2 1-2 0-0 1-1 2-2 | Off 3 1 0 2 0 0 0 0 1 | Def 5 1 5 4 0 4 0 4 1 | Tot 8 2 1 7 4 0 4 2 | 2 2 3 2 2 0 1 4 | 29 6 32 8 8 0 7 6 | 3 3 6 2 0 8 1 | 1 0 1 1 0 0 2 1 | 1 1 0 0 0 0 0 0 | 1 0 4 0 1 1 | 28 16 30 29 35 5 30 13 |
| ## 02 24 01 11 00 03 04 10 | Player Drew Timme Anton Watson Corey Kispert Jalen Suggs Joel Ayayi Julian Strawther Andrew Nembhard Aaron Cook Pavel Zakharov | Total FG-FGA 9-15 3-4 11-15 3-7 3-6 0-1 3-3 2-3 0-1 | FG-FGA 0-1 0-0 9-13 0-1 1-4 0-1 0-0 0-0 0-0 | 11-13 0-1 1-2 2-2 1-2 0-0 1-1 2-2 0-0 | Off 3 1 0 2 0 0 0 0 1 0 | Def 5 1 5 4 0 4 1 0 | Tot 8 2 1 7 4 0 4 2 0 | 2 2 3 2 2 0 1 4 1 | 29 6 32 8 8 0 7 6 0 | 3 3 6 2 0 8 1 0 | 1 0 1 0 0 2 1 0 | 1 1 0 0 0 0 0 0 0 0 | 1 0 4 0 1 1 0 | 28 16 30 29 35 5 30 13 2 |
| ## 02 24 01 11 00 03 04 10 21 | Player Drew Timme Anton Watson Corey Kispert Jalen Suggs Joel Ayayi Julian Strawther Andrew Nembhard Aaron Cook Pavel Zakharov Oumar Ballo | Total FG-FGA 9-15 3-4 11-15 3-7 3-6 0-1 3-3 2-3 0-1 1-3 | FG-FGA 0-1 0-0 9-13 0-1 1-4 0-1 0-0 0-0 0-0 0-0 0-0 | 11-13 0-1 1-2 2-2 1-2 0-0 1-1 2-2 0-0 0-0 | Off 3 1 0 2 0 0 0 0 1 0 0 0 | Def 5 1 5 4 0 4 1 0 0 0 | Tot 8 2 1 7 4 0 4 2 0 4 2 0 0 | 2 2 3 2 0 1 4 1 0 | 29 6 32 8 8 0 7 6 0 2 | 3 3 6 2 0 8 1 0 0 | 1 0 1 0 0 2 1 0 1 | 1 1 0 0 0 0 0 0 0 0 0 0 | 1 0 4 0 1 1 0 0 | 28 16 30 29 35 5 30 13 2 6 |
| ## 02 24 01 11 00 03 04 10 21 | Player Drew Timme Anton Watson Corey Kispert Jalen Suggs Joel Ayayi Julian Strawther Andrew Nembhard Aaron Cook Pavel Zakharov Oumar Ballo Dominick Harris | Total FG-FGA 9-15 3-4 11-15 3-7 3-6 0-1 3-3 2-3 0-1 1-3 | FG-FGA 0-1 0-0 9-13 0-1 1-4 0-1 0-0 0-0 0-0 0-0 0-0 0-0 | 11-13 0-1 1-2 2-2 1-2 0-0 1-1 2-2 0-0 0-0 0-0 0-0 | Off 3 1 0 2 0 0 0 0 1 0 0 1 0 0 1 | Def 5 1 5 4 0 4 1 0 0 1 | Tot 8 2 1 7 4 0 4 2 0 0 0 2 | 2 2 3 2 0 1 4 1 0 | 29 6 32 8 8 0 7 6 0 2 0 | 3 3 6 2 0 8 1 0 0 | 1 0 1 0 0 2 1 0 1 | 1 1 0 0 0 0 0 0 0 0 0 0 | 1 0 4 0 1 1 0 0 | 28 16 30 29 35 5 30 13 2 6 6 |

Officials: Terry Oglesby, Kipp Kissinger, Bert Smith Technical fouls: Virginia-None. Gonzaga-None. Attendance: 2795 2020-21 Men's Basketball. Round: 0. Gonzaga vs Virginia. Played at Dickies Are

| Score by periods | 1st | 2nd | Total |
|------------------|-----|-----|-------|
| Virginia | 31 | 44 | 75 |
| Gonzaga | 44 | 54 | 98 |

Official Basketball Box Score -- Game Totals -- Final Statistics Wake Forest vs Virginia 01/06/21 9:00 pm at Charlottesville, VA

Wake Forest 61 • 3-2,0-2 ACC

| | | | Total | 3-Ptr | | Reb | oun | ds | | | | | | | |
|-----|--------------------------|-----|---------|--------------------------------|--------|-----|----------------------|-----|-------------------|----|----|----|-----|-----|--------------------------|
| ## | Player | | FG-FGA | FG-FGA | FT-FTA | Off | Def | Tot | PF | TP | Α | TO | Blk | Stl | Min |
| 01 | Isaiah Mucius | f | 5-12 | 1-3 | 3-3 | 2 | 5 | 7 | 0 | 14 | 0 | 3 | 1 | 0 | 35 |
| 33 | Ody Oguama | f | 4-7 | 0-0 | 0-2 | 1 | 3 | 4 | 3 | 8 | 1 | 0 | 0 | 0 | 24 |
| 20 | Jonah Antonio | g | 5-8 | 4-7 | 0-0 | 0 | 4 | 4 | 2 | 14 | 0 | 2 | 0 | 2 | 31 |
| 23 | Isaiah Wilkins | g | 1-1 | 1-1 | 0-0 | 0 | 3 | 3 | 1 | 3 | 3 | 1 | 0 | 1 | 15 |
| 35 | Carter Whitt | g | 0-2 | 0-1 | 1-2 | 0 | 2 | 2 | 2 | 1 | 2 | 2 | 0 | 0 | 22 |
| 00 | Jahcobi Neath | | 0-0 | 0-0 | 0-0 | 0 | 0 | 0 | 1 | 0 | 1 | 2 | 0 | 0 | 13 |
| 02 | Jalen Johnson | | 0-0 | 0-0 | 0-0 | 0 | 0 | 0 | 0 | 0 | 0 | 0 | 0 | 0 | 9 |
| 04 | Daivien Williamson | | 4-8 | 0-1 | 0-0 | 0 | 1 | 1 | 2 | 8 | 4 | 1 | 0 | 1 | 32 |
| 25 | Ismael Massoud | | 4-7 | 4-6 | 1-4 | 0 | 3 | 3 | 1 | 13 | 1 | 2 | 0 | 0 | 19 |
| | Team | | | | | 1 | 1 | 2 | | | | | | | |
| | Totals | | 23-45 | 10-19 | 5-11 | 4 | 22 | 26 | 12 | 61 | 12 | 13 | 1 | 4 | 200 |
| 3FC | G % 1st Half: 6-10 60.0% | 2nc | half: 4 | -21 38.1 -9 44.4 -6 33.3 | % Gan | | 3-45 0-19 5-11 | 52 | .1% .6% .5% | | | | | | Deadball ebounds 2 |

Virginia 70 • 6-2.2-0 ACC

| • • • | giina / 0 0 0 2/2 0 AC | - | | | | | | | | | | | | | |
|-------|--|---|--------|--------|--------|-----|------|-------|----|----|----|----|-----|-----|-----|
| | | | Total | 3-Ptr | | Rel | ooun | nds . | | | | | | | |
| ## | Player | | FG-FGA | FG-FGA | FT-FTA | Off | Def | Tot | PF | TP | Α | TO | Blk | Stl | Min |
| 10 | Sam Hauser | f | 7-13 | 1-6 | 1-2 | 1 | 10 | 11 | 0 | 16 | 3 | 0 | 0 | 1 | 35 |
| 30 | Jay Huff | f | 4-7 | 1-3 | 2-2 | 1 | 2 | 3 | 2 | 11 | 0 | 1 | 1 | 1 | 25 |
| 00 | Kihei Clark | g | 5-8 | 0-1 | 0-0 | 0 | 1 | 1 | 2 | 10 | 3 | 3 | 0 | 2 | 40 |
| 02 | Reece Beekman | g | 4-8 | 1-3 | 3-4 | 0 | 1 | 1 | 0 | 12 | 3 | 2 | 0 | 5 | 37 |
| 25 | Trey Murphy III | g | 4-8 | 3-6 | 2-2 | 0 | 1 | 1 | 2 | 13 | 2 | 0 | 0 | 1 | 38 |
| 04 | Justin McKoy | | 3-4 | 0-0 | 0-0 | 2 | 3 | 5 | 2 | 6 | 0 | 0 | 0 | 0 | 14 |
| 21 | Kadin Shedrick | | 1-2 | 0-0 | 0-0 | 0 | 0 | 0 | 0 | 2 | 0 | 0 | 0 | 0 | 3 |
| 53 | Tomas Woldetensae | | 0-2 | 0-1 | 0-0 | 0 | 2 | 2 | 0 | 0 | 0 | 0 | 0 | 0 | 8 |
| | Team | | | | | 0 | 2 | 2 | | | | | | | |
| | Totals | | 28-52 | 6-20 | 8-10 | 4 | 22 | 26 | 8 | 70 | 11 | 6 | 1 | 10 | 200 |
| 3FG | FG % 1st Half: 14-27 51.9% 2nd half: 14-25 56.0% Game: 28-52 53.8% Deadball 3FG % 1st Half: 5-12 41.7% 2nd half: 1-8 12.5% Game: 6-20 30.0% Rebounds FT % 1st Half: 1-2 50.0% 2nd half: 7-8 87.5% Game: 8-10 80.0% 0 | | | | | | | | | | | | | | |

| Score by periods | 1st | 2nd | Total |
|------------------|-----|-----|-------|
| Wake Forest | 39 | 22 | 61 |
| Virginia | 34 | 36 | 70 |



4CC

12/26/20 3:00 pm at Fort Worth, TX

Officials: Justin Porterfield,A.J. Desai,Ron Groover Technical fouls: Wake Forest-None. Virginia-None. Attendance: 250

2020-21 Men's Basketball. Round: 0. Virginia vs Wake Forest. Played at John Pa



Official Basketball Box Score -- Game Totals -- Final Statistics Virginia vs Boston College 01/09/21 2:00 pm at Boston, MA



Virginia 61 • 7-2,3-0 ACC

| | | | Total | 3-Ptr | Rebounds | | | | | | | | | | |
|-----|---|---|--------|--------|----------|-----|-----|-----|----|----|---|----|-----|-----|--------|
| ## | Player | | FG-FGA | FG-FGA | FT-FTA | Off | Def | Tot | PF | TP | Α | TO | Blk | Stl | Min |
| 10 | Sam Hauser | f | 7-16 | 2-6 | 1-2 | 2 | 8 | 10 | 2 | 17 | 1 | 2 | 0 | 2 | 36 |
| 30 | Jay Huff | f | 7-11 | 0-1 | 4-4 | 2 | 6 | 8 | 4 | 18 | 0 | 2 | 5 | 1 | 29 |
| 00 | Kihei Clark | g | 6-8 | 0-0 | 0-0 | 0 | 3 | 3 | 0 | 12 | 3 | 1 | 0 | 0 | 40 |
| 02 | Reece Beekman | g | 0-4 | 0-2 | 4-4 | 0 | 3 | 3 | 1 | 4 | 3 | 0 | 0 | 0 | 37 |
| 25 | Trey Murphy III | g | 3-9 | 2-6 | 0-0 | 0 | 4 | 4 | 3 | 8 | 0 | 1 | 1 | 0 | 38 |
| 04 | Justin McKoy | | 1-5 | 0-0 | 0-0 | 1 | 3 | 4 | 2 | 2 | 0 | 0 | 0 | 0 | 9 3 |
| 22 | Francisco Caffaro | | 0-0 | 0-0 | 0-0 | 0 | 0 | 0 | 1 | 0 | 0 | 0 | 0 | 0 | 3 |
| 33 | Carson McCorkle | | 0-0 | 0-0 | 0-0 | 0 | 0 | 0 | 0 | 0 | 0 | 0 | 0 | 0 | 2 |
| 53 | Tomas Woldetensae | | 0-0 | 0-0 | 0-0 | 0 | 0 | 0 | 2 | 0 | 0 | 0 | 0 | 0 | 6 |
| | Team | | | | | 1 | 0 | 1 | | | | 1 | | | |
| | Totals | | 24-53 | 4-15 | 9-10 | 6 | 27 | 33 | 15 | 61 | 7 | 7 | 6 | 3 | 200 |
| 3FC | FG % 1st Half: 10-24 41.7% 2nd half: 14-29 48.3% Game: 24-53 45.3% Deadball 3FG % 1st Half: 3-8 37.5% 2nd half: 1-7 14.3% Game: 4-15 26.7% Rebounds FT % 1st Half: 6-6 100.0 2nd half: 3-4 75.0% Game: 9-10 90.0% 0 | | | | | | | | | | | | | | |

Boston College 49 • 2-9,0-5 ACC

| | | | Total | 3-Ptr | | Reb | ooun | ds | | | | | | | |
|-----|--------------------------|-----|-----------|---------------------------------|--------|-----|-----------------------|-----|-------------------|----|---|----|-----|-----|--------------------------|
| ## | Player | | FG-FGA | FG-FGA | FT-FTA | Off | Def | Tot | PF | TP | Α | TO | Blk | Stl | Min |
| 01 | CJ Felder | f | 3-7 | 1-4 | 2-4 | 1 | 8 | 9 | 2 | 9 | 0 | 0 | 3 | 0 | 32 |
| 33 | James Karnik | с | 2-12 | 1-4 | 2-3 | 4 | 5 | 9 | 3 | 7 | 0 | 1 | 1 | 1 | 32 |
| 05 | Jay Heath | g | 2-10 | 1-3 | 1-2 | 2 | 4 | 6 | 1 | 6 | 3 | 1 | 0 | 0 | 33 |
| 15 | DeMarr Langford | g | 5-7 | 1-2 | 3-5 | 2 | 2 | 4 | 0 | 14 | 2 | 2 | 0 | 1 | 34 |
| 22 | Rich Kelly | g | 4-8 | 1-2 | 1-1 | 1 | 4 | 5 | 1 | 10 | 1 | 6 | 0 | 1 | 32 |
| 10 | Wynston Tabbs | | 0-9 | 0-4 | 0-0 | 1 | 0 | 1 | 2 | 0 | 2 | 0 | 0 | 0 | 21 |
| 14 | Kamari Williams | | 1-1 | 1-1 | 0-0 | 0 | 0 | 0 | 0 | 3 | 1 | 0 | 0 | 0 | 8 |
| 32 | Justin Vander Baan | | 0-1 | 0-1 | 0-0 | 0 | 0 | 0 | 1 | 0 | 0 | 1 | 2 | 0 | 8 |
| | Team | | | | | 2 | 1 | 3 | | | | | | | |
| | Totals | | 17-55 | 6-21 | 9-15 | 13 | 24 | 37 | 10 | 49 | 9 | 11 | 6 | 3 | 200 |
| 3FC | 6 % 1st Half: 4-13 30.8% | 2nc | d half: 2 | -23 30.4 -8 25.0 -10 70.0 | % Gan | | .7-55 6-21 9-15 | 28 | .9% .6% .0% | | | | | | Deadball ebounds 4 |

Officials: Raymie Styons, Tony Henderson, John Gaffney Technical fouls: Virginia-None. Boston College-None.

Attendance: 2020-21 Men's Basketball. Round: 0. Boston College vs Virginia. Played at Silv

| Score by periods | 1st | 2nd | Total |
|------------------|-----|-----|-------|
| Virginia | 29 | 32 | 61 |
| Boston College | 26 | 23 | 49 |

Official Basketball Box Score -- Game Totals -- Final Statistics Virginia vs Clemson 01/16/21 6:00 pm at Clemson, SC

Virginia 85 • 9-2,5-0 ACC

| Vir | ginia 85 • 9-2,5-0 ACC | 2 | | | | | | | | | | | | | |
|-----|------------------------|---|--------|--------|--------|-----|------|-----|----|----|----|--------------------------|-----|-----|-----|
| | | | Total | 3-Ptr | | Reb | ooun | ds | | | | | | | |
| ## | Player | | FG-FGA | FG-FGA | FT-FTA | Off | Def | Tot | PF | TP | Α | то | Blk | Stl | Min |
| 10 | Sam Hauser | f | 5-7 | 4-5 | 0-0 | 0 | 8 | 8 | 0 | 14 | 2 | 2 | 1 | 1 | 29 |
| 30 | Jay Huff | f | 5-12 | 2-6 | 0-0 | 1 | 6 | 7 | 3 | 12 | 5 | 0 | 0 | 0 | 25 |
| 00 | Kihei Clark | g | 5-7 | 0-2 | 2-2 | 0 | 0 | 0 | 0 | 12 | 5 | 0 | 0 | 1 | 27 |
| 02 | Reece Beekman | g | 4-7 | 0-1 | 0-0 | 1 | 4 | 5 | 0 | 8 | 6 | 1 | 0 | 2 | 29 |
| 25 | Trey Murphy III | g | 5-5 | 3-3 | 0-0 | 0 | 3 | 3 | 1 | 13 | 1 | 0 | 0 | 0 | 20 |
| 01 | Jabri Abdur-Rahim | | 1-2 | 0-0 | 0-0 | 0 | 0 | 0 | 0 | 2 | 1 | 0 | 0 | 0 | 4 |
| 04 | Justin McKoy | | 0-2 | 0-0 | 0-0 | 1 | 0 | 1 | 0 | 0 | 0 | 0 | 0 | 0 | 5 |
| 12 | Chase Coleman | | 0-0 | 0-0 | 0-0 | 0 | 0 | 0 | 0 | 0 | 0 | 0 | 0 | 0 | 1 |
| 13 | Casey Morsell | | 2-5 | 1-3 | 0-0 | 1 | 0 | 1 | 0 | 5 | 0 | 0 | 0 | 0 | 22 |
| 22 | Francisco Caffaro | | 1-1 | 0-0 | 0-0 | 2 | 0 | 2 | 4 | 2 | 0 | 3 | 0 | 0 | 13 |
| 24 | Austin Katstra | | 0-0 | 0-0 | 0-0 | 0 | 0 | 0 | 0 | 0 | 0 | 0 | 0 | 0 | 1 |
| 33 | Carson McCorkle | | 1-1 | 1-1 | 0-0 | 0 | 1 | 1 | 0 | 3 | 1 | 0 | 0 | 0 | 4 |
| 53 | Tomas Woldetensae | | 5-7 | 4-6 | 0-0 | 0 | 5 | 5 | 0 | 14 | 1 | 1 | 0 | 2 | 20 |
| | Team | | | | | 0 | 0 | 0 | | | | | | | |
| | Totals | | 34-56 | 15-27 | 2-2 | 6 | 27 | 33 | 8 | 85 | 22 | 7 | 1 | 6 | 200 |
| | | | | | | | | | | | | Deadball ebounds 0 | | | |

Clemson 50 • 9-2,3-2 ACC

| Cle | emson 50 • 9-2,3-2 AC | С | | | | | | | | | | | | | |
|-----|---|---|--------|--------|--------|-----|-----|-----|----|----|---|----|-----|-----|-----|
| | | | Total | 3-Ptr | | Reb | oun | ds | | | | | | | |
| ## | Player | | FG-FGA | FG-FGA | FT-FTA | Off | Def | Tot | PF | TP | Α | то | Blk | Stl | Min |
| 01 | Jonathan Baehre | f | 0-1 | 0-1 | 0-0 | 0 | 0 | 0 | 1 | 0 | 0 | 0 | 0 | 0 | 11 |
| 25 | Aamir Simms | f | 1-9 | 0-4 | 0-0 | 2 | 3 | 5 | 1 | 2 | 2 | 0 | 2 | 0 | 25 |
| 00 | Clyde Trapp | g | 2-4 | 1-2 | 1-2 | 0 | 5 | 5 | 1 | 6 | 1 | 0 | 0 | 0 | 27 |
| 02 | Al-Amir Dawes | g | 0-4 | 0-1 | 0-0 | 0 | 0 | 0 | 1 | 0 | 1 | 1 | 0 | 0 | 20 |
| 12 | Alex Hemenway | g | 2-5 | 2-5 | 0-0 | 0 | 1 | 1 | 1 | 6 | 0 | 1 | 0 | 1 | 16 |
| 03 | Chase Hunter | | 2-3 | 0-0 | 0-0 | 0 | 1 | 1 | 0 | 4 | 0 | 1 | 0 | 0 | 16 |
| 04 | Nick Honor | | 3-7 | 0-3 | 0-0 | 1 | 0 | 1 | 0 | 6 | 2 | 1 | 0 | 0 | 24 |
| 05 | Hunter Tyson | | 3-5 | 1-3 | 0-0 | 0 | 2 | 2 | 2 | 7 | 1 | 2 | 0 | 0 | 18 |
| 10 | Olivier-Maxence Pros | | 1-2 | 0-0 | 2-2 | 0 | 1 | 1 | 0 | 4 | 0 | 1 | 0 | 0 | 12 |
| 11 | Parker Fox | | 0-0 | 0-0 | 0-0 | 0 | 0 | 0 | 0 | 0 | 0 | 0 | 0 | 0 | 1 |
| 15 | John Newman III | | 3-5 | 1-2 | 0-0 | 0 | 1 | 1 | 0 | 7 | 0 | 1 | 0 | 0 | 10 |
| 20 | O'Neil McBride | | 0-0 | 0-0 | 0-0 | 0 | 0 | 0 | 0 | 0 | 0 | 0 | 0 | 0 | 1 |
| 21 | Wells Hoag | | 0-0 | 0-0 | 0-0 | 0 | 0 | 0 | 0 | 0 | 0 | 0 | 0 | 0 | 1 |
| 22 | Lynn Kidd | | 0-0 | 0-0 | 0-0 | 0 | 0 | 0 | 0 | 0 | 0 | 0 | 0 | 0 | 4 |
| 24 | PJ Hall | | 4-7 | 0-2 | 0-0 | 1 | 2 | 3 | 1 | 8 | 0 | 0 | 0 | 1 | 14 |
| _ | Team | | | | | 1 | 0 | 1 | | | | 1 | | | |
| | Totals | | 21-52 | 5-23 | 3-4 | 5 | 16 | 21 | 8 | 50 | 7 | 9 | 2 | 2 | 200 |
| 3FC | F6% Ist Half: 7-24 29.2% 2nd half: 14-28 50.0% Game: 21-52 40.4% Deadball 3F6% Ist Half: 2-12 16.7% 2nd half: 3-11 27.3% Game: 5-23 21.7% Rebounds F1% Ist Half: 2-12 0.0% 2nd half: 3-11 00.0 Game: 3-24 75.0% 0 | | | | | | | | | | | | | | |

Officials: Mark Schnur,Kipp Kissinger,Ted Valentine Technical fouls: Virginia-None. Clemson-None. Attendance: 1876 2020-21 Mers Basketball. Round: 0. Clemson vs Virginia. Played at Littlejohn

| Score by periods | 1st | 2nd | Total |
|------------------|-----|-----|-------|
| Virginia | 33 | 52 | 85 |
| Clemson | 17 | 33 | 50 |



Official Basketball Box Score -- Game Totals -- Final Statistics Notre Dame vs Virginia 01/13/21 4:30 pm at Charlottesville, VA

Notre Dame 68 • 3-8,0-5 ACC

| | | | Total | 3-Ptr | | Reb | oun | ds | | | | | | | |
|-----|---|-----|---------------------------------------|---------|--------|-------------------------|------|-----|-------------------|----|----|----|-----|-----|--------------------------|
| ## | Player | | FG-FGA | FG-FGA | FT-FTA | Off I | Def | Tot | PF | TP | А | TO | Blk | Stl | Min |
| 11 | Juwan Durham | f | 4-6 | 0-0 | 2-2 | 2 | 2 | 4 | 2 | 10 | 0 | 2 | 0 | 2 | 28 |
| 14 | Nate Laszewski | f | 4-8 | 1-4 | 3-4 | 2 | 6 | 8 | 0 | 12 | 2 | 1 | 0 | 0 | 33 |
| 03 | Prentiss Hubb | g | 4-9 | 0-2 | 1-1 | 0 | 1 | 1 | 2 | 9 | 3 | 2 | 0 | 0 | 33 |
| 05 | Cormac Ryan | g | 4-8 | 1-3 | 7-7 | 0 | 4 | 4 | 0 | 16 | 0 | 0 | 0 | 1 | 28 |
| 23 | Dane Goodwin | g | 1-8 | 0-6 | 0-0 | 0 | 3 | 3 | 0 | 2 | 1 | 0 | 0 | 1 | 32 |
| 02 | Trey Wertz | | 4-9 | 3-5 | 2-2 | 0 | 3 | 3 | 1 | 13 | 4 | 2 | 0 | 0 | 24 |
| 12 | Tony Sanders Jr. | | 0-0 | 0-0 | 0-0 | 0 | 0 | 0 | 0 | 0 | 0 | 0 | 0 | 0 | 1 |
| 13 | Nikola Djogo | | 1-3 | 0-2 | 4-4 | 0 | 1 | 1 | 3 | 6 | 0 | 0 | 2 | 0 | 19 |
| 25 | Matt Zona | | 0-0 | 0-0 | 0-0 | 0 | 0 | 0 | 0 | 0 | 0 | 0 | 0 | 0 | 1 |
| 31 | Elijah Morgan | | 0-0 | 0-0 | 0-0 | 0 | 0 | 0 | 0 | 0 | 0 | 0 | 0 | 0 | 1 |
| | Team | | | | | 1 | 2 | 3 | | | | | | | |
| | Totals | | 22-51 | 5-22 | 19-20 | 5 | 22 | 27 | 8 | 68 | 10 | 7 | 2 | 4 | 200 |
| 3FG | 6 % 1st Half: 10-30 33.3% 6 % 1st Half: 1-13 7.7% 7 % 1st Half: 4-4 100.0 | 2nc | i half: 12 i half: 4 i half: 15 | -9 44.4 | I% Gan | ne: 2 ne: 5 ne: 1 | 5-22 | 22 | .1% .7% .0% | | | | | | Deadball ebounds 0 |
| Vir | ginia 80 • 8-2,4-0 AC | 2 | | | | | | | | | | | | | |

rg

| ••• | giilla 00 + 0 ±/1 0 A00 | • | | | | | | | | | | | | | |
|-----|-------------------------|-----|---------|---------------------------------|--------|-----------------------|-----|-----|-------------------|----|----|----|-----|-----|---------------------------|
| | | | Total | 3-Ptr | | Reb | oun | ds | | | | | | | |
| ## | Player | | FG-FGA | FG-FGA | FT-FTA | Off | Def | Tot | PF | TP | Α | TO | Blk | Stl | Min |
| 10 | Sam Hauser | f | 6-13 | 1-4 | 2-2 | 0 | 9 | 9 | 2 | 15 | 1 | 0 | 0 | 0 | 36 |
| 30 | Jay Huff | f | 7-13 | 4-8 | 0-1 | 0 | 5 | 5 | 4 | 18 | 1 | 1 | 2 | 0 | 24 |
| 00 | Kihei Clark | g | 5-11 | 1-3 | 1-1 | 0 | 1 | 1 | 2 | 12 | 6 | 1 | 0 | 0 | 37 |
| 02 | Reece Beekman | g | 2-5 | 1-2 | 2-2 | 1 | 3 | 4 | 4 | 7 | 3 | 2 | 0 | 3 | 36 |
| 25 | Trey Murphy III | g | 4-6 | 2-4 | 0-0 | 0 | 0 | 0 | 3 | 10 | 4 | 1 | 1 | 0 | 31 |
| 13 | Casey Morsell | | 6-7 | 3-3 | 0-0 | 0 | 4 | 4 | 2 | 15 | 0 | 0 | 0 | 0 | 24 |
| 22 | Francisco Caffaro | | 1-2 | 0-0 | 1-1 | 1 | 0 | 1 | 0 | 3 | 1 | 0 | 0 | 0 | 12 |
| | Team | | | | | 2 | 3 | 5 | | | | 3 | | | |
| | Totals | | 31-57 | 12-24 | 6-7 | 4 | 25 | 29 | 17 | 80 | 16 | 8 | 3 | 3 | 200 |
| 3FG | | 2nd | half: 5 | -30 56.7 -10 50.0 -5 80.0 | % Gan | ne: 3 ne: 1 ne: | | 50 | .4% .0% .7% | | | | | | Deadball Lebounds 1 |

Officials: Earl Walton, Clarence Armstrong, Jeffrey Anderson

Technical fouls: Notre Dame-None. Virginia-None. Attendance: 250

2020-21 Men's Basketball. Round: 0. Notre Dame vs Virginia. Played at John Pau

| Score by periods | 1st | 2nd | Total |
|------------------|-----|-----|-------|
| Notre Dame | 25 | 43 | 68 |
| Virginia | 37 | 43 | 80 |

ACC

Official Basketball Box Score -- Game Totals -- Final Statistics Georgia Tech vs Virginia 01/23/21 8:00 pm at Charlottesville, VA

Georgia Tech 62 • 7-4,3-2 ACC

| | | | | Total | 3-Ptr | | Rel | ooun | ds | | | | | | | |
|-----|---|-------|-----|--------|-------------------------------|--------|-----|----------------------|-----|-------------------|----|----|----|-----|-----|--------------------------|
| ## | Player | | | FG-FGA | FG-FGA | FT-FTA | Off | Def | Tot | PF | TP | Α | TO | Blk | Stl | Min |
| 04 | Jordan Usher | | f | 7-11 | 2-4 | 3-4 | 0 | 6 | 6 | 1 | 19 | 1 | 0 | 3 | 1 | 38 |
| 05 | Moses Wright | | f | 6-17 | 1-2 | 0-0 | 1 | 3 | 4 | 2 | 13 | 2 | 1 | 5 | 0 | 37 |
| 00 | Michael Devoe | | g | 1-8 | 1-3 | 0-0 | 0 | 2 | 2 | 1 | 3 | 1 | 1 | 0 | 0 | 26 |
| 03 | Bubba Parham | | g | 1-2 | 1-1 | 0-0 | 0 | 5 | 5 | 2 | 3 | 0 | 0 | 0 | 1 | 40 |
| 10 | Jose Alvarado | | g | 7-12 | 4-5 | 2-2 | 0 | 1 | 1 | 4 | 20 | 8 | 2 | 0 | 6 | 39 |
| 01 | Kyle Sturdivant | | | 0-1 | 0-0 | 0-0 | 0 | 1 | 1 | 1 | 0 | 0 | 1 | 0 | 0 | 8 |
| 12 | Khalid Moore | | | 2-2 | 0-0 | 0-0 | 0 | 2 | 2 | 0 | 4 | 0 | 1 | 0 | 0 | 12 |
| | Team | | | | | | 2 | 2 | 4 | | | | | | | |
| | Totals | | | 24-53 | 9-15 | 5-6 | 3 | 22 | 25 | 11 | 62 | 12 | 6 | 8 | 8 | 200 |
| 3FC | 5 % 1st Half: 14-28 5 % 1st Half: 5-8 7 % 1st Half: 3-4 | 62.5% | 2nc | | -25 40.0 -7 57.1 -2 100 | % Gan | | 24-53 9-15 5-6 | 60 | .3% .0% .3% | | | | | | Deadball ebounds 0 |

Virginia 64 • 10-2,6-0 ACC

| | | | Total | 3-Ptr | | | | | | | | | | | |
|--|-------------------|---|--------|--------|--------|-----|-----|-----|----|----|----------------------------|----|-----|-----|-----|
| ## | Player | | FG-FGA | FG-FGA | FT-FTA | Off | Def | Tot | PF | TP | А | TO | Blk | Stl | Min |
| 10 | Sam Hauser | f | 9-12 | 4-5 | 0-1 | 0 | 6 | 6 | 1 | 22 | 0 | 2 | 1 | 1 | 35 |
| 30 | Jay Huff | f | 7-11 | 2-3 | 2-2 | 1 | 4 | 5 | 1 | 18 | 2 | 2 | 5 | 0 | 30 |
| 00 | Kihei Clark | g | 1-10 | 0-3 | 0-0 | 1 | 2 | 3 | 1 | 2 | 8 | 3 | 0 | 0 | 33 |
| 02 | Reece Beekman | g | 2-5 | 0-0 | 2-2 | 0 | 5 | 5 | 2 | 6 | 3 | 1 | 1 | 1 | 39 |
| 25 | Trey Murphy III | g | 1-4 | 1-3 | 0-0 | 0 | 1 | 1 | 1 | 3 | 0 | 0 | 0 | 0 | 25 |
| 13 | Casey Morsell | | 4-8 | 1-3 | 0-0 | 0 | 4 | 4 | 2 | 9 | 1 | 0 | 0 | 0 | 28 |
| 22 | Francisco Caffaro | | 1-1 | 0-0 | 2-2 | 2 | 1 | 3 | 0 | 4 | 0 | 0 | 0 | 0 | 9 |
| 53 | Tomas Woldetensae | | 0-1 | 0-1 | 0-0 | 0 | 0 | 0 | 0 | 0 | 0 | 1 | 0 | 0 | 1 |
| | Team | | | | | 2 | 3 | 5 | | | | | | | |
| | Totals | | 25-52 | 8-18 | 6-7 | 6 | 26 | 32 | 8 | 64 | 14 | 9 | 7 | 2 | 200 |
| 3FG % 1st Half: 4-9 44.4% 2nd half: 4-9 44.4% Game: 8-18 44.4% Rebou | | | | | | | | | | | Deadball ebounds 0,1 | | | | |

Officials: Tommy Morrissey,Brian Dorsey,Lee Cassell Technical fouls: Georgia Tech-None. Virginia-None. Attendance: 250

2020-21 Men's Basketball. Round: 0. Georgia Tech vs Virginia. Played at John P

| Score by periods | 15 | t | 2nd | Total |
|------------------|----|---|-----|-------|
| Georgia Tech | 30 | 5 | 26 | 62 |
| Virginia | 32 | 2 | 32 | 64 |



4CC



Official Basketball Box Score -- Game Totals -- Final Statistics Syracuse vs Virginia 01/25/21 7:00 pm at Charlottesville, VA

Syracuse 58 • 9-5,3-4 ACC

| Sy | racuse 58 • 9-5,3-4 A | u | | | | | | | | | | | | | |
|-----|--|---|--------|--------|--------|-----|------|-----|----|----|----|----|-----|-----|-----|
| | | | Total | 3-Ptr | | Ret | ooun | ds | | | | | | | |
| ## | Player | | FG-FGA | FG-FGA | FT-FTA | Off | Def | Tot | PF | TP | Α | T0 | Blk | Stl | Min |
| 01 | Quincy Guerrier | f | 6-16 | 0-2 | 3-3 | 2 | 5 | 7 | 1 | 15 | 0 | 1 | 0 | 3 | 37 |
| 21 | Marek Dolezaj | f | 3-6 | 0-0 | 2-2 | 0 | 6 | 6 | 1 | 8 | 3 | 1 | 0 | 3 | 40 |
| 00 | Alan Griffin | g | 4-11 | 1-5 | 4-5 | 1 | 7 | 8 | 2 | 13 | 2 | 0 | 0 | 1 | 36 |
| 11 | Joseph Girard III | g | 3-7 | 2-6 | 0-0 | 0 | 1 | 1 | 0 | 8 | 2 | 2 | 0 | 0 | 26 |
| 35 | Buddy Boeheim | g | 4-13 | 1-8 | 0-0 | 0 | 1 | 1 | 1 | 9 | 2 | 5 | 0 | 2 | 34 |
| 03 | Kadary Richmond | | 1-3 | 0-0 | 0-0 | 0 | 2 | 2 | 3 | 2 | 1 | 3 | 2 | 0 | 20 |
| 20 | Robert Braswell | | 1-3 | 1-3 | 0-0 | 0 | 1 | 1 | 2 | 3 | 0 | 0 | 0 | 0 | 7 |
| | Team | | | | | 1 | 1 | 2 | | | | | | | |
| | Totals | | 22-59 | 5-24 | 9-10 | 4 | 24 | 28 | 10 | 58 | 10 | 12 | 2 | 9 | 200 |
| 3FC | FG % 1st Half: 12-30 40.0% 2nd half: 10-29 34.5% Game: 22-59 37.3% Deadball 3FG % 1st Half: 2-11 18.2% 2nd half: 3-13 23.1% Game: 5-24 20.8% Rebounds FT % 1st Half: 0-1 0.0% 2nd half: 9-9 100.0 Game: 9-10 90.0% 0 | | | | | | | | | | | | | | |

Virginia 81 • 11-2,7-0 ACC

| | j | - | Total | 3-Ptr | | Rel | bour | ıds | | | | | | | |
|-------|------------------------------------|-----|---------|--------------------------------|--------|-----------------------|------|------|-------------------|----|----|----|-----|-----|---------------------------|
| ## | Player | | FG-FGA | FG-FGA | FT-FTA | Off | Def | Tot | PF | TP | А | то | Blk | Stl | Min |
| 10 | Sam Hauser | f | 7-16 | 7-13 | 0-0 | 1 | 6 | 7 | 3 | 21 | 3 | 1 | 1 | 1 | 38 |
| 30 | Jay Huff | f | 8-11 | 1-1 | 4-4 | 2 | 10 | 12 | 2 | 21 | 2 | 3 | 2 | 1 | 32 |
| 00 | Kihei Clark | g | 2-6 | 0-1 | 0-0 | 1 | 3 | 4 | 0 | 4 | 9 | 2 | 0 | 2 | 36 |
| 02 | Reece Beekman | g | 2-3 | 1-1 | 5-6 | 1 | 4 | 5 | 1 | 10 | 5 | 2 | 0 | 2 | 34 |
| 25 | Trey Murphy III | g | 6-14 | 4-10 | 0-0 | 0 | 7 | 7 | 2 | 16 | 2 | 2 | 2 | 1 | 31 |
| 01 | Jabri Abdur-Rahim | | 0-1 | 0-1 | 0-0 | 0 | 0 | 0 | 0 | 0 | 0 | 0 | 0 | 0 | 2 |
| 04 | Justin McKoy | | 0-0 | 0-0 | 0-0 | 0 | 0 | 0 | 0 | 0 | 0 | 0 | 0 | 0 | 2 |
| 13 | Casey Morsell | | 3-5 | 1-3 | 0-0 | 0 | 2 | 2 | 0 | 7 | 0 | 1 | 0 | 0 | 7 |
| 22 | Francisco Caffaro | | 1-2 | 0-0 | 0-1 | 1 | 1 | 2 | 0 | 2 | 0 | 0 | 0 | 0 | 8 |
| 33 | Carson McCorkle | | 0-0 | 0-0 | 0-0 | 0 | 0 | 0 | 0 | 0 | 0 | 0 | 0 | 0 | 1 |
| 53 | Tomas Woldetensae | | 0-1 | 0-1 | 0-0 | 0 | 1 | 1 | 0 | 0 | 2 | 2 | 0 | 0 | 9 |
| | Team | | | | | 1 | 0 | 1 | | | | | | | |
| | Totals | | 29-59 | 14-31 | 9-11 | 7 | 34 | 41 | 8 | 81 | 23 | 13 | 5 | 7 | 200 |
| 3FC | 6 % 1st Half: 7-17 41.2% 2 | nd | | -28 53.6 14 50.0 10 90.0 | % Gan | ne: 2 ne: 1 ne: | 4-31 | L 45 | .2% .2% .8% | | | | | | Deadball Lebounds 1 |
| Offic | cials: Kipp Kissinger, Keith Kimbl | e,C | oug Sho | ws | | | | | | | | | | | |

Technical fouls: Syracuse-None. Virginia-None.

Attendance: 250

2020-21 Men's Basketball. Round: 0. Syracuse vs Virginia. Played at John Paul

| Score by periods | 1st | 2nd | Total |
|------------------|-----|-----|-------|
| Syracuse | 26 | 32 | 58 |
| Virginia | 35 | 46 | 81 |

Official Basketball Box Score -- Game Totals -- Final Statistics Virginia vs NC State 02/03/21 9:00 pm at Raleigh, NC

Virginia 64 • 12-3,8-1 ACC

| | | | Total | 3-Ptr | | Reb | ooun | ds . | | | | | | | |
|----|-------------------------|-----|---------|---------------------------------|--------|-------------------------|------|------|-------------------|----|----|----|-----|-----|--------------------------|
| ## | ≠ Player | | FG-FGA | FG-FGA | FT-FTA | Off | Def | Tot | PF | TP | Α | TO | Blk | Stl | Min |
| 10 | Sam Hauser | f | 5-11 | 2-6 | 6-6 | 2 | 3 | 5 | 2 | 18 | 1 | 1 | 0 | 0 | 38 |
| 30 |) Jay Huff | f | 5-12 | 1-6 | 1-1 | 0 | 6 | 6 | 3 | 12 | 3 | 1 | 1 | 2 | 33 |
| 00 | Kihei Clark | g | 2-3 | 1-2 | 3-4 | 0 | 2 | 2 | 3 | 8 | 6 | 3 | 0 | 2 | 36 |
| 02 | Reece Beekman | g | 2-3 | 0-0 | 4-5 | 0 | 5 | 5 | 0 | 8 | 1 | 3 | 2 | 0 | 37 |
| 25 | 5 Trey Murphy III | g | 5-8 | 2-3 | 6-6 | 1 | 4 | 5 | 3 | 18 | 0 | 1 | 0 | 0 | 34 |
| 04 | Justin McKoy | | 0-0 | 0-0 | 0-0 | 0 | 1 | 1 | 0 | 0 | 0 | 0 | 0 | 0 | 2 |
| 13 | Casey Morsell | | 0-3 | 0-0 | 0-0 | 0 | 0 | 0 | 1 | 0 | 1 | 2 | 0 | 1 | 12 |
| 22 | Francisco Caffaro | | 0-0 | 0-0 | 0-0 | 0 | 0 | 0 | 0 | 0 | 0 | 0 | 0 | 0 | 5 |
| 53 | Tomas Woldetensae | | 0-1 | 0-0 | 0-0 | 0 | 0 | 0 | 1 | 0 | 0 | 0 | 0 | 0 | 3 |
| | Team | | | | | 0 | 0 | 0 | | | | | | | |
| _ | Totals | | 19-41 | 6-17 | 20-22 | 3 | 21 | 24 | 13 | 64 | 12 | 11 | 3 | 5 | 200 |
| 31 | G % 1st Half: 4-8 50.0% | 2nc | half: 2 | -22 40.9 -9 22.2 -18 88.9 | 9% Gan | ne: 1 ne: 1 ne: 2 | 6-17 | 35 | .3% .3% .9% | | | | | | Deadball ebounds 1 |

NC State 57 • 7-7.3-6 ACC

| | | | - | | | | | | | | | | | | | |
|-----|---|-------------------------|-----|--------|--------------------------------|--------|-----|-----------------------|-----|-------------------|----|---|----|-----|-----|--------------------------|
| | | | | Total | 3-Ptr | | Rel | boun | ds | | | | | | | |
| ## | Player | | | FG-FGA | FG-FGA | FT-FTA | Off | Def | Tot | PF | TP | Α | TO | Blk | Stl | Min |
| 04 | Jericole Hellems | | f | 9-15 | 3-6 | 2-2 | 1 | 4 | 5 | 5 | 23 | 0 | 1 | 0 | 1 | 37 |
| 15 | Manny Bates | | f | 4-8 | 0-0 | 1-2 | 4 | 0 | 4 | 3 | 9 | 1 | 1 | 0 | 0 | 25 |
| 01 | Dereon Seabron | | g | 1-6 | 0-1 | 0-0 | 2 | 1 | 3 | 0 | 2 | 0 | 1 | 0 | 1 | 17 |
| 05 | Thomas Allen | | g | 1-6 | 1-3 | 0-0 | 0 | 3 | 3 | 1 | 3 | 3 | 1 | 0 | 1 | 25 |
| 10 | Braxton Beverly | | g | 2-5 | 0-3 | 1-3 | 0 | 4 | 4 | 3 | 5 | 2 | 1 | 0 | 1 | 36 |
| 00 | DJ Funderburk | | | 3-8 | 0-0 | 3-5 | 2 | 3 | 5 | 3 | 9 | 0 | 2 | 0 | 1 | 17 |
| 02 | Shakeel Moore | | | 1-2 | 0-1 | 0-0 | 0 | 2 | 2 | 1 | 2 | 0 | 2 | 0 | 1 | 19 |
| 03 | Cam Hayes | | | 2-3 | 0-0 | 0-0 | 0 | 2 | 2 | 0 | 4 | 3 | 2 | 0 | 0 | 24 |
| | Team | | | | | | 2 | 1 | 3 | | | | 1 | | | |
| | Totals | | | 23-53 | 4-14 | 7-12 | 11 | 20 | 31 | 16 | 57 | 9 | 12 | 0 | 6 | 200 |
| 3FG | 5 % 1st Half: 10-28 5 % 1st Half: 2-6 7 % 1st Half: 2-3 | 35.7% 33.3% 66.7% | 2nc | | -25 52.0 -8 25.0 -9 55.6 |)% Gan | | 23-53 4-14 7-12 | 28 | .4% .6% .3% | | | | | | Deadball ebounds 3 |

Officials: Jeffery Clark, Bert Smith, Ted Valentine Technical fouls: Virginia-None. NC State-None. Attendance: 25

2020-21 Men's Basketball. Round: 0. NC State vs Virginia. Played at PNC Arena.

| Score by periods | 1st | 2nd | Total |
|------------------|-----|-----|-------|
| Virginia | 28 | 36 | 64 |
| NC State | 24 | 33 | 57 |



1CC

4CC

Official Basketball Box Score -- Game Totals -- Final Statistics Virginia vs Virginia Tech 01/30/21 6:00 pm at Blacksburg, VA

Virginia 51 • 11-3,7-1 ACC

| | | | Total | 3-Ptr | | Ret | oun | ıds | | | | | | | |
|-----|--------------------------|-----|------------|---------------------------------|--------|-----------------------|-----|------|-------------------|----|---|----|-----|-----|--------------------------|
| ## | Player | | FG-FGA | FG-FGA | FT-FTA | Off | Def | Tot | PF | TP | Α | TO | Blk | Stl | Min |
| 10 | Sam Hauser | f | 4-10 | 2-7 | 0-0 | 2 | 3 | 5 | 3 | 10 | 1 | 0 | 0 | 1 | 34 |
| 30 | Jay Huff | f | 5-7 | 3-3 | 0-0 | 1 | 3 | 4 | 4 | 13 | 1 | 2 | 1 | 1 | 23 |
| 00 | Kihei Clark | g | 4-13 | 3-6 | 0-0 | 1 | 1 | 2 | 0 | 11 | 0 | 2 | 0 | 1 | 34 |
| 02 | Reece Beekman | g | 0-5 | 0-3 | 1-2 | 0 | 1 | 1 | 1 | 1 | 3 | 1 | 0 | 0 | 33 |
| 25 | Trey Murphy III | g | 3-7 | 2-5 | 2-2 | 1 | 5 | 6 | 3 | 10 | 1 | 1 | 0 | 1 | 34 |
| 04 | Justin McKoy | | 1-1 | 0-0 | 0-0 | 0 | 2 | 2 | 1 | 2 | 0 | 0 | 0 | 0 | 4 |
| 13 | Casey Morsell | | 2-7 | 0-4 | 0-0 | 0 | 1 | 1 | 1 | 4 | 2 | 0 | 0 | 1 | 25 |
| 22 | Francisco Caffaro | | 0-0 | 0-0 | 0-0 | 0 | 2 | 2 | 3 | 0 | 0 | 2 | 0 | 0 | 5 |
| 53 | Tomas Woldetensae | | 0-2 | 0-0 | 0-0 | 0 | 0 | 0 | 0 | 0 | 1 | 0 | 0 | 1 | 8 |
| | Team | | | | | 0 | 1 | 1 | | | | 1 | | | |
| | Totals | | 19-52 | 10-28 | 3-4 | 5 | 19 | 24 | 16 | 51 | 9 | 9 | 1 | 6 | 200 |
| 3FC | 6 % 1st Half: 7-15 46.7% | 2nc | I half: 3- | -27 29.6 -13 23.1 -4 75.0 | % Gan | ne: 1 ne: 1 ne: | | 3 35 | .5% .7% .0% | | | | | | Deadball ebounds 1 |

Virginia Tech 65 • 13-3,7-2 ACC

| | | | Total | 3-Ptr | | Reb | oun | ds | | | | | | | |
|-----|-------------------------|-----|--------|----------------------------------|--------|-------------------------|------|-----|-------------------|----|----|----|-----|-----|----------------------------|
| ## | Player | | FG-FGA | FG-FGA | FT-FTA | Off | Def | Tot | PF | TP | Α | TO | Blk | Stl | Min |
| 22 | Keve Aluma | f | 10-15 | 2-3 | 7-8 | 2 | 8 | 10 | 0 | 29 | 4 | 0 | 1 | 0 | 36 |
| 25 | Justyn Mutts | f | 2-7 | 0-2 | 0-0 | 1 | 7 | 8 | 2 | 4 | 2 | 2 | 0 | 0 | 34 |
| 03 | Wabissa Bede | g | 2-3 | 1-1 | 2-2 | 0 | 4 | 4 | 4 | 7 | 5 | 3 | 1 | 1 | 35 |
| 04 | Nahiem Alleyne | g | 1-4 | 1-1 | 0-0 | 0 | 4 | 4 | 1 | 3 | 1 | 3 | 0 | 0 | 29 |
| 15 | Jalen Cone | g | 2-6 | 2-6 | 0-0 | 0 | 2 | 2 | 1 | 6 | 0 | 2 | 0 | 0 | 26 |
| 00 | Hunter Cattoor | | 5-7 | 3-5 | 2-2 | 0 | 1 | 1 | 0 | 15 | 1 | 0 | 2 | 1 | 31 |
| 05 | David N'Guessan | | 0-1 | 0-0 | 1-2 | 1 | 0 | 1 | 0 | 1 | 0 | 1 | 0 | 0 | 7 |
| 21 | John Ojiako | | 0-1 | 0-0 | 0-0 | 0 | 0 | 0 | 0 | 0 | 0 | 0 | 0 | 0 | 2 |
| | Team | | | | | 0 | 0 | 0 | | | | 1 | | | |
| | Totals | | 22-44 | 9-18 | 12-14 | 4 | 26 | 30 | 8 | 65 | 13 | 12 | 4 | 2 | 200 |
| 3F0 | G % 1st Half: 2-8 25.0% | 2nd | | -23 60.9 -10 70.0 -10 90.0 |)% Gan | ne: 2 ne: 9 ne: 1 | 9-18 | 50 | .0% .0% .7% | | | | | | Deadball ebounds 1,2 |

Officials: Jerry Heater, Clarence Armstrong, Jamie Luckie

Technical fouls: Virginia-None. Virginia Tech-None.

Attendance: 250 2020-21 Men's Basketball. Round: 0. Virginia vs Virginia Tech. Played at Casse

| Score by periods | 1st | 2nd | Total |
|------------------|-----|-----|-------|
| Virginia | 29 | 22 | 51 |
| Virginia Tech | 21 | 44 | 65 |

Official Basketball Box Score -- Game Totals -- Final Statistics Pittsburgh vs Virginia 02/06/21 4:00 pm at Charlottesville, VA

Pittsburgh 66 • 9-6,5-5 ACC

| | | | Total | 3-Ptr | | Reb | oun | nds | | | | | | | |
|-----|---|-----|--------|---------------------------------|--------|-------------------------|------|-----|-------------------|----|----|----|-----|-----|--------------------------|
| ## | Player | | FG-FGA | FG-FGA | FT-FTA | Off | Def | Tot | PF | TP | Α | TO | Blk | Stl | Min |
| 11 | Justin Champagnie | f | 8-18 | 0-1 | 2-2 | 4 | 6 | 10 | 1 | 18 | 1 | 2 | 0 | 1 | 36 |
| 12 | Abdoul Karim Couliba | f | 4-9 | 0-0 | 1-2 | 4 | 2 | 6 | 2 | 9 | 2 | 0 | 0 | 0 | 32 |
| 00 | Ithiel Horton | g | 5-13 | 3-8 | 2-2 | 1 | 3 | 4 | 2 | 15 | 1 | 0 | 0 | 0 | 34 |
| 01 | Xavier Johnson | g | 3-12 | 0-3 | 4-6 | 1 | 3 | 4 | 1 | 10 | 7 | 1 | 1 | 1 | 36 |
| 05 | Au'Diese Toney | g | 4-6 | 0-1 | 0-1 | 1 | 2 | 3 | 4 | 8 | 0 | 2 | 0 | 2 | 38 |
| 02 | Femi Odukale | | 2-2 | 1-1 | 1-2 | 0 | 2 | 2 | 1 | 6 | 0 | 1 | 0 | 0 | 21 |
| 21 | Terrell Brown | | 0-0 | 0-0 | 0-0 | 0 | 0 | 0 | 0 | 0 | 0 | 1 | 0 | 0 | 3 |
| | Team | | | | | 3 | 1 | 4 | | | | 2 | | | |
| | Totals | | 26-60 | 4-14 | 10-15 | 14 | 19 | 33 | 11 | 66 | 11 | 9 | 1 | 4 | 200 |
| 3FC | 6 % 1st Half: 12-26 46.2% 6 % 1st Half: 2-9 22.2% 7 % 1st Half: 1-2 50.0% | 2nc | | -34 41.2 -5 40.0 -13 69.2 | % Gan | ne: 2 ne: 4 ne: 1 | 4-14 | 28 | .3% .6% .7% | | | | | | Deadball ebounds 2 |

Virginia 73 • 13-3,9-1 ACC

| | | | Total | 3-Ptr | | Rel | ooun | ds | | | | | | | |
|-----|---|-----|---------------------------------------|---------|--------|-------------------------|------|------|-----|----|----|----|-----|-----|---------------------------|
| ## | Player | | FG-FGA | FG-FGA | FT-FTA | Off | Def | Tot | PF | TP | Α | то | Blk | Stl | Min |
| 10 | Sam Hauser | f | 8-9 | 3-4 | 4-4 | 0 | 6 | 6 | 2 | 23 | 1 | 1 | 0 | 0 | 38 |
| 30 | Jay Huff | f | 5-6 | 3-4 | 0-2 | 1 | 7 | 8 | 5 | 13 | 0 | 2 | 2 | 1 | 25 |
| 00 | Kihei Clark | g | 4-12 | 1-6 | 2-2 | 0 | 1 | 1 | 3 | 11 | 8 | 4 | 0 | 0 | 37 |
| 02 | Reece Beekman | g | 1-4 | 1-2 | 1-2 | 0 | 0 | 0 | 3 | 4 | 2 | 0 | 0 | 2 | 27 |
| 25 | Trey Murphy III | g | 3-8 | 0-2 | 2-2 | 2 | 2 | 4 | 0 | 8 | 0 | 1 | 0 | 2 | 36 |
| 13 | Casey Morsell | | 0-2 | 0-1 | 0-0 | 0 | 0 | 0 | 0 | 0 | 0 | 1 | 0 | 0 | 10 |
| 22 | Francisco Caffaro | | 0-0 | 0-0 | 0-0 | 0 | 1 | 1 | 2 | 0 | 0 | 1 | 0 | 0 | 7 |
| 53 | Tomas Woldetensae | | 4-6 | 4-5 | 2-2 | 0 | 2 | 2 | 0 | 14 | 2 | 0 | 0 | 0 | 20 |
| | Team | | | | | 1 | 4 | 5 | | | | 2 | | | |
| | Totals | | 25-47 | 12-24 | 11-14 | 4 | 23 | 27 | 15 | 73 | 13 | 12 | 2 | 5 | 200 |
| 3FC | 6 % 1st Half: 12-27 44.4% 6 % 1st Half: 6-15 40.0% Γ % 1st Half: 0-1 0.0% | 2nc | l half: 13 I half: 6 I half: 11 | -9 66.7 | % Gan | ne: 2 ne: 1 ne: 1 | 2-24 | 1 50 | .0% | | | | | | Deadball lebounds 2 |

Officials: Brent Hampton, Brian O'Connell, Ron Groover

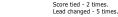
Technical fouls: Pittsburgh-None. Virginia-None. Attendance:

2020-21 Men's Basketball. Round: 0. Pittsburgh vs Virginia. Played at John Pau

| ore by periods | 1st | 2nd | Total | | In | Off | 2nd | Fast |
|----------------|-----|-----|-------|----------|----------|-----|---------|---------|
| ittsburgh | 27 | 39 | 66 | Points | Paint | T/0 | Chance | Break |
| Virginia | 30 | 43 | 73 | UP VA | 42 18 | 1/ | 10 6 | 16 4 |

Last FG - UP Largest lead - UP by 7 1st-16:35, VA by 17 2nd-07:22. UP led for 14:27. VA led for 23:57. Game was tied for 01:36.

4CC







Official Basketball Box Score -- Game Totals -- Final Statistics Virginia vs Georgia Tech 02/10/21 7:00 pm at Atlanta, GA

Virginia 57 + 14-3 10-1 ACC

| Vir | ginia 57 • 14-3,10-1 | ACO | 2 | | | | | | | | | | | | |
|------------------------------------|---|-------------------------------|---|--------------------|-----------------|------------------------------|--------------|----------|-------------|----|----|-----|-----|-----|--------------------------|
| | | | Total | 3-Ptr | | Rel | boun | ds | | | | | | | |
| ## | Player | | FG-FGA | FG-FGA | FT-FTA | Off | Def | Tot | PF | TP | Α | TO | Blk | Stl | Min |
| 10 | Sam Hauser | f | 4-7 | 0-1 | 0-0 | 0 | 10 | 10 | 1 | 8 | 5 | 1 | 0 | 1 | 40 |
| 30 | Jay Huff | f | 3-5 | 0-2 | 0-0 | 1 | 8 | 9 | 3 | 6 | 1 | 2 | 4 | 1 | 38 |
| 00 | Kihei Clark | g | 5-13 | 4-8 | 0-0 | 1 | 2 | 3 | 1 | 14 | 6 | 1 | 0 | 0 | 38 |
| 02 | Reece Beekman | g | 3-7 | 1-3 | 0-0 | 0 | 5 | 5 | 1 | 7 | 2 | 4 | 2 | 0 | 24 |
| 25 | Trey Murphy III | g | 7-11 | 2-4 | 2-2 | 1 | 4 | 5 | 3 | 18 | 1 | 3 | 1 | 0 | 38 |
| 13 | Casey Morsell | | 0-1 | 0-1 | 0-0 | 0 | 0 | 0 | 0 | 0 | 0 | 1 | 0 | 0 | 2 |
| 21 | Kadin Shedrick | | 0-0 | 0-0 | 0-0 | 0 | 0 | 0 | 0 | 0 | 0 | 0 | 0 | 0 | 2 |
| 53 | Tomas Woldetensae | | 2-5 | 0-1 | 0-0 | 0 | 1 | 1 | 0 | 4 | 1 | 0 | 0 | 0 | 18 |
| | Team | | | | | 2 | 0 | 2 | | | | 5 | | | |
| | Totals | | 24-49 | 7-20 | 2-2 | 5 | 30 | 35 | 9 | 57 | 16 | 17 | 7 | 2 | 200 |
| F | 6 % 1st Half: 2-10 20.0% 7 % 1st Half: 2-2 100.0 orgia Tech 49 • 9-7,! | 2no | d half: 0 | -10 50.0 -0 0.0 | | | 7-20 2-2 | | .0% 00.0 | | | | | R | ebounds 2 |
| | | | Total | 3-Ptr | | Rel | boun | ds | | | | | | | |
| ## | Player | | FG-FGA | FG-FGA | FT-FTA | Off | Def | Tot | PF | TP | Α | TO | Blk | Stl | Min |
| 04 | Jordan Usher | f | 4-9 | 0-3 | 4-5 | 0 | 3 | 3 | 1 | 12 | 4 | 0 | 1 | 0 | 35 |
| 05 | Moses Wright | f | 4-11 | 0-2 | 0-0 | 2 | 4 | 6 | 2 | 8 | 1 | 2 | 0 | 1 | 31 |
| 00 | Michael Devoe | g | 1-10 | 0-5 | 0-0 | 0 | 3 | 3 | 0 | 2 | 3 | 2 | 1 | 0 | 34 |
| 03 | Bubba Parham | g | 1-4 | 1-3 | 2-2 | 0 | 3 | 3 | 2 | 5 | 0 | 0 | 0 | 3 | 35 |
| 10 | Jose Alvarado | g | 7-12 | 2-5 | 2-2 | 0 | 3 | 3 | 1 | 18 | 2 | 4 | 0 | 1 | 40 |
| 01 | Kyle Sturdivant | | 0-0 | 0-0 | 1-2 | 0 | 0 | 0 | 1 | 1 | 1 | 0 | 0 | 0 | 11 |
| 12 | Khalid Moore | | 1-4 | 1-3 | 0-0 | 0 | 0 | 0 | 2 | 3 | 0 | 0 | 0 | 1 | 14 |
| | Team | | | | | 1 | 2 | 3 | | | | | | | |
| | Totals | | 18-50 | 4-21 | 9-11 | 3 | 18 | 21 | 9 | 49 | 11 | 8 | 2 | 6 | 200 |
| 3FC Fl Offic Tech Atte | % 1st Half: 9-28 32.1% % 1st Half: 3-10 30.0% % 1st Half: 5-5 100.0 cials: Doug Shows,Kipp Kissi sinical fouls: Virginia-None. C ndance: 1200 1200 0-21 Men's Basketball. Roundametric 1200 | 2nd 2nd nger, Georgi | d half: 1- d half: 4 Mike Step a Tech-No | one. | .% Gan % Gan | ne: 1 ne: ne: yed a | 4-21 9-11 | 19 81 | .0% .8% | | | | | | Deadball ebounds 1 |
| Sco | re by periods | 1st | 2nd To | otal | | | | | In | 0 | ff | 2nd | F | ast | |
| | jinia | 20 | | 57 | | | Poin | ts | Paint | | | | | | Bench |
| - | orgia Tech | 26 | | 19 | | | VA | | 22 | | 1 | 4 | | 2 | 4 |

| Score by periods | 1st | 2nd | Total | | In | Off | 2nd | Fast | |
|--------------------------------|-------------|-------|-------------|----------|-------|----------|-------------|-------|-------|
| Virginia | 20 | 37 | 57 | Points | Paint | т/о | Chance | Break | Bench |
| Georgia Tech | 26 | 23 | 49 | VA GT | 22 | 4 17 | 4 | 4 | 4 |
| Last FG - VA 2nd-00:49, GT | 2nd-01:07. | | | | Sco | ore tied | I - 2 times | 5. | |
| Largest lead - VA by 8 2nd-0 | | | | | Lea | ad char | nged - 4 ti | mes. | |
| VA led for 13:32. GT led for 2 | 23:51. Game | was t | ied for 02: | | | | | | |

Y

Player

4CC

Official Basketball Box Score -- Game Totals -- Final Statistics North Carolina vs Virginia 02/13/21 6:00 pm at Charlottesville, VA



North Carolina 48 • 12-7,7-5 ACC Total 3-Ptr Rebounds FG-FGA FG-FGA FT-FTA Off Def Tot PF TP A TO Blk Stl Min 3-7 0-0 1-3 2 8 10 3 7 2 0 1 0 24

| | Armando Bacot | f | 3-7 | 0-0 | 1-3 | 2 | 8 | 10 | 3 | 7 | 2 | 0 | 1 | 0 | 24 |
|--|--|------------------|---|---|---|--|---|--|--|--|---|---|---|--|---|
| 15 | Garrison Brooks | f | 2-7 | 0-0 | 1-2 | 1 | 5 | 6 | 2 | 5 | 1 | 1 | 0 | 0 | 24 |
| 01 | Leaky Black | g | 0-4 | 0-3 | 0-0 | 1 | 2 | 3 | 2 | 0 | 1 | 0 | 0 | 0 | 19 |
| 02 | Caleb Love | g | 2-9 | 0-3 | 0-0 | 1 | 4 | 5 | 2 | 4 | 3 | 1 | 0 | 1 | 25 |
| 24 | Kerwin Walton | g | 3-7 | 2-6 | 0-0 | 0 | 1 | 1 | 0 | 8 | 0 | 1 | 0 | 1 | 26 |
| 00 | Anthony Harris | | 0-1 | 0-1 | 1-2 | 0 | 0 | 0 | 2 | 1 | 0 | 1 | 0 | 1 | 11 |
| 03 | Andrew Platek | | 0-1 | 0-1 | 0-0 | 0 | 0 | 0 | 1 | 0 | 1 | 0 | 0 | 0 | 13 |
| 04 | RJ Davis | | 3-8 | 0-2 | 0-0 | 1 | 0 | 1 | 2 | 6 | 0 | 2 | 0 | 2 | 24 |
| 11 | Day'Ron Sharpe | | 3-8 | 0-0 | 0-1 | 2 | 5 | 7 | 1 | 6 | 3 | 1 | 1 | 1 | 19 |
| 13 | Walker Kessler | | 3-5 | 0-0 | 3-4 | 2 | 3 | 5 | 3 | 9 | 0 | 0 | 0 | 0 | 11 |
| 22 | Walker Miller | | 0-0 | 0-0 | 0-0 | 0 | 1 | 1 | 0 | 0 | 0 | 0 | 0 | 0 | 1 |
| 25 | Creighton Lebo | | 1-1 | 0-0 | 0-0 | 0 | 0 | 0 | 0 | 2 | 0 | 0 | 0 | 0 | 1 |
| 34 | Duwe Farris | | 0-0 | 0-0 | 0-0 | 0 | 0 | 0 | 0 | 0 | 0 | 0 | 0 | 0 | 1 |
| 35 | Ryan McAdoo | | 0-0 | 0-0 | 0-0 | 0 | 0 | 0 | 0 | 0 | 0 | 0 | 0 | 0 | 1 |
| | Team | | | | | 2 | 0 | 2 | | | | 1 | | | |
| | Totals | | 20-58 | 2-16 | 6-12 | 12 | 29 | 41 | 18 | 48 | 11 | 8 | 2 | 6 | 200 |
| 3FC F | % 1st Half: 8-32 25.0% % 1st Half: 0-9 0.0% % 1st Half: 2-5 40.0% | 2nd 2nd | half: 4 | -7 28.6 -7 57.1 | % Gan | ne: 2 ne: 2 ne: 6 | 2-16 | 12 | .5% .0% | | | | | R | ebounds 4 |
| Vii | ginia 60 • 15-3,11-1 | ACC | | | | | | | | | | | | | |
| Vii | - | ACC | Total | 3-Ptr | | Reb | | | | 1 | | | | I | |
| Vi1 ## | Player | ACC | Total FG-FGA | FG-FGA | | Off I | Def | Tot | | ТР | | | Blk | | |
| | Player Sam Hauser | f | Total FG-FGA 5-14 | FG-FGA 4-6 | 3-4 | Off I | Def 3 | Tot 5 | 1 | 17 | 2 | 1 | 0 | 1 | 36 |
| ## 10 30 | Player Sam Hauser Jay Huff | | Total FG-FGA 5-14 6-10 | FG-FGA 4-6 3-5 | 3-4 3-5 | Off 1 2 2 | Def 3 10 | Tot 5 12 | 1 1 | 17 18 | 2 0 | 1 0 | 0 4 | 1 0 | 36 34 |
| ## 10 30 00 | Player Sam Hauser Jay Huff Kihei Clark | f | Total FG-FGA 5-14 6-10 2-8 | FG-FGA 4-6 3-5 0-3 | 3-4 3-5 2-4 | Off 1 2 2 0 | Def 3 10 2 | Tot 5 12 2 | 1 1 1 | 17 18 6 | 2 0 5 | 1 0 4 | 0 4 0 | 1 0 0 | 36 34 34 |
| ## 10 30 00 02 | Player Sam Hauser Jay Huff Kihei Clark Reece Beekman | f f | Total FG-FGA 5-14 6-10 2-8 0-3 | FG-FGA 4-6 3-5 0-3 0-1 | 3-4 3-5 2-4 1-2 | Off 1 2 2 0 | Def 3 10 2 8 | Tot 5 12 2 8 | 1 1 1 2 | 17 18 6 1 | 2 0 5 7 | 1 0 4 1 | 0 4 0 1 | 1 0 0 1 | 36 34 34 32 |
| ## 10 30 00 02 25 | Player Sam Hauser Jay Huff Kihei Clark Reece Beekman Trey Murphy III | f f g | Total FG-FGA 5-14 6-10 2-8 0-3 4-5 | FG-FGA 4-6 3-5 0-3 0-1 2-3 | 3-4 3-5 2-4 1-2 2-2 | Off 1 2 0 0 0 | Def 3 10 2 8 0 | Tot 5 12 2 8 0 | 1 1 1 2 2 | 17 18 6 1 12 | 2 0 5 7 1 | 1 0 4 1 0 | 0 4 0 1 0 | 1 0 0 1 2 | 36 34 34 32 25 |
| ## 10 30 00 02 25 01 | Player Sam Hauser Jay Huff Kihei Clark Reece Beekman Trey Murphy III Jabri Abdur-Rahim | f f g g | Total FG-FGA 5-14 6-10 2-8 0-3 4-5 0-0 | FG-FGA 4-6 3-5 0-3 0-1 2-3 0-0 | 3-4 3-5 2-4 1-2 2-2 0-0 | Off 1 2 0 0 0 0 | Def 3 10 2 8 0 0 | Tot 5 12 2 8 0 0 | 1 1 2 2 0 | 17 18 6 1 12 0 | 2 0 5 7 1 0 | 1 0 4 1 0 0 | 0 4 0 1 0 0 | 1 0 1 2 0 | 36 34 34 32 25 1 |
| ## 10 30 00 02 25 01 13 | Player Sam Hauser Jay Huff Kihei Clark Reece Beekman Trey Murphy III Jabri Abdur-Rahim Casey Morsell | f f g g | Total FG-FGA 5-14 6-10 2-8 0-3 4-5 0-0 1-3 | FG-FGA 4-6 3-5 0-3 0-1 2-3 0-0 0-0 | 3-4 3-5 2-4 1-2 2-2 0-0 0-0 | Off 1 2 0 0 0 0 0 0 | Def 3 10 2 8 0 0 1 | Tot 5 12 2 8 0 0 1 | 1 1 2 2 0 2 | 17 18 6 1 12 0 2 | 2 0 5 7 1 0 0 | 1 0 4 1 0 0 0 | 0 4 0 1 0 0 0 | 1 0 1 2 0 0 | 36 34 34 32 25 1 8 |
| ## 10 30 00 02 25 01 13 21 | Player Sam Hauser Jay Huff Kihei Clark Reece Beekman Trey Murphy III Jabri Abdur-Rahim Casey Morsell Kadin Shedrick | f f g g | Total FG-FGA 5-14 6-10 2-8 0-3 4-5 0-0 1-3 0-0 | FG-FGA 4-6 3-5 0-3 0-1 2-3 0-0 0-0 0-0 0-0 | 3-4 3-5 2-4 1-2 2-2 0-0 0-0 0-0 | Off I 2 2 0 0 0 0 0 0 0 0 0 | Def 3 10 2 8 0 0 1 0 | Tot 5 12 2 8 0 0 1 0 | 1 1 2 2 0 2 3 | 17 18 6 1 12 0 2 0 | 2 0 5 7 1 0 0 0 | 1 0 4 1 0 0 0 0 | 0 4 0 1 0 0 0 0 | 1 0 1 2 0 0 0 | 36 34 34 32 25 1 8 6 |
| ## 10 30 00 02 25 01 13 21 22 | Player Sam Hauser Jay Huff Kihei Clark Reece Beekman Trey Murphy III Jabri Abdur-Rahim Casey Morsell Kadin Shedrick Francisco Caffaro | f f g g | Total FG-FGA 5-14 6-10 2-8 0-3 4-5 0-0 1-3 0-0 0-0 0-0 | FG-FGA 4-6 3-5 0-3 0-1 2-3 0-0 0-0 0-0 0-0 0-0 | 3-4 3-5 2-4 1-2 2-2 0-0 0-0 0-0 0-0 1-2 | Off I 2 2 0 0 0 0 0 0 0 0 1 | Def 3 10 2 8 0 0 1 0 1 0 | Tot 5 12 2 8 0 0 1 1 0 2 | 1 1 2 2 0 2 3 1 | 17 18 6 1 12 0 2 0 1 | 2 0 5 7 1 0 0 0 0 | 1 4 1 0 0 0 0 0 | 0 4 0 1 0 0 0 0 0 | 1 0 1 2 0 0 0 0 | 36 34 34 32 25 1 8 6 3 |
| ## 10 30 00 02 25 01 13 21 22 33 | Player Sam Hauser Jay Huff Kihei Clark Reece Beekman Trey Murphy III Jabri Abdur-Rahim Casey Morsell Kadin Shedrick Francisco Caffaro Carson McCorkle | f f g g | Total FG-FGA 5-14 6-10 2-8 0-3 4-5 0-0 1-3 0-0 0-0 0-0 0-0 | FG-FGA 4-6 3-5 0-3 0-1 2-3 0-0 0-0 0-0 0-0 0-0 0-0 0-0 | 3-4 3-5 2-4 1-2 2-2 0-0 0-0 0-0 0-0 1-2 0-0 | Off I 2 2 0 0 0 0 0 0 0 1 0 | Def 3 10 2 8 0 0 1 0 1 0 1 0 | Tot 5 12 2 8 0 0 1 0 2 0 | 1 1 2 2 0 2 3 1 0 | 17 18 6 1 12 0 2 0 1 0 | 2 0 5 7 1 0 0 0 0 0 0 | 1 4 1 0 0 0 0 0 0 0 | 0 4 0 1 0 0 0 0 0 0 | 1 0 1 2 0 0 0 0 0 0 | 36 34 32 25 1 8 6 3 1 |
| ## 10 30 00 02 25 01 13 21 22 | Player Sam Hauser Jay Huff Kihei Clark Reece Beekman Trey Murphy III Jabri Abdur-Rahim Casey Morsell Kadin Shedrick Francisco Caffaro Carson McCorkle Tomas Woldetensae | f f g g | Total FG-FGA 5-14 6-10 2-8 0-3 4-5 0-0 1-3 0-0 0-0 0-0 | FG-FGA 4-6 3-5 0-3 0-1 2-3 0-0 0-0 0-0 0-0 0-0 | 3-4 3-5 2-4 1-2 2-2 0-0 0-0 0-0 0-0 1-2 | Off I 2 2 0 0 0 0 0 0 0 0 1 0 0 0 | Def 3 10 2 8 0 0 1 0 1 0 1 0 2 | Tot 5 12 2 8 0 0 1 0 2 0 2 0 2 | 1 1 2 2 0 2 3 1 | 17 18 6 1 12 0 2 0 1 | 2 0 5 7 1 0 0 0 0 | 1 4 1 0 0 0 0 0 | 0 4 0 1 0 0 0 0 0 | 1 0 1 2 0 0 0 0 | 36 34 34 32 25 1 8 6 3 |
| ## 10 30 00 02 25 01 13 21 22 33 | Player Sam Hauser Jay Huff Kihei Clark Reece Beekman Trey Murphy III Jabri Abdur-Rahim Casey Morsell Kadin Shedrick Francisco Caffaro Carson McCorkle Tomas Woldetensae Team | f f g g | Total FG-FGA 5-14 6-10 2-8 0-3 4-5 0-0 1-3 0-0 0-0 0-0 0-0 1-5 | FG-FGA 4-6 3-5 0-3 0-1 2-3 0-0 0-0 0-0 0-0 0-0 0-0 0-0 1-4 | 3-4 3-5 2-4 1-2 2-2 0-0 0-0 0-0 1-2 0-0 0-0 | Off I 2 2 0 0 0 0 0 0 0 0 1 0 0 1 1 | Def 3 10 2 8 0 0 1 0 1 0 1 0 2 1 0 1 1 0 1 0 1 0 1 0 0 1 0 1 0 1 0 1 0 1 0 1 0 1 0 1 0 1 0 1 0 1 0 1 0 1 0 1 0 1 1 0 1 1 0 1 1 0 1 1 1 1 1 1 1 1 1 1 1 1 1 | Tot 5 12 2 8 0 0 1 0 2 0 2 0 2 2 | 1 1 2 2 0 2 3 1 0 1 | 17 18 6 1 12 0 2 0 1 0 3 | 2 0 5 7 1 0 0 0 0 0 1 | 1 4 1 0 0 0 0 0 0 0 0 | 0 4 0 1 0 0 0 0 0 0 0 | 1 0 1 2 0 0 0 0 0 0 0 0 | 36 34 32 25 1 8 6 3 1 20 |
| ## 10 30 00 02 25 01 13 21 22 33 | Player Sam Hauser Jay Huff Kihei Clark Reece Beekman Trey Murphy III Jabri Abdur-Rahim Casey Morsell Kadin Shedrick Francisco Caffaro Carson McCorkle Tomas Woldetensae | f f g g | Total FG-FGA 5-14 6-10 2-8 0-3 4-5 0-0 1-3 0-0 0-0 0-0 0-0 | FG-FGA 4-6 3-5 0-3 0-1 2-3 0-0 0-0 0-0 0-0 0-0 0-0 0-0 | 3-4 3-5 2-4 1-2 2-2 0-0 0-0 0-0 0-0 1-2 0-0 | Off I 2 2 0 0 0 0 0 0 0 0 1 0 0 0 | Def 3 10 2 8 0 0 1 0 1 0 1 0 2 | Tot 5 12 2 8 0 0 1 0 2 0 2 0 2 | 1 1 2 2 0 2 3 1 0 1 | 17 18 6 1 12 0 2 0 1 0 | 2 0 5 7 1 0 0 0 0 0 0 | 1 4 1 0 0 0 0 0 0 0 | 0 4 0 1 0 0 0 0 0 0 | 1 0 1 2 0 0 0 0 0 0 | 36 34 32 25 1 8 6 3 1 20 |

Officials: Earl Walton,Pat Driscoll,Bert Smith Technical fouls: North Carolina-None. Virginia-None. Attendance: 250 2020-21 Men's Basketball. Round: 0. North Carolina vs Virginia. Played at John

| ore by periods | 1st | 2nd | Total | | In | Off | 2nd | Fast | |
|---|-------|-----|-------|----------|----------|--------|-------------------------|--------|---|
| rth Carolina | 18 | 30 | 48 | Points | Paint | T/0 | Chance | Break | B |
| rginia | 27 | 33 | 60 | NC VA | 28 12 | 8 9 | 13 6 | 6 5 | |
| st FG - NC 2nd-00:28, VA 2nd-0. Irgest lead - NC by 2 1st-17:08, V C led for 00:34. VA led for 36:34. | VA by | | | | | | - 0 times ged - 1 ti | | |



4C(



O KIHEI CLARK

Guard • 5-9 • 160 Junior Woodland Hills, Calif. • Taft Charter

2020-21 HIGHLIGHTS

- ${\scriptstyle \bullet}$ Named to Naismith Defensive Player of the Year Watch List
- All-ACC Preseason Second Team
- Bob Cousy Award Watch List
- \bullet Scored 14 points, going 9-for-12 from the free throw line, vs. Kent State (12/4/20)
- Scored six points, dished out four assists and had a steal vs. William & Mary (12/22/20)
- Had 19 points and added four assists vs. Gonzaga (12/26/20)
- Tied season high with 19 points, five assists and three rebounds at Notre Dame (12/30/20)
- \bullet Scored 10 points and played all 40 minutes vs. Wake Forest (1/6/21)
- Scored 12 points with three rebounds and three assists at Boston College (1/9/21)
- Had 12 points and six assists vs. Notre Dame (1/13/21)
 Finished with 12 points and five assists at Clemson (1/16/21)
- Made game-winning basket and had eight assists vs. Georgia Tech (1/23/21)
- Dished out season-high nine assists vs. Syracuse (1/25/21)
 Scored 11 points, hitting a season high three 3-pointers, at Virginia Tech (1/30/21)
- Had 11 points and eight assists vs. Pitt (2/6/21)
- Scored 14 points, matched a career high with four 3-pointers, and had six assists at Georgia Tech (2/10/21)

| 2020-2 | 1 G | AN | ٨E | -B` | Y-(| GΑ | N | 1E | | | | | |
|----------------|-------|------|-----|------|-----|-----|---|----|-----|-----|----|-----|-----|
| Opponent | GP-GS | FG | 3FG | FT | 0-D | Reb | A | T0 | Blk | Stl | PF | Min | Pts |
| Towson | 1-1 | 3-6 | 0-0 | 1-1 | 0-0 | 0 | 3 | 1 | 0 | 0 | 1 | 26 | 7 |
| San Francisco | 2-2 | 1-5 | 0-2 | 7-10 | 0-2 | 2 | 2 | 3 | 0 | 1 | 2 | 32 | 9 |
| Saint Francis | 3-2 | 0-2 | 0-1 | 0-0 | 0-0 | 0 | 3 | 3 | 0 | 0 | 2 | 15 | 0 |
| Kent State | 4-2 | 2-4 | 1-1 | 9-12 | 0-1 | 1 | 3 | 1 | 0 | 0 | 1 | 38 | 14 |
| William & Mary | 5-3 | 3-6 | 0-1 | 0-0 | 2-2 | 2 | 4 | 1 | 0 | 2 | 1 | 34 | 6 |
| Gonzaga | 6-4 | 7-14 | 1-3 | 4-4 | 0-2 | 2 | 4 | 6 | 0 | 0 | 1 | 33 | 19 |
| Notre Dame | 7-5 | 7-12 | 2-4 | 3-6 | 0-3 | 3 | 5 | 0 | 0 | 0 | 0 | 38 | 19 |
| Wake Forest | 8-6 | 5-8 | 0-1 | 0-0 | 0-1 | 1 | 3 | 3 | 0 | 2 | 2 | 40 | 10 |
| Boston College | 9-7 | 6-8 | 0-0 | 0-0 | 0-3 | 3 | 3 | 1 | 0 | 0 | 0 | 40 | 12 |
| Notre Dame | 10-8 | 5-11 | 1-3 | 1-1 | 0-1 | 1 | 6 | 1 | 0 | 0 | 2 | 37 | 12 |
| Clemson | 11-9 | 5-7 | 0-2 | 2-2 | 0-0 | 0 | 5 | 0 | 0 | 1 | 0 | 27 | 12 |
| Georgia Tech | 12-10 | 1-10 | 0-3 | 0-0 | 1-2 | 3 | 8 | 3 | 0 | 0 | 1 | 33 | 2 |
| Syracuse | 13-11 | 2-6 | 0-1 | 0-0 | 1-3 | 4 | 9 | 2 | 0 | 2 | 0 | 36 | 4 |
| Virginia Tech | 14-12 | 4-13 | 3-6 | 0-0 | 1-1 | 2 | 0 | 2 | 0 | 1 | 0 | 34 | 11 |
| NC State | 15-13 | 2-3 | 1-2 | 3-4 | 0-2 | 2 | 6 | 3 | 0 | 2 | 3 | 36 | 8 |
| Pitt | 16-14 | 4-12 | 1-6 | 2-2 | 0-1 | 1 | 8 | 4 | 0 | 0 | 3 | 37 | 11 |
| Georgia Tech | 17-15 | 5-13 | 4-8 | 0-0 | 1-2 | 3 | 6 | 1 | 0 | 0 | 1 | 38 | 14 |
| North Carolina | 18-16 | 2-8 | 0-3 | 2-4 | 0-2 | 2 | 5 | 4 | 0 | 0 | 1 | 34 | 6 |

CAREER HIGHS

| Points | 23 at Louisville (2/8/20) |
|-----------|--|
| FGs | 8 at Louisville (2/8/20) |
| 3FGs | 4, 2x - last at Georgia Tech (2/10/21) |
| FTs | 9 vs. Kent State (12/4/20) |
| Rebounds | 11 at Syracuse (11/6/19) |
| Assists | 13 vs. Navy (12/29/19) |
| Turnovers | 9 at Florida State (1/15/20) |
| Blocks | 1, 3x - last at Purdue (12/4/19) |
| Steals | 3, 6x - last at Georgia Tech (1/18/20) |
| Minutes | 45, 2x - last vs. Notre Dame (2/11/20) |
| | |

| Points | 19, 2x - last at Notre Dame (12/30/20) |
|-----------|--|
| FGs | 7, 2x - last at Notre Dame (12/30/20) |
| 3FGs | 4 at Georgia Tech (2/10/21) |
| FTs | 9 vs. Kent State (12/4/20) |
| Rebounds | 4 vs. Syracuse (1/25/21) |
| Assists | 9 vs. Syracuse (1/25/21) |
| Turnovers | 6 vs. Gonzaga (12/26/20) |
| Blocks | - |
| Steals | 2, 4x - last at NC State (2/3/21) |
| Minutes | 40, 2x - last at Boston College (1/9/21) |
| | |

| CAREE | R STAT | ISTICS | | | | | | | | | | | | | | |
|---------|--------|------------|---------|------|----------|------|---------|------|----------|----------|-------|-----|-----|-----|-----|----------|
| Year | G-GS | Min-Avg. | FG-FGA | Pct. | 3FG-3FGA | Pct. | FT-FTA | Pct. | Off-Def. | Reb-Avg. | PF-DQ | Ast | то | Blk | Stl | Pts-Avg |
| 2018-19 | 38-20 | 1018-26.8 | 55-157 | .350 | 29-85 | .341 | 33-40 | .825 | 16-73 | 89-2.3 | 52-0 | 97 | 39 | 0 | 28 | 172-4.5 |
| 2019-20 | 30-30 | 114-37.1 | 105-280 | .375 | 36-96 | .375 | 78-89 | .876 | 11-114 | 125-4.2 | 54-0 | 177 | 105 | 3 | 37 | 324-10.8 |
| 2020-21 | 18-16 | 608-33.8 | 64-148 | .432 | 14-47 | .298 | 34-46 | .739 | 4-28 | 32-1.8 | 21-0 | 83 | 39 | 0 | 11 | 176-9.8 |
| TOTAL | 86-66 | 2740-31.9 | 224-585 | .383 | 79=228 | .346 | 145-175 | .829 | 31-215 | 246-2.9 | 127-0 | 356 | 183 | 3 | 76 | 672-7.8 |
| CAREE | RACC | STATISTICS | 5 | | | | | | | | | | | | | |
| Voar | 6-65 | Min-Ava | EG-EGA | Det | 356-3564 | Det | ET_ETA | Det | Off_Dof | Pob-Ava | | Act | TO | BIL | C+I | Dtc-Ava |

| Year | G-GS | Min-Avg. | FG-FGA | Pct. | 3FG-3FGA | Pct. | FT-FTA | Pct. | Off-Def. | Reb-Avg. | PF-DQ | Ast | то | Blk | Stl | Pts-Avg |
|---------|-------|-----------|---------|------|----------|------|--------|------|----------|----------|-------|-----|-----|-----|-----|----------|
| 2018-19 | 18-8 | 433-24.1 | 21-62 | .339 | 13-35 | .371 | 7-9 | .778 | 7-30 | 37-2.1 | 19-0 | 38 | 16 | 0 | 11 | 62-3.4 |
| 2019-20 | 12-12 | 430-35.8 | 48-111 | .432 | 12-39 | .308 | 13-19 | .684 | 4-21 | 25-2.1 | 13-0 | 64 | 24 | 0 | 8 | 121-10.1 |
| TOTAL | 50-40 | 1627-32.5 | 143-372 | .384 | 47-137 | .343 | 82-100 | .820 | 18-128 | 146-2.9 | 6800 | 220 | 114 | 0 | 49 | 415-8.3 |



2 REECE BEEKMAN

Guard • 6-3 • 174 Freshman Baton Rouge, La. • Scotlandville Magnet

2020-21 HIGHLIGHTS

- Made collegiate debut against Towson (11/25/20)
- Scored 11 points vs. San Francisco (11/27/20)
- Made first career start and tallied four assists and three steals vs. Saint Francis (12/1/20)
- Scored six points with four assists vs. William & Mary (12/22/20)
- Recorded career-highs in points (12) and steals (5) vs. Wake Forest (1/6/21)
- · Scored seven points with three steals, three assists and four rebounds vs. Notre Dame (1/13/21)
- Had eight points with career highs in rebounds (5) and assists (6) at Clemson (1/16/21)
- Scored 10 points with five rebounds and five assists vs. Syracuse (1/25/21)
- Had eight points, five rebounds and two blocks at NC State (2/3/21)
- Tallied seven points and matched career highs in rebounds (5) and blocks (2) at Georgia Tech (2/10/21)
- Recorded career highs in rebounds (8) and assists (7) vs. North Carolina (2/13/21)

| 2020-21 GAME-BY-GAME | | | | | | | | | | | | | |
|----------------------|-------|-----|-----|-----|-----|-----|---|----|-----|-----|----|-----|-----|
| Opponent | GP-GS | FG | 3FG | FT | 0-D | Reb | A | T0 | Blk | Stl | PF | Min | Pts |
| Towson | 1-0 | 1-3 | 1-1 | 0-0 | 0-2 | 2 | 2 | 0 | 0 | 2 | 1 | 20 | 3 |
| San Francisco | 2-0 | 5-6 | 1-1 | 0-0 | 0-4 | 4 | 0 | 0 | 1 | 0 | 4 | 27 | 11 |
| Saint Francis | 3-1 | 1-3 | 0-1 | 0-0 | 0-2 | 2 | 4 | 0 | 0 | 3 | 0 | 22 | 2 |
| Kent State | 4-2 | 2-4 | 0-2 | 0-0 | 0-3 | 3 | 0 | 2 | 0 | 2 | 2 | 31 | 4 |
| William & Mary | 5-2 | 3-6 | 0-1 | 0-0 | 0-2 | 2 | 4 | 0 | 0 | 1 | 0 | 11 | 6 |
| Gonzaga | 6-3 | 1-2 | 1-1 | 0-2 | 0-2 | 2 | 4 | 3 | 0 | 0 | 2 | 29 | 3 |
| Notre Dame | 7-3 | 0-2 | 0-1 | 0-0 | 0-1 | 1 | 0 | 1 | 0 | 1 | 1 | 13 | 0 |
| Wake Forest | 8-4 | 4-8 | 1-3 | 3-4 | 0-1 | 1 | 3 | 2 | 0 | 5 | 0 | 37 | 12 |
| Boston College | 9-5 | 0-4 | 0-2 | 4-4 | 0-3 | 3 | 3 | 0 | 0 | 0 | 1 | 37 | 4 |
| Notre Dame | 10-6 | 2-5 | 1-2 | 2-2 | 1-3 | 4 | 3 | 2 | 0 | 3 | 4 | 36 | 7 |
| Clemson | 11-7 | 4-7 | 0-1 | 0-0 | 1-4 | 5 | 6 | 1 | 0 | 2 | 0 | 29 | 8 |
| Georgia Tech | 12-8 | 2-5 | 0-0 | 2-2 | 0-5 | 5 | 3 | 1 | 1 | 1 | 2 | 39 | 6 |
| Syracuse | 13-9 | 2-3 | 1-1 | 5-6 | 1-4 | 5 | 5 | 2 | 0 | 2 | 1 | 34 | 10 |
| Virginia Tech | 14-10 | 0-5 | 0-3 | 1-2 | 0-1 | 1 | 3 | 1 | 0 | 0 | 1 | 33 | 1 |
| NC State | 15-11 | 2-3 | 0-0 | 4-5 | 0-5 | 5 | 1 | 3 | 2 | 0 | 0 | 37 | 8 |
| Pitt | 16-12 | 1-4 | 1-2 | 1-2 | 0-0 | 0 | 2 | 0 | 0 | 2 | 3 | 27 | 4 |
| Georgia Tech | 17-13 | 3-7 | 1-3 | 0-0 | 0-5 | 5 | 2 | 4 | 2 | 0 | 1 | 24 | 7 |
| North Carolina | 18-14 | 0-3 | 0-1 | 1-2 | 0-8 | 8 | 7 | 1 | 1 | 1 | 2 | 32 | 1 |

CAREER/SEASON HIGHS Point

| Points | 12 vs. Wake Forest (1/6/21) |
|-----------|--|
| FGs | 5 vs. San Francisco (11/27/20) |
| 3FGs | 1, 6x - last at Georgia Tech (2/10/21) |
| FTs | 5 vs. Syracuse (1/25/21) |
| Rebounds | 8 vs. North Carolina (2/13/21) |
| Assists | 7 vs. North Carolina (2/13/21) |
| Turnovers | 4 at Georgia Tech (2/10/21) |
| Blocks | 2, 2x - last at Georgia Tech (2/10/21) |
| Steals | 5 vs. Wake Forest (1/6/21) |
| Minutes | 39 vs. Georgia Tech (1/23/21) |
| | |

| CAREE | R STAT | ISTICS | | | | | | | | | | | | | | |
|---------|---------|------------|--------|------|----------|------|--------|------|----------|----------|-------|-----|----|-----|-----|---------|
| Year | G-GS | Min-Avg. | FG-FGA | Pct. | 3FG-3FGA | Pct. | FT-FTA | Pct. | Off-Def. | Reb-Avg. | PF-DQ | Ast | то | Blk | Stl | Pts-Avg |
| 2020-21 | 18-14 | 518-28.8 | 33-80 | .413 | 8-26 | .308 | 23-31 | .742 | 3-55 | 58-3.2 | 25-0 | 52 | 23 | 7 | 25 | 97-5.4 |
| TOTAL | 18-14 | 518-28.8 | 33-80 | .413 | 8-26 | .308 | 23-31 | .742 | 3-55 | 58-3.2 | 25-0 | 52 | 23 | 7 | 25 | 97-5.4 |
| CAREE | R ACC S | STATISTICS | 5 | | | | | | | | | | | | | |
| Year | G-GS | Min-Avg. | FG-FGA | Pct. | 3FG-3FGA | Pct. | FT-FTA | Pct. | Off-Def. | Reb-Avg. | PF-DQ | Ast | то | Blk | Stl | Pts-Avg |
| | | | | ~ | = 10 | 262 | 22.20 | 702 | 2 40 | 42.2.6 | 16.0 | 20 | 10 | ~ | 4 7 | |
| 2020-21 | 12-11 | 378-31.5 | 20-56 | .357 | 5-19 | .263 | 23-29 | .793 | 3-40 | 43-3.6 | 16-0 | 38 | 18 | 6 | 17 | 68-5.7 |



4 JUSTIN MCCOY

Forward • 6-8 • 221 Sophomore Cary, N.C. • Panther Creek

2020-21 HIGHLIGHTS

 Scored career-high 11 points and career-best six rebounds against San Francisco (11/27/20) • Picked up career-high two steals vs. Saint Francis (12/1/20) • Had five points vs. Gonzaga (12/26/20)

- Scored six points and matched career high with six
- rebounds at Notre Dame (12/30/20)

• Had six points and five rebounds off the bench vs. Wake Forest (1/6/21)

| 2020-2 | 1 G | A٨ | ΛE· | - B ` | Y-(| GΑ | N | 1E | | | | | |
|----------------|-------|-----|-----|--------------|-----|-----|---|----|-----|-----|----|-----|-----|
| Opponent | GP-GS | FG | 3FG | FT | 0-D | Reb | A | T0 | Blk | Stl | PF | Min | Pts |
| Towson | 1-1 | 1-4 | 0-0 | 0-0 | 0-5 | 5 | 3 | 0 | 0 | 0 | 0 | 22 | 2 |
| San Francisco | 2-2 | 4-8 | 1-2 | 2-2 | 0-6 | 6 | 1 | 1 | 0 | 0 | 1 | 18 | 11 |
| Saint Francis | 3-3 | 2-3 | 0-0 | 3-3 | 1-1 | 2 | 1 | 2 | 0 | 2 | 1 | 19 | 7 |
| Kent State | 4-4 | 0-1 | 0-0 | 0-0 | 0-2 | 2 | 1 | 1 | 0 | 0 | 2 | 11 | 0 |
| William & Mary | 5-4 | 1-3 | 0-2 | 1-2 | 0-1 | 1 | 1 | 0 | 0 | 0 | 1 | 7 | 3 |
| Gonzaga | 6-4 | 1-2 | 1-2 | 2-2 | 0-2 | 2 | 0 | 0 | 0 | 0 | 0 | 8 | 5 |
| Notre Dame | 7-4 | 3-5 | 0-1 | 0-0 | 3-3 | б | 1 | 0 | 0 | 0 | 4 | 10 | 6 |
| Wake Forest | 8-4 | 3-4 | 0-0 | 0-0 | 2-3 | 5 | 0 | 0 | 0 | 0 | 2 | 14 | 6 |
| Boston College | 9-4 | 1-5 | 0-0 | 0-0 | 1-3 | 4 | 0 | 0 | 0 | 0 | 2 | 9 | 2 |
| Notre Dame | DNP | | | | | | | | | | | | |
| Clemson | 10-4 | 0-2 | 0-0 | 0-0 | 1-0 | 1 | 0 | 0 | 0 | 0 | 0 | 5 | 0 |
| Georgia Tech | DNP | | | | | | | | | | | | |
| Syracuse | 11-4 | 0-0 | 0-0 | 0-0 | 0-0 | 0 | 0 | 0 | 0 | 0 | 0 | 2 | 0 |
| Virginia Tech | 12-4 | 1-1 | 0-0 | 0-0 | 0-2 | 2 | 0 | 0 | 0 | 0 | 1 | 4 | 2 |
| NC State | 13-4 | 0-0 | 0-0 | 0-0 | 0-1 | 1 | 0 | 0 | 0 | 0 | 0 | 2 | 0 |
| Pltt | DNP | | | | | | | | | | | | |
| Georgia Tech | DNP | | | | | | | | | | | | |
| North Carolina | DNP | | | | | | | | | | | | |

CAREER HIGHS

| Points | 11 vs. San Francisco (11/27/20) |
|-----------|---------------------------------------|
| FGs | 4 vs. San Francisco (11/27/20) |
| 3FGs | 1, 2x - last vs. Gonzaga (12/26/20) |
| FTs | 3 vs. Saint Francis (12/1/20) |
| Rebounds | 6, 2x - last at Notre Dame (12/30/20) |
| Assists | 3 vs. Towson (11/25/20) |
| Turnovers | 2 vs. Saint Francis (12/1/20) |
| Blocks | 1 vs. Vermont (11/19/19) |
| Steals | 2 vs. Saint Francis (12/1/20) |
| Minutes | 22 vs. Towson (11/25/20) |

| Points FGs 3FGs FTs Rebounds Assists Turnovers Blacks | 11 vs. San Francisco (11/27/20) 4 vs. San Francisco (11/27/20) 1, 2x - last vs. Gonzaga (12/26/20) 3 vs. Saint Francis (12/1/20) 6, 2x - last at Notre Dame (12/30/20) 3 vs. Towson (11/25/20) 2 vs. Saint Francis (12/1/20) 1 vs. Vermoet (11/19/19) |
|--|--|
| 1 (0010 (0 | () |
| Blocks | 1 vs. Vermont (11/19/19) |
| Steals | 2 vs. Saint Francis (12/1/20) |
| Minutes | 22 vs. Towson (11/25/20) |

| CAREE | R STAT | ISTICS | | | | | | | | | | | | | | |
|---------|---------|------------------------|-------------|---------------------|------------------------|---------------------|----------------------|---------------------|------------------------|--------------------------|---------------------|----------------------|---------------------|----------------------|----------------------|-------------------------|
| Year | G-GS | Min-Avg. | FG-FGA | Pct. | 3FG-3FGA | Pct. | FT-FTA | Pct. | Off-Def. | Reb-Avg. | PF-DQ | Ast | то | Blk | Stl | Pts-Avg |
| 2019-20 | 14-0 | 103-7.4 | 5-13 | .385 | 0-0 | .000 | 4-6 | .667 | 5-10 | 15-1.1 | 11-0 | 1 | 3 | 1 | 1 | 14-1.0 |
| 2020-21 | 13-4 | 131-10.1 | 17-38 | .447 | 2-7 | .286 | 8-9 | .889 | 8-29 | 37-2.8 | 14-0 | 8 | 4 | 0 | 2 | 44-3.4 |
| TOTAL | 27-4 | 234-8.7 | 22-51 | .431 | 2-7 | .286 | 12-15 | .800 | 13-39 | 52-1.9 | 25-0 | 9 | 7 | 1 | 3 | 58-2.1 |
| | | | | | | | | | | | | | | | | |
| | | | | | | | | | | | | | | | | |
| CAREE | R ACC S | STATISTICS | 5 | | | | | | | | | | | | | |
| CAREE | R ACC S | STATISTICS Min-Avg. | S FG-FGA | Pct. | 3FG-3FGA | Pct. | FT-FTA | Pct. | Off-Def. | Reb-Avg. | PF-DQ | Ast | то | Blk | Stl | Pts-Avg |
| | | | | Pct. .000 | 3FG-3FGA 0-0 | Pct. .000 | FT-FTA 4-6 | Pct. .667 | Off-Def. 4-3 | Reb-Avg. 7-1.2 | PF-DQ 6-0 | Ast | TO | Bik 0 | Stl | Pts-Avg 4-0.7 |
| Year | G-GS | Min-Avg. | FG-FGA | | | | | | | | | Ast 1 1 | TO 1 0 | Bik 0 0 | Stl 1 0 | |



SAM HAUSER

Forward • 6-8 • 218 **Redshirt Senior** Stevens Point, Wis. • SPASH/Marquette

2020-21 HIGHLIGHTS

Wooden Midseason Watch List

- Naismith, Wooden and NABC National Player of the Watch List
- All-ACC Preseason First Team
- Julius Erving Award Watch List
- Named ACC Player of the Week (Feb. 8)
- Scored season-high 19 points in UVA debut vs. Towson (11/25/20)
- Tied for team-high with 18 points, added seven rebounds and a season-high four assists vs. Kent State (12/4/20)
- Had first double-double (13 points, 10 rebounds) as a
- Cavalier and added four assists at Notre Dame (12/30/20) Recorded second-straight double-double with team-high

16 points and 11 rebounds vs. Wake Forest (1/6/21)

- Had third consecutive double-double with 17 points and 10 rebounds at Boston College (1/9/21)
- Scored 15 points with team-high nine rebounds vs. Notre Dame (1/13/21)
- Hit season-high four 3-pointers to score 14 points with eight rebounds at Clemson (1/16/21)
- Scored 22 points with four 3-pointers and had team-high six rebounds vs. Georgia Tech (1/23/21)
- Matched career high with seven 3-pointers for 21 points vs. Syracuse (1/25/21)
- Scored 18 points, making 6-of-6 free throws, at NC State (2/3/21)
- Had season-high 23 points, going 8-for-9 from the floor, and added six rebounds vs. Pitt (2/6/21)
- Recorded team-high 10 rebounds, adding eight points and season-high five assists at Georgia Tech (2/10/21)
- Scored 17 points, going 4-for-6 beyond the arc, vs. North Carolina (2/13/21)

| 2020-2 | 1 G | A | ИE | -B | Y-(| GΑ | N | 1Ε | | | | | |
|----------------|-------|------|------|-----|------|-----|---|----|-----|-----|----|-----|-----|
| Opponent | GP-GS | FG | 3FG | FT | 0-D | Reb | A | T0 | Blk | Stl | PF | Min | Pts |
| Towson | 1-1 | 7-9 | 3-3 | 2-2 | 4-4 | 8 | 3 | 2 | 0 | 0 | 0 | 26 | 19 |
| San Francisco | 2-2 | 5-11 | 0-3 | 0-0 | 0-6 | 6 | 0 | 3 | 1 | 0 | 1 | 34 | 10 |
| Saint Francis | 3-3 | 5-7 | 1-3 | 0-0 | 0-6 | 6 | 0 | 0 | 0 | 0 | 1 | 18 | 11 |
| Kent State | 4-4 | 7-14 | 3-7 | 1-2 | 2-5 | 7 | 4 | 2 | 1 | 0 | 1 | 41 | 18 |
| William & Mary | 5-5 | 3-7 | 3-7 | 0-0 | 1-2 | 3 | 2 | 1 | 0 | 0 | 0 | 35 | 9 |
| Gonzaga | 6-6 | 3-11 | 0-4 | 4-4 | 1-4 | 5 | 1 | 1 | 0 | 1 | 1 | 33 | 10 |
| Notre Dame | 7-7 | 5-13 | 3-8 | 0-0 | 2-8 | 10 | 4 | 1 | 0 | 0 | 1 | 38 | 13 |
| Wake Forest | 8-8 | 7-13 | 1-6 | 1-2 | 1-10 | 11 | 3 | 0 | 0 | 1 | 0 | 35 | 16 |
| Boston College | 9-9 | 7-16 | 2-6 | 1-2 | 2-8 | 10 | 1 | 2 | 0 | 2 | 2 | 36 | 17 |
| Notre Dame | 10-10 | 6-13 | 1-4 | 2-2 | 0-9 | 9 | 1 | 0 | 0 | 0 | 2 | 36 | 15 |
| Clemson | 11-11 | 5-7 | 4-5 | 0-0 | 0-8 | 8 | 2 | 2 | 1 | 1 | 0 | 29 | 14 |
| Georgia Tech | 12-12 | 9-12 | 4-5 | 0-1 | 0-6 | 6 | 0 | 2 | 1 | 1 | 1 | 35 | 22 |
| Syracuse | 13-13 | 7-16 | 7-13 | 0-0 | 1-6 | 7 | 3 | 1 | 1 | 1 | 3 | 38 | 21 |
| Virginia Tech | 14-14 | 4-10 | 2-7 | 0-0 | 2-3 | 5 | 1 | 0 | 0 | 1 | 3 | 34 | 10 |
| NC State | 15-15 | 5-11 | 2-6 | 6-6 | 2-3 | 5 | 1 | 1 | 0 | 0 | 2 | 38 | 18 |
| Pitt | 16-16 | 8-9 | 3-4 | 4-4 | 0-6 | 6 | 1 | 1 | 0 | 0 | 2 | 38 | 23 |
| Georgia Tech | 17-17 | 4-7 | 0-1 | 0-0 | 0-10 | 10 | 5 | 1 | 0 | 1 | 1 | 40 | 8 |
| NOrth Carolina | 18-18 | 5-14 | 4-6 | 3-4 | 2-3 | 5 | 2 | 1 | 0 | 1 | 1 | 36 | 17 |

CAREER HIGHS

| Points | 31 at Georgetown (1/15/19)* |
|---------------|---------------------------------------|
| FGs | 11 at Butler (1/12/18)* |
| 3FGs | 7, 3x - last vs. Syracuse (1/25/21) |
| FTs | 7 at Georgetown (1/15/19)* |
| Rebounds | 14 vs. Wisconsin (12/8/18)* |
| Assists | 8 vs. Xavier (12/27/17)* |
| Turnovers | 4, 2x - last vs. VCU (11/20/17)* |
| Blocks | 3, 2x - last vs. Xavier (2/18/17)* |
| Steals | 4, 2x - last vs. Georgetown (3/9/19)* |
| Minutes | 42, 2x - last at Creighton (1/9/19)* |
| *at Marquette | |

SEASON HIGHS

| Points | 23 vs. Pitt (2/6/21) |
|-----------|-------------------------------------|
| FGs | 9 vs. Georgia Tech (1/23/21) |
| 3FGs | 7 vs. Syracuse (1/25/21) |
| FTs | 6 at NC State (2/3/21) |
| Rebounds | 11 vs. Wake Forest (1/6/21) |
| Assists | 5 at Georgia Tech (2/10/21) |
| Turnovers | 3 vs. San Francisco (11/27/20) |
| Blocks | 1, 5x - last vs. Syracuse (1/25/21) |
| Steals | 2 at Boston College (1/9/21) |
| Minutes | 41 vs. Kent State (12/4/20) |

| CAREE | R STAT | ISTICS | | | | | | | | | | | | | | |
|---------|---------|-----------|----------|------|----------|------|---------|------|----------|----------|-------|-----|-----|-----|-----|-----------|
| Year | G-GS | Min-Avg. | FG-FGA | Pct. | 3FG-3FGA | Pct. | FT-FTA | Pct. | Off-Def. | Reb-Avg. | PF-DQ | Ast | то | Blk | Sti | Pts-Avg |
| 2016-17 | 32-28 | 847-26.5 | 97-205 | .473 | 63-139 | .453 | 24-29 | .828 | 29-130 | 159-5.0 | 80-4 | 42 | 22 | 19 | 25 | 281-8.8 |
| 2017-18 | 35-35 | 1141-32.6 | 174-349 | .499 | 95-195 | .487 | 51-61 | .836 | 35-165 | 200-5.7 | 73-1 | 100 | 42 | 16 | 35 | 494-14.1 |
| 2018-19 | 34-34 | 1137-33.4 | 173-377 | .459 | 88-219 | .402 | 73-79 | .924 | 35-210 | 245-7.2 | 70-1 | 82 | 46 | 18 | 22 | 507-14.9 |
| 2020-21 | 18-18 | 620-34.4 | 102-200 | .510 | 43-98 | .439 | 24-29 | .828 | 20-107 | 127-7.1 | 22-0 | 34 | 21 | 5 | 10 | 271-15.1 |
| TOTAL | 119-115 | 3745-31.5 | 545-1131 | .482 | 289-651 | .444 | 172-198 | .869 | 119-612 | 731-6.1 | 245-6 | 258 | 131 | 58 | 92 | 1553-13.1 |
| | | | | | | | | | | | | | | | | |
| CAREE | R ACC S | STATISTIC | S | | | | | | | | | | | | | |
| Year | G-GS | Min-Avg. | FG-FGA | Pct. | 3FG-3FGA | Pct. | FT-FTA | Pct. | Off-Def. | Reb-Avg. | PF-DQ | Ast | то | Blk | Stl | Pts-Avg |
| 2020-21 | 12-12 | 433-36.1 | 72-141 | .511 | 33-71 | .465 | 17-21 | .810 | 12-80 | 92-7.7 | 18-0 | 24 | 12 | 3 | 9 | 194-16.2 |
| TOTAL | 12-12 | 433-36.1 | 72-141 | .511 | 33-71 | .465 | 17-21 | .810 | 12-80 | 92-7.7 | 18-0 | 24 | 12 | 3 | 9 | 194-16.2 |



13 CASEY MORSELL

Guard • 6-3 • 195 Sophomore Fort Washington, Md. • St. John's College

2020-21 HIGHLIGHTS

- Scored five points in season-opener vs. Towson (11/25/20)
- Had seven points vs. Saint Francis (12/1/20)
 Scored six points with one block and one steal vs. William & Mary (12/22/20)
- Had eight points vs. Gonzaga (12/26/20)
- Scored six points with two steals in a season-high 27
 minutes at Notre Dame (12/30/20)
- Scored season-high 15 points, going 3-of-3 from 3-point range, with four rebounds vs. Notre Dame (1/13/21)
- Had nine points and matched season-high with four rebounds in season-high 28 mintues vs. Georgia Tech (1/23/21)
- Scored seven points in seven minutes vs. Syracuse (1/25/21)

CADEED CTATICTICS

30-7

531-17.7

TOTAL

45-136 .331

16-63

.254

4-5

| 2020-2 | 1 G | Aľ | ИE | - B ` | Y-(| GA | N | 1E | | | | | |
|----------------|-------|-----|-----|--------------|-----|-----|---|----|-----|-----|----|-----|-----|
| Opponent | GP-GS | FG | 3FG | FT | 0-D | Reb | A | T0 | Blk | Stl | PF | Min | Pts |
| Towson | 1-1 | 2-6 | 1-3 | 0-0 | 2-2 | 4 | 2 | 0 | 0 | 2 | 1 | 18 | 5 |
| San Francisco | 2-2 | 2-5 | 0-0 | 0-0 | 1-0 | 1 | 0 | 1 | 1 | 0 | 0 | 13 | 4 |
| Saint Francis | 3-2 | 3-6 | 1-3 | 0-0 | 0-0 | 0 | 2 | 1 | 0 | 0 | 1 | 15 | 7 |
| Kent State | 4-2 | 1-2 | 0-0 | 2-2 | 0-0 | 0 | 1 | 0 | 0 | 0 | 1 | 11 | 4 |
| William & Mary | 5-2 | 3-6 | 0-2 | 0-0 | 0-2 | 2 | 0 | 1 | 1 | 1 | 0 | 14 | 6 |
| Gonzaga | 6-2 | 3-6 | 0-3 | 2-2 | 0-1 | 1 | 0 | 2 | 0 | 0 | 2 | 18 | 8 |
| Notre Dame | 7-3 | 2-9 | 1-3 | 1-2 | 0-2 | 2 | 1 | 0 | 1 | 2 | 3 | 27 | 6 |
| Wake Forest | DNP | | | | | | | | | | | | |
| Boston College | DNP | | | | | | | | | | | | |
| Notre Dame | 8-3 | 6-7 | 3-3 | 0-0 | 0-4 | 4 | 0 | 0 | 0 | 0 | 2 | 24 | 15 |
| Clemson | 9-3 | 2-5 | 1-3 | 0-0 | 1-0 | 1 | 0 | 0 | 0 | 0 | 0 | 22 | 5 |
| Georgia Tech | 10-3 | 4-8 | 1-3 | 0-0 | 0-4 | 4 | 1 | 0 | 0 | 0 | 2 | 28 | 9 |
| Syracuse | 11-3 | 3-5 | 1-3 | 0-0 | 0-2 | 2 | 0 | 1 | 0 | 0 | 0 | 7 | 7 |
| Virginia Tech | 12-3 | 2-7 | 0-4 | 0-0 | 0-1 | 1 | 2 | 0 | 0 | 1 | 1 | 25 | 4 |
| NC State | 13-3 | 0-3 | 0-0 | 0-0 | 0-0 | 0 | 1 | 2 | 0 | 1 | 1 | 12 | 0 |
| Pitt | 14-3 | 0-2 | 0-1 | 0-0 | 0-0 | 0 | 0 | 1 | 0 | 0 | 0 | 10 | 0 |
| Georgia Tech | 15-3 | 0-1 | 0-1 | 0-0 | 0-0 | 0 | 0 | 1 | 0 | 0 | 0 | 2 | 0 |

North Carolina 16-3 1-3 0-0 0-0 0-1 1 0 0 0 2 8

CAREER HIGHS Points 19 vs. Arizo

| Points | 19 vs. Arizona St. (11/24/19) |
|-----------|--|
| FGs | 7 vs. Arizona St. (11/24/19) |
| 3FGs | 3 vs. Notre Dame (1/13/21) |
| FTs | 4 vs. Arizona St. (11/24/19) |
| Rebounds | 6 vs. UMass (11/23/19) |
| Assists | 3 vs. UMass (11/23/19) |
| Turnovers | 3 at Purdue (12/4/19) |
| Blocks | 1, 4x - last at Notre Dame (12/30/20) |
| Steals | 3 at North Carolina (2/15/20) |
| Minutes | 38, 2x - last vs. Arizona St. (11/24/19) |
| | |

SEASON HIGHS

15

40-0

17

5

15

110-3.7

2

| 15 vs. Notre Dame (1/13/21) |
|---|
| 6 vs. Notre Dame (1/13/21) |
| 3 vs. Notre Dame (1/13/21) |
| 2, 2x - last vs. Gonzaga (12/26/20) |
| 4, 3x - last vs. Georgia Tech (1/23/21) |
| 2, 3x - last at Virginia Tech (1/30/21) |
| 2 vs. Gonzaga (12/26/20) |
| 1, 3x - last at Notre Dame (12/30/20) |
| 2, 2x - last at Notre Dame (12/30/20) |
| 28 vs. Georgia Tech (1/23/21) |
| |

| CAREE | R SIAI | ISTICS | | | | | | | | | | | | | | |
|---------|---------|-----------|--------|------|----------|------|--------|-------|----------|----------|-------|-----|----|-----|-----|---------|
| Year | G-GS | Min-Avg. | FG-FGA | Pct. | 3FG-3FGA | Pct. | FT-FTA | Pct. | Off-Def. | Reb-Avg. | PF-DQ | Ast | то | Blk | Stl | Pts-Avg |
| 2019-20 | 30-13 | 654-21.8 | 46-166 | .277 | 15-85 | .176 | 12-14 | .857 | 8-43 | 51-1.7 | 49-0 | 22 | 26 | 5 | 18 | 119-4.0 |
| 2020-21 | 16-3 | 254-15.9 | 34-81 | .420 | 9-32 | .281 | 5-6 | .833 | 4-19 | 23-1.4 | 16-0 | 10 | 10 | 3 | 7 | 82-5.1 |
| TOTAL | 46-16 | 908-19.7 | 80-247 | .324 | 24-117 | .205 | 17-20 | .850 | 12-62 | 74-1.6 | 65-0 | 32 | 36 | 8 | 25 | 201-4.4 |
| | | | | | | | | | | | | | | | | |
| CAREE | R ACC S | STATISTIC | s | | | | | | | | | | | | | |
| Year | G-GS | Min-Avg. | FG-FGA | Pct. | 3FG-3FGA | Pct. | FT-FTA | Pct. | Off-Def. | Reb-Avg. | PF-DQ | Ast | то | Blk | Sti | Pts-Avg |
| 2019-20 | 20-6 | 366-18.3 | 25-86 | .291 | 9-42 | .214 | 3-3 | 1.000 | 5-24 | 29-1.5 | 29-0 | 10 | 12 | 4 | 11 | 62-3.1 |
| 2020-21 | 10-1 | 165-16.5 | 20-50 | .400 | 7-21 | .333 | 1-2 | .500 | 1-14 | 15-1.5 | 11-0 | 5 | 5 | 1 | 4 | 48-4.8 |

.800

6-38

44-1.5



21 KADIN SHEDRICK

Forward • 6-11 • 216 Redshirt Freshman Raleigh, N.C. • Holly Springs

2020-21 HIGHLIGHTS

Had two blocks in collegiate debut vs. Towson (11/25/20)
 Scored career-high 12 points with career-best eight

rebounds vs. Saint Francis (12/1/20) • Had 10 points and team-high seven rebounds vs. William &

Mary (12/22/20) • Grabbed four rebounds and had two assists vs. Gonzaga

(12/26/20)

• Missed eight games due to illness

| 2020-2 | IG | AI | VIE | -В | ¥ - 4 | GA | IV | | | | | | |
|----------------|-------|-----|-----|-----|-------|-----|----|----|-----|-----|----|-----|-----|
| Opponent | GP-GS | FG | 3FG | FT | 0-D | Reb | A | T0 | Blk | Stl | PF | Min | Pts |
| Towson | 1-0 | 1-2 | 0-0 | 0-0 | 0-0 | 0 | 1 | 0 | 2 | 1 | 1 | 10 | 2 |
| San Francisco | 2-0 | 0-3 | 0-1 | 0-0 | 1-2 | 3 | 0 | 0 | 1 | 0 | 1 | 8 | 0 |
| Saint Francis | 3-0 | 5-6 | 0-0 | 2-2 | 4-4 | 8 | 0 | 2 | 0 | 0 | 3 | 18 | 12 |
| Kent State | 4-0 | 0-0 | 0-0 | 0-2 | 0-0 | 0 | 0 | 1 | 0 | 0 | 1 | 6 | 0 |
| William & Mary | 5-0 | 3-6 | 0-0 | 4-5 | 5-2 | 7 | 0 | 2 | 1 | 0 | 1 | 16 | 10 |
| Gonzaga | 6-0 | 0-1 | 0-0 | 0-0 | 2-2 | 4 | 2 | 0 | 0 | 1 | 2 | 10 | 0 |
| Notre Dame | 7-0 | 1-1 | 0-0 | 0-0 | 0-1 | 1 | 0 | 1 | 0 | 0 | 0 | 4 | 2 |
| Wake Forest | 8-0 | 1-2 | 0-0 | 0-0 | 0-0 | 0 | 0 | 0 | 0 | 0 | 0 | 3 | 2 |
| Boston College | DNP | | | | | | | | | | | | |
| Notre Dame | DNP | | | | | | | | | | | | |
| Clemson | DNP | | | | | | | | | | | | |
| Georgia Tech | DNP | | | | | | | | | | | | |
| Syracuse | DNP | | | | | | | | | | | | |
| Virginia Tech | DNP | | | | | | | | | | | | |
| NC State | DNP | | | | | | | | | | | | |
| Pitt | DNP | | | | | | | | | | | | |
| Georgia Tech | 9-0 | 0-0 | 0-0 | 0-0 | 0-0 | 0 | 0 | 0 | 0 | 0 | 0 | 2 | 0 |
| North Carolina | 10-0 | 0-0 | 0-0 | 0-0 | 0-0 | 0 | 0 | 0 | 0 | 0 | 3 | 6 | 0 |

2020 21 CAME BY CAME

CAREER/SEASON HIGHS

| Points | 12 vs. Saint Francis (12/1/20) |
|-----------|--|
| FGs | 5 vs. Saint Francis (12/1/20) |
| 3FGs | - |
| FTs | 4 vs. William & Mary (12/22/20) |
| Rebounds | 8 vs. Saint Francis (12/1/20) |
| Assists | 2 vs. Gonzaga (12/26/20) |
| Turnovers | 2, 2x - last vs. William & Mary (12/22/20) |
| Blocks | 2 vs. Towson (11/25/20) |
| Steals | 1, 2x - last vs. Gonzaga (12/26/20) |
| Minutes | 18 vs. Saint Francis (12/1/20) |
| | |

| CAREE | R STAT | ISTICS | | | | | | | | | | | | | | |
|------------------------|--------|------------|--------|---------------------|------------------------|------------------|----------------------|---------------------|------------------------|--------------------------|---------------------|-----------------|-----------|-----------------|-----------------|-------------------------|
| Year | G-GS | Min-Avg. | FG-FGA | Pct. | 3FG-3FGA | Pct. | FT-FTA | Pct. | Off-Def. | Reb-Avg. | PF-DQ | Ast | то | Blk | Stl | Pts-Avg |
| 2020-21 | 10-0 | 83-8.3 | 11-21 | .524 | 0-1 | .000 | 6-9 | .667 | 12-11 | 23-2.3 | 12-0 | 3 | 6 | 4 | 2 | 28-2.8 |
| TOTAL | 10-0 | 83-8.3 | 11-21 | .524 | 0-1 | .000 | 6-9 | .667 | 12-11 | 23-2.3 | 12-0 | 3 | 6 | 4 | 2 | 28-2.8 |
| CAREE | | TATICTICS | - | | | | | | | | | | | | | |
| | | STATISTICS | | | | | | | | | | | | | | |
| Year | G-GS | Min-Avg. | | Pct. | 3FG-3FGA | Pct. | FT-FTA | Pct. | Off-Def. | Reb-Avg. | PF-DQ | Ast | то | Blk | Stl | Pts-Avg |
| <u>Year</u> 2020-21 | | | | Pct. .667 | 3FG-3FGA 0-0 | Pct. .000 | FT-FTA 0-0 | Pct. .000 | Off-Def. 0-1 | Reb-Avg. 1-0.3 | PF-DQ 3-0 | Ast 0 | TO | Blk 0 | Sti 0 | Pts-Avg 4-1.0 |



22 FRANCISCO CAFFARO

Center • 7-0 • 244 Redshirt Sophomore El Trebo, Santa Fe, Argentina • NBA Global Academy

2020-21 HIGHLIGHTS

 Played three minutes vs. Towson (11/25/20) and six minutes vs. Saint Francis (12/1/20)
 Scared two points with two rehounds vs. William 8. Ma

 Scored two points with two rebounds vs. William & Mary (12/22/20)

Had an assist vs. Gonzaga (12/26/20)

• Scored three points with one rebound and one assist vs. Notre Dame (1/13/21)

• Played in season-high 13 minutes at Clemson (1/16/21)

• Scored season-high four points with three rebounds vs. Georgia Tech (1/23/21)

• Grabbed two rebounds in three minutes vs. North Carolina (2/13/21)

2020-21 GAME-BY-GAME

| Opponent | GP-GS | FG | 3FG | FT | 0-D | Reb | A | T0 | Blk | Stl | PF | Min | Pts |
|----------------|-------|-----|-----|-----|-----|-----|---|----|-----|-----|----|-----|-----|
| Towson | 1-0 | 0-0 | 0-0 | 0-0 | 0-1 | 1 | 0 | 0 | 0 | 0 | 0 | 3 | 0 |
| San Francisco | DNP | | | | | | | | | | | | |
| Saint Francis | 2-0 | 0-1 | 0-0 | 0-0 | 0-0 | 0 | 0 | 0 | 0 | 0 | 2 | 6 | 0 |
| Kent State | DNP | | | | | | | | | | | | |
| William & Mary | 3-0 | 0-0 | 0-0 | 2-2 | 1-1 | 2 | 0 | 0 | 0 | 0 | 1 | 4 | 2 |
| Gonzaga | 4-0 | 0-0 | 0-0 | 0-0 | 0-0 | 0 | 1 | 0 | 0 | 0 | 0 | 5 | 0 |
| Notre Dame | DNP | | | | | | | | | | | | |
| Wake Forest | DNP | | | | | | | | | | | | |
| Boston College | 5-0 | 0-0 | 0-0 | 0-0 | 0-0 | 0 | 0 | 0 | 0 | 0 | 1 | 3 | 0 |
| Notre Dame | 6-0 | 1-2 | 0-0 | 1-1 | 1-0 | 1 | 1 | 0 | 0 | 0 | 0 | 12 | 3 |
| Clemson | 7-0 | 1-1 | 0-0 | 0-0 | 2-0 | 2 | 0 | 3 | 0 | 0 | 4 | 13 | 2 |
| Georgia Tech | 8-0 | 1-1 | 0-0 | 2-2 | 2-1 | 3 | 0 | 0 | 0 | 0 | 0 | 9 | 4 |
| Syracuse | 9-0 | 1-2 | 0-0 | 0-1 | 1-1 | 2 | 0 | 0 | 0 | 0 | 0 | 8 | 2 |
| Virginia Tech | 10-0 | 0-0 | 0-0 | 0-0 | 0-2 | 2 | 0 | 2 | 0 | 0 | 3 | 5 | 0 |
| NC State | 11-0 | 0-0 | 0-0 | 0-0 | 0-0 | 0 | 0 | 0 | 0 | 0 | 0 | 5 | 0 |
| Pitt | 12-0 | 0-0 | 0-0 | 0-0 | 0-1 | 1 | 0 | 1 | 0 | 0 | 2 | 7 | 0 |
| Georgia Tech | DNP | | | | | | | | | | | | |
| North Carolina | 13-0 | 0-0 | 0-0 | 1-2 | 1-1 | 2 | 0 | 0 | 0 | 0 | 1 | 3 | 1 |
| | | | | | | | | | | | | | |

CAREER HIGHS

| 10 vs. North Carolina (12/8/19) |
|--|
| 4 vs. North Carolina (12/8/19) |
| - |
| 2, 4x - last vs. Georgia Tech (1/23/21) |
| 7 vs. North Carolina (12/8/19) |
| 1, 2x - last vs. Notre Dame (1/13/21) |
| 3 at Clemson (1/16/21) |
| 1, 3x - last at North Carolina (2/15/20) |
| 1, 2x - last vs. Maine (11/27/19) |
| 21 vs. North Carolina (12/8/19) |
| |

| Points | 4 vs. Georgia Tech (1/23/21) |
|-----------|---|
| FGs | 1, 3x - last vs. Georgia Tech (1/23/21) |
| 3FGs | - |
| FTs | 2, 2x - last vs. Georgia Tech (1/23/21) |
| Rebounds | 3 vs. Georgia Tech (1/23/21) |
| Assists | 1, 2x - last vs. Notre Dame (1/13/21) |
| Turnovers | 3 at Clemson (1/16/21) |
| Blocks | - |
| Steals | - |
| Minutes | 13 at Clemson (1/16/21) |
| | |

| CAREE | R STAT | ISTICS | | | | | | | | | | | | | | |
|---------|-----------------|------------------------|--------|---------------------|------------------------|---------------------|-----------------------|---------------------|-------------------------|---------------------------|----------------------|-----------------|-----------|-----------------|-----------------|--------------------------|
| Year | G-GS | Min-Avg. | FG-FGA | Pct. | 3FG-3FGA | Pct. | FT-FTA | Pct. | Off-Def. | Reb-Avg. | PF-DQ | Ast | то | Blk | Stl | Pts-Avg |
| 2019-20 | 20-2 | 152-7.6 | 9-17 | .529 | 0-0 | .000 | 10-15 | .667 | 10-14 | 24-1.2 | 24-0 | 0 | 9 | 5 | 2 | 28-1.4 |
| 2020-21 | 13-0 | 83-6.4 | 4-7 | .571 | 0-0 | .000 | 6-8 | .750 | 8-8 | 16-1.2 | 14-0 | 2 | 6 | 0 | 0 | 14-1.1 |
| TOTAL | 33-2 | 235-7.1 | 13-24 | .542 | 0-0 | .000 | 16-23 | .696 | 18-22 | 40-1.2 | 38-0 | 2 | 15 | 5 | 2 | 42-1.3 |
| | | | | | | | | | | | | | | | | |
| | | | | | | | | | | | | | | | | |
| CAREE | R ACC S | STATISTICS | 5 | | | | | | | | | | | | | |
| CAREE | R ACC S G-GS | STATISTICS Min-Avg. | FG-FGA | Pct. | 3FG-3FGA | Pct. | FT-FTA | Pct. | Off-Def. | Reb-Avg. | PF-DQ | Ast | то | Blk | Stl | Pts-Avg |
| | | | | Pct. .571 | 3FG-3FGA 0-0 | Pct. .000 | FT-FTA 9-13 | Pct. .692 | Off-Def. 6-12 | Reb-Avg. 18-1.3 | PF-DQ 17-0 | Ast 0 | TO | Blk 4 | Stl 0 | Pts-Avg 25-1.8 |
| Year | G-GS | Min-Avg. | FG-FGA | | | | | | | | | | | | | |



23 KODY STATTMANN

Guard • 6-7 • 200

Junior Cairns, Australia • St. Augustine's College

2020-21 GAME-BY-GAME

2020-21 HIGHLIGHTS

TOTAL 27-5 387-14.3

.366

13-38

.342

1-3

26-71

- Sidelined due to non-COVID-19 related cardiac issue
- Scored eight points in 12 minutes vs. Towson (11/25/20)
- Dished out two assists vs. Saint Francis (12/1/20)

| 2020-2 | I U | | | -D | 1 - 1 | υл | 11 | 4- | 1 | | | | |
|----------------|-------|-----|-----|-----|-------|-----|----|----|-----|-----|----|-----|-----|
| Opponent | GP-GS | FG | 3FG | FT | 0-D | Reb | A | T0 | Blk | Stl | PF | Min | Pts |
| Towson | 1-0 | 4-5 | 0-1 | 0-0 | 0-2 | 2 | 0 | 0 | 0 | 0 | 1 | 12 | 8 |
| San Francisco | 2-0 | 1-3 | 0-0 | 0-0 | 0-1 | 1 | 0 | 0 | 0 | 1 | 0 | 7 | 2 |
| Saint Francis | 3-0 | 2-4 | 0-1 | 0-0 | 0-4 | 4 | 2 | 0 | 0 | 0 | 0 | 14 | 4 |
| Kent State | DNP | | | | | | | | | | | | |
| William & Mary | DNP | | | | | | | | | | | | |
| Gonzaga | DNP | | | | | | | | | | | | |
| Notre Dame | DNP | | | | | | | | | | | | |
| Wake Forest | DNP | | | | | | | | | | | | |
| Boston College | DNP | | | | | | | | | | | | |
| Notre Dame | DNP | | | | | | | | | | | | |
| Clemson | DNP | | | | | | | | | | | | |
| Georgia Tech | DNP | | | | | | | | | | | | |
| Syracuse | DNP | | | | | | | | | | | | |
| Virginia Tech | DNP | | | | | | | | | | | | |
| NC State | DNP | | | | | | | | | | | | |
| Pitt | DNP | | | | | | | | | | | | |
| Georgia Tech | DNP | | | | | | | | | | | | |
| North Carolina | DNP | | | | | | | | | | | | |
| | | | | | | | | | | | | | |

CAREER HIGHS

| Points | 11 at Boston College (1/7/20) |
|-----------|----------------------------------|
| FGs | 5 at Boston College (1/7/20) |
| 3FGs | 2 vs. Boston College (2/19/20) |
| FTs | 4, 3x - last vs. JMU (11/10/19) |
| Rebounds | 8 vs. Virginia Tech (1/4/20) |
| Assists | 4 vs. Syracuse (1/11/20) |
| Turnovers | 2, 3x - last at Purdue (12/4/19) |
| Blocks | 3 vs. Columbia (11/16/19) |
| Steals | 3 at North Carolina (2/15/20) |
| Minutes | 39 at Boston College (1/7/20) |

SEASON HIGHS

| 8 vs. Towson (11/25/20) |
|--------------------------------|
| 4 vs. Towson (11/25/20) |
| - |
| - |
| 4 vs. Saint Francis (12/1/20) |
| 2 vs. Saint Francis (12/1/20) |
| - |
| - |
| 1 vs. Towson (11/25/20) |
| 14 vs. Saint Francis (12/1/20) |
| |

5

66-2.4

5

| CAREEI | R STAT | ISTICS | | | | | | | | | | | | | | |
|---------|---------|------------|--------|------|----------|------|--------|------|----------|----------|-------|-----|----|-----|-----|---------|
| Year | G-GS | Min-Avg. | FG-FGA | Pct. | 3FG-3FGA | Pct. | FT-FTA | Pct. | Off-Def. | Reb-Avg. | PF-DQ | Ast | то | Blk | Stl | Pts-Avg |
| 2018-19 | 18-0 | 73-4.1 | 9-21 | .429 | 4-15 | .267 | 8-9 | .889 | 2-9 | 11-0.6 | 8-0 | 2 | 5 | 0 | 1 | 30-1.7 |
| 2019-20 | 24-10 | 514-21.4 | 33-98 | .337 | 14-52 | .269 | 6-9 | .667 | 10-48 | 58-2.4 | 24-0 | 16 | 21 | 10 | 9 | 86-3.6 |
| 2020-21 | 3-0 | 33-11.0 | 7-12 | .583 | 0-2 | .000 | 0-0 | .000 | 0-7 | 70-2.3 | 1-0 | 2 | 0 | 0 | 1 | 14-4.7 |
| TOTAL | 45-10 | 620-13.8 | 49-131 | .374 | 18-69 | .261 | 14-18 | .778 | 12-64 | 76-1.7 | 33-0 | 20 | 26 | 10 | 11 | 130-2.9 |
| CAREE | R ACC S | STATISTICS | 5 | | | | | | | | | | | | | |
| Year | G-GS | Min-Avg. | FG-FGA | Pct. | 3FG-3FGA | Pct. | FT-FTA | Pct. | Off-Def. | Reb-Avg. | PF-DQ | Ast | то | Blk | Stl | Pts-Avg |
| 2018-19 | 9-0 | 28-3.1 | 2-5 | .400 | 2-4 | .500 | 0-1 | .000 | 0-5 | 5-0.6 | 4-0 | 0 | 3 | 0 | 0 | 6-0.7 |
| 2019-20 | 18-5 | 359-19.9 | 24-66 | .364 | 11-34 | .324 | 1-2 | .500 | 7-36 | 43-2.4 | 14-0 | 13 | 13 | 5 | 5 | 60-3.3 |

.333

7-41

48-1.8

18-0

13

16



25 TREY MURPHY III

Guard • 6-9 • 206

Junior Durham, N.C • Cary Academy/Rice

2020-21 HIGHLIGHTS

• Scored team-high 21 points, going 6-for-8 from 3-point range, in UVA debut vs. Towson (11/25/20)

- Scored 10 points with season-high four rebounds vs. Saint Francis (12/1/20)
- Tallied season highs with two assists, one block and two steals vs. Kent State (12/4/20)

• Led team with 15 points, adding four rebounds and three assists, vs. William & Mary (12/22/20)

• Scored 15 points, going 4-for-6 from 3-point range, vs. Gonzaga (12/26/20)

• Had 13 points, hitting three 3-pointers, in career-high 38 minutes vs. Wake Forest (1/6/21)

 Scored 10 points with season-high four assists vs. Notre Dame (1/13/21)

• Shot 3-for-3 from 3-point range and 5-for-5 from the floor for 13 points at Clemson (1/16/21)

 Scored 16 points, hitting four 3-pointers, with seasonhighs in rebounds (7) and blocks (2) vs. Syracuse (1/25/21)

• Had 18 points, hitting 6-of-6 free throws, with five rebounds at NC State (2/3/21)

• Led team with 18 points and added five rebounds at Georgia Tech (2/10/21)

• Made 4-of-5 FGs for 12 points with one assist and two steals vs. North Carolina (2/13/21)

| 2020-2 | 1 G | A | ΝE | - B ` | Y-(| GΑ | N | 1E | | | | | |
|----------------|-------|------|------|--------------|-----|-----|---|----|-----|-----|----|-----|-----|
| Opponent | GP-GS | FG | 3FG | FT | 0-D | Reb | A | T0 | Blk | Stl | PF | Min | Pts |
| Towson | 1-0 | 7-9 | 6-8 | 1-1 | 0-3 | 3 | 0 | 2 | 0 | 1 | 1 | 17 | 21 |
| San Francisco | 2-0 | 0-6 | 0-1 | 4-4 | 0-1 | 1 | 0 | 0 | 0 | 1 | 1 | 25 | 4 |
| Saint Francis | 3-0 | 3-7 | 1-4 | 3-3 | 1-3 | 4 | 1 | 0 | 0 | 0 | 3 | 17 | 10 |
| Kent State | 4-0 | 2-4 | 1-2 | 3-4 | 2-2 | 4 | 2 | 0 | 1 | 2 | 1 | 19 | 8 |
| William & Mary | 5-1 | 6-9 | 3-6 | 0-1 | 1-3 | 4 | 3 | 0 | 0 | 0 | 1 | 32 | 15 |
| Gonzaga | 6-1 | 5-7 | 4-6 | 1-2 | 0-3 | 3 | 2 | 1 | 0 | 1 | 1 | 27 | 15 |
| Notre Dame | 7-2 | 2-5 | 1-4 | 0-0 | 1-3 | 4 | 1 | 0 | 1 | 0 | 1 | 31 | 5 |
| Wake Forest | 8-3 | 4-8 | 3-6 | 2-2 | 0-1 | 1 | 2 | 0 | 0 | 1 | 2 | 38 | 13 |
| Boston College | 9-4 | 3-9 | 2-6 | 0-0 | 0-4 | 4 | 0 | 1 | 1 | 0 | 3 | 38 | 8 |
| Notre Dame | 10-5 | 4-6 | 2-4 | 0-0 | 0-0 | 0 | 4 | 1 | 1 | 0 | 3 | 31 | 10 |
| Clemson | 11-6 | 5-5 | 3-3 | 0-0 | 0-3 | 3 | 1 | 0 | 0 | 0 | 1 | 20 | 13 |
| Georgia Tech | 12-7 | 1-4 | 1-3 | 0-0 | 0-1 | 1 | 0 | 0 | 0 | 0 | 1 | 25 | 3 |
| Syracuse | 13-8 | 6-14 | 4-10 | 0-0 | 0-7 | 7 | 2 | 2 | 2 | 1 | 2 | 31 | 16 |
| Virginia Tech | 14-9 | 3-7 | 2-5 | 2-2 | 1-5 | 6 | 1 | 1 | 0 | 1 | 3 | 34 | 10 |
| NC State | 15-10 | 5-8 | 2-3 | 6-6 | 1-4 | 5 | 0 | 1 | 0 | 0 | 3 | 34 | 18 |
| Pitt | 16-11 | 3-8 | 0-2 | 2-2 | 2-2 | 4 | 0 | 1 | 0 | 2 | 0 | 36 | 8 |
| Georgia Tech | 17-12 | 7-11 | 2-4 | 2-2 | 1-4 | 5 | 1 | 3 | 1 | 0 | 3 | 38 | 18 |
| North Carolina | 18-13 | 4-5 | 2-3 | 2-2 | 0-0 | 0 | 1 | 0 | 0 | 2 | 2 | 12 | 25 |

CAREER HIGHS

| Points | 25 at Northwestern State (11/12/19)* |
|-----------|--|
| FGs | 8, 3x - last vs. FIU (3/11/20)* |
| 3FGs | 6, 2x - last vs. Towson (11/25/20) |
| FTs | 9 vs. UAB (1/26/19)* |
| Rebounds | 10, 2x - last at North Texas (1/20/20)* |
| Assists | 6 vs. FIU (1/11/20)* |
| Turnovers | 3, 7x - last vs. Charlotte (2/15/20)* |
| Blocks | 4 vs. Wayland Baptist (11/10/19)* |
| Steals | 4 vs. Charlotte (2/15/20)* |
| Minutes | 38, 2x - last at Boston College (1/9/21) |
| *at Rice | |

| Points | 21 vs. Towson (11/25/20) |
|-----------|---|
| FGs | 7, 2x - last at Georgia Tech (2/10/21) |
| 3FGs | 6 vs. Towson (11/25/20) |
| FTs | 6 at NC State (2/3/21) |
| Rebounds | 7 vs. Syracuse (1/25/21) |
| Assists | 4 vs. Notre Dame (1/13/21) |
| Turnovers | 3 at Georgia Tech (2/10/21) |
| Blocks | 2 vs. Syracuse (1/25/21) |
| Steals | 2, 3x - last vs. North Carolina (2/13/21) |
| Minutes | 38, 3x - last at Georgia Tech (2/10/21) |

| CAREE | R STAT | ISTICS | | | | | | | | | | | | | | |
|---------|---------|------------|---------|------|----------|------|---------|-------|----------|----------|-------|-----|----|-----|-----|----------|
| Year | G-GS | Min-Avg. | FG-FGA | Pct. | 3FG-3FGA | Pct. | FT-FTA | Pct. | Off-Def. | Reb-Avg. | PF-DQ | Ast | то | Blk | Stl | Pts-Avg |
| 2018-19 | 32-1 | 660-20.6 | 84-190 | .442 | 64-152 | .421 | 37-51 | .725 | 18-64 | 82-2.6 | 44-0 | 22 | 22 | 16 | 15 | 269-8.4 |
| 2019-20 | 29-23 | 875-30.2 | 131-302 | .434 | 75-204 | .368 | 61-74 | .824 | 34-125 | 159-5.5 | 74-2 | 36 | 41 | 16 | 27 | 398-13.7 |
| 2020-21 | 18-13 | 518-28.8 | 70-132 | .530 | 39-80 | .488 | 28-31 | .903 | 10-49 | 59-3.3 | 32-0 | 21 | 13 | 7 | 12 | 207-11.5 |
| TOTAL | 79-37 | 2053-26.0 | 285-624 | .457 | 178-436 | .408 | 126-156 | .808 | 61-235 | 299-3.8 | 150-2 | 79 | 76 | 39 | 54 | 874-11.1 |
| | | | | | | | | | | | | | | | | |
| CAREE | R ACC S | STATISTICS | 5 | | | | | | | | | | | | | |
| Year | G-GS | Min-Avg. | FG-FGA | Pct. | 3FG-3FGA | Pct. | FT-FTA | Pct. | Off-Def. | Reb-Avg. | PF-DQ | Ast | то | Blk | Stl | Pts-Avg |
| 2020-21 | 12-12 | 381-31.8 | 47-90 | .522 | 24-53 | .453 | 16-16 | 1.000 | 6-34 | 40-3.3 | 24-0 | 13 | 10 | 6 | 7 | 134-11.2 |
| TOTAL | 12-12 | 381-31.8 | 47-90 | .522 | 24-53 | .453 | 16-16 | 1.000 | 6-34 | 40-3.3 | 24-0 | 13 | 10 | 6 | 7 | 134-11.2 |



30 JAY HUFF

Forward • 7-1 • 243 **Redshirt Senior** Durham, N.C. • Voyager Academy

2020-21 HIGHLIGHTS

Kareem Abdul-Jabbar Award Watch List

· Scored 14 points and blocked three shots in season-opener vs. Towson (11/25/20)

• Had team-high 13 points with three blocks vs. Saint Francis (12/1/20)

• Recorded 18 points, making a career-high seven free throws, and had 11 rebounds for a double-double vs. Kent State (12/4/20)

• Had three blocks vs. William & Mary (12/22/20) and Gonzaga (12/26/20)

• Scored 15 points, going 7-of-9 from the field, at Notre Dame (12/30/20)

• Scored 18 points, had a season-high five blocks and added eight rebounds at Boston College (1/9/21)

• Had 18 points, making career-high four 3-pointers, and two blocks vs. Notre Dame (1/13/21)

• Dished out career-high five assists and scored 12 points at Clemson (1/16/21)

- Scored 18 points with five blocks vs. Georgia Tech (1/23/21)
- Recorded a double-double with career-high 21 points and matched career high with 12 rebounds vs. Syracuse (1/25/21)

• Led team with 13 points, going 3-for-3 from 3-point range, at Virginia Tech (1/30/21)

• Had 12 points with six rebounds and season-high two steals at NC State (2/3/21)

 Scored 13 with team-high eight rebounds and two blocks vs. Pitt (2/6/21)

• Grabbed nine rebounds and had four blocks at Georgia Tech (2/10/21)

• Finished with a double-double, 18 points and tied a career-high with 12 rebounds, adding four blocks vs. North Carolina (2/13/21)

| Opponent GP-GS FG 3FG FT 0-J Res A TO BIK SU FV Min Pts Towson 1-1 6-8 2-3 0-0 1-3 4 0 0 3 0 3 14 San Francisco 2-2 1-2 0-7 7 1 0 2 0 1 14 13 Saint Francis 3-3 6-7 0-1 1-2 2-3 5 0 0 3 0 1 14 13 Kent State 4-4 5-9 1-2 0-0 0 1 <td< th=""><th>2020-2</th><th>1 G</th><th>AN</th><th>ΛE</th><th>-B</th><th>Y-(</th><th>GΑ</th><th>N</th><th>1E</th><th></th><th></th><th></th><th></th><th></th></td<> | 2020-2 | 1 G | AN | ΛE | -B | Y-(| GΑ | N | 1E | | | | | |
|---|----------------|------------|------|-----|-----|------|-----|---|----|-----|-----|----|-----|-----|
| San Francisco 2-2 1-2 0-1 2-2 0-7 7 1 0 2 0 1 26 4 Saint Francis 3-3 6-7 0-1 1-2 2-3 5 0 0 3 0 1 14 13 Kent State 4-4 5-9 1-2 7-8 0-11 1 1 2 0 0 3 0 1 14 13 William & Mary 5-5 4-7 1-2 0-0 2-2 4 1 1 3 1 1 7 9 9 Gonzaga 6-6 4-5 1-1 0-0 4-2 6 0 2 3 0 4 13 9 Notre Dame 7-7 7-9 1-3 0-0 0-5 5 1 1 1 2 25 11 Boston College 9-9 7-11 0-1 4-2 6 0 | Opponent | GP-GS | FG | 3FG | FT | 0-D | Reb | A | T0 | Blk | Stl | PF | Min | Pts |
| Saint Francis 3-3 6-7 0-1 1-2 2-3 5 0 0 3 0 1 14 13 Kent State 4-4 5-9 1-2 7-8 0-11 1 1 2 0 0 3 0 1 14 13 Kent State 4-4 5-9 1-2 7-8 0-11 11 1 1 2 0 0 3 1 1 7 9 Gonzaga 6-6 4-5 1-1 0-0 4-2 6 0 2 3 0 4 13 9 Notre Dame 7-7 7-9 1-3 0-0 0-5 5 1 2 1 0 4 24 15 Wake Forest 8-8 4-7 1-3 2-2 1-2 3 0 1 1 2 25 11 Boston College 9-9 7-11 0-1 4-2 | Towson | 1-1 | 6-8 | 2-3 | 0-0 | 1-3 | 4 | 0 | 0 | 3 | 0 | 3 | 17 | 14 |
| Kent State 4-4 5-9 1-2 7-8 0-11 11 1 1 2 0 0 37 18 William & Mary 5-5 4-7 1-2 0-0 2-2 4 1 1 3 1 1 7 9 Gonzaga 6-6 4-5 1-1 0-0 4-2 6 0 2 3 0 4 13 9 Notre Dame 7-7 7-9 1-3 0-0 0-5 5 1 2 1 0 4 24 15 Wake Forest 8-8 4-7 1-3 2-2 1-2 3 0 1 1 1 2 25 11 Boston College 9-9 7-11 0-1 4-4 2-6 8 0 2 5 1 4 29 18 Notre Dame 10-10 7-14 4-8 0-1 5 2 5 0 | San Francisco | 2-2 | 1-2 | 0-1 | 2-2 | 0-7 | 7 | 1 | 0 | 2 | 0 | 1 | 26 | 4 |
| William & Mary 5-5 4-7 1-2 0-0 2-2 4 1 1 3 1 1 1 7 7 Gonzaga 6-6 4-5 1-1 0-0 4-2 6 0 2 3 0 4 13 9 Notre Dame 7-7 7-9 1-3 0-0 0-5 5 1 2 1 0 4 24 15 Wake Forest 8-8 4-7 1-3 2-2 1-2 3 0 1 1 1 2 25 11 Boston College 9-9 7-11 0-1 4-4 2-6 8 0 2 5 1 4 29 18 Notre Dame 10-10 7-14 4-8 0-1 0-5 5 1 1 2 0 4 24 18 Clemon 11-11 5-2 2-6 0 1-6 7 5 | Saint Francis | 3-3 | 6-7 | 0-1 | 1-2 | 2-3 | 5 | 0 | 0 | 3 | 0 | 1 | 14 | 13 |
| Gonzaga 6-6 4-5 1-1 0-0 4-2 6 0 2 3 0 4 13 9 Notre Dame 7-7 7-9 1-3 0-0 0-5 5 1 2 1 0 4 24 15 Wake Forest 8-8 4-7 1-3 2-2 1-2 3 0 1 1 2 25 11 Boston College 9-9 7-11 0-1 4-4 2-6 8 0 2 5 1 4 29 18 Notre Dame 10-10 7-14 4-8 0-1 0-5 5 1 1 2 0 4 24 18 Clemson 11-11 5-1 2-6 0-0 1-6 7 5 0 0 3 25 12 Georgia Tech 12-12 7-11 2-3 2-2 1-4 5 2 2 5 0 | Kent State | 4-4 | 5-9 | 1-2 | 7-8 | 0-11 | 11 | 1 | 1 | 2 | 0 | 0 | 37 | 18 |
| Notre Dame 7-7 7-9 1-3 0-0 0-5 5 1 2 1 0 4 24 15 Wake Forest 8-8 4-7 1-3 2-2 1-2 3 0 1 1 2 25 11 Boston College 9-9 7-11 0-1 4-4 2-6 8 0 2 5 1 4 29 18 Notre Dame 10-10 7-14 4-8 0-1 0-5 5 1 1 2 25 1 4 29 18 Notre Dame 10-10 7-14 4-8 0-1 0-5 5 1 1 2 0 4 24 18 Clemson 11-11 1-2 2-6 0-0 1-6 7 0 0 3 25 12 1 1 4 23 13 18 11 1-4 2 3 2 2 <t< td=""><td>William & Mary</td><td>5-5</td><td>4-7</td><td>1-2</td><td>0-0</td><td>2-2</td><td>4</td><td>1</td><td>1</td><td>3</td><td>1</td><td>1</td><td>17</td><td>9</td></t<> | William & Mary | 5-5 | 4-7 | 1-2 | 0-0 | 2-2 | 4 | 1 | 1 | 3 | 1 | 1 | 17 | 9 |
| Wake Forest 8-8 4-7 1-3 2-2 1-2 3 0 1 1 1 2 25 11 Boston College 9-9 7-11 0-1 4-4 2-6 8 0 2 5 1 4 29 18 Notre Dame 10-10 7-14 4-8 0-1 0-5 5 1 1 2 0 4 24 18 Clemson 11-11 5-12 2-6 0-0 1-6 7 5 0 0 3 25 12 Georgia Tech 12-12 7-11 2-3 2-2 1-4 5 2 2 0 0 1 3 18 13 1-1 4-4 2-10 12 2 3 2 1 2 32 2 1 3 3 12 Virginia Tech 14-14 5-7 3-3 0-0 1-3 4 1 2 | Gonzaga | 6-6 | 4-5 | 1-1 | 0-0 | 4-2 | 6 | 0 | 2 | 3 | 0 | 4 | 13 | 9 |
| Boston College 9-9 7-11 0-1 4-4 2-6 8 0 2 5 1 4 2-9 18 Notre Dame 10-10 7-14 4-8 0-1 0-5 5 1 1 2 0 4 2-4 18 Notre Dame 10-10 7-14 4-8 0-1 0-5 5 1 1 2 0 4 2-4 18 Clemson 11-11 5-12 2-6 0-0 1-6 7 5 0 0 3 25 12 Georgia Tech 12-12 7-11 2-3 2-2 1-4 5 2 2 5 0 1 30 18 Syracuse 13-13 8-11 1-1 4-4 2-10 12 2 3 2 1 2 3 33 12 Virginia Tech 14-14 5-7 3-3 0-0 1-3 4 1 | Notre Dame | 7-7 | 7-9 | 1-3 | 0-0 | 0-5 | 5 | 1 | 2 | 1 | 0 | 4 | 24 | 15 |
| Notre Dame 10-107-14 4-8 0-1 0-5 5 1 1 2 0 4 24 18 Clemson 11-11 5-12 2-6 0-0 1-6 7 5 0 0 3 25 12 Georgia Tech 12-12 7-11 2-3 2-2 1-4 5 2 2 5 0 1 30 18 Syracuse 13-13 8-11 1-1 4-4 2-10 12 2 3 2 1 2 32 21 Virginia Tech 14-14 5-7 3-3 0-0 1-3 4 1 2 1 1 4 23 13 NC State 15-15 5-12 1-6 1-1 0-6 6 3 1 1 2 3 33 12 Pitt 16-16 5-6 3-4 0-2 1 7 8 0 2 2 <td>Wake Forest</td> <td>8-8</td> <td>4-7</td> <td>1-3</td> <td>2-2</td> <td>1-2</td> <td>3</td> <td>0</td> <td>1</td> <td>1</td> <td>1</td> <td>2</td> <td>25</td> <td>11</td> | Wake Forest | 8-8 | 4-7 | 1-3 | 2-2 | 1-2 | 3 | 0 | 1 | 1 | 1 | 2 | 25 | 11 |
| Clemson 11-11 5-12 2-6 0-0 1-6 7 5 0 0 0 3 25 12 Georgia Tech 12-12 7-11 2-3 2-2 1-4 5 2 2 5 0 1 30 18 Syracuse 13-13 8-11 1-1 4-4 2-10 12 2 3 2 1 2 2 2 1 1 2 2 1 2 2 2 1 2 2 2 1 2 2 3 2 1 2 2 2 1 1 4 23 13 Virginia Tech 14-14 5-7 3-3 0-0 1-3 4 1 2 3 3 12 Virginia Tech 15-15 5-12 1-6 1-1 0-6 6 3 1 1 2 3 33 12 Pitt < | Boston College | 9-9 | 7-11 | 0-1 | 4-4 | 2-6 | 8 | 0 | 2 | 5 | 1 | 4 | 29 | 18 |
| Georgia Tech 12-12 7-11 2-3 2-2 1-4 5 2 2 5 0 1 30 18 Syracuse 13-13 8-11 1-1 4-4 2-10 12 2 3 2 1 2 32 21 Virginia Tech 14-14 5-7 3-3 0-0 1-3 4 1 2 1 1 4 23 13 NC State 15-15 5-12 1-6 1-1 0-6 6 3 1 1 2 3 33 12 Pitt 16-16 5-6 3-4 0-2 1-7 8 0 2 2 1 5 25 13 Georgia Tech 17-17 3-5 0-2 0-0 1-8 9 1 2 4 1 3 38 6 | Notre Dame | 10-10 | 7-14 | 4-8 | 0-1 | 0-5 | 5 | 1 | 1 | 2 | 0 | 4 | 24 | 18 |
| Syracuse 13-13 8-11 1-1 4-4 2-10 12 2 3 2 1 2 32 2 1 2 32 2 1 2 32 2 1 2 32 2 1 2 33 2 1 2 33 2 1 2 33 2 1 2 33 1 2 33 1 2 33 1 2 3 33 12 33 12 1 4 2 3 33 12 1 1 4 2 3 33 12 1 1 2 3 33 12 1 1 2 3 33 12 1 1 2 3 33 12 1 1 2 3 33 12 1 1 2 3 33 12 1 3 38 6 1 3 3 | Clemson | 11-11 | 5-12 | 2-6 | 0-0 | 1-6 | 7 | 5 | 0 | 0 | 0 | 3 | 25 | 12 |
| Virginia Tech 14-14 5-7 3-3 0-0 1-3 4 1 2 1 1 4 23 13 NC State 15-15 5-12 1-6 1-1 0-6 6 3 1 1 2 3 33 12 Pitt 16-16 5-6 3-4 0-2 1-7 8 0 2 2 1 5 25 13 Georgia Tech 17-17 3-5 0-2 0-0 1-8 9 1 2 4 1 3 38 6 | Georgia Tech | 12-12 | 7-11 | 2-3 | 2-2 | 1-4 | 5 | 2 | 2 | 5 | 0 | 1 | 30 | 18 |
| NC State 15-15 5-12 1-6 1-1 0-6 6 3 1 1 2 3 33 12 Pitt 16-16 5-6 3-4 0-2 1-7 8 0 2 2 1 5 25 13 Georgia Tech 17-17 3-5 0-2 0-0 1-8 9 1 2 4 1 3 38 6 | Syracuse | 13-13 | 8-11 | 1-1 | 4-4 | 2-10 | 12 | 2 | 3 | 2 | 1 | 2 | 32 | 21 |
| Pitt 16-16 5-6 3-4 0-2 1-7 8 0 2 2 1 5 25 13 Georgia Tech 17-17 3-5 0-2 0-0 1-8 9 1 2 4 1 3 38 6 | Virginia Tech | 14-14 | 5-7 | 3-3 | 0-0 | 1-3 | 4 | 1 | 2 | 1 | 1 | 4 | 23 | 13 |
| Georgia Tech 17-17 3-5 0-2 0-0 1-8 9 1 2 4 1 3 38 6 | NC State | 15-15 | 5-12 | 1-6 | 1-1 | 0-6 | 6 | 3 | 1 | 1 | 2 | 3 | 33 | 12 |
| | Pitt | 16-16 | 5-6 | 3-4 | 0-2 | 1-7 | 8 | 0 | 2 | 2 | 1 | 5 | 25 | 13 |
| North Carolina 18-18 6-10 3-5 3-5 2-10 12 0 0 4 0 1 34 18 | Georgia Tech | 17-17 | 3-5 | 0-2 | 0-0 | 1-8 | 9 | 1 | 2 | 4 | 1 | 3 | 38 | 6 |
| | North Carolina | 18-18 | 6-10 | 3-5 | 3-5 | 2-10 | 12 | 0 | 0 | 4 | 0 | 1 | 34 | 18 |

CAREER HIGHS P

| Points | 21 vs. Syracuse (1/25/21) |
|-----------|--|
| FGs | 8 vs. Syracuse (1/25/21) |
| 3FGs | 4 vs. Notre Dame (1/13/21) |
| FTs | 7 vs. Kent State (12/4/20) |
| Rebounds | 12, 3x - last vs. North Carolina (2/13/21) |
| Assists | 5 at Clemson (1/16/21) |
| Turnovers | 4 vs. Syracuse (1/11/20) |
| Blocks | 10 vs. Duke (2/29/20) |
| Steals | 3 vs. Pittsburgh (3/2/19) |
| Minutes | 41 vs. Syracuse (1/11/20) |

SEASON HIGHS

| Points | 21 vs. Syracuse (1/25/21) |
|-----------|--|
| FGs | 8 vs. Syracuse (1/25/21) |
| 3FGs | 4 vs. Notre Dame (1/13/21) |
| FTs | 7 vs. Kent State (12/4/20) |
| Rebounds | 12, 2x - last vs. North Carolina (2/13/21) |
| Assists | 5 at Clemson (1/16/21) |
| Turnovers | 3 vs. Syracuse (1/25/21) |
| Blocks | 5, 2x - last vs. Georgia Tech (1/23/21) |
| Steals | 2 at NC State (2/3/21) |
| Minutes | 38 at Georgia Tech (2/10/21) |

| CAREE | R STAT | ISTICS | | | | | | | | | | | | | | |
|---------|--------|-----------|---------|------|----------|------|--------|------|----------|----------|-------|-----|----|-----|-----|----------|
| Year | G-GS | Min-Avg. | FG-FGA | Pct. | 3FG-3FGA | Pct. | FT-FTA | Pct. | Off-Def. | Reb-Avg. | PF-DQ | Ast | то | Blk | Stl | Pts-Avg |
| 2017-18 | 12-0 | 106-8.8 | 17-25 | .680 | 2-7 | .286 | 5-8 | .625 | 6-17 | 23-1.92 | 14-1 | 4 | 4 | 14 | 1 | 41-3.4 |
| 2018-19 | 34-0 | 318-9.4 | 58-96 | .604 | 14-31 | .452 | 20-30 | .667 | 19-54 | 73-2.1 | 50-0 | 8 | 17 | 25 | 8 | 150-4.4 |
| 2019-20 | 30-18 | 748-24.9 | 105-184 | .571 | 19-53 | .358 | 27-50 | .540 | 57-129 | 186-6.2 | 72-2 | 24 | 32 | 61 | 11 | 256-8.5 |
| 2020-21 | 18-18 | 466-25.9 | 95-152 | .625 | 26-55 | .473 | 26-33 | .788 | 21-100 | 121-6.7 | 46-1 | 19 | 22 | 44 | 9 | 242-13.4 |
| TOTAL | 94-36 | 1638-17.4 | 275-457 | .602 | 61-146 | .418 | 78-121 | .645 | 103-300 | 403-4.3 | 182-4 | 55 | 75 | 144 | 29 | 689-7.3 |

| CAREE | R ACC S | STATISTICS | 5 | | | | | | | | | | | | | |
|---------|---------|------------|---------|------|----------|------|--------|------|----------|----------|-------|-----|----|-----|-----|----------|
| Year | G-GS | Min-Avg. | FG-FGA | Pct. | 3FG-3FGA | Pct. | FT-FTA | Pct. | Off-Def. | Reb-Avg. | PF-DQ | Ast | то | Blk | Stl | Pts-Avg |
| 2017-18 | 4-0 | 13-3.3 | 1-2 | .500 | 0-0 | .000 | 2-3 | .667 | 1-1 | 2-0.5 | 3-0 | 1 | 0 | 3 | 0 | 4-1.0 |
| 2018-19 | 18-0 | 199-11.1 | 39-61 | .639 | 9-17 | .529 | 10-15 | .667 | 9-37 | 46-2.6 | 31-0 | 5 | 11 | 16 | 6 | 97-5.4 |
| 2019-20 | 20-15 | 504-25.2 | 63-116 | .543 | 13-35 | .371 | 18-33 | .545 | 34-93 | 127-6.4 | 57-2 | 16 | 21 | 44 | 5 | 157-7.9 |
| 2020-21 | 12-12 | 342-28.5 | 69-114 | .605 | 21-45 | .467 | 16-21 | .762 | 12-72 | 84-7.0 | 36-1 | 16 | 18 | 28 | 8 | 175-14.6 |
| TOTAL | 54-27 | 1059-19.6 | 172-293 | .587 | 43-97 | .443 | 46-72 | .639 | 56-203 | 259-4.8 | 127-3 | 38 | 50 | 91 | 19 | 433-8.0 |



53 TOMAS WOLDETENSAE

Guard • 6-5 • 196

Senior

Bologna, Italy • Indian Hills Community College

2020-21 GAME-BY-GAME

2020-21 HIGHLIGHTS

• Was perfect from the field (2-for-2) vs. San Francisco (11/27/20)

• Scored eight points with career-high four assists vs. Saint Francis (12/1/20)

• Had season-high two steals vs. Kent State (12/4/20)

• Scored six points and had a steal vs. Gonzaga (12/26/20) • Hit four 3-pointers, scoring a season-high 14 points with

five rebounds and two steals at Clemson (1/16/21)

• Matched season-high with 14 points, going 4-for-5 from

3-point range, and added two assists vs. Pitt (2/6/21)

| 2020-2 | | | | | | Эл | 11 | <u>u -</u> | | | | | |
|----------------|-------|-----|-----|-----|-----|-----|----|------------|-----|-----|----|-----|-----|
| Opponent | GP-GS | FG | 3FG | FT | 0-D | Reb | A | T0 | Blk | Stl | PF | Min | Pts |
| Towson | 1-0 | 2-4 | 1-3 | 0-0 | 0-2 | 2 | 1 | 1 | 0 | 1 | 2 | 12 | 5 |
| San Francisco | 2-0 | 2-2 | 1-1 | 0-0 | 0-0 | 0 | 1 | 0 | 0 | 0 | 1 | 10 | 5 |
| Saint Francis | 3-1 | 2-5 | 2-4 | 2-2 | 0-3 | 3 | 4 | 1 | 0 | 0 | 0 | 23 | 8 |
| Kent State | 4-2 | 2-6 | 1-4 | 0-0 | 0-1 | 1 | 2 | 3 | 0 | 2 | 4 | 31 | 5 |
| William & Mary | 5-3 | 1-4 | 1-4 | 2-2 | 0-2 | 2 | 0 | 0 | 0 | 1 | 2 | 16 | 5 |
| Gonzaga | 6-4 | 2-5 | 2-4 | 0-0 | 0-0 | 0 | 0 | 0 | 0 | 1 | 3 | 16 | 6 |
| Notre Dame | 7-4 | 0-2 | 0-2 | 0-0 | 0-1 | 1 | 1 | 0 | 0 | 0 | 1 | 15 | 0 |
| Wake Forest | 8-4 | 0-2 | 0-1 | 0-0 | 0-2 | 2 | 0 | 0 | 0 | 0 | 0 | 8 | 0 |
| Boston College | 9-4 | 0-0 | 0-0 | 0-0 | 0-0 | 0 | 0 | 0 | 0 | 0 | 2 | б | 0 |
| Notre Dame | DNP | | | | | | | | | | | | |
| Clemson | 10-4 | 5-7 | 4-6 | 0-0 | 0-5 | 5 | 1 | 1 | 0 | 2 | 0 | 20 | 14 |
| Georgia Tech | 11-4 | 0-1 | 0-1 | 0-0 | 0-0 | 0 | 0 | 1 | 0 | 0 | 0 | 1 | 0 |
| Syracuse | 12-4 | 0-1 | 0-1 | 0-0 | 0-1 | 1 | 2 | 2 | 0 | 0 | 0 | 9 | 0 |
| Virginia Tech | 13-4 | 0-2 | 0-0 | 0-0 | 0-0 | 0 | 1 | 0 | 0 | 1 | 0 | 8 | 0 |
| NC State | 14-4 | 0-1 | 0-0 | 0-0 | 0-0 | 0 | 0 | 0 | 0 | 0 | 1 | 3 | 0 |
| Pitt | 15-4 | 4-6 | 4-5 | 2-2 | 0-2 | 2 | 2 | 0 | 0 | 0 | 0 | 20 | 14 |
| Georgia Tech | 16-4 | 2-5 | 0-1 | 0-0 | 0-1 | 1 | 1 | 0 | 0 | 0 | 0 | 18 | 4 |
| North Carolina | 17-4 | 1-5 | 1-4 | 0-0 | 0-2 | 2 | 1 | 0 | 0 | 0 | 1 | 20 | 3 |
| | | | | | | | | | | | | | |

CAREER HIGHS

| Points | 27 at Louisville (2/8/20) |
|-----------|--|
| FGs | 10 at Louisville (2/8/20) |
| 3FGs | 7, 2x - last at Louisville (2/8/20) |
| FTs | 2, 5x - last vs. William & Mary (12/22/20) |
| Rebounds | 6, 3x - last at Wake Forest (1/26/20) |
| Assists | 4 vs. Saint Francis (12/1/20) |
| Turnovers | 4 vs. Florida State (1/28/20) |
| Blocks | 1, 5x - last at Pitt (2/22/20) |
| Steals | 4 vs. Louisville (3/7/20) |
| Minutes | 43 at Wake Forest (1/26/20) |
| | |

| Points | 14, 2x - last vs. Pitt (2/6/21) |
|-----------|--|
| FGs | 5 at Clemson (1/16/21) |
| 3FGs | 4, 2x - last vs. Pitt (2/6/21) |
| FTs | 2, 2x - last vs. William & Mary (12/22/20) |
| Rebounds | 5 at Clemson (1/16/21) |
| Assists | 4 vs. Saint Francis (12/1/20) |
| Turnovers | 3 vs. Kent State (12/4/20) |
| Blocks | - |
| Steals | 2, 2x - last at Clemson (1/16/21) |
| Minutes | 31 vs. Kent State (12/4/20) |
| | |

| CAREE | R STAT | ISTICS | | | | | | | | | | | | | | |
|---------------|-----------------|------------------------|--------|---------------------|---------------------------|---------------------|----------------------|---------------------|-------------------------|---------------------------|----------------------|---------------|--------------|-----------------|------------------|---------------------------|
| Year | G-GS | Min-Avg. | FG-FGA | Pct. | 3FG-3FGA | Pct. | FT-FTA | Pct. | Off-Def. | Reb-Avg. | PF-DQ | Ast | то | Blk | Stl | Pts-Avg |
| 2019-20 | 29-22 | 785-27.1 | 65-187 | .348 | 52-144 | .361 | 8-9 | .889 | 5-58 | 63-2.2 | 52-0 | 33 | 30 | 8 | 23 | 190-6.6 |
| 2020-21 | 17-4 | 236-13.9 | 23-58 | .397 | 17-41 | .415 | 6-6 | 1.000 | 0-22 | 22-1.3 | 17-0 | 17 | 9 | 0 | 8 | 69-4.1 |
| TOTAL | 46-26 | 1021-22.2 | 88-245 | .359 | 69-185 | .373 | 14-15 | .933 | 5-80 | 85-1.8 | 69-0 | 50 | 39 | 8 | 31 | 259-5.6 |
| | | | | | | | | | | | | | | | | |
| | P ACC 9 | ςτατιςτιςς | | | | | | | | | | | | | | |
| | | | | Det | | Det | FT FTA | Det | 0% D.4 | Dah Aun | | A | то | DIL | 64 | Dta Aver |
| CAREE Year | R ACC S G-GS | STATISTICS Min-Avg. | | Pct. | 3FG-3FGA | Pct. | FT-FTA | Pct. | Off-Def. | Reb-Avg. | PF-DQ | Ast | то | Blk | Stl | Pts-Avg |
| | | | | Pct. .357 | 3FG-3FGA 44-115 | Pct. .383 | FT-FTA 6-7 | Pct. .857 | Off-Def. 4-38 | Reb-Avg. 42-2.1 | PF-DQ 38-0 | Ast 26 | TO 23 | Blk 6 | Stl 17 | Pts-Avg 152-7.6 |
| Year | G-GS | Min-Avg. | FG-FGA | | | | | | | | | | | | | |



JABRI ABDUR-RAHIM

Guard • 6-7 • 214 Freshman South Orange, N.J. • Blair Academy

2020-21 HIGHLIGHTS

- Made collegiate debut, scoring three points vs. Towson (11/25/20)
- Had first career rebound and assist in 11 minutes vs. Saint Francis (12/1/20)
- Scored two points with one rebound and one steal vs. William & Mary (12/22/20)
- Had a block vs. Gonzaga (12/26/20)
- Scored two points with one assist at Clemson (1/16/21)

| Opponent | GP-GS | FG | 3FG | FT | 0-D | Reb | A | TO | Blk | Stl | PF | Min | Pts |
|----------------|-------|-----|-----|-----|-----|-----|---|----|-----|-----|----|-----|-----|
| Towson | 1-0 | 1-2 | 1-2 | 0-0 | 0-0 | 0 | 0 | 0 | 0 | 0 | 1 | 4 | 3 |
| San Francisco | DNP | | | | | | | | | | | | |
| Saint Francis | 2-0 | 0-3 | 0-2 | 0-0 | 0-1 | 1 | 1 | 0 | 0 | 0 | 1 | 11 | 0 |
| Kent State | DNP | | | | | | | | | | | | |
| William & Mary | 3-0 | 0-0 | 0-0 | 2-2 | 0-1 | 1 | 0 | 0 | 0 | 1 | 1 | 5 | 2 |
| Gonzaga | 4-0 | 0-1 | 0-1 | 0-0 | 0-0 | 0 | 0 | 0 | 1 | 0 | 4 | 8 | 0 |
| Notre Dame | DNP | | | | | | | | | | | | |
| Wake Forest | DNP | | | | | | | | | | | | |
| Boston College | DNP | | | | | | | | | | | | |
| Notre Dame | DNP | | | | | | | | | | | | |
| Clemson | 5-0 | 1-2 | 0-0 | 0-0 | 0-0 | 0 | 1 | 0 | 0 | 0 | 0 | 4 | 2 |
| Georgia Tech | DNP | | | | | | | | | | | | |
| Syracuse | 6-0 | 0-1 | 0-1 | 0-0 | 0-0 | 0 | 0 | 0 | 0 | 0 | 0 | 2 | 0 |
| Virginia Tech | DNP | | | | | | | | | | | | |
| NC State | DNP | | | | | | | | | | | | |
| Pitt | DNP | | | | | | | | | | | | |
| Georgia Tech | DNP | | | | | | | | | | | | |
| North Carolina | 7-0 | 0-0 | 0-0 | 0-0 | 0-0 | 0 | 0 | 0 | 0 | 0 | 0 | 1 | 0 |
| | | | | | | | | | | | | | |

2020-21 GAME-BY-GAME

CAREER/SEASON HIGH

| Points | 3 vs. Towson (11/25/20) |
|-----------|--|
| FGs | 1, 2x - last at Clemson (1/16/21) |
| 3FGs | 1 vs. Towson (11/25/20) |
| FTs | 2 vs. William & Mary (12/22/20) |
| Rebounds | 1, 2x - last vs. William & Mary (12/22/20) |
| Assists | 1, 2x - last at Clemson (1/16/21) |
| Turnovers | - |
| Blocks | 1 vs. Gonzaga (12/26/20) |
| Steals | 1 vs. William & Mary (12/22/20) |
| Minutes | 11 vs. Saint Francis (12/1/20) |



5 JAYDEN NIXON

Guard • 6-3 • 192 Junior Charlottesville, Va. • Choate Rosemary Hall (Conn.)

2020-21 HIGHLIGHTS

• Played two minutes vs. Towson (11/25/20) and William & Mary (12/22/20)

2020-21 GAME-BY-GAME

| Opponent | GP-GS | FG | 3FG | FT | 0-D | Reb | A | T0 | Blk | Stl | PF | Min | Pts |
|----------------|-------|-----|-----|-----|-----|-----|---|----|-----|-----|----|-----|-----|
| Towson | 1-0 | 0-0 | 0-0 | 0-0 | 0-1 | 1 | 0 | 0 | 0 | 0 | 1 | 2 | 0 |
| San Francisco | DNP | | | | | | | | | | | | |
| Saint Francis | DNP | | | | | | | | | | | | |
| Kent State | DNP | | | | | | | | | | | | |
| William & Mary | 2-0 | 0-0 | 0-0 | 0-0 | 0-0 | 0 | 0 | 0 | 0 | 0 | 0 | 2 | 0 |
| Gonzaga | DNP | | | | | | | | | | | | |
| Notre Dame | DNP | | | | | | | | | | | | |
| Wake Forest | DNP | | | | | | | | | | | | |
| Boston College | DNP | | | | | | | | | | | | |
| Notre Dame | DNP | | | | | | | | | | | | |
| Clemson | DNP | | | | | | | | | | | | |
| Georgia Tech | DNP | | | | | | | | | | | | |
| Syracuse | DNP | | | | | | | | | | | | |
| Virginia Tech | DNP | | | | | | | | | | | | |
| NC State | DNP | | | | | | | | | | | | |
| Pitt | DNP | | | | | | | | | | | | |
| Georgia Tech | DNP | | | | | | | | | | | | |
| North Carolina | DNP | | | | | | | | | | | | |

CAREER HIGH

| Points | 2, 3x - last at Syracuse (3/4/19) |
|------------|---|
| FGs | 1, 3x - last at Syracuse (3/4/19) |
| 3FGs | - |
| FTs | 1, 2x - last vs. Morgan State (12/3/18) |
| Rebounds | 3, 2x - last vs. William and Mary |
| (12/22/18) | |
| Assists | 1 vs. Pittsburgh (3/2/19) |
| Turnovers | 2 vs. Marshall (1/31/18) |
| Blocks | 1, 2x - last at Syracuse (3/4/19) |
| Steals | 1, 2x - last vs. Pittsburgh (3/2/19) |
| Minutes | 10 vs. Maine (11/27/19) |
| | |

| Points | - |
|-----------|--|
| FGs | - |
| 3FGs | - |
| FTs | - |
| Rebounds | 1 vs. Towson (11/25/20) |
| Assists | - |
| Turnovers | - |
| Blocks | - |
| Steals | - |
| Minutes | 2, 2x - last vs. William & Mary (12/22/20) |



1 MALACHI POINDEXTER

Guard • 6-2 • 193 Freshman Mineral, Va. • St. Annes-Belfield School

| 2020-21 HIGHLIGHTS |
|---|
| • Made collegiate debut vs. Towson (11/25/20) |

2020-21 GAME-BY-GAME

| Opponent | GP-GS | FG | 3FG | FT | 0-D | Reb | A | TO | Blk | Stl | PF | Min | Pt: |
|----------------|-------|-----|-----|-----|-----|-----|---|-----------|-----|-----|----|-----|-----|
| Towson | 1-0 | 0-1 | 0-1 | 0-0 | 0-0 | 0 | 0 | 0 | 0 | 0 | 0 | 2 | 0 |
| San Francisco | DNP | | | | | | | | | | | | |
| Saint Francis | 2-0 | 0-1 | 0-1 | 0-0 | 0-0 | 0 | 0 | 0 | 0 | 0 | 0 | 1 | 0 |
| Kent State | DNP | | | | | | | | | | | | |
| William & Mary | DNP | | | | | | | | | | | | |
| Gonzaga | DNP | | | | | | | | | | | | |
| Notre Dame | DNP | | | | | | | | | | | | |
| Wake Forest | DNP | | | | | | | | | | | | |
| Boston College | DNP | | | | | | | | | | | | |
| Notre Dame | DNP | | | | | | | | | | | | |
| Clemson | DNP | | | | | | | | | | | | |
| Georgia Tech | DNP | | | | | | | | | | | | |
| Syracuse | DNP | | | | | | | | | | | | |
| Virginia Tech | DNP | | | | | | | | | | | | |
| NC State | DNP | | | | | | | | | | | | |
| Pitt | DNP | | | | | | | | | | | | |
| Georgia Tech | DNP | | | | | | | | | | | | |
| North Carolina | DNP | | | | | | | | | | | | |
| | | | | | | | | | | | | | |

CAREER/SEASON HIGH

- Points FGs 3FGs FTs Rebounds Assists Turnovers Blocks Steals
- Minutes 2 vs. Towson (11/25/20)



2 CHASE COLEMAN

Guard • 5-9 • 154 Sophomore Norfolk, Va. • Maury

2020-21 HIGHLIGHTS

• Played two minutes vs. Towson (11/25/20) and William & Mary (12/22/20)

2020-21 GAME-BY-GAME

| Opponent | GP-GS | FG | 3FG | FT | 0-D | Reb | A | T0 | Blk | Stl | PF | Min | Pts |
|----------------|-------|-----|-----|-----|-----|-----|---|----|-----|-----|----|-----|-----|
| Towson | 1-0 | 0-0 | 0-0 | 0-0 | 0-1 | 1 | 0 | 0 | 0 | 0 | 0 | 2 | 0 |
| San Francisco | DNP | | | | | | | | | | | | |
| Saint Francis | 2-0 | 0-0 | 0-0 | 0-0 | 0-0 | 0 | 0 | 0 | 0 | 0 | 0 | 1 | 0 |
| Kent State | DNP | | | | | | | | | | | | |
| William & Mary | 3-0 | 0-0 | 0-0 | 0-0 | 0-0 | 0 | 0 | 0 | 0 | 0 | 0 | 2 | 0 |
| Gonzaga | DNP | | | | | | | | | | | | |
| Notre Dame | DNP | | | | | | | | | | | | |
| Wake Forest | DNP | | | | | | | | | | | | |
| Boston College | DNP | | | | | | | | | | | | |
| Notre Dame | DNP | | | | | | | | | | | | |
| Clemson | 4-0 | 0-0 | 0-0 | 0-0 | 0-0 | 0 | 0 | 0 | 0 | 0 | 0 | 1 | 0 |
| Georgia Tech | DNP | | | | | | | | | | | | |
| Syracuse | DNP | | | | | | | | | | | | |
| Virginia Tech | DNP | | | | | | | | | | | | |
| NC State | DNP | | | | | | | | | | | | |
| Pitt | DNP | | | | | | | | | | | | |
| Georgia Tech | DNP | | | | | | | | | | | | |
| North Carolina | DNP | | | | | | | | | | | | |

CAREER HIGHS

| Points | 2 vs. Columbia (11/16/19) |
|-----------|---------------------------|
| FGs | 1 vs. Columbia (11/16/19) |
| 3FGs | - |
| FTs | - |
| Rebounds | - |
| Assists | 1 vs. Columbia (11/16/19) |
| Turnovers | - |
| Blocks | - |
| Steals | 1 vs. Columbia (11/16/19) |
| Minutes | 7 vs. JMU (11/10/19) |

| Points | - |
|-----------|--|
| FGs | - |
| 3FGs | - |
| FTs | - |
| Rebounds | 1 vs. Towson (11/25/20) |
| Assists | - |
| Turnovers | - |
| Blocks | - |
| Steals | - |
| Minutes | 2, 2x - last vs. William & Mary (12/22/20) |
| | |



24 AUSTIN KATSTRA

Forward • 6-6 • 237

Senior Charlottesville, Va. • Albemarle

2020-21 HIGHLIGHTS

- Played two minutes vs. Towson (11/25/20)
- Recorded a rebound vs. Saint Francis (12/1/20)
- Scored three points vs. William & Mary (12/22/20)

| Opponent | GP-GS | FG | 3FG | FT | 0-D | Reb | A | T0 | Blk | Stl | PF | Min | Pts |
|----------------|-------|-----|-----|-----|-----|-----|---|----|-----|-----|----|-----|-----|
| Towson | 1-0 | 0-2 | 0-2 | 0-0 | 0-0 | 0 | 0 | 0 | 0 | 0 | 0 | 2 | 0 |
| San Francisco | DNP | | | | | | | | | | | | |
| Saint Francis | 2-0 | 0-1 | 0-0 | 0-0 | 1-0 | 1 | 0 | 0 | 0 | 0 | 0 | 1 | 0 |
| Kent State | DNP | | | | | | | | | | | | |
| William & Mary | 3-0 | 1-1 | 1-1 | 0-0 | 0-0 | 0 | 0 | 0 | 0 | 0 | 0 | 2 | 3 |
| Gonzaga | DNP | | | | | | | | | | | | |
| Notre Dame | DNP | | | | | | | | | | | | |
| Wake Forest | DNP | | | | | | | | | | | | |
| Boston College | DNP | | | | | | | | | | | | |
| Notre Dame | DNP | | | | | | | | | | | | |
| Clemson | 4-0 | 0-0 | 0-0 | 0-0 | 0-0 | 0 | 0 | 0 | 0 | 0 | 0 | 1 | 0 |
| Georgia Tech | DNP | | | | | | | | | | | | |
| Syracuse | DNP | | | | | | | | | | | | |
| Virginia Tech | DNP | | | | | | | | | | | | |
| NC State | DNP | | | | | | | | | | | | |
| Pitt | DNP | | | | | | | | | | | | |
| Georgia Tech | DNP | | | | | | | | | | | | |
| North Carolina | DNP | | | | | | | | | | | | |

2020-21 GAME-BY-GAME

CAREER HIGHS

| 3, 2x - last vs. William & Mary (12/22/20) |
|--|
| 1, 5x - last vs. William & Mary (12/22/20) |
| 1, 2x - last vs. William & Mary (12/22/20) |
| 1 vs. Hampton (12/22/17) |
| 5 vs. JMU (11/10/19) |
| |
| 1 vs. Savannah State (12/19/17) |
| - |
| 1 vs. Austin Peay (11/13/17) |
| 4, 2x last vs. Savannah State (12/19/17) |
| |

SEASON HIGHS

| Points | 3 vs. William & Mary (12/22/20) |
|-----------|--|
| FGs | 1 vs. William & Mary (12/22/20) |
| 3FGs | 1 vs. William & Mary (12/22/20) |
| FTs | - |
| Rebounds | 1 vs. Saint Francis (12/1/20) |
| Assists | - |
| Turnovers | - |
| Blocks | - |
| Steals | - |
| Minutes | 2, 2x - last vs. William & Mary (12/22/20) |



33 CARSON McCORKLE

Guard • 6-2 • 184 Freshman Greensboro, N.C. • Greensboro Day School

2020-21 HIGHLIGHTS

Had two assists in collegiate debut vs. Towson (11/25/20)
Scored first career points and tallied two rebounds vs. Saint Francis (12/1/20)

- Had an assist and a steal vs. William & Mary (12/22/20)
- Played two minutes at Boston College (1/9/21)
- Scored career-high three points, hitting first collegiate
- 3-pointer, at Clemson (1/16/21)

2020-21 GAME-BY-GAME

| Opponent | GP-GS | FG | 3FG | FT | 0-D | Reb | A | T0 | Blk | Stl | PF | Min | Pts |
|----------------|-------|-----|-----|-----|-----|-----|---|----|-----|-----|----|-----|-----|
| Towson | 1-0 | 0-2 | 0-2 | 0-0 | 1-2 | 1 | 2 | 0 | 0 | 0 | 1 | 5 | 0 |
| San Francisco | DNP | | | | | | | | | | | | |
| Saint Francis | 2-0 | 1-2 | 0-1 | 0-0 | 0-2 | 2 | 0 | 0 | 0 | 0 | 0 | 5 | 2 |
| Kent State | DNP | | | | | | | | | | | | |
| William & Mary | 3-0 | 0-0 | 0-0 | 0-0 | 0-0 | 0 | 1 | 0 | 0 | 1 | 0 | 3 | 0 |
| Gonzaga | DNP | | | | | | | | | | | | |
| Notre Dame | DNP | | | | | | | | | | | | |
| Wake Forest | DNP | | | | | | | | | | | | |
| Boston College | 4-0 | 0-0 | 0-0 | 0-0 | 0-0 | 0 | 0 | 0 | 0 | 0 | 0 | 2 | 0 |
| Notre Dame | DNP | | | | | | | | | | | | |
| Clemson | 5-0 | 1-1 | 1-1 | 0-0 | 0-1 | 1 | 1 | 0 | 0 | 0 | 0 | 4 | 3 |
| Georgia Tech | DNP | | | | | | | | | | | | |
| Syracuse | 6-0 | 0-0 | 0-0 | 0-0 | 0-0 | 0 | 0 | 0 | 0 | 0 | 0 | 1 | 0 |
| Virginia Tech | DNP | | | | | | | | | | | | |
| NC State | DNP | | | | | | | | | | | | |
| Pitt | DNP | | | | | | | | | | | | |
| Georgia Tech | DNP | | | | | | | | | | | | |
| North Carolina | 7-0 | 0-0 | 0-0 | 0-0 | 0-0 | 0 | 0 | 0 | 0 | 0 | 0 | 1 | 0 |

CAREER/SEASON HIGHS

| Points | 3 at Clemson (1/16/21) |
|-----------|--|
| FGs | 1, 2x - last at Clemson (1/16/21) |
| 3FGs | 1 at Clemson (1/16/21) |
| FTs | - |
| Rebounds | 2 vs. Saint Francis (12/1/20) |
| Assists | 2 vs. Towson (11/25/20) |
| Turnovers | - |
| Blocks | - |
| Steals | 1 vs. William & Mary (12/22/20) |
| Minutes | 5, 2x - last vs. Saint Francis (12/1/20) |



2020-21 Virginia Basketball Virginia Combined Team Statistics (as of Feb 13, 2021) All games



Overall record: 15-3 Conf: 11-1 Home: 9-0 Away: 5-1 Neutral: 1-2

| | | | | | Total | | 3-Poir | nt | F-Thro | w | | Rebou | inds | | | | | | | | | |
|----|--------------------|-------|------|------|---------|------|---------|------|---------|-------|-----|-------|------|------|-----|----|-----|-----|-----|-----|------|------|
| ## | Player | gp-gs | min | avg | fg-fga | fg% | 3fg-fga | 3fg% | ft-fta | ft% | off | def | tot | avg | pf | dq | а | to | blk | stl | pts | avg |
| 10 | Sam Hauser | 18-18 | 620 | 34.4 | 102-200 | .510 | 43-98 | .439 | 24-29 | .828 | 20 | 107 | 127 | 7.1 | 22 | 0 | 34 | 21 | 5 | 10 | 271 | 15.1 |
| 30 | Jay Huff | 18-18 | 466 | 25.9 | 95-152 | .625 | 26-55 | .473 | 26-33 | .788 | 21 | 100 | 121 | 6.7 | 46 | 1 | 19 | 22 | 44 | 9 | 242 | 13.4 |
| 25 | Trey Murphy III | 18-13 | 518 | 28.8 | 70-132 | .530 | 39-80 | .488 | 28-31 | .903 | 10 | 49 | 59 | 3.3 | 32 | 0 | 21 | 13 | 7 | 12 | 207 | 11.5 |
| 00 | Kihei Clark | 18-16 | 608 | 33.8 | 64-148 | .432 | 14-47 | .298 | 34-46 | .739 | 4 | 28 | 32 | 1.8 | 21 | 0 | 83 | 39 | 0 | 11 | 176 | 9.8 |
| 02 | Reece Beekman | 18-14 | 518 | 28.8 | 33-80 | .413 | 8-26 | .308 | 23-31 | .742 | 3 | 55 | 58 | 3.2 | 25 | 0 | 52 | 23 | 7 | 25 | 97 | 5.4 |
| 13 | Casey Morsell | 16-3 | 254 | 15.9 | 34-81 | .420 | 9-32 | .281 | 5-6 | .833 | 4 | 19 | 23 | 1.4 | 16 | 0 | 10 | 10 | 3 | 7 | 82 | 5.1 |
| 23 | Kody Stattmann | 3-0 | 33 | 11.0 | 7-12 | .583 | 0-2 | .000 | 0-0 | .000 | 0 | 7 | 7 | 2.3 | 1 | 0 | 2 | 0 | 0 | 1 | 14 | 4.7 |
| 53 | Tomas Woldetensae | 17-4 | 236 | 13.9 | 23-58 | .397 | 17-41 | .415 | 6-6 | 1.000 | 0 | 22 | 22 | 1.3 | 17 | 0 | 17 | 9 | 0 | 8 | 69 | 4.1 |
| 04 | Justin McKoy | 13-4 | 131 | 10.1 | 17-38 | .447 | 2-7 | .286 | 8-9 | .889 | 8 | 29 | 37 | 2.8 | 14 | 0 | 8 | 4 | 0 | 2 | 44 | 3.4 |
| 21 | Kadin Shedrick | 10-0 | 83 | 8.3 | 11-21 | .524 | 0-1 | .000 | 6-9 | .667 | 12 | 11 | 23 | 2.3 | 12 | 0 | 3 | 6 | 4 | 2 | 28 | 2.8 |
| 22 | Francisco Caffaro | 13-0 | 83 | 6.4 | 4-7 | .571 | 0-0 | .000 | 6-8 | .750 | 8 | 8 | 16 | 1.2 | 14 | 0 | 2 | 6 | 0 | 0 | 14 | 1.1 |
| 01 | Jabri Abdur-Rahim | 7-0 | 35 | 5.0 | 2-9 | .222 | 1-6 | .167 | 2-2 | 1.000 | 0 | 2 | 2 | 0.3 | 7 | 0 | 2 | 0 | 1 | 1 | 7 | 1.0 |
| 24 | Austin Katstra | 4-0 | 6 | 1.5 | 1-4 | .250 | 1-3 | .333 | 0-0 | .000 | 1 | 0 | 1 | 0.3 | 0 | 0 | 0 | 0 | 0 | 0 | 3 | 0.8 |
| 33 | Carson McCorkle | 7-0 | 21 | 3.0 | 2-5 | .400 | 1-4 | .250 | 0-0 | .000 | 1 | 3 | 4 | 0.6 | 1 | 0 | 4 | 0 | 0 | 1 | 5 | 0.7 |
| 11 | Malachi Poindexter | 2-0 | 3 | 1.5 | 0-2 | .000 | 0-2 | .000 | 0-0 | .000 | 0 | 0 | 0 | 0.0 | 0 | 0 | 0 | 0 | 0 | 0 | 0 | 0.0 |
| 12 | Chase Coleman | 4-0 | 6 | 1.5 | 0-0 | .000 | 0-0 | .000 | 0-0 | .000 | 0 | 1 | 1 | 0.3 | 0 | 0 | 0 | 0 | 0 | 0 | 0 | 0.0 |
| 05 | Jayden Nixon | 2-0 | 4 | 2.0 | 0-0 | .000 | 0-0 | .000 | 0-0 | .000 | 0 | 1 | 1 | 0.5 | 1 | 0 | 0 | 0 | 0 | 0 | 0 | 0.0 |
| | Team | | | | | | | | | | 18 | 21 | 39 | | | | | 14 | | | | |
| | Total | 18 | 3625 | | 465-949 | .490 | 161-404 | .399 | 168-210 | .800 | 110 | 463 | 573 | 31.8 | 229 | 1 | 257 | 167 | 71 | 89 | 1259 | 69.9 |
| | Opponents | 18 | 3625 | | 389-953 | .408 | 117-364 | .321 | 163-221 | .738 | 131 | 393 | 524 | 29.1 | 227 | - | 205 | 178 | 36 | 88 | 1058 | 58.8 |

| TEAM STATISTICS | VA | OPP | Date | Opponent | | Score | Att. |
|------------------------|---------|---------|----------------|--------------------|-----|-------|------|
| SCORING | 1259 | 1058 | 11/25/20 | vs Towson | W | 89-54 | 0 |
| Points per game | 69.9 | 58.8 | 11/27/20 | vs San Francisco | L | 60-61 | 0 |
| Scoring margin | +11.2 | - | 12/01/20 | SAINT FRANCIS (PA) | W | 76-51 | 250 |
| FIELD GOALS-ATT | 465-949 | 389-953 | 12/04/20 | KENT ST. | Wot | 71-64 | 250 |
| Field goal pct | .490 | .408 | 12/22/20 | WILLIAM & MARY | W | 76-40 | 250 |
| 3 POINT FG-ATT | 161-404 | 117-364 | 12/26/20 | vs Gonzaga | L | 75-98 | 2795 |
| 3-point FG pct | .399 | .321 | * 12/30/20 | at Notre Dame | W | 66-57 | 86 |
| 3-pt FG made per game | 8.9 | 6.5 | * 01/06/21 | WAKE FOREST | W | 70-61 | 250 |
| FREE THROWS-ATT | 168-210 | 163-221 | * 01/09/21 | at Boston College | W | 61-49 | 0 |
| Free throw pct | .800 | .738 | * 01/13/21 | NOTRE DAME | W | 80-68 | 250 |
| F-Throws made per game | 9.3 | 9.1 | * 01/16/21 | at Clemson | W | 85-50 | 1876 |
| REBOUNDS | 573 | 524 | * 01/23/21 | GEORGIA TECH | W | 64-62 | 250 |
| Rebounds per game | 31.8 | 29.1 | * 01/25/21 | SYRACUSE | W | 81-58 | 250 |
| Rebounding margin | +2.7 | - | * 01/30/21 | at Virginia Tech | L | 51-65 | 250 |
| ASSISTS | 257 | 205 | * 02/03/21 | at NC State | W | 64-57 | 25 |
| Assists per game | 14.3 | 11.4 | * 02/06/21 | PITTSBURGH | W | 73-66 | 0 |
| TURNOVERS | 167 | 178 | * 02/10/21 | at Georgia Tech | W | 57-49 | 1200 |
| Turnovers per game | 9.3 | 9.9 | * 02/13/21 | NORTH CAROLINA | W | 60-48 | 250 |
| Turnover margin | +0.6 | - | | | | | |
| Assist/turnover ratio | 1.5 | 1.2 | * - Conference | game | | | |
| CTEALC | 00 | 00 | | J | | | |

| DIUCKS PEL Yallie | | | J. | 7 |
|-----------------------|-----|-----|------|--------|
| ATTENDANČE | | | 200 | 0 |
| Home games-Avg/Gam | ne | | 9-22 | 2 |
| Neutral site-Avg/Game | | | | - |
| Ũ | | | | |
| Score by Periods | 1st | 2nd | OT | Totals |
| Virginia | 571 | 679 | 9 | 1259 |
| Opponents | 442 | 614 | 2 | 1058 |
| | | | | |

STEALS Steals per game

BLOCKS

Blocks per game

89

4.9

71

3.9

88

4.9

36

2.0

6232

6-573 3-932

2020-21 Virginia Basketball Virginia Combined Team Statistics (as of Feb 13, 2021) Conference games

| RECOR ALL GAN | | | | | <u>'ERAI</u> 11-1 | _L | | OME 6-0 | | | <u>NAY</u> 5-1 | | | NEU 0 | TRA -0 | ۹L | _ | | | | |
|--------------------------------------|----------------|-------|--------------------|----------|----------------------|---------|-------|----------------------|---------|--------|-------------------|-------|------|----------|------------|--------|-----|--------------|-----|-----|------------|
| CONFER NON-CC | | | E | | 11-1 0-0 | | | 6-0 0-0 | | | 5-1 0-0 | | | |)-0)-0 | | | | | | |
| | | | | Total | | 3-Poir | nt | F-Thro | w | | Rebou | inds | | | | | | | | | |
| ## Player o | qp-gs | min | avg | fg-fga | fg% | 3fg-fga | 3fg% | ft-fta | ft% | off | def | tot | avg | pf | dq | а | to | blk | stl | pts | avg |
| 10 Sam Hauser 1 | 12-12 | 433 | 36.1 | 72-141 | .511 | 33-71 | .465 | 17-21 | .810 | 12 | 80 | 92 | 7.7 | 18 | 0 | 24 | 12 | 3 | 9 | 194 | 16.2 |
| 30 Jay Huff 1 | 12-12 | 342 | 28.5 | 69-114 | .605 | 21-45 | .467 | 16-21 | .762 | 12 | 72 | 84 | 7.0 | 36 | 1 | 16 | 18 | 28 | 8 | 175 | 14.6 |
| 25 Trey Murphy III 1 | 12-12 | 381 | 31.8 | 47-90 | .522 | 24-53 | .453 | 16-16 | 1.000 | 6 | 34 | 40 | 3.3 | 24 | 0 | 13 | 10 | 6 | 7 | 134 | 11.2 |
| 00 Kihei Clark 1 | 12-12 | 430 | 35.8 | 48-111 | .432 | 12-39 | .308 | 13-19 | .684 | 4 | 21 | 25 | 2.1 | 13 | 0 | 64 | 24 | 0 | 8 | 121 | 10.1 |
| 02 Reece Beekman 1 | 12-11 | 378 | 31.5 | 20-56 | .357 | 5-19 | .263 | 23-29 | .793 | 3 | 40 | 43 | 3.6 | 16 | 0 | 38 | 18 | 6 | 17 | 68 | 5.7 |
| 13 Casey Morsell | 10-1 | 165 | 16.5 | 20-50 | .400 | 7-21 | .333 | 1-2 | .500 | 1 | 14 | 15 | 1.5 | 11 | 0 | 5 | 5 | 1 | 4 | 48 | 4.8 |
| 53 Tomas Woldetensae | 11-0 | 128 | 11.6 | 12-32 | .375 | 9-21 | .429 | 2-2 | 1.000 | 0 | 14 | 14 | 1.3 | 5 | 0 | 9 | 4 | 0 | 3 | 35 | 3.2 |
| 04 Justin McKoy | 7-0 | 46 | 6.6 | 8-17 | .471 | 0-1 | .000 | 0-0 | .000 | 7 | 12 | 19 | 2.7 | 9 | 0 | 1 | 0 | 0 | 0 | 16 | 2.3 |
| 22 Francisco Caffaro | 9-0 | 65 | 7.2 | 4-6 | .667 | 0-0 | .000 | 4-6 | .667 | 7 | 6 | 13 | 1.4 | 11 | 0 | 1 | 6 | 0 | 0 | 12 | 1.3 |
| 21 Kadin Shedrick | 4-0 | 15 | 3.8 | 2-3 | .667 | 0-0 | .000 | 0-0 | .000 | 0 | 1 | 1 | 0.3 | 3 | 0 | 0 | 1 | 0 | 0 | 4 | 1.0 |
| 33 Carson McCorkle | 4-0 | 8 | 2.0 | 1-1 | 1.000 | 1-1 | 1.000 | 0-0 | .000 | 0 | 1 | 1 | 0.3 | 0 | 0 | 1 | 0 | 0 | 0 | 3 | 0.8 |
| 01 Jabri Abdur-Rahim | 3-0 | 7 | 2.3 | 1-3 | .333 | 0-1 | .000 | 0-0 | .000 | 0 | 0 | 0 | 0.0 | 0 | 0 | 1 | 0 | 0 | 0 | 2 | 0.7 |
| 12 Chase Coleman | 1-0 | 1 | 1.0 | 0-0 | .000 | 0-0 | .000 | 0-0 | .000 | 0 | 0 | 0 | 0.0 | 0 | 0 | 0 | 0 | 0 | 0 | 0 | 0.0 |
| 24 Austin Katstra | 1-0 | 1 | 1.0 | 0-0 | .000 | 0-0 | .000 | 0-0 | .000 | 0 | 0 | 0 | 0.0 | 0 | 0 | 0 | 0 | 0 | 0 | 0 | 0.0 |
| Team | | | | | | | | | | 11 | 15 | 26 | | | | | 12 | | | | |
| Total | 12 | 2400 | | 304-624 | .487 | 112-272 | .412 | 92-116 | .793 | 63 | 310 | | 31.1 | 146 | 1 | 173 | 110 | 44 | 56 | 812 | 67.7 |
| Opponents | 12 | 2400 | | 256-625 | | 68-227 | | 110-151 | .728 | 81 | 270 | 351 | 29.3 | 132 | - | | 114 | | | 690 | 57.5 |
| TEAM STATISTICS | | | VA | OF | | | | Date | Op | opone | ent | | | | | | : | Scor | e | | Att. |
| SCORING | | | 812 | 69 | | | | 12/30/20 | | | Dame | | | | | W | | 66-5 | | | 86 |
| Points per game Scoring margin | | | 7.7 0.2 | 57 | .5 | | | 01/06/21 | | | ORE | | | | | W | | 70-6 | | | 250 |
| FIELD GOALS-ATT | | 304-6 | | 256-62 | - 25 | | | 01/09/21 01/13/21 | | | n Coll DAMI | | | | | W | | 61-4 80-6 | | | 0 250 |
| Field goal pct | | | 487 | .41 | | | | 01/16/21 | | Clem | | E | | | | W W | | ou-o 85-5 | | | 250 876 |
| 3 POINT FG-ATT | | 112-2 | | 68-22 | | | | 01/23/21 | | | IA TE | СН | | | | Ŵ | | 64-6 | | | 250 |
| 3-point FG pct | | | 412 | .30 | 00 | | | 01/25/21 | | 'RAC | | 011 | | | | w | | 81-5 | | | 250 |
| 3-pt FG made per game | | | 9.3 | 5 | | | | 01/30/21 | at | Virgin | ia Teo | :h | | | | L | | 51-6 | | | 250 |
| FREE THROWS-ATT | | 92-7 | | 110-15 | | | * | 02/03/21 | at | NCS | ate | | | | | W | | 64-5 | 7 | | 25 |
| Free throw pct | | | 793 | .72 | | | | 02/06/21 | | | URGH | | | | | W | | 73-6 | | | 0 |
| F-Throws made per game | | | 7.7 373 | 9 | | | | 02/10/21 | | | jia Te | | | | | W | | 57-4 | | | 200 |
| REBOUNDS Rebounds per game | | | 573 1.1 | 35 29 | | | * | 02/13/21 | NC | жін | CAR | JLINA | A | | | W | | 60-4 | 8 | | 250 |
| Rebounding margin | | | 1.8 | 27 | - | | *_ | Conferen | co dam | 2 | | | | | | | | | | | |
| ASSISTS | | | 173 | 12 | 28 | | - | CONIECEN | ce yann | 5 | | | | | | | | | | | |
| Assists per game | | | 4.4 | 10 | | | | | | | | | | | | | | | | | |
| TURNOVERS | | | 110 | 11 | | | | | | | | | | | | | | | | | |
| Turnovers per game | | | 9.2 | 9 | .5 | | | | | | | | | | | | | | | | |
| Turnover margin | | | 0.3 | | - | | | | | | | | | | | | | | | | |
| Assist/turnover ratio | | | 1.6 | | .1 | | | | | | | | | | | | | | | | |
| STEALS Steals per game | | | 56 4.7 | | 57 .8 | | | | | | | | | | | | | | | | |
| BLOCKS | | | 4.7 | | .o 81 | | | | | | | | | | | | | | | | |
| Blocks per game | | | 3.7 | | .6 | | | | | | | | | | | | | | | | |
| ATTENDANCE | | | 250 | 343 | | | | | | | | | | | | | | | | | |
| Home games-Avg/Game | | | 208 | 6-57 | | | | | | | | | | | | | | | | | |
| Neutral site-Avg/Game | | | - | | -0 | | | | | | | | | | | | | | | | |
| Score by Periods 1st Virginia 364 | t 2nd 4 448 | | <u>tals</u> 812 | | | | | | | | | | | | | | | | | | |
| | 44c 9 381 | | 690 | | | | | | | | | | | | | | | | | | |



2020-21 Virginia Basketball Virginia Team Game-by-Game Comparison (as of Feb 13, 2021) All games



| Opponent | 1st | 2nd | Score | Mar | Total FG | FG Pct | 3-Pointers | 3FG Pct | Free Throws | FT Pct | Rebou | unds | Assist | T/Over | Block | Steal | Fouls |
|--------------------|-------|-------|-------|------|-------------|-----------|-------------|-----------|-------------|-----------|-------|------|--------|--------|-------|-------|-------|
| Towson | 42/19 | 47/35 | 89-54 | +35 | 35-63/18-49 | .556/.367 | 15-29/7-16 | .517/.438 | 4-4/11-14 | 1000/.786 | 34/26 | +8 | 17/9 | 6/10 | 5/0 | 7/1 | 14/9 |
| San Francisco | 24/21 | 36/40 | 60-61 | (1) | 21-51/23-58 | .412/.397 | 3-12/13-28 | .250/.464 | 15-18/2-4 | .833/.500 | 36/32 | +4 | 5/14 | 8/8 | 6/3 | 3/6 | 12/16 |
| SAINT FRANCIS (PA) | 45/13 | 31/38 | 76-51 | +25 | 30-58/18-50 | .517/.360 | 5-22/7-24 | .227/.292 | 11-12/8-13 | .917/.615 | 38/25 | +13 | 18/10 | 9/10 | 3/0 | 5/5 | 15/12 |
| KENT ST. | 29/22 | 33/40 | 71-64 | +7 | 21-44/25-63 | .477/.397 | 7-18/9-32 | .389/.281 | 22-30/5-6 | .733/.833 | 32/30 | +2 | 14/12 | 12/12 | 4/0 | 6/8 | 13/25 |
| WILLIAM & MARY | 36/14 | 40/26 | 76-40 | +36 | 28-55/14-50 | .509/.280 | 9-26/3-17 | .346/.176 | 11-14/9-10 | .786/.900 | 35/29 | +6 | 16/6 | 7/17 | 5/0 | 8/3 | 9/16 |
| Gonzaga | 31/44 | 44/54 | 75-98 | (23) | 26-54/35-58 | .481/.603 | 10-25/10-20 | .400/.500 | 13-16/18-23 | .813/.783 | 25/31 | (6) | 14/26 | 15/7 | 4/2 | 4/8 | 20/17 |
| Notre Dame | 30/24 | 36/33 | 66-57 | +9 | 27-58/18-45 | .466/.400 | 8-26/5-20 | .308/.250 | 4-8/16-21 | .500/.762 | 35/31 | +4 | 14/13 | 5/7 | 3/1 | 3/3 | 15/11 |
| WAKE FOREST | 34/39 | 36/22 | 70-61 | +9 | 28-52/23-45 | .538/.511 | 6-20/10-19 | .300/.526 | 8-10/5-11 | .800/.455 | 26/26 | - | 11/12 | 6/13 | 1/1 | 10/4 | 8/12 |
| Boston College | 29/26 | 32/23 | 61-49 | +12 | 24-53/17-55 | .453/.309 | 4-15/6-21 | .267/.286 | 9-10/9-15 | .900/.600 | 33/37 | (4) | 7/9 | 7/11 | 6/6 | 3/3 | 15/10 |
| NOTRE DAME | 37/25 | 43/43 | 80-68 | +12 | 31-57/22-51 | .544/.431 | 12-24/5-22 | .500/.227 | 6-7/19-20 | .857/.950 | 29/27 | +2 | 16/10 | 8/7 | 3/2 | 3/4 | 17/8 |
| Clemson | 33/17 | 52/33 | 85-50 | +35 | 34-56/21-52 | .607/.404 | 15-27/5-23 | .556/.217 | 2-2/3-4 | 1000/.750 | 33/21 | +12 | 22/7 | 7/9 | 1/2 | 6/2 | 8/8 |
| GEORGIA TECH | 32/36 | 32/26 | 64-62 | +2 | 25-52/24-53 | .481/.453 | 8-18/9-15 | .444/.600 | 6-7/5-6 | .857/.833 | 32/25 | +7 | 14/12 | 9/6 | 7/8 | 2/8 | 8/11 |
| SYRACUSE | 35/26 | 46/32 | 81-58 | +23 | 29-59/22-59 | .492/.373 | 14-31/5-24 | .452/.208 | 9-11/9-10 | .818/.900 | 41/28 | +13 | 23/10 | 13/12 | 5/2 | 7/9 | 8/10 |
| Virginia Tech | 29/21 | 22/44 | 51-65 | (14) | 19-52/22-44 | .365/.500 | 10-28/9-18 | .357/.500 | 3-4/12-14 | .750/.857 | 24/30 | (6) | 9/13 | 9/12 | 1/4 | 6/2 | 16/8 |
| NC State | 28/24 | 36/33 | 64-57 | +7 | 19-41/23-53 | .463/.434 | 6-17/4-14 | .353/.286 | 20-22/7-12 | .909/.583 | 24/31 | (7) | 12/9 | 11/12 | 3/0 | 5/6 | 13/16 |
| PITTSBURGH | 30/27 | 43/39 | 73-66 | +7 | 25-47/26-60 | .532/.433 | 12-24/4-14 | .500/.286 | 11-14/10-15 | .786/.667 | 27/33 | (6) | 13/11 | 12/9 | 2/1 | 5/4 | 15/11 |
| Georgia Tech | 20/26 | 37/23 | 57-49 | +8 | 24-49/18-50 | .490/.360 | 7-20/4-21 | .350/.190 | 2-2/9-11 | 1000/.818 | 35/21 | +14 | 16/11 | 17/8 | 7/2 | 2/6 | 9/9 |
| NORTH CAROLINA | 27/18 | 33/30 | 60-48 | +12 | 19-48/20-58 | .396/.345 | 10-22/2-16 | .455/.125 | 12-19/6-12 | .632/.500 | 34/41 | (7) | 16/11 | 6/8 | 5/2 | 4/6 | 14/18 |

Note: Game totals are displayed in the format TEAM/OPPONENT for each category



2020-21 Virginia Basketball Virginia Points-Rebounds-Assists (as of Feb 13, 2021) All games



| | | | | 00 | 01 | 02 | 04 | 05 | 10 | 11 |
|--|--|--|---|--|--|--|--|--|--|---|
| Opponent | Date | Score | | CLARK,KIHE | ABDUR-RAHI | BEEKMAN,RE | MCKOY,JUST | NIXON, JAYD | HAUSER,SAM | POINDEXTER |
| vs Towson | 11/25/20 | 89-54 | W | 7-0-3 | 3-0-0 | 3-2-2 | 2-5-3 | 0-1-0 | 19-8-3 | 0-0-0 |
| vs San Francisco | 11/27/20 | 60-61 | L | 9-2-2 | DNP | 11-4-0 | 11-6-1 | DNP | 10-6-0 | DNP |
| SAINT FRANCIS (PA) | 12/01/20 | 76-51 | W | 0-0-3 | 0-1-1 | 2-2-4 | 7-2-1 | DNP | 11-6-0 | 0-0-0 |
| KENT ST. | 12/04/20 | 71-64 | W | 14-1-3 | DNP | 4-3-0 | 0-2-1 | DNP | 18-7-4 | DNP |
| WILLIAM & MARY | 12/22/20 | 76-40 | W | 6-2-4 | 2-1-0 | 6-2-4 | 3-1-1 | 0-0-0 | 9-3-2 | DNP |
| vs Gonzaga | 12/26/20 | 75-98 | L | 19-2-4 | 0-0-0 | 3-2-4 | 5-2-0 | DNP | 10-5-1 | DNP |
| at Notre Dame | 12/30/20 | 66-57 | W | 19-3-5 | DNP | 0-1-0 | 6-6-1 | DNP | 13-10-4 | DNP |
| WAKE FOREST | 01/06/21 | 70-61 | W | 10-1-3 | DNP | 12-1-3 | 6-5-0 | DNP | 16-11-3 | DNP |
| at Boston College | 01/09/21 | 61-49 | W | 12-3-3 | DNP | 4-3-3 | 2-4-0 | DNP | 17-10-1 | DNP |
| NOTRE DAME | 01/13/21 | 80-68 | W | 12-1-6 | DNP | 7-4-3 | DNP | DNP | 15-9-1 | DNP |
| at Clemson | 01/16/21 | 85-50 | W | 12-0-5 | 2-0-1 | 8-5-6 | 0-1-0 | DNP | 14-8-2 | DNP |
| GEORGIA TECH | 01/23/21 | 64-62 | W | 2-3-8 | DNP | 6-5-3 | DNP | DNP | 22-6-0 | DNP |
| SYRACUSE | 01/25/21 | 81-58 | W | 4-4-9 | 0-0-0 | 10-5-5 | 0-0-0 | DNP | 21-7-3 | DNP |
| at Virginia Tech | 01/30/21 | 51-65 | L | 11-2-0 | DNP | 1-1-3 | 2-2-0 | DNP | 10-5-1 | DNP |
| at NC State | 02/03/21 | 64-57 | W | 8-2-6 | DNP | 8-5-1 | 0-1-0 | DNP | 18-5-1 | DNP |
| PITTSBURGH | 02/06/21 | 73-66 | W | 11-1-8 | DNP | 4-0-2 | DNP | DNP | 23-6-1 | DNP |
| at Georgia Tech | 02/10/21 | 57-49 | W | 14-3-6 | DNP | 7-5-2 | DNP | DNP | 8-10-5 | DNP |
| NORTH CAROLINA | 02/13/21 | 60-48 | W | 6-2-5 | 0-0-0 | 1-8-7 | DNP | DNP | 17-5-2 | DNP |
| | | | | | | | | | | |
| | | | | | | | | | | |
| | | | | 12 | 13 | 21 | 22 | 23 | 24 | 25 |
| Opponent | Date | Score | | COLEMAN,CH | MORSELL,CA | SHEDRICK,K | CAFFARO,FR | STATTMANN, | KATSTRA,AU | III,TREY M |
| vs Towson | 11/25/20 | 89-54 | W | COLEMAN,CH 0-1-0 | MORSELL,CA 5-4-2 | SHEDRICK,K 2-0-1 | CAFFARO,FR 0-1-0 | STATTMANN, 8-2-0 | KATSTRA,AU 0-0-0 | III,TREY M 21-3-0 |
| vs Towson vs San Francisco | 11/25/20 11/27/20 | 89-54 60-61 | | COLEMAN,CH 0-1-0 DNP | MORSELL,CA 5-4-2 4-1-0 | SHEDRICK,K 2-0-1 0-3-0 | CAFFARO,FR 0-1-0 DNP | STATTMANN, 8-2-0 2-1-0 | KATSTRA,AU 0-0-0 DNP | III,TREY M 21-3-0 4-1-0 |
| vs Towson vs San Francisco SAINT FRANCIS (PA) | 11/25/20 11/27/20 12/01/20 | 89-54 60-61 76-51 | W | COLEMAN,CH 0-1-0 DNP 0-0-0 | MORSELL,CA 5-4-2 4-1-0 7-0-2 | SHEDRICK,K 2-0-1 0-3-0 12-8-0 | CAFFARO,FR 0-1-0 DNP 0-0-0 | STATTMANN, 8-2-0 2-1-0 4-4-2 | KATSTRA,AU 0-0-0 DNP 0-1-0 | III,TREY M 21-3-0 4-1-0 10-4-1 |
| vs Towson vs San Francisco SAINT FRANCIS (PA) KENT ST. | 11/25/20 11/27/20 12/01/20 12/04/20 | 89-54 60-61 76-51 71-64 | W | COLEMAN,CH 0-1-0 DNP 0-0-0 DNP | MORSELL,CA 5-4-2 4-1-0 7-0-2 4-0-1 | SHEDRICK,K 2-0-1 0-3-0 12-8-0 0-0-0 | CAFFARO,FR 0-1-0 DNP 0-0-0 DNP | STATTMANN, 8-2-0 2-1-0 4-4-2 DNP | KATSTRA,AU 0-0-0 DNP 0-1-0 DNP | III,TREY M 21-3-0 4-1-0 10-4-1 8-4-2 |
| vs Towson vs San Francisco SAINT FRANCIS (PA) KENT ST. WILLIAM & MARY | 11/25/20 11/27/20 12/01/20 12/04/20 12/22/20 | 89-54 60-61 76-51 71-64 76-40 | W L W | COLEMAN,CH 0-1-0 DNP 0-0-0 DNP 0-0-0 | MORSELL,CA 5-4-2 4-1-0 7-0-2 4-0-1 6-2-0 | SHEDRICK,K 2-0-1 0-3-0 12-8-0 0-0-0 10-7-0 | CAFFARO,FR 0-1-0 DNP 0-0-0 DNP 2-2-0 | STATTMANN, 8-2-0 2-1-0 4-4-2 DNP DNP | KATSTRA,AU 0-0-0 DNP 0-1-0 DNP 3-0-0 | III,TREY M 21-3-0 4-1-0 10-4-1 8-4-2 15-4-3 |
| vs Towson vs San Francisco SAINT FRANCIS (PA) KENT ST. WILLIAM & MARY vs Gonzaga | 11/25/20 11/27/20 12/01/20 12/04/20 12/22/20 12/26/20 | 89-54 60-61 76-51 71-64 76-40 75-98 | W L W W | COLEMAN,CH 0-1-0 DNP 0-0-0 DNP 0-0-0 DNP | MORSELL,CA 5-4-2 4-1-0 7-0-2 4-0-1 6-2-0 8-1-0 | SHEDRICK,K 2-0-1 0-3-0 12-8-0 0-0-0 10-7-0 0-4-2 | CAFFARO,FR 0-1-0 DNP 0-0-0 DNP 2-2-0 0-0-1 | STATTMANN, 8-2-0 2-1-0 4-4-2 DNP DNP DNP DNP | KATSTRA,AU 0-0-0 DNP 0-1-0 DNP 3-0-0 DNP | III,TREY M 21-3-0 4-1-0 10-4-1 8-4-2 15-4-3 15-3-2 |
| vs Towson vs San Francisco SAINT FRANCIS (PA) KENT ST. WILLIAM & MARY vs Gonzaga at Notre Dame | 11/25/20 11/27/20 12/01/20 12/04/20 12/22/20 12/26/20 12/30/20 | 89-54 60-61 76-51 71-64 76-40 | W L W W | COLEMAN,CH 0-1-0 DNP 0-0-0 DNP 0-0-0 DNP DNP | MORSELL,CA 5-4-2 4-1-0 7-0-2 4-0-1 6-2-0 8-1-0 6-2-1 | SHEDRICK,K 2-0-1 0-3-0 12-8-0 0-0-0 10-7-0 0-4-2 2-1-0 | CAFFARO,FR 0-1-0 DNP 0-0-0 DNP 2-2-0 0-0-1 DNP | STATTMANN, 8-2-0 2-1-0 4-4-2 DNP DNP DNP DNP DNP DNP DNP | KATSTRA,AU 0-0-0 DNP 0-1-0 DNP 3-0-0 DNP DNP | III,TREY M 21-3-0 4-1-0 10-4-1 8-4-2 15-4-3 15-3-2 5-4-1 |
| vs Towson vs San Francisco SAINT FRANCIS (PA) KENT ST. WILLIAM & MARY vs Gonzaga at Notre Dame WAKE FOREST | 11/25/20 11/27/20 12/01/20 12/04/20 12/22/20 12/26/20 12/30/20 01/06/21 | 89-54 60-61 76-51 71-64 76-40 75-98 66-57 70-61 | W L W W W | COLEMAN,CH 0-1-0 DNP 0-0-0 DNP 0-0-0 DNP DNP DNP | MORSELL,CA 5-4-2 4-1-0 7-0-2 4-0-1 6-2-0 8-1-0 6-2-1 DNP | SHEDRICK,K 2-0-1 0-3-0 12-8-0 0-0-0 10-7-0 0-4-2 2-1-0 2-0-0 | CAFFARO,FR 0-1-0 DNP 0-0-0 DNP 2-2-0 0-0-1 DNP DNP | STATTMANN, 8-2-0 2-1-0 4-4-2 DNP | KATSTRA,AU 0-0-0 DNP 0-1-0 DNP 3-0-0 DNP DNP DNP | III,TREY M 21-3-0 4-1-0 10-4-1 8-4-2 15-4-3 15-3-2 5-4-1 13-1-2 |
| vs Towson vs San Francisco SAINT FRANCIS (PA) KENT ST. WILLIAM & MARY vs Gonzaga at Notre Dame WAKE FOREST at Boston College | 11/25/20 11/27/20 12/01/20 12/04/20 12/22/20 12/26/20 12/30/20 01/06/21 01/09/21 | 89-54 60-61 76-51 71-64 76-40 75-98 66-57 70-61 61-49 | W L W W L W | COLEMAN,CH 0-1-0 DNP 0-0-0 DNP 0-0-0 DNP DNP DNP DNP DNP | MORSELL,CA 5-4-2 4-1-0 7-0-2 4-0-1 6-2-0 8-1-0 6-2-1 DNP DNP | SHEDRICK,K 2-0-1 0-3-0 12-8-0 0-0-0 10-7-0 0-4-2 2-1-0 2-0-0 DNP | CAFFARO,FR 0-1-0 DNP 0-0-0 DNP 2-2-0 0-0-1 DNP DNP 0-0-0 | STATTMANN, 8-2-0 2-1-0 4-4-2 DNP | KATSTRA,AU 0-0-0 DNP 0-1-0 DNP 3-0-0 DNP | III,TREY M 21-3-0 4-1-0 10-4-1 8-4-2 15-4-3 15-3-2 5-4-1 13-1-2 8-4-0 |
| vs Towson vs San Francisco SAINT FRANCIS (PA) KENT ST. WILLIAM & MARY vs Gonzaga at Notre Dame WAKE FOREST | 11/25/20 11/27/20 12/01/20 12/04/20 12/22/20 12/26/20 12/30/20 01/06/21 01/09/21 01/13/21 | 89-54 60-61 76-51 71-64 76-40 75-98 66-57 70-61 61-49 80-68 | W W W U L W | COLEMAN,CH 0-1-0 DNP 0-0-0 DNP 0-0-0 DNP DNP DNP DNP DNP DNP DNP | MORSELL,CA 5-4-2 4-1-0 7-0-2 4-0-1 6-2-0 8-1-0 6-2-1 DNP DNP 15-4-0 | SHEDRICK,K 2-0-1 0-3-0 12-8-0 0-0-0 10-7-0 0-4-2 2-1-0 2-0-0 DNP DNP | CAFFARO,FR 0-1-0 DNP 0-0-0 DNP 2-2-0 0-0-1 DNP DNP 0-0-0 3-1-1 | STATTMANN, 8-2-0 2-1-0 4-4-2 DNP | KATSTRA,AU 0-0-0 DNP 0.1-0 DNP 3-0-0 DNP | III,TREY M 21-3-0 4-1-0 10-4-1 8-4-2 15-3-3 15-3-2 5-4-1 13-1-2 8-4-0 10-0-4 |
| vs Towson vs San Francisco SAINT FRANCIS (PA) KENT ST. WILLIAM & MARY vs Gonzaga at Notre Dame WAKE FOREST at Boston College NOTRE DAME at Clemson | 11/25/20 11/27/20 12/01/20 12/04/20 12/22/20 12/26/20 12/30/20 01/06/21 01/09/21 01/13/21 01/16/21 | 89-54 60-61 76-51 71-64 76-40 75-98 66-57 70-61 61-49 80-68 85-50 | W W W L W W | COLEMAN,CH 0-1-0 DNP 0-0-0 DNP 0-0-0 DNP DNP DNP DNP DNP 0-0-0 | MORSELL,CA 5-4-2 4-1-0 7-0-2 4-0-1 6-2-0 8-1-0 6-2-1 DNP DNP 15-4-0 5-1-0 | SHEDRICK,K 2-0-1 0-3-0 12-8-0 0-0-0 10-7-0 0-4-2 2-1-0 2-0-0 DNP DNP DNP DNP | CAFFARO,FR 0-1-0 DNP 0-0-0 DNP 2-2-0 0-0-1 DNP DNP 0-0-0 3-1-1 2-2-0 | STATTMANN, 8-2-0 2-1-0 4-4-2 DNP | KATSTRA,AU 0-0-0 DNP 0.1-0 DNP 3-0-0 DNP DNP DNP DNP DNP DNP DNP DNP DNP ONP DNP ONP ONP ONP ONP ONP ONP | III,TREY M 21-3-0 4-1-0 10-4-1 8-4-2 15-4-3 15-3-2 5-4-1 13-1-2 8-4-0 10-0-4 13-3-1 |
| vs Towson vs San Francisco SAINT FRANCIS (PA) KENT ST. WILLIAM & MARY vs Gonzaga at Notre Dame WAKE FOREST at Boston College NOTRE DAME | 11/25/20 11/27/20 12/01/20 12/04/20 12/22/20 12/26/20 12/30/20 01/06/21 01/09/21 01/13/21 | 89-54 60-61 76-51 71-64 76-40 75-98 66-57 70-61 61-49 80-68 | W W W U W W W W | COLEMAN,CH 0-1-0 DNP 0-0-0 DNP 0-0-0 DNP DNP DNP DNP DNP DNP DNP | MORSELL,CA 5-4-2 4-1-0 7-0-2 4-0-1 6-2-0 8-1-0 6-2-1 DNP DNP 15-4-0 | SHEDRICK,K 2-0-1 0-3-0 12-8-0 0-0-0 10-7-0 0-4-2 2-1-0 2-0-0 DNP DNP | CAFFARO,FR 0-1-0 DNP 0-0-0 DNP 2-2-0 0-0-1 DNP DNP 0-0-0 3-1-1 | STATTMANN, 8-2-0 2-1-0 4-4-2 DNP | KATSTRA,AU 0-0-0 DNP 0.1-0 DNP 3-0-0 DNP DNP DNP DNP DNP DNP DNP ONP ONP DNP | III,TREY M 21-3-0 4-1-0 10-4-1 8-4-2 15-3-3 15-3-2 5-4-1 13-1-2 8-4-0 10-0-4 |
| vs Towson vs San Francisco SAINT FRANCIS (PA) KENT ST. WILLIAM & MARY vs Gonzaga at Notre Dame WAKE FOREST at Boston College NOTRE DAME at Clemson | 11/25/20 11/27/20 12/01/20 12/04/20 12/22/20 12/26/20 12/30/20 01/06/21 01/09/21 01/13/21 01/13/21 01/16/21 01/23/21 | 89-54 60-61 76-51 71-64 76-40 75-98 66-57 70-61 61-49 80-68 85-50 64-62 81-58 | W L W W U U W W W W W W W | COLEMAN,CH 0-1-0 DNP 0-0-0 DNP 0-0-0 DNP DNP DNP 0-0-0 DNP 0-0-0 DNP 0-0-0 DNP 0-0-0 | MORSELL,CA 5-4-2 4-1-0 7-0-2 4-0-1 6-2-0 8-1-0 6-2-1 DNP DNP 5-4-2 4-0-1 6-2-1 0 6-2-1 0 | SHEDRICK,K 2-0-1 0-3-0 12-8-0 0-0-0 10-7-0 2-1-0 2-0-0 DNP | CAFFARO,FR 0-1-0 DNP 0-0-0 DNP 2-2-0 0-0-1 DNP 0DNP 0-0-0 3-1-1 2-2-0 4-3-0 2-2-0 | STATTMANN, 8-2-0 2-1-0 4-4-2 DNP | KATSTRA,AU 0-0-0 DNP 0-1-0 DNP 0 DNP | III,TREY M 21-3-0 4-1-0 10-4-1 8-4-2 15-4-3 15-3-2 5-4-1 13-1-2 8-4-0 10-0-4 13-3-1 3-1-0 16-7-2 |
| vs Towson vs San Francisco SAINT FRANCIS (PA) KENT ST. WILLIAM & MARY vs Gonzaga at Notre Dame WAKE FOREST at Boston College NOTRE DAME at Clemson GEORGIA TECH SYRACUSE at Virginia Tech | 11/25/20 11/27/20 12/01/20 12/04/20 12/22/20 12/26/20 12/30/20 01/06/21 01/09/21 01/13/21 01/16/21 01/23/21 01/25/21 01/30/21 | 89-54 60-61 76-51 71-64 75-98 66-57 70-61 61-49 80-68 85-50 64-62 | W L W W L W W W W W W W | COLEMAN,CH 0-1-0 DNP 0-0-0 DNP 0-0-0 DNP DNP DNP DNP 0-0-0 DNP 0-0-0 DNP DNP DNP 0-0-0 DNP | MORSELL,CA 5-4-2 4-1-0 7-0-2 4-0-1 6-2-0 8-1-0 6-2-1 DNP DNP DNP 15-4-0 5-1-0 9-4-1 7-2-0 4-1-2 | SHEDRICK,K 2-0-1 0-3-0 12-8-0 0-0-0 10-7-0 0-4-2 2-1-0 2-0-0 DNP | CAFFARO,FR 0-1-0 DNP 0-0-0 DNP 2-2-0 0-0-1 DNP 0-0-0 3-1-1 2-2-0 4-3-0 2-2-0 0-2-0 | STATTMANN, 8-2-0 2-1-0 4-4-2 DNP | KATSTRA,AU 0-0-0 DNP 0-1-0 DNP 3-0-0 DNP | III,TREY M 21-3-0 4-1-0 10-4-1 8-4-2 15-4-3 15-3-2 5-4-1 13-1-2 8-4-0 10-0-4 13-3-1 3-1-0 16-7-2 10-6-1 |
| vs Towson vs San Francisco SAINT FRANCIS (PA) KENT ST. WILLIAM & MARY vs Gonzaga at Notre Dame WAKE FOREST at Boston College NOTRE DAME at Clemson GEORGIA TECH SYRACUSE | 11/25/20 11/27/20 12/01/20 12/04/20 12/22/20 12/26/20 12/30/20 01/06/21 01/09/21 01/13/21 01/13/21 01/16/21 01/23/21 | 89-54 60-61 76-51 71-64 76-40 75-98 66-57 70-61 61-49 80-68 85-50 64-62 81-58 | W L W W U W W W W W W W W W W | COLEMAN,CH 0-1-0 DNP 0-0-0 DNP 0-0-0 DNP DNP DNP 0-0-0 DNP 0-0-0 DNP 0-0-0 DNP 0-0-0 | MORSELL,CA 5-4-2 4-1-0 7-0-2 4-0-1 6-2-0 8-1-0 6-2-1 DNP 15-4-0 5-1-0 9-4-1 7-2-0 4-1-2 0-0-1 | SHEDRICK,K 2-0-1 0-3-0 12-8-0 0-0-0 10-7-0 0-4-2 2-1-0 2-0-0 DNP | CAFFARO,FR 0-1-0 DNP 0-0-0 DNP 2-2-0 0-0-1 DNP 0-0-0 3-1-1 2-2-0 4-3-0 2-2-0 0-2-0 0-2-0 0-0-0 | STATTMANN, 8-2-0 2-1-0 4-4-2 DNP DNP | KATSTRA,AU 0-0-0 DNP 0-1-0 DNP 3-0-0 DNP | III,TREY M 21-3-0 4-1-0 10-4-1 8-4-2 15-3-2 5-4-1 13-1-2 8-4-0 10-0-4 13-3-1 3-10 16-7-2 10-6-1 18-5-0 |
| vs Towson vs San Francisco SAINT FRANCIS (PA) KENT ST. WILLIAM & MARY vs Gonzaga at Notre Dame WAKE FOREST at Boston College NOTRE DAME at Clemson GEORGIA TECH SYRACUSE at Virginia Tech | 11/25/20 11/27/20 12/01/20 12/04/20 12/22/20 12/26/20 12/30/20 01/06/21 01/09/21 01/13/21 01/16/21 01/23/21 01/25/21 01/30/21 | 89-54 60-61 76-51 71-64 76-40 75-98 66-57 70-61 61-49 80-68 85-50 64-62 81-58 51-65 | W L W W W W W W W W W W L | COLEMAN,CH 0-1-0 DNP 0-0-0 DNP 0-0-0 DNP DNP DNP DNP 0-0-0 DNP 0-0-0 DNP DNP DNP 0-0-0 DNP | MORSELL,CA 5-4-2 4-1-0 7-0-2 4-0-1 6-2-0 8-1-0 6-2-1 DNP DNP 15-4-0 5-1-0 9-4-1 7-2-0 4-1-2 0-0-1 0-0-0 | SHEDRICK,K 2-0-1 0-3-0 12-8-0 0-0-0 10-7-0 0-4-2 2-1-0 2-0-0 DNP | CAFFARO,FR 0-1-0 DNP 0-0-0 DNP 2-2-0 0-0-1 DNP 0-0-0 3-1-1 2-2-0 4-3-0 2-2-0 0-2-0 0-2-0 0-0 | STATTMANN, 8-2-0 2-1-0 4-4-2 DNP | KATSTRA,AU 0-0-0 DNP 0-1-0 DNP 3-0-0 DNP DNP | III,TREY M 21-3-0 4-1-0 10-4-1 8-4-2 15-4-3 15-3-2 5-4-1 13-1-2 8-4-0 10-0-4 13-3-1 3-1-0 16-7-2 10-6-1 |
| vs Towson vs San Francisco SAINT FRANCIS (PA) KENT ST. WILLIAM & MARY vs Gonzaga at Notre Dame WAKE FOREST at Boston College NOTRE DAME at Clemson GEORGIA TECH SYRACUSE at Virginia Tech at NC State | 11/25/20 11/27/20 12/01/20 12/04/20 12/22/20 12/26/20 12/30/20 01/06/21 01/09/21 01/13/21 01/16/21 01/23/21 01/25/21 01/25/21 01/30/21 02/03/21 02/06/21 02/10/21 | 89-54 60-61 76-51 71-64 76-40 75-98 66-57 70-61 61-49 80-68 85-50 64-62 81-58 51-65 64-57 | W U W W U W W W W W W W U U U U | COLEMAN,CH 0-1-0 DNP 0-0-0 DNP 0-0-0 DNP DNP 0-0-0 DNP DNP DNP DNP DNP DNP DNP DNP | MORSELL,CA 5-4-2 4-1-0 7-0-2 4-0-1 6-2-0 8-1-0 6-2-1 DNP DNP 5-1-0 9-4-1 7-2-0 4-1-2 0-0-1 0-0-0 0-0-0 | SHEDRICK,K 2-0-1 0-3-0 12-8-0 0-0-0 10-7-0 0-4-2 2-1-0 2-0-0 DNP | CAFFARO,FR 0-1-0 DNP 0-0-0 DNP 2-2-0 0-0-1 DNP 0-0-0 3-1-1 2-2-0 4-3-0 2-2-0 0-2-0 0-2-0 0-0-0 0-0-0 0-0-0 0-0-0 0-0-0 0-0-0 0-0-0 0-0-0 0-0-0 0-0-0 0-0-0 0-0-0 0-0-0 0-0 0-0-0 0-0 0-0-0 0- | STATTMANN, 8-2-0 2-1-0 4-4-2 DNP DNP | KATSTRA,AU 0-0-0 DNP 0.1-0 DNP 3-0-0 DNP DNP | III,TREY M 21-3-0 4-1-0 10-4-1 8-4-2 15-4-3 15-3-2 5-4-1 13-1-2 8-4-0 10-0-4 13-3-1 3-1-0 16-7-2 10-6-1 18-5-0 8-4-0 18-5-1 |
| vs Towson vs San Francisco SAINT FRANCIS (PA) KENT ST. WILLIAM & MARY vs Gonzaga at Notre Dame WAKE FOREST at Boston College NOTRE DAME at Boston College NOTRE DAME at Clemson GEORGIA TECH SYRACUSE at Virginia Tech at NC State PITTSBURGH | 11/25/20 11/27/20 12/01/20 12/04/20 12/22/20 12/26/20 12/30/20 01/06/21 01/09/21 01/13/21 01/16/21 01/23/21 01/25/21 01/25/21 01/30/21 02/03/21 02/06/21 | 89-54 60-61 76-51 71-64 76-40 75-98 66-57 70-61 61-49 80-68 85-50 64-62 81-58 51-65 64-57 73-66 | W L W W W W W W W W W U U U U U W | COLEMAN,CH 0-1-0 DNP 0-0-0 DNP 0-0-0 DNP DNP DNP 0-0-0 DNP 0-0-0 DNP DNP DNP DNP DNP DNP DNP DNP DNP | MORSELL,CA 5-4-2 4-1-0 7-0-2 4-0-1 6-2-0 8-1-0 6-2-1 DNP DNP 15-4-0 5-1-0 9-4-1 7-2-0 4-1-2 0-0-1 0-0-0 | SHEDRICK,K 2-0-1 0-3-0 12-8-0 0-0-0 10-7-0 0-4-2 2-1-0 2-0-0 DNP DNP | CAFFARO,FR 0-1-0 DNP 0-0-0 DNP 2-2-0 0-0-1 DNP 0-0-0 3-1-1 2-2-0 4-3-0 2-2-0 0-2-0 0-2-0 0-0 | STATTMANN, 8-2-0 2-1-0 4-4-2 DNP DNP | KATSTRA,AU 0-0-0 DNP 0-1-0 DNP 3-0-0 DNP DNP | III,TREY M 21-3-0 4-1-0 10-4-1 8-4-2 15-3-2 5-4-1 13-1-2 8-4-0 10-0-4 13-3-1 3-10 16-7-2 10-6-1 18-5-0 8-4-0 |



2020-21 Virginia Basketball Virginia Points-Rebounds-Assists (as of Feb 13, 2021) All games

| | | | | 30 | 33 | 53 |
|--------------------|----------|-------|---|-----------|------------|------------|
| Opponent | Date | Score | | HUFF, JAY | MCCORKLE,C | WOLDETENSA |
| vs Towson | 11/25/20 | 89-54 | W | 14-4-0 | 0-1-2 | 5-2-1 |
| vs San Francisco | 11/27/20 | 60-61 | L | 4-7-1 | DNP | 5-0-1 |
| SAINT FRANCIS (PA) | 12/01/20 | 76-51 | W | 13-5-0 | 2-2-0 | 8-3-4 |
| KENT ST. | 12/04/20 | 71-64 | W | 18-11-1 | DNP | 5-1-2 |
| WILLIAM & MARY | 12/22/20 | 76-40 | W | 9-4-1 | 0-0-1 | 5-2-0 |
| vs Gonzaga | 12/26/20 | 75-98 | L | 9-6-0 | DNP | 6-0-0 |
| at Notre Dame | 12/30/20 | 66-57 | W | 15-5-1 | DNP | 0-1-1 |
| WAKE FOREST | 01/06/21 | 70-61 | W | 11-3-0 | DNP | 0-2-0 |
| at Boston College | 01/09/21 | 61-49 | W | 18-8-0 | 0-0-0 | 0-0-0 |
| NOTRE DAME | 01/13/21 | 80-68 | W | 18-5-1 | DNP | DNP |
| at Clemson | 01/16/21 | 85-50 | W | 12-7-5 | 3-1-1 | 14-5-1 |
| GEORGIA TECH | 01/23/21 | 64-62 | W | 18-5-2 | DNP | 0-0-0 |
| SYRACUSE | 01/25/21 | 81-58 | W | 21-12-2 | 0-0-0 | 0-1-2 |
| at Virginia Tech | 01/30/21 | 51-65 | L | 13-4-1 | DNP | 0-0-1 |
| at NC State | 02/03/21 | 64-57 | W | 12-6-3 | DNP | 0-0-0 |
| PITTSBURGH | 02/06/21 | 73-66 | W | 13-8-0 | DNP | 14-2-2 |
| at Georgia Tech | 02/10/21 | 57-49 | W | 6-9-1 | DNP | 4-1-1 |
| NORTH CAROLINA | 02/13/21 | 60-48 | W | 18-12-0 | 0-0-0 | 3-2-1 |
| | | | | | | |





2020-21 Virginia Basketball Virginia Game-by-Game Highs (as of Feb 13, 2021) All games



| Opponent | Date | Score | Points | Rebounds | Assists | Steals | Blocked shots |
|--------------------|----------|-------|-----------------------------------|-------------------|--|--|--|
| vs Towson | 11/25/20 | 89-54 | 21-Trey Murphy III | 8-Sam Hauser | 3-Justin McKoy Kihei Clark Sam Hauser | 2-Reece Beekman Casey Morsell | 3-Jay Huff |
| vs San Francisco | 11/27/20 | 60-61 | 11-Justin McKoy Reece Beekman | 7-Jay Huff | 2-Kihei Clark | 1-Kihei Clark Trey Murphy III Kody Stattmann | 2-Jay Huff |
| SAINT FRANCIS (PA) | 12/01/20 | 76-51 | 13-Jay Huff | 8-Kadin Shedrick | 4-Tomas Woldetensa Reece Beekman | 3-Reece Beekman | 3-Jay Huff |
| KENT ST. | 12/04/20 | 71-64 | 18-Sam Hauser Jay Huff | 11-Jay Huff | 4-Sam Hauser | 2-Tomas Woldetensa Trey Murphy III Reece Beekman | 2-Jay Huff |
| WILLIAM & MARY | 12/22/20 | 76-40 | 15-Trey Murphy III | 7-Kadin Shedrick | 4-Reece Beekman Kihei Clark | 2-Kihei Clark | 3-Jay Huff |
| vs Gonzaga | 12/26/20 | 75-98 | 19-Kihei Clark | 6-Jay Huff | 4-Kihei Clark Reece Beekman | 1-Tomas Woldetensa Trey Murphy III Sam Hauser Kadin Shedrick | 3-Jay Huff |
| at Notre Dame | 12/30/20 | 66-57 | 19-Kihei Clark | 10-Sam Hauser | 5-Kihei Clark | 2-Casey Morsell | 1-Casey Morsell Jay Huff Trey Murphy III |
| WAKE FOREST | 01/06/21 | 70-61 | 16-Sam Hauser | 11-Sam Hauser | 3-Sam Hauser Kihei Clark Reece Beekman | 5-Reece Beekman | 1-Jay Huff |
| at Boston College | 01/09/21 | | 18-Jay Huff | 10-Sam Hauser | 3-Kihei Clark Reece Beekman | 2-Sam Hauser | 5-Jay Huff |
| NOTRE DAME | 01/13/21 | 80-68 | 18-Jay Huff | 9-Sam Hauser | 6-Kihei Clark | 3-Reece Beekman | 2-Jay Huff |
| at Clemson | 01/16/21 | 85-50 | 14-Tomas Woldetensa Sam Hauser | | 6-Reece Beekman | 2-Reece Beekman Tomas Woldetensae | 1-Sam Hauser |
| GEORGIA TECH | 01/23/21 | 64-62 | 22-Sam Hauser | 6-Sam Hauser | 8-Kihei Clark | 1-Reece Beekman Sam Hauser | 5-Jay Huff |
| SYRACUSE | 01/25/21 | 81-58 | 21-Jay Huff Sam Hauser | 12-Jay Huff | 9-Kihei Clark | 2-Reece Beekman Kihei Clark | 2-Jay Huff Trey Murphy III |
| at Virginia Tech | 01/30/21 | 51-65 | 13-Jay Huff | 6-Trey Murphy III | 3-Reece Beekman | 1-Trey Murphy III Jay Huff Casey Morsell Kihei Clark Tomas Woldetensae Sam Hauser | 1-Jay Huff |
| at NC State | 02/03/21 | 64-57 | 18-Sam Hauser Trey Murphy III | 6-Jay Huff | 6-Kihei Clark | 2-Kihei Clark Jay Huff | 2-Reece Beekman |
| PITTSBURGH | 02/06/21 | | 23-Sam Hauser | 8-Jay Huff | 8-Kihei Clark | 2-Reece Beekman Trey Murphy III | 2-Jay Huff |
| at Georgia Tech | 02/10/21 | 57-49 | 18-Trey Murphy III | 10-Sam Hauser | 6-Kihei Clark | 1-Sam Hauser Jay Huff | 4-Jay Huff |
| NORTH CAROLINA | 02/13/21 | 60-48 | 18-Jay Huff | 12-Jay Huff | 7-Reece Beekman | 2-Trey Murphy III | 4-Jay Huff |

Individual Career History





| | | | | | J | abri Abdu | | | | | | | | | | | | |
|--------------------------|-------------------------|-------------------------------|------|-----------------|----------------|-----------------|----------------|-----------|------------|------------|------------|-----------|---------|-----------|-----------|-----------|----------|---------------------|
| | | Tota | ı | 3-Point | | F-Throw | s | | Rebou | unds | | | | | | | | Scoring |
| Season | | n/avg fg-fga | | fg-fga | pct | ft-fta | pct | off | def | tot | avg | pf | fo | ast | to | blk | stl | pts avg |
| 2020-21 TOTAL | | 5/5.0 2-9 5/5.0 2-9 | | 1-6 1-6 | .167 .167 | | 1.000 1.000 | 0 0 | 2 2 | 2 2 | 0.3 0.3 | 7 7 | 0 0 | 2 2 | 0 0 | 1 1 | 1 1 | 7 1.0 7 1.0 |
| | | | | | | Reece Bee | ekmar | 1 | | | | | | | | | | |
| | | Tota | ı I | 3-Point | 1 | F-Throw: | s | | Rebou | inds | 1 | | | | | | 1 | Scoring |
| Season | gp-gs mi | n/avg fg-fga | | fg-fga | pct | ft-fta | pct | off | def | tot | avg | pf | fo | ast | to | blk | stl | pts avg |
| 2020-21 | | 28.8 33-80 | | 8-26 | .308 | 23-31 | .742 | 3 | 55 | 58 | 3.2 | 25 | 0 | 52 | 23 | 7 | 25 | 97 5.4 |
| TOTAL | 18-14 518 | 28.8 33-80 | .413 | 8-26 | .308 | 23-31 | .742 | 3 | 55 | 58 | 3.2 | 25 | 0 | 52 | 23 | 7 | 25 | 97 5.4 |
| | | | | | ł | rancisco | Caffar | 0 | | | | | | | | | | |
| | | Tota | | 3-Point | | F-Throw: | s | | Rebou | unds | | | | | | | | Scoring |
| Season | | n/avg fg-fga | | fg-fga | pct | ft-fta | pct | off | def | tot | avg | pf | fo | ast | to | blk | stl | pts avg |
| 2019-20 2020-21 | | 2/7.6 9-17 3/6.4 4-7 | | 0-0 0-0 | .000. .000. | 10-15 6-8 | .667 .750 | 10 8 | 14 8 | 24 16 | 1.2 1.2 | 24 14 | 0 0 | 0 2 | 9 6 | 5 0 | 2 0 | 28 1.4 14 1.1 |
| TOTAL | | 5/7.1 13-24 | .542 | 0-0 | .000 | 16-23 | .696 | 18 | 22 | 40 | 1.2 | 38 | 0 | 2 | 15 | 5 | 2 | 42 1.3 |
| | | | | | | Kihei C | lark | | | | | | | | | | | |
| | | Tota | ı I | 3-Point | I | F-Throw | s | | Rebou | inds | 1 | | | | | | 1 | Scoring |
| Season | gp-gs mi | n/avg fg-fga | | fg-fga | pct | ft-fta | pct | off | def | tot | avg | pf | fo | ast | to | blk | stl | pts avg |
| 2018-19 | 38-20 1018 | | | 29-85 | .341 | 33-40 | .825 | 16 | 73 | 89 | 2.3 | 52 | 0 | 97 | 39 | 0 | 28 | 172 4.5 |
| 2019-20 2020-21 | 30-30 1114 18-16 608 | /37.1 105-280 /33.8 64-148 | | 36-96 14-47 | .375 .298 | 78-89 34-46 | .876 .739 | 11 4 | 114 28 | 125 32 | 4.2 1.8 | 54 21 | 0 0 | 176 83 | 105 39 | 3 0 | 37 11 | 324 10.8 176 9.8 |
| TOTAL | 86-66 2740 | | .383 | 79-228 | .346 | 145-175 | .829 | 31 | 215 | 246 | 2.9 | 127 | 0 | 356 | 183 | 3 | 76 | 672 7.8 |
| | | | | | | Chase Co | leman | | | | | | | | | | | |
| | | Tota | | 3-Point | | F-Throw: | s | | Rebou | unds | | | | | | | | Scoring |
| Season | gp-gs mi | n/avg fg-fga | | fg-fga | pct | ft-fta | pct | off | def | tot | avg | pf | fo | ast | to | blk | stl | pts avg |
| 2019-20 2020-21 | | 7/5.1 5-18 6/1.5 0-0 | | 2-8 0-0 | .250 .000 | 0-0 0-0 | .000. .000 | 0 0 | 8 1 | 8 1 | 0.5 0.3 | 9 0 | 0 0 | 4 | 7 | 0 | 5 0 | 12 0.7 0 0.0 |
| TOTAL | | 6/1.5 0-0 3/4.4 5-18 | | 2-8 | .000 | 0-0 | .000 | 0 | 9 | 1 9 | 0.3 | 9 | 0 | 0 4 | 0 7 | 0 0 | 5 | 0 0.0 12 0.6 |
| | | | | | | Sam Ha | user | | | | | | | | | | | |
| | | Tota | ı I | 3-Point | | F-Throw: | s | | Rebou | unds | | | | | | | | Scoring |
| Season | gp-gs mi | n/avg fg-fga | | fg-fga | pct | ft-fta | pct | off | def | tot | avg | pf | fo | ast | to | blk | stl | pts avg |
| 2020-21 | | 34.4 102-200 | | 43-98 | .439 | 24-29 | .828 | 20 | 107 | 127 | 7.1 | 22 | 0 | 34 | 21 | 5 | 10 | 271 15.1 |
| TOTAL | 18-18 620 | /34.4 102-200 | .510 | 43-98 | .439 | 24-29 | .828 | 20 | 107 | 127 | 7.1 | 22 | 0 | 34 | 21 | 5 | 10 | 271 15.1 |
| | | | | | | Jay Hi | uff | | | | | | | | | | | |
| | | Tota | | 3-Point | | F-Throw: | s | | Rebou | | | | | | | | | Scoring |
| <u>Season</u> 2017-18 | | n/avg fg-fga | | fg-fga | pct | ft-fta 5-8 | pct .625 | off | def | tot 23 | avg | pf 14 | fo 1 | ast | to | blk 14 | stl 1 | pts avg |
| 2017-18 2018-19 | | 5/8.8 17-25 3/9.4 58-96 | | 2-7 14-31 | .286 .452 | 5-8 20-30 | .625 .667 | 6 19 | 17 54 | 23 73 | 1.9 2.1 | 14 50 | 0 | 4 8 | 4 17 | 14 25 | 8 | 41 3.4 150 4.4 |
| 2019-20 | 30-18 748 | 24.9 105-184 | .571 | 19-53 | .358 | 27-50 | .540 | 57 | 129 | 186 | 6.2 | 72 | 2 | 24 | 32 | 61 | 11 | 256 8.5 |
| 2020-21 TOTAL | 18-18 466 94-36 1638 | /25.9 95-152 /17.4 275-457 | | 26-55 61-146 | .473 .418 | 26-33 78-121 | .788 .645 | 21 103 | 100 300 | 121 403 | 6.7 4.3 | 46 182 | 1 4 | 19 55 | 22 75 | 44 144 | 9 29 | 242 13.4 689 7.3 |
| | | | | | | | | | | | | | | | | | | |



4C (

| - | - | | | | Ind | lividu | ual Ca | reer | - Hi | stor | у | | | | | | | | 114 |
|---|---|---|---|---|---|---|---|--|------------------------------|--|---------------------------------------|--|--------------------------|-----------------------------|------------------------------|-----------------------------|------------------------------|------------------------------|--|
| | | | | | | | Troy Mur | aby III | | | | | | | | | | | |
| Season 2020-21 TOTAL | <u>gp-gs</u> 18-13 18-13 | min/avg 518/28.8 518/28.8 | Total <u>fg-fga</u> 70-132 70-132 | pct .530 .530 | 3-Point fg-fga 39-80 39-80 | pct .488 .488 | F-Throws F-Throws ft-fta 28-31 28-31 | | off 10 10 | Rebou def 49 49 | unds tot 59 59 | avg 3.3 3.3 | pf 32 32 | fo 0 0 | ast 21 21 | to 13 13 | blk 7 7 | stl 12 12 | Scoring pts avg 207 11.5 207 11.5 |
| | | | | | | | Austin Ka | atstra | | | | | | | | | | | |
| Season 2017-18 2018-19 2019-20 2020-21 TOTAL | gp-gs 10-0 11-0 1-0 4-0 26-0 | min/avg 19/1.9 29/2.6 3/3.0 6/1.5 57/2.2 | Total <u>fg-fga</u> 4-7 4-10 0-2 1-4 9-23 | pct .571 .400 .000 .250 .391 | 3-Point fg-fga 1-4 2-8 0-0 1-3 4-15 | pct .250 .250 .000 .333 .267 | F-Throws ft-fta 1-2 0-0 0-0 0-0 1-2 | s <u>pct</u> .500 .000 .000 .000 .500 | off 0 1 0 1 2 | Rebou def 5 5 5 0 15 | unds tot 5 6 5 1 17 | avg 0.5 0.5 5.0 0.3 0.7 | pf 1 4 0 5 | fo 0 0 0 0 0 | ast 0 3 0 0 3 | to 1 1 0 0 2 | blk 0 1 0 0 1 | stl 1 0 0 0 1 | Scoring pts avg 10 1.0 10 0.9 0 0.0 3 0.8 23 0.9 |
| | | | | | | С | arson Mo | Corkle | 9 | | | | | | | | | | |
| Season 2020-21 TOTAL | <u>gp-gs</u> 7-0 7-0 | min/avg 21/3.0 21/3.0 | Total <u>fg-fga</u> 2-5 2-5 | pct .400 .400 | 3-Point <u>fg-fga</u> 1-4 1-4 | pct .250 .250 | F-Throws <u>ft-fta</u> 0-0 0-0 | s pct .000 .000 | off 1 1 | Rebou def 3 3 | unds tot 4 4 | avg 0.6 0.6 | pf 1 1 | fo 0 0 | ast 4 4 | to 0 0 | blk 0 0 | stl 1 1 | Scoring pts avg 5 0.7 5 0.7 |
| | | | | | | | Justin M | сКоу | | | | | | | | | | | |
| Season 2019-20 2020-21 TOTAL | <u>gp-gs</u> 14-0 13-4 27-4 | min/avg 103/7.4 131/10.1 234/8.7 | Total <u>fg-fga</u> 5-13 17-38 22-51 | pct .385 .447 .431 | 3-Point <u>fg-fga</u> 0-0 2-7 2-7 | pct .000 .286 .286 | F-Throws <u>ft-fta</u> 4-6 8-9 12-15 | s <u>pct</u> .667 .889 .800 | off 5 8 13 | Rebou def 10 29 39 | unds tot 15 37 52 | avg 1.1 2.8 1.9 | pf 11 14 25 | fo 0 0 0 | ast 1 8 9 | to 3 4 7 | blk 1 0 1 | stl 1 2 3 | Scoring pts avg 14 1.0 44 3.4 58 2.1 |
| | | | | | | | Casey Mo | orsell | | | | | | | | | | | |
| <u>Season</u> 2019-20 2020-21 TOTAL | <u>gp-gs</u> 30-13 16-3 46-16 | min/avg 654/21.8 254/15.9 908/19.7 | Total <u>fg-fga</u> 46-166 34-81 80-247 | pct .277 .420 .324 | 3-Point <u>fg-fga</u> 15-85 9-32 24-117 | pct .176 .281 .205 | F-Throws <u>ft-fta</u> 12-14 5-6 17-20 | s <u>pct</u> .857 .833 .850 | off 8 4 12 | Rebou def 43 19 62 | unds tot 51 23 74 | avg 1.7 1.4 1.6 | pf 49 16 65 | fo 0 0 0 | ast 22 10 32 | to 26 10 36 | blk 5 3 8 | stl 18 7 25 | Scoring pts avg 119 4.0 82 5.1 201 4.4 |
| | | | | | | | Jayden N | lixon | | | | | | | | | | | |
| Season 2018-19 2019-20 2020-21 TOTAL | gp-gs 14-0 5-0 2-0 21-0 | min/avg 43/3.1 18/3.6 4/2.0 65/3.1 | Total <u>fg-fga</u> 3-10 1-2 0-0 4-12 | pct .300 .500 .000 .333 | 3-Point <u>fg-fga</u> 0-3 0-1 0-0 0-4 | pct .000 .000 .000 .000 | F-Throws <u>ft-fta</u> 2-4 0-0 0-0 2-4 | s <u>pct</u> .500 .000 .000 .500 | off 3 1 0 4 | Rebou def 5 1 1 7 | unds tot 8 2 1 11 | avg 0.6 0.4 0.5 0.5 | pf 10 1 1 12 | fo 0 0 0 0 | ast 1 0 0 1 | to 4 2 0 6 | blk 2 0 0 2 | stl 2 0 0 2 | Scoring pts avg 8 0.6 2 0.4 0 0.0 10 0.5 |
| | | | | | | Ма | Ilachi Poi | indext | er | | | | | | | | | | |
| Season 2020-21 TOTAL | <u>gp-gs</u> 2-0 2-0 | min/avg 3/1.5 3/1.5 | Total <u>fg-fga</u> 0-2 0-2 | pct .000 .000 | 3-Point <u>fg-fga</u> 0-2 0-2 | pct .000 .000 | F-Throws <u>ft-fta</u> 0-0 0-0 | s pct .000 .000 | off 0 0 | Rebou def 0 0 | unds tot 0 0 | avg 0.0 0.0 | pf 0 0 | fo 0 0 | ast 0 0 | to 0 0 | blk 0 0 | stl 0 0 | Scoring <u>pts</u> avg 0 0.0 0 0.0 |
| | | 1 | | I | | | Kadin She | | | | | I | | | | | | ı | |
| Season 2020-21 TOTAL | <u>gp-gs</u> 10-0 10-0 | min/avg 83/8.3 83/8.3 | Total <u>fg-fga</u> 11-21 11-21 | pct .524 .524 | 3-Point <u>fg-fga</u> 0-1 0-1 | pct .000 .000 | F-Throws <u>ft-fta</u> 6-9 6-9 | s pct .667 .667 | off 12 12 | Rebou def 11 11 | unds tot 23 23 | avg 2.3 2.3 | pf 12 12 | fo 0 0 | ast 3 3 | to 6 6 | blk 4 4 | stl 2 2 | Scoring pts avg 28 2.8 28 2.8 |



Individual Career History



| | | | Total | otal 3-Poir | | | F-Throws | | Rebounds | | | | | | | | | Scori | ng | |
|---------|-------|----------|--------|-------------|--------|------|----------|------|----------|-----|-----|-----|----|----|-----|----|-----|-------|-----|-----|
| Season | gp-gs | min/avg | fg-fga | pct | fg-fga | pct | ft-fta | pct | off | def | tot | avg | pf | fo | ast | to | blk | stl | pts | avg |
| 2018-19 | 18-0 | 73/4.1 | 9-21 | .429 | 4-15 | .267 | 8-9 | .889 | 2 | 9 | 11 | 0.6 | 8 | 0 | 2 | 5 | 0 | 1 | 30 | 1.7 |
| 2019-20 | 24-10 | 514/21.4 | 33-98 | .337 | 14-52 | .269 | 6-9 | .667 | 10 | 48 | 58 | 2.4 | 24 | 0 | 16 | 21 | 10 | 9 | 86 | 3.6 |
| 2020-21 | 3-0 | 33/11.0 | 7-12 | .583 | 0-2 | .000 | 0-0 | .000 | 0 | 7 | 7 | 2.3 | 1 | 0 | 2 | 0 | 0 | 1 | 14 | 4.7 |
| TOTAL | 45-10 | 620/13.8 | 49-131 | .374 | 18-69 | .261 | 14-18 | .778 | 12 | 64 | 76 | 1.7 | 33 | 0 | 20 | 26 | 10 | 11 | 130 | 2.9 |

| | | | | | Tomas Woldetensae | | | | | | | | | | | | | | | |
|---------|-------|-----------|--------|------|-------------------|------|----------|-------|----------|-----|-----|-----|----|----|-----|----|-----|--------|-----|-----|
| | | | Total | | 3-Point | | F-Throws | | Rebounds | | | | | | | | | Scorii | ng | |
| Season | gp-gs | min/avg | fg-fga | pct | fg-fga | pct | ft-fta | pct | off | def | tot | avg | pf | fo | ast | to | blk | stl | pts | avg |
| 2019-20 | 29-22 | 785/27.1 | 65-187 | .348 | 52-144 | .361 | 8-9 | .889 | 5 | 58 | 63 | 2.2 | 52 | 0 | 33 | 30 | 8 | 23 | 190 | 6.6 |
| 2020-21 | 17-4 | 236/13.9 | 23-58 | .397 | 17-41 | .415 | 6-6 | 1.000 | 0 | 22 | 22 | 1.3 | 17 | 0 | 17 | 9 | 0 | 8 | 69 | 4.1 |
| TOTAL | 46-26 | 1021/22.2 | 88-245 | .359 | 69-185 | .373 | 14-15 | .933 | 5 | 80 | 85 | 1.8 | 69 | 0 | 50 | 39 | 8 | 31 | 259 | 5.6 |