

VIRGINIA

VIRGINIA ATHLETICS MEDIA RELATIONS 295 Massie Road, Room 154 Charlottesville, VA 22904

Men's Basketball Contact: Erich Bacher **0:** (434) 982-5530 **C:** (720) 318-5538

E-mail: bacher@virginia.edu **Web:** VirginiaSports.com

Twitter: @UVAMensHoops, @ErichJBacher

$24\ \text{NCAA TOURNAMENT APPEARANCES} \cdot 2019\ \text{NCAA CHAMPIONS} \cdot 3\ \text{NCAA FINAL FOURS} \cdot 11\ \text{ALL-AMERICANS} \cdot 27\ \text{ALL-ACC FIRST TEAM SELECTIONS}$

GAME INFORMATION

Date/Time: Tuesday, Jan. 10, 2023 / 5 p.m. ET Site: Charlottesville, Va./John Paul Jones Arena (14,623)

TV: ESPN

Online: WatchESPN.com

Dan Shulman, Dick Vitale & Andraya Carter

Radio: Virginia Sports Radio Network

Online: VirginiaSports.com John Freeman & Jimmy Miller

Satellite Radio: SiriusXM (83), SXM App (83)

Live Stats: VirginiaSports.com
Twitter: @UVAMensHoops

Virginia vs. North Carolina: 60-133

Charlottesville: 37-44 (7-4 at John Paul Jones Arena)

Chapel Hill: 9-67 (7-25 at Smith Center)
Neutral: 14-22 (4-14 at ACC Tournament)
First: Feb. 24, 1911 (W, 18-15 in Chapel Hill)
Last: March 10, 2022 (L, 63-43 in Brooklyn, N.Y.)
Winning Streak: North Carolina, 2 games

2022-23 SCHEDULE/RESULTS - 11-3, 3-2 ACC

Date	Opponent	TV .	Time/Result
Nov. 7	[18] NCCU	RSN	W, 73-61
Nov. 11	[18] Monmouth	RSN	W, 89-42
Nov. 14	[18] Northern Iowa	ACCN	Canceled
Nov. 18	[16] vs. Baylor (5) #	ESPN2	W, 86-79
Nov. 20	[16] vs. Illinois (19) #	ESPN	W, 70-61
Nov. 25	[5] UMES	ACCN	W, 72-45
Nov. 29	[3] at Michigan (RV) %	ESPN	W, 70-68
Dec. 3	[3] Florida State *	ESPN2	W, 62-57
Dec. 6	[3] JMU	ACCN	W, 55-50
Dec. 17	[2] Houston (5)	ESPN2	L, 69-61
Dec. 20	[6[at Miami (22)*	ACCN	L, 66-64
Dec. 28	[13] UAlbany	ACCN	W, 66-46
Dec. 31	[13] at Georgia Tech *	ACCN	W, 74-56
Jan. 3	[11] at Pittsburgh *	ACCN	L, 68-65
Jan. 7	[11] Syracuse *	ACCN	W, 73-66
Jan. 10	[13] North Carolina *	ESPN	9 p.m.
Jan. 14	[13] at Florida State *	ESPN2	4 p.m.
Jan. 18	Virginia Tech *	ESPN/2/	
Jan. 21	at Wake Forest *	ESPN2/U	2 p.m.
Jan. 28	Boston College *	RSN	Noon
Jan. 30	at Syracuse *	ESPN	7 p.m.
Feb. 4	at Virginia Tech *	ESPN/2/L	
Feb. 7	NC State *	ACCN	9 p.m.
Feb. 11	Duke *	ESPN/2	4 p.m.
Feb. 15	at Louisville *	ESPN/2/L	
Feb. 18	Notre Dame *	ESPN/2/	U Noon
Feb. 22	at Boston College *	RSN	7 p.m.
Feb. 25	at North Carolina *	ESPN	6/8 p.m.
Feb. 28	Clemson *	ACCN	7 p.m.
Mar. 4	Louisville *		l2/2/4 p.m.
Mar. 7-11	ACC Tournament, Greens	sboro, N.C.	

Home games in Bold

All times Eastern

- Continental Tire Main Event, Las Vegas, Nev.

% - ACC/B1G Challenge

* - ACC Game

PRONUNCIATION GUIDE

Kihei Clark	Key-HEY
Francisco Caffaro	CAF-uh-row
Armaan Franklin	Ar-MAHN
Isaac Traudt	Trout



[13] VIRGINIA CAVALIERS (11-3, 3-2 ACC)

Head Coach: Tony Bennett (Green Bay, 1992)

UVA: 327-120 (14th season), Career: 396-153 (17th season)

VS.-



NORTH CAROLINA (11-5, 3-2 ACC)

Head Coach: Hubert Davis (North Carolina, 1992) North Carolina: 40-15 (2nd season), Career: Same

FOR OPENERS

- · No. 13 Virginia (11-3, 3-2 ACC) aims to end a two-game losing streak vs. North Carolina (11-5, 3-2 ACC).
- · Virginia, North Carolina and Duke are tied for fourth in the ACC at 3-2.
- · UVA has a seven-game home win streak vs. UNC.
- ·Tony Bennett became UVA's all-time winningest men's basket-ball coach with the win over Syracuse.
- · Kadin Shedrick (Holly Springs) and Jayden Gardner (Wake Forest) are North Carolina natives.
- · UNC forward Justin McKoy played two seasons at Virginia from
- · UVA freshman Leon Bond III and UNC freshman Seth Trimble are both from the Milwaukee area and competed against each other in high school and AAU.
- · UVA ranks fifth nationally in assist/turnover ratio (1.66), sixth in turnovers per game (9.9), 15th in scoring defense (59.8 ppg), 35th in free throw attempts per game (21.9) and 41st in free throws made per game (15.5).

ALL-TIME VS. NORTH CAROLINA

- $\dot{}$ UVA is 60-133 all-time vs. North Carolina in the series that dates to 1910-11.
- · North Carolina went 2-0 vs. Virginia last season, defeating the Cavaliers 74-58 at Smith Center and 63-43 in the ACC Tournament quarterfinals.
- \cdot Virginia is 37-44 all-time vs. the Tar Heels in Charlottesville.
- · UNC snapped UVA's seven-game winning streak in the series with its 74-58 win on Jan. 8, 2022, at Smith Center.
- · Bennett is 12-10 all-time vs. North Carolina, including a loss as head coach of Washington State in the 2008 NCAA Sweet 16

LAST TIME VS. THE TAR HEELS

- · Brady Manek scored 21 points to lead No. 3 seed North Carolina to a 63-43 win over No. 6 seed Virginia in the 2022 ACC Tournament quarterfinals on Thursday, March 10.
- · Jayden Gardner led Virginia with 17 points.

13 Ryan Dunn (Freeport, N.Y.)

10 Taine Murray (Auckland, N.Z.)

- · UVA's 34.6 percent field goal shooting marked a season low · UVA's 13 first half points were its lowest in a half since scoring
- 13 in a first half win vs. William & Mary on Dec. 5, 1984.
- · UVA shot less than 20 percent in a half (5 of 27 for 18.5%) for the first time since shooting 18.4 percent (5 of 22) vs. California on Dec. 22, 2015.
- · UNC outrebounded UVA 46-32, including 25-18 en route to its 33-13 halftime lead

THERE'S NO PLACE LIKE HOME

- $\overline{\cdot}$ Virginia is 223-54 (.805), including a 7-1 mark in 2022-23, in 17 seasons at John Paul Jones Arena.
- · UVA was 10-1 at JPJ in 2020-21 and is 185-38 (.830), including a 150-23 (.867) mark the past 11 seasons.
- · UVA is an ACC-leading 80-13 (.860) in league home games over the past 11 seasons. Duke is second at 79-14 (.850).
- · UVA has won 10 or more home games for 13 straight seasons.

VIRGINIA RANKED NO. 13 IN LATEST AP POLL

- · UVA is ranked No. 13 in the latest AP national poll and has been ranked in the top-20 in all 10 polls.
- \cdot UVA's No. 2 ranking was UVA's highest since spending the last four weeks at No. 2 in 2018-19.
- \cdot UVA returned to the top-5 for the first time on Nov. 21 since a No. 4-preseason ranking in 2020-21.
- · Prior to this season, the Cavaliers' last top-5 ranking during the regular season was on Dec. 2, 2019.
- The Cavaliers were ranked No. 18 in the AP Preseason poll.
- · UVA was ranked in the preseason AP top-25 for the fifth straight year and ninth in the last 10 seasons.

LAST TIME OUT

- · In front of an amped-crowd at John Paul Jones Arena, Tony Bennett became the winningest head coach in University of Virginia men's basketball history.
- Then-No. 11 UVA never trailed Saturday (Jan. 7) night in a 73-66 win over ACC rival Syracuse. The Cavaliers (11-3, 3-2) shot 12 of 26 from 3-point range against the Orange (10-6, 3-2).
- Armaan Franklin led five Cavaliers in double figures with 16 points. Franklin and Isaac McKneely (12 points) each buried four 3-pointers.
- Reece Beekman added 13 points and seven assists and Kadin Shedrick had 11 points and seven rebounds.
- Jayden Gardner (10 points) grabbed three rebounds to become the lone active player in Division I with 2,000 points and 1,000 rebounds.
- \cdot Joe Girard III led Syracuse with 19 points and rookie Judah Mintz added 18.

ABOUT THE 2022-23 SCHEDULE

·Three of Virginia's opponents are ranked in the latest AP Top-25 poll (Houston, Miami and Duke), while Baylor, Clemson, Ilinois, North Carolina, NC State and Pitt received votes.

13 PTS, 6 REB, 3 BLK, 2 AST, 2 STL vs. Monmouth; 11.7 mpg

7 PTS vs. Monmouth; 2 PTS in 9 minutes at Miami

· UVA is 2-2 vs. ranked foes (wins vs. Baylor and Illinois).

VIRGINIA'S STARTING LINEUP VS. SYRACUSE (1/7/23)

Pos.	No.	Player (Hometown)	Yr.	Ht.	Wt.	PPG	RPG	NOTES
G	0	Kihei Clark (Woodland Hills, Calif.)	Gr.	5-10	167	11.4	6.3(a)	1st all-time at UVA in games & minutes & second is assists
G	2	Reece Beekman (Milwaukee, Wis.)	Jr.	6-3	190	9.8	5.0(a)	2nd double-double vs. Baylor (10p, 10a); 10-9-9 at Miami
G	4	Armaan Franklin (Indianapolis. Ind.)	Sr.	6-4	200	11.4	3.7	9th 20-pt effort vs. UAlbany; 41.4% 3FG; 26 PTS vs. Baylor
F	1	Jayden Gardner (Wake Forest, N.C.)	Gr.	6-6	233	11.3	5.3	2,157 PTS, 1,002 REB; 41 20-point games (8 at UVA)
F	21	Kadin Shedrick (Holly Springs, N.C.)	R-Jr.	6-11	231	9.4	4.5	69.7% FG & 82.6% FT; 2+ BLK in 27 games
0FF	THE	BENCH						
F	5	Ben Vander Plas (Ripon, Wis.)	Gr.	6-8	236	6.8	3.7	Ohio transfer has 1,667 career points, 810 rebounds & 224 3's
G	11	Isaac McKneely (Poca, W.Va.)	Fr.	6-4	179	5.8	2.1	15 PTS vs. Monmouth; 12 PTS vs. SYR; 37.9% 3FG
С	22	Francisco Caffaro (Sante Fe, Argentina)	R-Sr.	7-1	254	2.2	1.8	10 PTS & 4 REB vs. NCCU; 4 PTS & 2 REB at Miami; DNP at Pitt

2.4

6-8 208 2.3

6-5 205 1.7

Fr.

VIRGINIA HEAD COACH TONY BENNETT

- Dean and Markel Families Head Men's Basketball Coach Tony Bennett has a 327-120 (.732) mark in 14 seasons at UVA and 396-153 (.721) career mark in 17 seasons as a head coach.
- · Bennett passed Terry Holland (326-173, 16 seasons) as the all-time winningest coach at UVA with the win over Syracuse.
- · Bennett needs four wins to reach 400 career wins.
- \cdot Bennett has guided the Cavaliers to five ACC regular-season titles (2014, 2015, 2018, 2019 and 2021), two ACC Tournament titles (2014 and 2018) and one NCAA national championship (2019).
- •The three-time National (2007, 2015 and 2018) and four-time ACC Coach of the Year (2014, 2015, 2018 and 2019) guided UVA to its 10th consecutive postseason berth in 2021-22.
- · In 2018-19, Bennett led the Cavaliers to their first NCAA national championship, a share of their ninth ACC regular-season title and a school-record 35 wins.
- · Bennett is the third coach in ACC men's basketball history to lead his program to 11-straight winning conference seasons, joining North Carolina's Dean Smith (33) and Duke's Mike Krzyzewski (13).
- He has led UVA to outright ACC regular-season and tournament championships in the same season two times (2014 and 2018).
 Bennett is the fifth coach in ACC history to win at least three outright ACC regular-season titles (Frank McGuire, Dean Smith, Mike Krzyzewski and Roy Williams).
- ·UVA is 164-72 (.695) in ACC play (92-25 at home & 72-47 away), 185-38 (.830) at home and 162-47 (.775) in non-conference action (91-10 at JPJ) under Bennett.
- · Bennett ranks fifth all-time in winning percentage (.695) among ACC head coaches with 100 or more ACC wins.

HOO ARE THESE CAVALIERS?

- · UVA returns all five starters from last season's team, which finished 21-14, 12-8 in the ACC (sixth) and advanced to the NIT.
- · We play defense, take quality shots, pass the basketball, limit turnovers and transition points, rebound and play more defense.

 The Cavaliers return 91.4 percent of its scoring from last
- ·The Cavaliers return 91.4 percent of its scoring from last season, most among all NCAA Division I teams (Portland 91.1%, Dayton 89.4% and Penn 88.5%).
- Returning starters Kihei Clark (11.4 ppg, 6.3 apg), Reece Beekman (9.8 ppg, 3.5 rpg, 5 apg, Jayden Gardner (11.3 ppg, 5.3 rpg), Kadin Shedrick (9.4 ppg, 4.5 rpg, 1.9 bpg) and Armaan Franklin (11.4 ppg, 41.4% 3FG) have started 13 of 14 games. Clark, Gardner, Franklin, Ben Vander Plas (6.8 ppg, 3.7 rpg) and Isaac McKneely (5.8 ppg, 37.9% 3FG) started vs. UAlbany, Beekman missed his first career game vs. UAlbany due to injury.
- · Ryan Dunn (2.3 ppg, 2.4 rpg), Francisco Caffaro (2.2 ppg, 1.8 rpg) and Taine Murray (1.7 ppg) provide depth off the bench.
- · Isaac Traudt and Leon Bond III are redshirting this season.

HEATING BACK UP

- · UVA is averaging 70 points per game, most since averaging 71.4 points in 2018-19.
- \cdot UVA scored 70 or more points in its first six games (8 overall) for the first time since 2003-04 (8 games).
- \cdot UVA scored at least 70 points in six straight games for the first time since December of 2014.
- · UVA shot 45.2 percent (47 of 104) from distance in its first six games and 44.9 percent (31 of 69) from 3-point range in its past three games.
- · UVA is shooting 45.8 percent from the field, including 38 percent from 3-point range and 70.7 percent free throws.
- · UVA's 38 percent 3-point percentage is its best since shooting 39.5 percent in 2018-19.
- \cdot UVA shot 44.9 percent from the field, including 32.3 percent from 3-point range, last season.

THE DEFENSE NEVER RESTS

- · UVA ranks 15th nationally in scoring defense at 59.1 ppg.
- •The Cavaliers ranked eighth nationally in scoring defense in 2021-22 at 60.1 ppg.
- \cdot UVA has limited its opponents to 40.4 percent field goal shooting, including 34.8 percent from 3-point range.
- •The Cavaliers have forced 11 shot clock violations and have averaged 28 shot clock violations since 2019.
- \cdot UVA has outrebounded six opponents (NCCU, Monmouth, Illinois, UMES, UAlbany & Georgia Tech).
- · In 2021-22, the Cavaliers limited their opponents to 40.3 percent shooting and 33.6 percent from 3-point range.
- · Bennett-coached teams have led the nation in scoring defense seven times and finished in the top-five nationally 11 times.

NATIONAL DEFENSIVE POINTS PER GAME RANKINGS UNDER TONY BENNETT

Year	School	Pts/Gm	Rank
2006-07	Washington State	59.5	17th
2007-08	Washington State	56.4	3rd
2008-09	Washington State	55.4	1st
2009-10	Virginia	63.6	54th
2010-11	Virginia	62.4	36th
2011-12	Virginia	54.2	2nd
2012-13	Virginia	55.6	5th
2013-14	Virginia	55.7	1st
2014-15	Virginia	51.5	1st
2015-16	Virginia	60.1	2nd
2016-17	Virginia	56.4	1st
2017-18	Virginia	54.0	1st
2018-19	Virginia	56.1	1st
2019-20	Virginia	52.4	1st
2020-21	Virginia	60.5	6th
2021-22	Virginia	60.1	6th
2022-23	Virginia	59.6	15th

GRUMPY OLD MEN

- · UVA's roster includes sixth-year Ben Vander Plas, fifth-years Francisco Caffaro, Kihei Clark and Jayden Gardner, fourth-years Chase Coleman, Armaan Franklin and Kadin Shedrick, and third-year Reece Beekman.
- ·The average age of the Cavaliers is 20.8 years old.
- Gardner ranks first among active Division I players in career free throw attempts (752), second in free throws made (557), fourth in field goals made (794) and points (2,157), eighth in rebounds (1,002) and double-doubles (37), and ninth in field goals attempted (1,580).
- Clark ranks eighth among active DI players in assists (627), 12th in assist/turnover ratio (2.06) and 17th in games (142). Gardner (2,157 points), Vander Plas (1,667 points) and Clark (1,242 points) have played in a combined 408 career games.

CLARK CAREER NOTES

- · Kihei Clark became UVA's all-time leader in minutes (4,702) and games (142) this season, and needs 11 starts and 57 assists to become the all-time leader at UVA in those categories. · Clark (108 wins) needs four wins to pass Mamadi Diakite (110 from 2017-20) for first on UVA's career wins list.
- · Clark (62 ACC wins) needs three ACC wins to pass Diakite (64 from 2017-20) for first on UVA's ACC career wins (regular season and ACC Tournament) list.
- · Clark needs nine ACC wins to pass Duke's Shane Battier (70 from 2017-20) for first on the career ACC wins (regular season and ACC Tournament) list.
- · Clark (4,702 minutes) needs 24 minutes to pass Duke's J.J. Redick (4,732 from 2003-06) for sixth on the ACC's career minutes played list.
- · Clark ranks 32nd on UVA's all-time scoring list 1,242 points. Clark needs three points to pass Marc lavaroni (1,244 from 1975-78) for 30th on the list.
- · Clark (627 assists) needs 57 assists to pass John Crotty (683 from 1988-91) for first on UVA's all-time assists list.

MORE PLAYER NOTES

- · Shooting guard Armaan Franklin (26, 21 & 20) leads Virginia with three 20-point games, while Jayden Gardner (26), and Ben Vander Plas (20) have also registered 20-point efforts.
- · Franklin has led UVA in scoring in the last two contests and five overall
- · Vander Plas had season highs in points (20), 3-pointers (4) and 3-point attempts (9) at Miami (12/20).
- · Vander Plas grabbed his 800th career rebound at Georgia Tech and has 805 career boards.
- · Gardner (12 points, 11 rebounds) registered his 37th career double-double vs. Michigan.
- · Gardner snared his 1,000th career rebound vs. Syracuse.
- · Isaac McKneely matched a career high with four 3-pointers vs. Syracuse and has made at least one 3-pointer in 11 games.
- McKneely has tied UVA legends Joe Harris and Kyle Guy with 22 3-pointers after the first 14 games of their freshman seasons.

BENNETT/VANDER PLAS CONNECTION

- · Ohio transfer Bennett (Ben) Vander Plas was named after Tony Bennett's father, Dick Bennett.
- · Vander Plas' father Dean Vander Plas was a collegiate teammate of Tony Bennett for three seasons under Dick Bennett at UW-Green Bay from 1989-91.
- · Vander Plas registered 17 points in Ohio's 62-58 win over Virginia in the first round of the 2021 NCAA Tournament.



TONY BENNETT

EDUCATION

College: Green Bay, 1992

COACHING EXPERIENCE

1999-00	Wisconsin (staff volunteer)
2000-01	Wisconsin (assistant coach)
2003-04	Washington State (assistant coach)
2004-06	Washington State (associate head coach
2006-09	Washington State (head coach)
2009-	Virginia (head coach)

THE BENNETT RECORD

Year	School	Record (Conf)	Postseason
2006-07	Washington St.	26-8 (13-5)	NCAA 2nd Round
2007-08	Washington St.	26-9 (11-7)	NCAA Sweet 16
2008-09	Washington St.	17-16 (8-10)	NIT 1st Round
2009-10	Virginia	15-16 (5-11)	
2010-11	Virginia	16-15 (7-9)	
2011-12	Virginia	22-10 (9-7)	NCAA 2nd Round
2012-13	Virginia	23-12 (11-7)	NIT Quarterfinals
2013-14	Virginia	30-7 (16-2)	NCAA Sweet 16
2014-15	Virginia	30-4 (16-2)	NCAA Third Round
2015-16	Virginia	29-8 (13-5)	NCAA Elite Eight
2016-17	Virginia	23-11 (11-7)	NCAA 2nd Round
2017-18	Virginia	31-3 (17-1)	NCAA 1st Round
2018-19	Virginia	35-3 (16-2)	NCAA Champions
2019-20	Virginia	23-7 (15-5)	N/A
2020-21	Virginia	18-7 (13-4)	NCAA First Round
2021-22	Virginia	21-14 (12-8)	NIT Quarterfinals
2022-23	Virginia	11-3 (3-2)	
Total	17 seasons	396-153	
Virginia	14 seasons	327-120	

BENNETT VS. 2022-23 OPPONENTS

Opponent	Career	Virginia
UAlbany	1-0	1-0
Baylor	2-1	1-0
Boston College	10-4	10-4
UCLA	1-6	0-0
Clemson	14-4	14-4
Duke	5-13	5-13
Florida State	10-11	10-11
Georgia Tech	17-2	17-2
Houston	0-2	0-2
Illinois	1-0	1-0
JMU	4-1	4-1
Louisville	15-2	15-2
Maryland Eastern Shore	2-0	2-0
Miami	12-6	12-6
Michigan	2-0	2-0
Monmouth	2-0	2-0
North Carolina	12-10	12-9
NCCU	1-0	1-0
NC State	14-4	14-4
Northern Iowa	1-0	1-0
Notre Dame	12-2	11-2
Pitt	12-3	12-2
Syracuse	11-3	11-3
Virginia Tech	17-8	17-8
Wake Forest	10-5	10-5

VIRGINIA IN THE POLLS

Date	AP	Coache
Preseason	18	18
Nov. 14	16	14
Nov. 21	5	6
Nov. 28	3	3
Dec. 5	3	3
Dec. 12	2	2
Dec. 19	6	6
Dec. 26	13	12
Jan. 2	11	11
Jan. 9	13	

SUPER 70s AND AWESOME 80s

- $\cdot \mbox{Virginia}$ is 152-11 when scoring at least 70 or more points under Tony Bennett.
- · UVA is 8-0 when scoring 70 or more points in 2022-23.
- · Virginia is 46-1 all-time under when scoring 80 or more points under Bennett with their lone loss a 93-81 setback at North Carolina in 2012-13.
- · Bennett was 4-0 when scoring 80+ points at Washington State
- · UVA scored 100 points against Marshall (2018-19) for the first time under Tony Bennett and added 97 points against Coppin State (2018-19).
- \cdot UVA is 4-0 all-time when scoring 90 or more under Bennett.

WATCH ME NOW

- · Kihei Clark was named to Bob Cousy Award Top-20 Watch List for the fourth straight season.
- Jayden Gardner was named to Karl Malone Award Top-20 Watch List for the second straight season.
- · Gardner was a Wooden Preseason Top-50 Watch List honoree.

MEET THE ROOKIES

•The Cavaliers welcome freshmen Isaac McKneely (Mr. Basketball West Virginia), Isaac Traudt (Mr. Basketball Nebraska), Ryan Dunn (brother of MLB pitcher Justin Dunn) and Leon Bond III to this year's team.

LAND OF CHEESE

· In addition to head coach Tony Bennett (Green Bay) and Director of Scouting Brad Soderberg (Stevens Point), UVA's roster includes Wisconsin natives Reece Beekman (Milwaukee), Leon Bond III (Wauwatosa) and Ben Vander Plas (Ripon).

CAVALIERS ADD GEORGETOWN TRANSFER DANTE HARRIS

- · UVA added Georgetown transfer Dante Harris on Jan. 4, 2023. · The 6-0, 170-pound guard averaged 10 points, 3.5 rebounds and 3.6 assists in 55 career games for the Hoyas from 2020-22. He shot 36.5 percent from the field and 79.8 percent from the free throw line. Harris scored in double figures 20 times, including a pair of 20-point games.
- \cdot Harris averaged 11.9 points and 3.6 rebounds along with team-high in assists (118) as a sophomore in 2021-22.
- · He was named the Most Outstanding Player of the 2021 Big East Tournament as a freshman.
- · Harris will practice with the Cavaliers and have three years of eligibility beginning with the 2023-24 season.

CAVALIERS INK BUCHANAN AND GERTRUDE TO NLIS

- · UVA signed Blake Buchanan (Coeur d'Alene, Idaho/Lake City), and Elijah Gertrude (Jersey City, N.J./Hudson Catholic Regional) to National Letters of Intent on Nov. 9.
- Buchanan is a 6-10, 215-pound skilled forward who averaged 13 points and eight rebounds during his junior season at Lake City High School.
- · Buchanan is ranked No. 74 in the On3 rankings.
- · Gertrude is a 6-4, 180-pound athletic guard, who averaged 14.3 points as a junior for Hudson Catholic Regional H.S.
- \cdot Gertrude is ranked No. 70 in the On3 rankings.

HOLDING FOES UNDER 50

- · UVA is 109-2, including a 3-0 mark in 2022-23, when limiting foes to fewer then 50 points during the Tony Bennett era.
- Bennett-coached teams are 134-3 when holding opponents to fewer than 50 points (25-1 in 3 years at Washington State).

 UVA is 27-0 when holding foes to fewer than 40 under Ben-

UVA VS. RANKED OPPONENTS

- · UVA is 50-44 against ranked foes in the Tony Bennett era.
- \cdot UVA is 2-2 vs. ranked opponents in 2022-23.
- · UVA's 11 ranked wins in 2018-19 marked a school record.
- · UVA is 163-337 vs. ranked opponents since 1953-54. · UVA is 1-31 all-time vs. No. 1-ranked opponents (86-73 win
- vs. No. 1 North Carolina on Jan. 30, 1986).

REECE IN RARE COMPANY

- Last season, Reece Beekman became the first ACC player since Grant Hill (1993-94) to register at least 175 assists, 50 steals and 25 blocks in a season.
- · Beekman joined UNC's Ty Lawson (2008-09), NC State's Chris Corchiani (1988-89) and Sidney Lowe (1980-81 & 1982-83), and Wake Forest's Muggsy Bogues (1984-85) to lead the ACC in assists, steals and assist-to-turnover ratio.

GARDNER EARNS PRESEASON ALL-ACC HONORS

- · Jayden Gardner was named to the preseason All-ACC second team for the second consecutive season.
- · Gardner landed on the All-ACC third team in 2021-22 after ranking seventh in the ACC in field goal percentage (50.1%) and free throw percentage (79.3%), 12th in scoring (15.3 ppg) and 17th in rebounding (6.4 rpg).

VIRGINIA PICKED THIRD IN THE ACC

- \cdot UVA was selected third in the 2022-23 ACC Preseason Poll.
- · North Carolina is the preseason favorite, followed by Duke, Virginia, Miami and Florida State in the top five.
- ·Voters selected Notre Dame sixth, followed by Virginia Tech, Syracuse, Wake Forest and NC State. Clemson was picked 11th, while Louisville, BC, Pitt and Georgia Tech rounded out the voting.
- \cdot UVA has finished at or higher than their predicted finish in 12 of the last 14 seasons.

2021-22 SEASON HIGHLIGHTS

- \cdot Virginia finished the 2021-22 season with a 21-14 record and finished sixth in the ACC at 12-8.
- $\cdot \text{The Cavaliers earned their 14th NIT berth and 10th consecutive postseason berth.}$
- \cdot UVA won 21 or more games for the 10th time under head coach Tony Bennett.
- · UVA won 12 or more ACC games for the fourth straight year.
- · UVA advanced to the ACC Tournament quarterfinals.
- \cdot UVA finished with .500 or better road record (7-6) for the sixth straight year.
- · UVA captured the Roman Legends Classic in Newark, N.J., defeating Georgia (65-55) and Providence (58-40).
- · UVA posted three quad one wins (Providence, Duke & Miami).
- · UVA added four quad two wins (@Syracuse, @Clemson, Virginia Tech and Miami).

CAVALIERS IN THE NBA

- Malcolm Brogdon (Indiana), Mamadi Diakite (Cleveland), Joe Harris (Brooklyn), Anthony Gill (Washington), Sam Hauser (Boston), De'Andre Hunter (Atlanta), Ty Jerome (Golden State), Braxton Key (Detroit) and Trey Murphy III (New Orleans) are former Cavaliers who are currently playing in the NBA.
- $\cdot\,\mbox{Diakite},\mbox{Jerome}$ and Key are on two-way contracts.
- · In addition, Indiana head coach Rick Carlisle is a Virginia alum who led Dallas to an NBA title and helped the Cavaliers to an NCAA Final Four in 1984.

ON THE HORIZON

 \cdot No. 13 Virginia travels to Florida State for an ACC contest on Saturday, Jan. 14. Tipoff at Donald L. Tucker Center is set for 4 p.m. on ESPN2.

UVA RECORDS WATCH

No.	Name	Career Wins at UVA
1.	Tony Bennett (2009-)	327
2.	Terry Holland (1974-90)	326

No.	Name	Career Minutes
1.	Kihei Clark (2019-)	4,702

No.	Name	Career Games
1.	Kihei Clark (2019-)	142

No.	Name	Career Assists
1.	John Crotty (1988-91)	683
2.	Kihei Clark (2019-)	627

No.	Name	Career Starts
1.	London Perrantes (2014-17)	132
2.	Joe Harris (2013-14)	128
	Ralph Sampson (1980-83)	128
	Bryant Stith (1989-92)	128
5.	Ted Jeffries (1990-93)	127
6.	Junior Burrough (1992-95)	125
7.	Sean Singletary (2005-08)	123
8.	Kihei Clark (2019-)	122
	Jeff Lamp (1978-81)	122

No.	Name	Career Points
29.	Tony Laquintano (1960-62)	1,263
30.	Marc lavaroni (1975-78)	1,244
31.	Kihei Clark (2019-)	1,242

UVA'S RECORD UNDER TONY BENNETT WHEN...

	AII	2022-23
Leading at the half	256-32	7-1
Trailing at the half	61-82	4-2
Tied at the half	10-5	0-0
Playing Overtime	11-10	0-0
Shooting 50% or better	126-11	4-0
Shooting between 40-49.9%	158-45	7-2
Shooting less than 40%	43-64	1-1
Opponents shoot 50% or better	25-32	1-0
Opponents shoot less than 50%	300-88	8-3
UVA outrebounds its opponent	229-37	6-0
Opponent outrebounds UVA	89-79	5-2
Teams are tied in rebounds	9-4	0-1
UVA has 10 or more steals	28-5	3-0
UVA shoots 70% FT or better	203-66	5-3
UVA shoots less than 70% FT	124-55	6-0
Scoring less than 50 points	10-19	0-0
Scoring 50-59 points	47-47	1-0
Scoring 60-69 points	118-42	2-3
Scoring 70-79 points	110-10	6-0
Scoring 80-89 points	38-1	2-0
Scoring more than 90 points	4-0	0-0
Allowing fewer than 50 points	109-2	3-0
Allowing fewer than 40 points	27-0	0-0
Playing in John Paul Jones Arena	185-38	7-1
Playing on the road	87-59	2-2
Playing on a neutral court	55-23	2-0
Game decided by 1-4 points	49-49	1-2
Game decided by 5-10 points	80-31	5-1
Game decided by 11+ points	198-40	5-0
Playing at night	225-83	8-2
Playing in the afternoon	102-37	3-1
Playing on Monday	32-15	1-0
Playing on Tuesday	53-14	2-2
Playing on Wednesday	55-16	1-0
Playing on Thursday	21-10	0-0
Playing on Friday	36-11	3-0
Playing on Saturday	92-44	3-1
Playing on Sunday	37-10	1-0
Playing in November	78-15	6-0
Playing in December	58-17	4-2
Playing in January	77-29	1-1
Playing in February	64-34	0-0
Playing in March	48-25	0-0
Playing in April	2-0	0-0

CAVALIERS IN THE PROS

Justin Anderson (2013-15), Fort Wayne (G League)

Darion Atkins (2012-15), Trento (Italian Serie A)

Malcolm Brogdon (2012-16), Boston (NBA)

Mamadi Diakite (2016-20), Cleveland (NBA/G League)

Anthony Gill (2014-16), Washington (NBA)

Kyle Guy (2017-19), Joventut (Liga ACB) **Devon Hall** (2015-18), Milano (Italian Serie A)

Joe Harris (2011-14), Brooklyn (NBA)

Sam Hauser (2021), Boston (NBA)

De'Andre Hunter (2017-19), Atlanta (NBA)

Ty Jerome (2017-19), Golden State (NBA)

Braxton Key (2019-20), Motor City (G League), Detroit (NBA)

Sylvan Landesberg (2009-10), Shandong-Heroes (CBA)

Jerome Meyinsse (2007-10), Ironi Hai (Israel Winner)

Laurynas Mikalauskas (2006-08), Telsiai (Lithuanian NKL)

Akil Mitchell (2011-14), AEK Athensis (Greek GBL)

Trey Murphy III (2021), New Orleans (NBA)

London Perrantes (2014-17), Hapoel Galil Gilboa (Israeli Winner) Jack Salt (2016-19), Taylor (New Zealand NBL)

Mike Scott (2008-12), Sluc Nancy Basket Pro (French ProA) Kody Stattmann (2019-22), Brisbane (Australian NBL)

Mike Tobey (2013-16), Barcelona (Liga ACB)

Tomas Woldetensae (2020-21), Varese (Italian Serie A2)

GAME 1 - NO. 18 VIRGINIA 73, NCCU 61



Official Basketball Box Score - Final N.C. Central at Virginia 11/07/22 John Raul Jones Arena, Charlottesville 2022-23 Men's Basketball

Officials: Roger Ayers, Anthony Franklin, Scott Arbogast

N.C.	Central - 61		R	ecord: 0	-1													
NO.	Name		Min	FG M-A	3P M-A	FT M-A		bou DR	nds TOT	Fo	uls FD	ΤP	AS	то	ST	Blo	CKS BA	+/-
2	Kris Monroe	F	23:52	0-7	0-4	0-0	0	2	2	4	0	0	0	2	0	0	1	-6
35	Brendan Medley-Bacon	С	25:48	2-5	0-0	2-3	1	5	6	3	2	6	1	0	0	1	0	-10
5	Justin Wright	G	32:16	7-13	3-3	3-4	2	1	3	2	3	20	1	2	2	0	0	-5
11	Marque Maultsby	G	13:49	1-3	1-2	0-0	0	2	2	4	0	3	1	1	0	0	0	-2
21	Eric Boone	G	36:47	7-9	1-1	3-5	1	3	4	2	6	18	3	3	3	0	1	-7
52	Devin Butts		19:37	2-6	2-5	0-0	0	1	1	4	0	6	0	0	0	0	0	-9
44	Dan Oladapo		20:01	0-3	0-0	1-2	1	2	3	2	1	1	0	0	0	0	1	-7
0	Fred Cleveland Jr.		03:13	0-1	0-1	0-0	0	0	0	0	0	0	1	0	0	0	0	-5
10	Devin Gordon		18:25	2-5	1-3	0-0	1	0	1	2	0	5	0	0	1	3	1	-4
23	Cameron Butler		04:23	1-1	0-0	0-0	1	0	1	2	0	2	1	0	0	0	0	-1
1	Ja'Darius Harris		01:49	0-0	0-0	0-0	0	0	0	0	0	0	0	0	0	0	0	-4
Tear	n						1	3	4			0		0				
Tota	als			22-53	8-19	9-14	8	19	27	25	12	61	8	8	6	4	4	-12

Shooti	ng By Pe	eriod
1st FG%	10-29	34.5%
3PT%	4-13	30.8%
FT%	6-10	60%
2 nd FG%	12-24	50.0%
3PT%	4-6	66.7%
FT%	3-4	75%
GM FG%	22-53	41.5%
3PT%	8-19	42.1%
FT%	9-14	64.3%
Dead	Ball Rebo	ounds: 1, 0

Virai	irginia - 73 Record: 1-0																	
				FG	3P	FT	Re	bοι	ınds	Fo	uls	ТР	40	то	СТ	Blo	cks	+/-
NO.	Name		Min	M-A	M-A	M-A	OR	DR	TOT	PF	FD	יין	AS	10	וסו	BS	BA	+/-
1	Jayden Gardner	F	19:41	0-4	0-0	3-5	4	5	9	0	4	3	0	0	0	0	1	-1
21	Kadin Shedrick	F	27:15	3-6	0-1	4-4	2	5	7	3	4	10	2	0	2	2	1	8
0	Kihei Clark	G	34:08	3-9	2-6	1-4	0	2	2	1	4	9	5	2	0	0	1	11
2	Reece Beekman	G	26:05	3-7	2-3	2-2	0	3	3	3	2	10	5	4	1	0	0	9
4	Armaan Franklin	G	34:52	5-9	4-7	7-8	1	3	4	1	7	21	1	0	0	0	0	10
11	Isaac McKneely		22:42	1-4	1-4	0-0	0	1	1	1	0	3	0	1	0	1	0	4
5	Ben Vander Plas		22:52	2-5	2-4	1-2	0	4	4	1	1	7	2	0	1	1	1	10
22	Francisco Caffaro		10:12	3-3	0-0	4-5	1	3	4	2	3	10	1	0	0	0	0	7
10	Taine Murray		02:13	0-0	0-0	0-0	0	1	1	0	0	0	0	0	0	0	0	2
Tea	n						2	0	2			0		1				
Tota	als			20-47	11-25	22-30	10	27	37	12	25	73	16	8	4	4	4	12

Shooti	ng By Pe	eriod
1st FG%	9-22	40.9%
3PT%	6-12	50.0%
FT%	14-16	87.5%
2nd FG%	11-25	44.0%
3PT%	5-13	38.5%
FT%	8-14	57.1%
GM FG%	20-47	42.6%
3PT%	11-25	44.0%
FT%	22-30	73.3%

	NCC	UVA
Biggest lead	2 (1 st 19:04)	16 (1 st 7:08)
Best Scoring Run	12 (2 nd 14:21)	10 (2 nd 10:10)
Lead Changes		3
Times Tied	()
Time with Lead	01:56	37:08

oints from	NCC	UVA	Period	by Pe	eriod S	coring
urnovers	10	6		1st	2nd	TOT
aint	20	18	NCC	-00		
econd Chance	6	10	NCC	30	31	61
ast Breaks	9	10	UVA	38	35	73
Bench	14	20	UVA	38	- 33	13

GAME 2 - NO. 18 VIRGINIA 89, MONMOUTH 42

NC44

Official Basketball Box Score - Final **Monmouth at Virginia** 11/11/22 John Paul Jones Arena, Charlottesvil #18 Virginia vs Monmouth Men's Basketball

Officials: Ted Valentine, Jeffrey Clark, Justin Porterfield

Monn	nouth - 42		Re	cord: 0-	2													
				FG	3P	FT	Re	bou	ınds	Fo	uls	TP	40	то	СТ	Blo	cks	+/-
NO.	Name		Min	M-A	M-A	M-A	OR	DR	TOT	PF	FD	IP	AS	10	31	BS	BA	+/-
5	Myles Foster	F	17:33	5-7	0-0	0-1	2	2	4	4	3	10	0	3	0	0	1	-12
35	Klemen Vuga	F	25:51	1-3	0-0	0-0	0	3	3	0	1	2	0	3	1	0	1	-30
13	Jack Collins	G	18:00	2-5	1-4	0-0	1	0	1	3	1	5	1	2	0	0	0	-21
20	Tahron Allen	G	26:25	2-7	0-1	1-5	1	3	4	2	5	5	1	2	0	0	2	-25
24	Myles Ruth	G	21:02	2-6	0-0	4-4	0	1	1	2	3	8	0	1	1	0	2	-21
14	Jack Holmstrom		24:26	1-4	1-2	0-0	1	1	2	1	1	3	0	0	0	0	1	-32
33	Amaan Sandhu		21:18	0-1	0-1	1-2	0	0	0	3	2	1	1	3	0	0	0	-36
3	Jakari Spence		18:58	0-1	0-1	1-2	1	1	2	4	2	1	2	0	0	0	0	-26
4	Andrew Ball		13:05	1-3	1-2	0-0	0	2	2	0	1	3	0	2	0	0	0	-24
1	Jayden Doyle		13:22	2-4	0-0	0-1	0	1	1	2	1	4	0	2	1	0	1	-8
Tear	n			•			0	1	1			0		3				
Tota	ls			16-41	3-11	7-15	6	15	21	21	20	42	5	21	3	0	8	-47
Technical Fouls::NONE																		

-/-	Shootii	ng By P	eriod
	1st FG%	8-20	40.0%
12	3PT%	1-3	33.3%
30	FT%	4-6	66.7%
21	2 nd FG%	8-21	38.1%
25	3PT%	2-8	25.0%
21	FT%	3-9	33.3%
32	GM FG%	16-41	39.0%
36	3PT%	3-11	27.3%
26	FT%	7-15	46.7%
24	Dead	Ball Reb	ounds: 3, 0

Virgi	/irginia - 89 Record: 2-0																	
				FG	3P	FT	Re	bou	nds	Fo	uls	TP	AS	то	СТ	Blo	cks	+/
NO.	Name		Min	M-A	M-A	M-A	OR	DR	TOT	PF	FD	IP	AS	10	31	BS	BA	+/-
1	Jayden Gardner	F	15:46	3-7	0-0	3-4	3	2	5	4	2	9	1	0	0	0	0	7
21	Kadin Shedrick	F	20:54	2-4	0-0	5-6	2	5	7	2	6	9	0	1	3	1	0	24
0	Kihei Clark	G	20:26	3-4	2-3	0-0	1	0	1	1	2	8	7	0	2	0	0	32
2	Reece Beekman	G	21:27	2-7	1-4	2-2	1	1	2	2	1	7	6	1	2	2	0	21
4	Armaan Franklin	G	18:22	3-6	2-4	0-0	0	3	3	3	1	8	0	2	0	0	0	18
11	Isaac McKneely		27:36	5-8	4-6	1-3	0	2	2	0	1	15	1	0	0	0	0	35
5	Ben Vander Plas		19:11	3-4	2-3	2-3	0	3	3	1	3	10	3	0	0	1	0	36
13	Ryan Dunn		26:42	5-6	1-1	2-4	1	5	6	3	3	13	2	0	2	3	0	36
10	Taine Murray		16:04	3-6	1-3	0-0	0	0	0	2	0	7	1	0	0	1	0	15
12	Chase Coleman		08:30	0-1	0-1	0-1	0	0	0	1	1	0	2	1	0	0	0	8
24	Tristan How		05:02	1-1	0-0	1-2	1	2	3	1	1	3	0	0	0	0	0	3
Tear	m			•			2	1	3			0		1				
Tota	als			30-54	13-25	16-25	11	24	35	20	21	89	23	6	9	8	0	47
													Te	chni	call	Foul	s::N0	ONE

+/-		Shooti	Shooting By Period										
	1 st	FG%	12-26	46.2%									
7		3PT%	7-15	46.7%									
24		FT%	11-14	78.6%									
32	2 nd	FG%	18-28	64.3%									
21		3PT%	6-10	60.0%									
18		FT%	5-11	45.5%									
35	GM	FG%	30-54	55.6%									
36		3PT%	13-25	52.0%									
36		FT%	16-25	64.0%									
15		Dond	Pall Pobe	unde: 7 0									

MON	UVA	П
4 (1 st 18:47)	47 (2 nd 1:02)	ı
4(1 st 18:47)	17(2 nd 11:43)	ı
	1	П
	2	П
06:13	32:33	П
	4 (1 st 18:47) 4(1 st 18:47)	4 (1 st 18:47) 47 (2 nd 1:02) 4(1 st 18:47) 17(2 nd 11:43) 1 2

oints from	MON	UVA	Period by Period Scoring									
urnovers	2	35			1st	2nd	TOT					
aint	24	32		MON	21	21	40					
econd Chance	2	15		MON	21	21	42					
ast Breaks	2	12		UVA	42	47	89					
ench	12	48		UVA	42	4/	69					

GAME 3 - NO. 16 VIRGINIA 86, NO. 5 BAYLOR 79



Official Basketball Box Score - Final Virginia at Baylor

Virgi	nia - 86	Re	cord: 3-	0													
		FG 3P FT Rebounds Foul				uls	TP	AS	то	ст	Blocks		+/-				
NO.	Name	Min	M-A	M-A	M-A	OR	DR	TOT	PF	FD	11-	АЗ	10	31	BS	BA	+/-
1	Jayden Gardner	17:12	1-4	0-0	5-7	0	3	3	2	4	7	2	2	1	0	0	3
21	Kadin Shedrick	32:16	6-6	0-0	5-7	0	3	3	5	5	17	1	2	2	2	0	-2
0	Kihei Clark (35:23	3-8	1-2	0-0	0	4	4	0	2	7	3	3	0	0	0	-7
2	Reece Beekman (33:32	2-6	2-2	4-4	0	1	-1	1	3	10	10	3	1	1	1	5
4	Armaan Franklin (33:26	7-12	3-6	9-10	1	3	4	2	5	26	1	1	3	0	1	4
5	Ben Vander Plas	24:06	4-5	2-3	4-6	0	2	2	1	4	14	1	1	1	0	0	6
11	Isaac McKneely	11:13	0-1	0-0	0-0	0	0	0	1	0	0	2	0	0	0	0	14
22	Francisco Caffaro	06:18	1-1	0-0	0-0	2	0	2	2	0	2	0	0	0	0	0	9
13	Ryan Dunn	06:34	1-2	1-1	0-1	0	0	0	1	1	3	0	0	0	0	0	3
Tear	n			•		5	3	8			0		2				
Tota	ls		25-45	9-14	27-35	8	19	27	15	24	86	20	14	8	3	2	7

1	S	hootii	ng By P	eriod
	1 st F	G%	12-25	48.0%
	31	PT%	1-2	50.0%
	F	Т%	5-9	55.6%
1	2 nd F	G%	13-20	65.0%
	31	PT%	8-12	66.7%
	F	Т%	22-26	84.6%
ш	GM F	G%	25-45	55.6%
	31	PT%	9-14	64.3%
	F	T%	27-35	77.1%
1		Dead	Ball Reb	ounds: 3. 0

Baylo	r - 79		Re	cord: 3-	1													
				FG	3P	FT	Re	bou	ınds	Fo	uls	TP		то	от.	Blo	cks	+/-
NO.	Name		Min	M-A	M-A	M-A	OR	DR	TOT	PF	FD	IP	AS	10	31	BS	BA	+/-
0	Flo Thamba	F	26:47	3-3	0-0	0-0	1	4	5	3	2	6	2	1	1	0	0	-1
11	Jalen Bridges	F	22:13	0-5	0-3	2-2	1	1	2	2	1	2	0	1	1	1	2	-3
1	Keyonte George	G	27:26	6-15	3-6	5-5	0	0	0	5	5	20	2	5	2	0	0	1
4	LJ Cryer	G	31:12	8-12	3-5	0-0	0	0	0	1	1	19	4	0	0	0	0	2
10	Adam Flagler	G	37:09	5-14	4-8	1-1	0	2	2	2	0	15	7	3	2	0	1	-7
3	Dale Bonner		22:50	1-3	0-2	2-2	1	3	4	5	2	4	0	2	0	1	0	-15
15	Josh Ojianwuna		09:00	1-1	0-0	0-0	1	2	3	1	1	2	0	0	0	0	0	-10
33	Caleb Lohner		19:44	4-4	1-1	2-4	3	2	5	3	3	11	0	0	1	0	0	-3
13	Langston Love		03:39	0-1	0-1	0-0	0	0	0	2	0	0	0	0	0	0	0	1
Tear	n						5	3	8			0		1				
Tota	ils			28-58	11-26	12-14	12	17	29	24	15	79	15	13	7	2	3	-7

Shooting By Period											
13-30	43.3%										
7-17	41.2%										
0-2	0%										
15-28	53.6%										
4-9	44.4%										
12-12	100%										
28-58	48.3%										
11-26	42.3%										
12-14	85.7%										
	13-30 7-17 0-2 15-28 4-9 12-12 28-58 11-26										

/	23	24	10	15	13	13	-/	4	٥	-/	
ch	nical	For	ıls:	Ronr	ner 2	nd ₁₇	111	ohne	or one	¹ 7·12	,

	vir	bay								
			Points from	vir	bay	Perio	d by F	eriod S	Scoring	
Biggest lead	22 (2 nd 10:48)	7 (1 st 4:11)	Turnovers	21	14		1st	2nd	TOT	
Best Scoring Run	14(2 nd 13:04)	8(2 nd 8:23)	Paint	24	26					
Lead Changes	3		Second Chance	8	18	vir	30	56	86	
Times Tied	5		Fast Breaks	9	3	bav	33	46	79	
Time with Lead	20:03	14:27	Bench	19	17	bay	33	46	79	
	•		•							

GAME 4 - NO. 16 VIRGINIA 70, NO. 19 ILLINOIS 61

NC44

Official Basketball Box Score - Final Illinois at Virginia 11/20/22 T-Mobile Arena, Las Vegas 2022-23 Men's Basketball

Officials: Bert Smith, Ray Natili, Greg Nixon

IIIIIOI	8-01		nec	2010: 4-1																
				FG	3P FT Rebounds Fouls		TP	AS	τ0	ОТ.	Blocks			Shootii	ng By I					
NO.	Name		Min	M-A	M-A	M-A	OR	DR	TOT	PF	FD	IP	AS	10	51	BS	BA	+/-	1st FG%	12-30
24	Matthew Mayer	F	22:56	2-7	0-2	0-0	0	4	4	1	0	4	0	0	0	0	1	-5	3PT%	4-12
33	Coleman Hawkins	F	30:32	4-9	2-5	0-1	1	0	1	1	1	10	3	3	0	3	0	-13	FT%	3-6
0	Terrence Shannon Jr.	G	35:05	4-10	1-5	0-2	0	4	4	5	6	9	6	6	1	0	0	-12	2 nd FG%	12-29
15	RJ Melendez	G	27:14	3-7	2-4	0-0	0	0	0	3	0	8	0	2	1	0	0	-12	3PT%	5-14
55	Skyy Clark	G	22:23	2-4	2-4	2-2	2	2	4	3	2	8	1	2	0	0	0	-11	FT%	1-3
1	Sencire Harris		09:22	1-3	0-1	1-2	1	1	2	2	1	3	1	0	0	1	0	7	GM FG%	24-59
3	Jayden Epps		26:52	6-13	2-5	0-0	1	3	4	4	3	14	0	0	2	0	1	1	3PT%	9-26
20	Ty Rodgers		07:46	0-1	0-0	0-0	1	2	3	2	0	0	0	0	0	0	0	1	FT%	4-9
42	Dain Dainja		17:50	2-5	0-0	1-2	1	5	6	1	1	5	0	0	1	0	0	-1	Dead	Ball Re
Tear	n						4	2	6			0		0						
Tota	ls			24-59	9-26	4-9	11	23	34	22	14	61	11	13	5	4	2	-9		
													1	echi	nical	Fou	le··N	ONE		

3		FT%	3-6	50%
2	2 ^{nc}	FG%	12-29	41.4%
2		3PT%	5-14	35.7%
1		FT%	1-3	33.3%
7	GM	IFG%	24-59	40.7%
1		3PT%	9-26	34.6%
1		FT%	4-9	44.4%
1		Dead	Ball Rebo	ounds: 1, 0
9				

															icai	· oui	J	OIVE	
/irgir	nia - 70		Re	cord: 4-	0														
				FG	3P	FT	Re	bou	ınds	Fo	uls	ΤP	•	то	СТ	Blo	cks	+/-	ıſ
NO.	Name		Min	M-A	M-A	M-A	OR	DR	TOT	PF	FD	IP	AS	10	51	BS	BA	+/-	ŀ
1	Jayden Gardner	F	26:46	3-5	0-0	6-9	2	3	5	1	5	12	1	3	1	0	1	13	Н
21	Kadin Shedrick	F	19:21	2-3	0-0	3-4	1	5	6	2	2	7	1	2	0	1	0	7	Н
0	Kihei Clark	G	34:10	4-9	2-4	2-2	1	2	3	1	2	12	3	2	2	0	2	13	H
2	Reece Beekman	G	33:35	5-12	1-3	6-8	1	3	4	2	7	17	3	1	3	0	0	14	Н
4	Armaan Franklin	G	33:50	4-12	1-5	0-0	0	5	5	3	2	9	0	2	2	0	1	10	Н
5	Ben Vander Plas		24:10	0-3	0-3	8-9	2	8	10	2	4	8	2	1	0	0	0	1	Н
22	Francisco Caffaro		09:43	1-1	0-0	0-0	1	1	2	2	0	2	0	1	0	1	0	-3	П
11	Isaac McKneely		15:03	1-3	1-2	0-0	0	0	0	1	0	3	0	0	0	0	0	-7	Н
13	Ryan Dunn		03:22	0-0	0-0	0-0	0	1	1	0	0	0	0	0	0	0	0	-3	ľ
Tear	n						1	0	1			0		0					ı
Tota	ls			20-48	5-17	25-32	9	28	37	14	22	70	10	12	8	2	4	9	ı
							•						Te	chn	ical	Foul	s::N	ONE	

								· · · · · · · · · · · · · · · · · · ·
III	UVA	Dointo from		LIVA				
2 (481 40:40)	11 (2nd 0:10)			-	Period	by Pe	eriod S	
		Turnovers	9	19		1st	2nd	TOT
8(2 nd 4:49)	13(2 nd 0:18)	Paint	28	28				
1	0	Second Chance	11	10		31	30	61
	9	Fast Breaks	3	12	10/4	-00	44	70
08:23	25:25	Bench	22	13	UVA	29	41	70
	3 (1 st 10:49) 8(2 nd 4:49)	3 (1st 10:49) 11 (2 nd 0:18) 8(2 nd 4:49) 13(2 nd 0:18) 10 9	3 (1st 10:49) 11 (2nd 0:18) 8(2nd 4:49) 13(2nd 0:18) 10 9 Points from Turnovers Paint Second Chance Fast Breaks	3 (1 st 10:49) 11 (2 nd 0:18)	3 (1 ⁵¹ 10:49) 11 (2 ⁷⁴ 0:18) 7 (2 ⁷⁴ 0:19) 13 (2 ⁷⁴ 0:19) 14 (2 ⁷⁴ 0:19) 15 (2 ⁷⁴ 0:19) 17 (2 ⁷⁴ 0:19) 18 (2 ⁷⁴ 0:19) 19 (2 ⁷⁴ 0	3 (1*10.49) 11 (2**d* 0.18) 11 (2**d* 0.18) 12 (**m* o.18) 12 (**m* o.18) 13 (2**d* 0.18) 14 (2**d* o.18) 15 (2**d* o.18) 16 (2**d* o.18) 17 (2**d* o.18) 18 (2**d* o.18)	III	Online Points from III UVA Period by Period 5 Period 5

F 25:01 12-15 0-0 0-0 0-1 1-1 1-4

F 17:01

F 17:01 G 31:01 G 28:08 G 27:21 19:07 11:59 11:53

11:43

12:04 04:42

4-4 1-4 3-5 2-6 1-3 2-6 1-1 0-2 0-3 1-2

1-4 0-0 2-4 0-0 0-1 0-3 1-1

GAME 5 - NO. 5 VIRGINIA 72, MARYLAND EASTERN SHORE 45



NO. Name

Jayden Gardner
 Kadin Shedrick

Kihei Clark Reece Beekman Armaan Franklin

5 Ben Vander Plas 11 Isaac McKneely 22 Francisco Caffaro 13 Ryan Dunn 10 Taine Murray 12 Chase Coleman

Official Basketball Box Score - Final UMES at Virginia 11/25/22 John Paul Jones Arena, Charlottesville
No. 5 Virginia vs Maryland-Eastern Shore Men's Basketball

No. 5 virgina vs Marylano-Eastern Shore Men's Basketball Officials: Brian O'Connell, Tommy Morrissey, Dwayn														ne Gladden							
UMES	- 45		Rec	ord: 2-4																	
				FG	3P	FT	Re	bou	ınds	Fo	uls	ΤP	40	то	СТ	Blo	cks	+/-	Shoot	ing By Pe	eriod
NO.	Name		Min	M-A	M-A	M-A	OR	DR	TOT	PF	FD	11	AS	10	31	BS	BA	+/-	1st FG%	10-27	37.0%
12	Nathaniel Pollard, Jr.	F	24:38	3-7	0-0	3-3	2	4	6	3	3	9	1	1	1	0	1	-13	3PT%	1-9	11.1%
0	Ahamadou Fofana	G	23:22	4-9	0-2	0-0	0	0	0	3	0	8	0	2	0	0	0	-10	FT%	1-1	100%
2	Chace Davis	G	31:09	2-7	0-2	1-2	1	1	2	2	3	5	1	1	0	0	0	-22	2 nd FG%	9-28	32.1%
3	Zion Styles	G	23:13	5-12	1-2	0-0	2	2	4	3	2	11	0	2	1	0	2	-18	3PT%	2-9	22.2%
5	Da'Shawn Phillip	G	25:47	2-8	0-4	0-0	1	4	5	0	2	4	2	1	1	1	2	-28	FT%	3-4	75%
1	Donchevell Nugent		19:39	1-3	1-2	0-0	1	5	6	1	0	3	1	4	0	0	0	-3	GM FG%	19-55	34.5%
11	Kohen Thompson		19:53	1-2	1-2	0-0	0	2	2	3	0	3	1	1	0	0	0	-14	3PT%	3-18	16.7%
15	Glen Anderson		14:08	0-3	0-2	0-0	0	2	2	0	0	0	0	1	2	0	0	-15	FT%	4-5	80.0%
24	Troy Hupstead		09:28	1-3	0-1	0-0	0	0	0	1	0	2	0	0	0	1	0	-5	Dead	Ball Rebo	unds: 3, 0
10	Dionte Johnson		04:28	0-1	0-1	0-0	0	0	0	0	1	0	1	0	0	0	0	1			
13	Victory Naboya		02:48	0-0	0-0	0-0	0	0	0	0	0	0	0	0	0	0	0	-4			
23	Toby Nnadozie		01:27	0-0	0-0	0-0	0	0	0	0	0	0	0	0	0	0	0	-4			
Tear	n						1	1	2			0		2							
Tota	ls		19-55	3-18	4-5	8	21	29	16	11	45	7	15	5	2	5	-27				

_			
	Shootii	ng By Pe	riod
1	1st FG%	10-27	37.0%
3	3PT%	1-9	11.1%
)	FT%	1-1	100%
2	2 nd FG%	9-28	32.1%
3	3PT%	2-9	22.2%
3	FT%	3-4	75%
	GM FG%	19-55	34.5%
ŀ	3PT%	3-18	16.7%
5	FT%	4-5	80.0%
1	Dead	Ball Rebo	unds: 3, 0

Toby Nnadozie n		01:27	0-0 19-55		4-5	1 8	0 1 21	0 2 29	16	11	0 0 45	7	0 2 15 al Fo	5 ouls:	0 2 Fofa		-27 st6:48	
n		01:27				1	1	2	Ť	Ť	0	7	2					
		01:27	0-0	0-0	0-0	1	1	-	0	0		0		0	0	0	-4	
		01:27	0-0	0-0	0-0	0	0	0	0	0	0	0	0	0	0	U	-4	
																^	-4	
Victory Naboya		02:48	0-0	0-0	0-0	0	0	0	0	0	0	0	0	0	0	0	-4	
Dionte Johnson		04:28	0-1	0-1	0-0	0	0	0	0	1	0	1	0	0	0	0	1	
Troy Hupstead		09:28	1-3	0-1	0-0	0	0	0	1	0	2	0	0	0	1	0	-5	
Glen Anderson		14:08	0-3	0-2	0-0	0	2	2	0	0	0	0	1	2	0	0	-15	ı
Kohen Thompson		19:53	1-2	1-2	0-0	0	2	2	3	0	3	1	1	0	0	0	-14	ı
Donchevell Nugent		19:39	1-3	1-2	0-0	1	5	6	1	0	3	1	4	0	0	0	-3	k
Da'Shawn Phillip	G	25:47	2-8	0-4	0-0	1	4	5	0	2	4	2	1	1	1	2	-28	ı
Zion Styles	G	23:13	5-12	1-2	0-0	2	2	4	3	2	11	0	2	1	0	2	-18	ı
Chace Davis	G	31:09	2-7	0-2	1-2	1	1	2	2	3	5	1	1	0	0	0	-22	2
	Zion Styles Da'Shawn Phillip Donchevell Nugent Kohen Thompson Glen Anderson Troy Hupstead Dionte Johnson	Zion Styles G Da'Shawn Phillip G Donchevell Nugent Kohen Thompson Glen Anderson Troy Hupstead Dionte Johnson Victory Naboya	Zion Styles G 23:13 Da'Shawn Phillip G 25:47 Donchevell Nugent 19:39 Kohen Thompson 19:53 Glen Anderson 14:08 Troy Hupstead 09:28 Dionte Johnson 04:28 Victory Naboya 02:48	Zion Styles G 23:13 5-12 Da'Shawn Phillip G 25:47 2-8 Donchevell Nugent 19:39 1-3 Kohen Thompson 19:53 1-2 Glen Anderson 14:08 0-3 Troy Hupstead 09:28 1-3 Dionte Johnson 04:28 0-1 Victory Naboya 02:48 0-1	Zion Styles G 23:13 5-12 1-2 Da'Shawn Phillip G 25:47 2-8 0-4 Donchevell Nugent 19:39 1-3 1-2 Kohen Thompson 19:53 1-2 1-2 Glen Anderson 14:08 0-3 0-2 Troy Hupstead 09:28 1-3 0-1 Dionte Johnson 04:28 0-1 0-1 Victory Naboya 02:48 0-0 0-0	Zion Syles G 23.13 5.12 1.2 0.0 Da'Shawn Phillip G 25.47 2.8 0.4 0.7 Donchevell Nugent 19.39 1.3 1.2 1.0 Kohen Thompson 19.55 1.2 1.2 0.0 Glen Anderson 14.06 0.3 0.2 0.0 Troy Hupstead 09.28 1.3 0.1 0.0 Dionte Johnson 04.28 0.1 0.1 0.7 Victory Naboya 02.48 0.0 0.0 0.0	Zion Styles G 23:13 5:12 1.2 0.0 2 0.5 2 0.4 0.0 1	Zion Styles G 23:13 5-12 1-2 0-0 2 2 Da Shawn Phillip G 25:47 2-8 0-4 0-0 1 4 Donchevell Nugent 19:39 1-3 1-2 0-0 1 5 Kohen Thompson 19:53 1-2 1-2 0-0 0 2 Glen Anderson 10:48 0-3 0-2 0-0 0 2 Troy Hupstead 09:28 1-3 0-1 0-0 0 0 Dinte Johnson 04:28 0-1 0-1 0-0 0 0 Uctory Naboya 02:48 0-0 0-0 0-0 0 0	Zion Styles G 23:13 5-12 1-2 0-0 2 2 4 Da'Shawn Phillip G 25:47 2-8 0-4 0-0 1 4 5 Danchevell Nugent 19:39 1-3 1-2 0-0 1 5 6 Kohen Thompson 19:33 1-2 1-2 0-0 0 2 2 Glen Anderson 14:08 0-3 0-2 0-0 0 2 2 Troy Hupstead 09:28 1-3 0-1 0-0 0 0 0 Dionte Johnson 04:28 0-1 0-1 0-0 0 0 0 Victory Naboya 02:48 0-0 0-0 0-0 0 0 0	Zion Styles G 23:13 5-12 1-2 0-0 2 2 4 3 Da'Shawn Phillip G 25:47 2-8 0-4 0-1 1 4 5 Danchevell Nugent 19:39 1-3 1-2 0-0 1 4 5 6 Kohen Thompson 19:53 1-2 1-2 0-0 0 2 2 3 Glen Anderson 14:08 0-3 0-2 0-1 0 2 2 2 Troy Hupstead 09:28 1-3 0-1 0-0 0 0 0 0 Dionte Johnson 04:28 0-1 0-1 0-0 0 0 0 0 Victory Naboya 0-24 0-0 0-0 0-0 0 0 0 0	Zion Syles G 23:13 5-12 1-2 0-0 2 2 4 3 2 DaShawn Phillip G 25:47 2-8 0-4 0-1 1 4 5 0 0 Dachevell Hugent 19:39 1-3 1-2 0-1 1 5 6 1 0 Kohen Thompson 19:53 1-2 1-2 0-1 0 2 2 3 0 Glen Anderson 14:08 0-3 0-2 0 0 2 2 0 0 Troy Hupetead 09:28 1-3 0-1 0-1 0 0 0 0 1 0 Dionte Johnson 04:28 0-1 0-1 0-1 0 0 0 0 0 0 Victory Naboya 0-248 0-0 0-0 0 0 0 0 0 0	Zion Syles G 23:13 5-12 1-2 0-0 2 2 4 3 2 11 DaShawn Phillip G 25:47 2-8 0-4 0-1 1 4 5 0 2 4 Danchevelli Nugent 19:39 1-3 1-2 0-1 0 1 5 6 1 0 3 Kohen Thompson 19:53 1-2 1-2 0-1 0 2 2 3 0 3 Glen Anderson 14:08 0-3 0-2 0-0 0 2 2 0 0 0 Troy Hupstead 09:28 1-3 0-1 0-1 0-1 0 0 0 0 1 0 Dionte Johnson 04:28 0-1 0-1 0-1 0-1 0 0 0 0 0 0 0 0 Troy Hupstead 09:28 1-3 0-1 0-1 0-1 0-1 0-1 0-1 Troy Hupstead 09:28 1-3 0-1 0-1 0-1 0-1 0-1 0-1 Troy Hupstead 09:28 1-3 0-1 0-1 0-1 0-1 0-1 0-1 Troy Hupstead 09:28 1-3 0-1 0-1 0-1 0-1 0-1 0-1 Troy Hupstead 09:28 1-3 0-1 0-1 0-1 0-1 0-1 0-1 0-1 Troy Hupstead 09:28 1-3 0-1 0-1 0-1 0-1 0-1 0-1 0-1 Troy Hupstead 09:28 1-3 0-1	Zion Syles G 23:13 5-12 1-2 0-0 2 2 4 3 2 11 0 Da'Shawn Phillip G 25:47 2-8 0-4 0-0 1 4 5 6 1 0 3 Donchevelli Nugent 19:39 1-3 1-2 0-0 1 5 6 1 0 3 Kohen Thompson 19:53 1-2 1-2 0-0 0 2 2 3 0 3 Glen Anderson 14:08 0-3 0-2 0-0 0 2 2 0 0 0 Troy Hupstead 09:28 1-3 0-1 0-0 0 0 0 1 0 1 Dionte Johnson 04:28 0-1 0-1 0-0 0 0 0 0 0 0 Troy Hupstead 09:28 1-3 0-1 0-0 0 0 0 0 0 0 Troy Hupstead 09:28 1-3 0-1 0-0 0 0 0 0 0 0 Troy Hupstead 09:28 1-3 0-1 0-0 0 0 0 0 0 Troy Hupstead 09:28 1-3 0-1 0-0 0 0 0 0 0 Troy Hupstead 09:28 1-3 0-1 0-0 0 0 0 0 0 Troy Hupstead 09:28 1-3 0-1 0-0 0 0 0 0 0 Troy Hupstead 09:28 1-3 0-1 0-0 0 0 0 0 Troy Hupstead 09:28 1-3 0-1 0-1 0-1 0-1 Troy Hupstead 09:28 1-3 0-1 0-1 0-1 Troy Hupstead 09:28 1-3 0-1 0-1 0-1 Troy Hupstead 09:28 1-3 0-1 0-1 0-1 0-1 Troy Hupstead 09:28 1-3 0-1 0-1 0-1 0-1 0-1 Troy Hupstead 09:28 1-3 0-1 0-1 0-1 0-1 0-1 0-1 0-1 Troy Hupstead 09:28 1-3 0-1 0-1 0-1 0-1 0-1 0-1 0-1 0-1 0-1 Troy Hupstead 09:28 1-3 0-1	Zon Syles G 23:13 5:12 1:2 0:0 2 2 4 3 2 11 0 2 2 2 4 3 2 11 0 2 2 2 0 3 3 3 3 3 1 0 2 2 2 2 3 3 3 3 3 3	Zion Styles G 23:13 5-12 1-2 0-0 2 2 4 3 2 11 0 2 2 1 0 2 2 1 0 2 2 1 0 2 2 1 0 2 2 1 0 2 1 1 0 2 1 0 0 0 0 0 0 0 0 0	Zion Styles G 23:13 5-12 1-2 0-0 2-2 2-4 3-2 11 0-2 2-1 0-2 0-	Zion Styles G 23:13 5-12 1-2 0-0 2-2 2-4 3-2 11 0-2 2-1 0-2 2-2 0-	Zion Styles G 23:13 5-12 1-2 0-0 2 2 4 3 2 11 0 2 1 0 2 18 Da'Shawn Phillip G 25:47 2-8 0-4 0-0 1 4 5 6 1 0 3 1 4 0 0 0 3 Donchevell Nugent 19:39 1-3 1-2 0-0 1 5 6 1 0 3 1 4 0 0 0 3 Kohen Thompson 19:53 1-2 1-2 0-0 0 2 2 2 0 0 3 1 4 0 0 0 3 Kohen Thompson 19:53 1-2 1-2 0-0 0 2 2 3 0 3 1 4 0 0 0 1-4 Glen Anderson 14:08 0-3 0-2 0-0 0 2 2 0 0 0 0 1 0 0 1 0 0

5-5 3-3 2-2 0-0 0-1 0-0 0-0 0-0 1-2 0-0

1	Shooti	ng By Pe	riod
1	1st FG%	15-25	60.0%
ī	3PT%	2-5	40.0%
	FT%	8-10	80%
П	2 nd FG%	12-26	46.2%
	3PT%	3-10	30.0%
Т	FT%	5-8	62.5%
	GM FG%	27-51	52.9%
	3PT%	5-15	33.3%
	FT%	13-18	72.2%
Ш	Dead	Ball Rebo	unds: 1, 0

	OR	DR	TOT	PF	FD	IP	AS	10	31	BS	BA	+/-
	0	3	3	2	3	26	0	0	0	0	0	14
	3	0	3	0	4	13	1	1	3	2	0	23
	0	2	2	1	2	5	8	2	2	1	1	15
	0	5	5	0	2	9	2	2	4	1	0	27
	0	4	4	0	0	5	3	0	0	0	0	27
	3	4	7	3	3	2	2	0	1	0	0	4
	0	3	3	2	0	6	0	1	0	0	1	6
	1	1	2	1	1	2	0	1	0	0	0	9
	0	0	0	0	0	0	0	1	0	1	0	-2
	0	4	4	2	1	1	1	0	0	0	0	6
	0	0	0	0	0	3	1	1	0	0	0	6
	0	0	0			0		1				
8	7	26	33	11	16	72	18	10	10	5	2	27
							Te	chn	ical	Foul	s::N	ONE

	MES	UVA
Biggest lead	0 (1 st 20:00)	29 (2 nd 0:32)
Best Scoring Run	8(1 st 8:37)	10(1st 12:33)
Lead Changes		0
Times Tied		0
Time with Lead	00:00	39:30

Points from	MES	UVA
Turnovers	6	20
Paint	22	40
Second Chance	4	10
Fast Breaks	5	11
Bench	8	14

27-51 5-15 13-18 7 26 33 11 16 72

Period	by Pe	eriod S	corina
	1st	2nd	TOT
MES	22	23	45
UVA	40	32	72

GAME 6 - NO. 3 VIRGINIA 70, MICHIGAN 68



Virginia at Michigan 11/29/22 Crisler Center, Ann A 2022-23 Men's Basketball

Game Time: 9:30 PM Game Duration: 2:04 Attendance: 12,200

Officials:

Virgi	nia - 70	Re	cord: 6-	0																
			FG	3P	FT	Re	bou	nds	Fo	uls	TP	40	то	СТ	Blo	cks	+/-	Shootii	ng By Pe	riod
NO.	Name	Min	M-A	M-A	M-A	OR	DR	TOT	PF	FD	IP	AS	10	31	BS	BA	+/-	1st FG%	14-25	56.0%
1	Jayden Gardner	33:07	6-15	0-0	0-0	3	8	11	1	0	12	2	1	3	0	3	13	3PT%	2-5	40.0%
21	Kadin Shedrick	22:14	5-6	1-1	1-3	0	1	1	5	3	12	0	0	2	0	0	10	FT%	4-6	66.7%
0	Kihei Clark (38:02	4-9	1-2	7-8	0	2	2	1	5	16	4	1	1	0	2	8	2 nd FG%	13-28	46.4%
2	Reece Beekman (38:06	7-10	1-1	3-4	1	3	4	1	3	18	5	1	1	0	2	2	3PT%	2-3	66.7%
4	Armaan Franklin (25:58	1-6	0-2	0-2	0	4	4	2	1	2	0	1	0	0	2	8	FT%	8-13	61.5%
5	Ben Vander Plas	24:23	4-5	1-1	1-2	0	0	0	1	3	10	1	1	0	0	0	-10	GM FG%	27-53	50.9%
11	Isaac McKneely	09:39	0-1	0-1	0-0	0	0	0	1	0	0	0	1	0	0	0	-14	3PT%	4-8	50.0%
22	Francisco Caffaro	03:57	0-1	0-0	0-0	0	0	0	3	0	0	0	1	0	0	0	-4	FT%	12-19	63.2%
13	Ryan Dunn	04:34	0-0	0-0	0-0	0	1	1	0	0	0	0	0	0	0	0	-3	Dead	Ball Rebo	unds: 3, 0
Tear	n	•				2	0	2			0		0							
Tota	ls		27-53	4-8	12-19	6	19	25	15	15	70	12	7	7	0	9	2			

Michi	gan - 68		Red	ord: 5-2	2														
				FG	3P	FT	Re	bou	nds	Fo	uls	TP	40	то	СТ	Blo	cks	+/-	
NO.	Name		Min	M-A	M-A	M-A	OR	DR	TOT	PF	FD	IP	AS	10	31	BS	BA	+/-	1 ^s
5	Terrance Williams II	F	29:57	3-6	1-4	1-2	1	6	7	2	2	8	1	2	0	0	0	-3	
1	Hunter Dickinson	С	35:03	9-17	0-1	5-6	2	5	7	3	8	23	2	4	1	5	0	0	
2	Kobe Bufkin	G	35:01	4-8	1-3	2-2	0	4	4	1	2	11	2	1	1	2	0	-1	2 ⁿ
3	Jaelin Llewellyn	G	30:55	2-4	2-3	0-0	0	1	1	4	1	6	2	1	1	0	0	-2	
13	Jett Howard	G	36:07	6-11	3-7	0-0	1	2	3	2	0	15	2	0	0	1	0	6	
0	Dug McDaniel		09:05	0-0	0-0	0-0	0	1	1	2	1	0	0	2	0	0	0	0	G
25	Jace Howard		08:27	0-1	0-0	0-0	0	0	0	0	0	0	1	1	0	0	0	1	
32	Tarris Reed Jr.		04:57	1-1	0-0	0-0	1	1	2	0	1	2	0	1	0	1	0	-2	
15	Joey Baker		10:28	1-1	1-1	0-0	0	3	3	2	0	3	0	0	0	0	0	-9	
Tear	n			•	•	•	0	1	1			0		0					
Tota	ls			26-49	8-19	8-10	5	24	29	16	15	68	10	12	3	9	0	-2	
											F 1		15.		N-1-1		onda	4.50	

+/-		Shooti	ng By Pe	eriod
+/-	1 st	FG%	19-31	61.3%
ç		3PT%	7-13	53.8%
0		FT%	0-0	0%
-1	2 nd	FG%	7-18	38.9%
-2		3PT%	1-6	16.7%
6		FT%	8-10	80%
0	GM	FG%	26-49	53.1%
1		3PT%	8-19	42.1%
-2		FT%	8-10	80.0%
-9		Dead	Ball Rebo	unds: 1, 0

Technical Fouls: Dickinson 2nd11:50

Technical Fouls::NONE

	Virg	Mich
Biggest lead	7 (1 st 16:38)	11 (1 st 0:02)
Best Scoring Run	8(2 nd 7:25)	8(1 st 9:34)
Lead Changes	- 4	1
Times Tied	- 4	1
Time with Lead	10:23	25:16

oints from	Virg	Mich	Perio
ırnovers	12	8	
aint	44	24	\C
econd Chance	2	9	Virg
ast Breaks	0	2	Mich
ench	10	5	WICI

Period	by Pe	riod S	coring
	1st	2nd	TOT
Virg	34	36	70
Mich	45	23	68

GAME 7 - NO. 3 VIRGINIA 62, FLORIDA STATE 57



Official Basketball Box Score - Final Florida St. at Virginia

Florid	la St 57		Rec	ord: 1-9	(0-1)														
				FG	3P	FT	Re	bou	nds	Fo	uls	ΤP	40	то	ет	Blo	cks	+/-	ıſ
NO.	Name		Min	M-A	M-A	M-A	OR	DR	TOT	PF	FD	11-	AS	10	31	BS	BA	+/-	П
21	Cam'Ron Fletcher	F	26:02	1-7	0-2	0-0	2	5	7	2	1	2	1	1	1	1	2	0	П
24	Naheem McLeod	С	11:14	1-5	0-0	0-0	2	0	2	4	0	2	0	2	0	0	0	-8	П
4	Caleb Mills	G	27:35	2-8	0-2	3-3	0	2	2	1	4	7	4	2	0	1	4	-11	ıI
22	Darin Green Jr.	G	33:06	6-13	3-5	2-2	1	3	4	1	5	17	2	1	1	1	0	-6	П
35	Matthew Cleveland	G	36:12	5-11	0-1	1-1	4	6	10	1	1	11	1	1	1	0	3	-9	П
3	Cameron Corhen		27:30	2-9	0-1	1-1	2	1	3	3	3	5	0	2	0	0	1	1	П
1	Jalen Warley		20:03	2-4	1-1	2-2	1	3	4	5	2	7	3	3	1	0	0	6	П
12	Tom House		12:38	2-6	2-5	0-0	0	2	2	0	1	6	0	0	0	1	0	3	П
0	Chandler Jackson		05:40	0-1	0-1	0-0	0	0	0	2	0	0	1	0	0	0	0	-1	
Tear	n				•		4	2	6			0		1					
Tota	ls			21-64	6-18	9-9	16	24	40	19	17	57	12	13	4	4	10	-5	

	1 st FG%	7-28	25.0%
1	3PT%	3-9	33.3%
ı	FT%	5-5	100%
ı	2 nd FG%	14-36	38.9%
ı	3PT%	3-9	33.3%
	FT%	4-4	100%
	GM FG%	21-64	32.8%
	3PT%	6-18	33.3%
ı	FT%	9-9	100.0%
	Dead	Ball Rebo	ounds: 1, 0

													Te	chn	ical	Foul	s::N	ONE
Virgi	nia - 62		Re	cord: 7-	(1-0)													
				FG	3P	FT	Re	bou	nds	Fo	uls	TP	4.0	то	СТ	Blo	cks	+/-
NO.	Name		Min	M-A	M-A	M-A	OR	DR	TOT	PF	FD	IP	AS	10	51	BS	BA	+/-
1	Jayden Gardner	Т	23:29	5-9	0-0	0-0	5	2	7	2	1	10	0	3	2	2	1	9
21	Kadin Shedrick	F	23:50	1-3	0-0	1-2	2	4	6	4	5	3	0	0	0	4	1	17
0	Kihei Clark	G	35:27	4-9	1-3	9-10	1	2	3	0	4	18	3	3	1	0	0	6
2	Reece Beekman	G	31:08	1-7	0-3	5-6	0	4	4	3	3	7	5	1	0	1	1	2
4	Armaan Franklin	G	21:53	3-7	2-4	1-2	0	2	2	3	1	9	0	3	0	1	0	9
5	Ben Vander Plas		26:36	3-11	1-5	0-0	1	3	4	2	1	7	1	0	0	1	1	-6
11	Isaac McKneely		18:44	1-5	1-4	1-2	2	3	5	0	1	4	0	2	1	0	0	-4
22	Francisco Caffaro		03:48	0-0	0-0	0-0	1	1	2	0	0	0	0	0	0	0	0	-4
13	Ryan Dunn		15:05	0-0	0-0	4-4	0	5	5	3	3	4	0	0	0	1	0	-4
Tear	n	,					0	0	0			0		0				
Tota	ls			18-51	5-19	21-26	12	26	38	17	19	62	9	12	4	10	4	5

Biggest lead 4 (1st 1:29) 12 (2nd 11:16) Best Scoring Run 8(1st 1:29) 7(2nd 18:45)

30:19

Lead Changes

Shooti	ng By Pe	eriod
1st FG%	6-26	23.1%
3PT%	3-11	27.3%
FT%	6-8	75%
2 nd FG%	12-25	48.0%
3PT%	2-8	25.0%
FT%	15-18	83.3%
GM FG%	18-51	35.3%
3PT%	5-19	26.3%
FT%	21-26	80.8%

GAME 8 - NO. 3 VIRGINIA 55, JMU 50

NC44

Official Basketball Box Score - Final James Madison at Virginia

															Offi	cials:	Jamie	Luckie, Jeb Hart	ness, Just	in Porterfield
Jame	s Madison - 50	Re	cord: 7-	3																
			FG	3P	FT	Re	bou	nds	Fo	uls	f	AS	τ0	от.	Blo	cks	+/-	Shooti	ng By Pe	riod
NO.	Name	Min	M-A	M-A	M-A	OR	DR	TOT	PF	FD	IP	AS	10	51	BS	BA	+/-	1st FG%	8-29	27.6%
11	Justin Amadi F	21:22	2-3	0-0	2-2	4	2	6	2	1	6	0	0	0	0	1	-1	3PT%	4-12	33.3%
13	Mezie Offurum F	25:17	1-5	0-1	0-2	1	4	5	5	2	2	1	1	0	0	1	-9	FT%	0-0	0%
1	Noah Freidel G	24:59	2-7	2-4	3-3	1	4	5	4	1	9	0	2	3	0	2	6	2 nd FG%	7-26	26.9%
4	Vado Morse G	30:09	3-10	3-7	2-2	1	1	2	1	2	11	3	2	1	0	1	1	3PT%	3-11	27.3%
15	Takal Molson G	28:59	6-15	2-5	6-9	0	6	6	1	6	20	0	3	1	0	2	-7	FT%	13-18	72.2%
2	Tyree Ihenacho	18:13	0-2	0-2	0-0	2	3	5	1	0	0	1	3	1	1	0	-4	GM FG%	15-55	27.3%
25	Alonzo Sule	18:29	0-2	0-0	0-0	2	3	5	1	0	0	0	0	0	0	1	-3	3PT%	7-23	30.4%
5	Terrence Edwards	12:36	1-7	0-3	0-0	1	1	2	1	2	2	0	1	0	0	1	-4	FT%	13-18	72.2%
22	Julien Wooden	14:42	0-4	0-1	0-0	0	0	0	2	0	0	0	0	2	0	1	0	Dead	Ball Rebo	unds: 2, 0
0	Xavier Brown	05:14	0-0	0-0	0-0	0	0	0	3	0	0	0	0	0	0	0	-4			
Tear	n					1	4	5			0		0							
Tota	is		15-55	7-23	13-18	13	28	41	21	14	50	5	12	8	1	10	-5			

													16	cnni	cai	roui	SUN	JINE				
irgir	nia - 55		Rec	ord: 8-)																	
				FG	3P	FT	Re	bou	nds	Fo	uls	TD	AS	τ0	СТ.	Blo	cks			Shooti	ng By Pe	riod
NO.	Name	M	1in	M-A	M-A	M-A	OR	DR	TOT	PF	FD	IP	AS	10	51	BS	BA	+/-	1 st	FG%	11-27	40.7%
1	Jayden Gardner	F 32	2:23	5-7	0-0	4-8	2	6	8	2	6	14	0	1	2	2	0	1		3PT%	3-13	23.1%
21	Kadin Shedrick	F 24	1:59	1-3	0-1	0-0	0	5	5	2	1	2	1	1	1	4	0	2		FT%	2-5	40%
0	Kihei Clark (38	3:56	5-11	2-5	6-12	0	2	2	1	8	18	7	3	1	0	1	5	2 nd	FG%	8-18	44.4%
2	Reece Beekman	3 03	3:47	1-1	0-0	0-0	0	0	0	0	0	2	1	0	0	0	0	2		3PT%	2-8	25.0%
4	Armaan Franklin (3 26	3:14	3-8	2-5	0-0	0	3	3	4	0	8	2	1	1	0	0	5		FT%	10-19	52.6%
11	Isaac McKneely	25	5:57	1-6	1-5	1-2	1	1	2	0	4	4	1	1	1	0	0	-4	GM	FG%	19-45	42.2%
5	Ben Vander Plas	25	5:55	1-4	0-3	1-2	0	5	5	2	2	3	1	2	0	0	0	8		3PT%	5-21	23.8%
13	Ryan Dunn	18	3:40	2-5	0-2	0-0	0	5	5	3	0	4	0	0	0	3	0	5		FT%	12-24	50.0%
10	Taine Murray	03	3:09	0-0	0-0	0-0	0	0	0	0	0	0	1	0	0	1	0	1		Dead	Ball Rebo	unds: 7, 0
Tear	n						0	3	3			0		0								
Tota	lls			19-45	5-21	12-24	3	30	33	14	21	55	14	9	6	10	1	5				
										_												

/-		Shooti	ng By Pe	eriod
/-	15	FG%	11-27	40.7%
1		3PT%	3-13	23.1%
2		FT%	2-5	40%
5	2 ⁿ	d FG%	8-18	44.4%
5		3PT%	2-8	25.0%
		FT%	10-19	52.6%
4	GI	/I FG%	19-45	42.2%
3		3PT%	5-21	23.8%
5		FT%	12-24	50.0%
1		Dead	Ball Rebo	unds: 7, 0

Points from	FSU	UVA	Period	by P	eriod S	corina
Turnovers	12	14		1st	2nd	TOT
Paint	24	24			05	
Second Chance	11	8	FSU	22	35	57
Fast Breaks	14	2	UVA	21	41	62
Bench	18	15	OVA	4	71	UZ.

nts from	JMU	UVA	Period	by Po	eriod S	corin
novers	8	11		1st	2nd	TOT
nt	16	24	JMU	20		
ond Chance	7	2	JMU	20	30	50
t Breaks	8	5	UVA	27	28	55
nch	2	11	UVA	21	20	55

GAME 9 - NO. 5 HOUSTON 69, NO. 2 VIRGINIA 61

Official Basketball Box Score - Final Houston at Virginia 12/17/22 John Paul Jones Arena, Charlottesville No. 2 Virginia vs No. 5 Houston Men's Basketball

Officials: Ron Groover, Pat Driscoll, Brent Hampton

lous	ton - 69	Re	cord: 11	-1																	
			FG	3P	FT Rebounds		Fouls		TD	AS	то.	СТ	Blocks		Blocks		+/-		Shootir	ng By Per	riod
NO.	Name	Min	M-A	M-A	M-A	OR	DR	TOT	PF	FD	11	AS	10	31	BS	ВА	+/-	1 st	FG%	13-27	48.1%
13	J'Wan Roberts F	21:51	5-7	0-0	0-0	1	5	6	3	0	10	1	1	0	0	0	-6		3PT%	3-11	27.3%
25	Jarace Walker F	38:13	6-11	2-3	3-3	2	5	7	3	2	17	4	1	1	1	1	10		FT%	1-1	100%
0	Marcus Sasser G	38:53	4-14	3-10	2-3	0	0	0	1	4	13	3	0	3	0	1	5	2 nd	FG%	12-24	50.0%
1	Jamal Shead G	34:47	5-9	1-4	0-0	0	3	3	3	2	11	4	2	0	0	0	6		3PT%	5-10	50.0%
12	Tramon Mark G	36:54	3-6	2-2	5-6	1	5	6	0	4	13	3	1	0	0	1	7		FT%	10-12	83.3%
5	Ja'Vier Francis	03:38	1-1	0-0	1-1	0	0	0	1	1	3	0	0	0	0	0	1	GM	FG%	25-51	49.0%
21	Emanuel Sharp	09:26	0-2	0-2	0-0	0	1	1	1	0	0	0	1	0	0	0	6		3PT%	8-21	38.1%
32	Reggie Chaney	16:18	1-1	0-0	0-0	3	2	5	5	0	2	2	1	0	2	0	11		FT%	11-13	84.6%
Tear	n					0	2	2			0		1						Dead	Ball Rebou	unds: 1, 0
Tota	ls		25-51	8-21	11-13	7	23	30	17	13	69	17	8	4	3	3	8				
												_					0115				

_		
Techn	ical	Fouls::NONE

Virgi	nia - 61	Re	cord: 8-	1													
			FG	3P	FT	Re	bou	ınds	Fo	uls	TP	۸۵	то	ет	Blo	cks	+/-
NO.	Name	Min	M-A	M-A	M-A	OR	DR	TOT	PF	FD	ir.	AS	10	31	BS	BA	+/-
1	Jayden Gardner I	33:17	4-8	0-0	5-6	2	4	6	0	3	13	0	0	0	1	0	-11
21	Kadin Shedrick	28:49	7-8	0-0	2-2	2	1	3	3	2	16	1	1	0	1	0	4
0	Kihei Clark C	35:18	2-8	1-5	4-4	0	2	2	4	2	9	8	2	1	0	1	-2
2	Reece Beekman C	33:33	1-5	1-3	1-2	1	2	3	4	3	4	5	3	1	1	1	-4
4	Armaan Franklin C	24:10	3-6	2-3	2-2	0	6	6	1	5	10	0	1	0	0	0	-9
5	Ben Vander Plas	16:59	0-7	0-6	0-0	0	0	0	0	1	0	1	1	0	0	1	-9
11	Isaac McKneely	24:46	3-6	2-5	1-1	0	2	2	1	1	9	0	0	0	0	0	-2
13	Ryan Dunn	03:08	0-0	0-0	0-0	0	1	1	0	0	0	0	0	0	0	0	-7
Tear	n					1	2	3			0		2				
Tota	ıls		20-48	6-22	15-17	6	20	26	13	17	61	15	10	2	3	3	-8

	Shooti	ng By Pe	riod
1 st	FG%	9-22	40.9%
	3PT%	4-13	30.8%
	FT%	4-4	100%
2 nd	FG%	11-26	42.3%
	3PT%	2-9	22.2%
	FT%	11-13	84.6%
GM	FG%	20-48	41.7%
	3PT%	6-22	27.3%
	FT%	15-17	88.2%

Technical F	ouls::NONE

	HOU	UVA				
Biggest lead	11 (2 nd 14:37)	9 (1 st 16:27)				
Best Scoring Run	9(1 st 8:25)	9(1st 16:27)				
Lead Changes	3					
Times Tied	1					
Time with Lead	27:24	11:25				

Points from	HOU	UVA		Period	by Pe	eriod S	coring
Turnovers	9	12			1st	2nd	TOT
Paint	26	26	1				
Second Chance	6	9	1	HOU	30	39	69
Fast Breaks	5	2	1	UVA	26	35	61
Bench	5	9	1	UVA	26	35	ы

GAME 10 - NO. 22 MIAMI 66, NO. 6 VIRGINIA 64



Miami (FL) -

Official Basketball Box Score - Final Virginia at Miami (FL) 12/20/22 Watsco Center, Coral Gables 2022-23 Men's Basketball

Officials: Ted Valentine, Bill Covington Jr., Tony Henderson

Virgi	nia - 64		Re	cord: 8-	2 (1-1)													
				FG	3P	FT	Re	bou	nds	Fo	uls	TP	40	то	ст	Blo	cks	.,
NO.	Name		Min	M-A	M-A	M-A	OR	DR	TOT	PF	FD	IP	AS	10	31	BS	BA	+/-
1	Jayden Gardner	F	20:26	4-6	0-0	0-2	0	2	2	2	2	8	0	0	2	0	0	-19
21	Kadin Shedrick	F	10:43	1-2	0-0	0-0	0	1	1	2	0	2	0	1	0	1	0	-1
0	Kihei Clark	G	30:00	2-10	1-3	8-9	2	2	4	2	5	13	3	0	3	0	1	-6
2	Reece Beekman	G	34:31	5-9	0-1	0-1	2	7	9	3	2	10	9	4	0	0	2	4
4	Armaan Franklin	G	13:04	0-7	0-3	0-0	0	2	2	0	0	0	0	0	0	1	2	-24
5	Ben Vander Plas		27:18	7-13	4-9	2-3	2	2	4	3	4	20	2	1	0	0	1	11
11	Isaac McKneely		30:43	1-9	1-7	2-2	0	5	5	1	1	5	3	2	1	0	1	21
10	Taine Murray		08:54	1-1	0-0	0-0	0	1	1	1	1	2	0	1	0	0	0	-3
22	Francisco Caffaro		07:53	1-1	0-0	2-2	1	1	2	2	1	4	0	1	0	0	0	-6
13	Ryan Dunn		16:28	0-2	0-0	0-0	1	1	2	1	1	0	0	0	0	1	0	13
Tear	n						3	2	5			0		0				
Tota	ls			22-60	6-23	14-19	11	26	37	17	17	64	17	10	6	3	7	-2
															1	E	L N I	ONIE

ST	DIC	CNO	- /		Jilooti	ooting by Ferrou							
31	BS	BA	+/-	1 st	FG%	10-29	34.5%						
2	0	0	-19		3PT%	2-9	22.2%						
0	1	0	-1		FT%	4-4	100%						
3	0	1	-6	2 nd	FG%	12-31	38.7%						
0	0	2	4		3PT%	4-14	28.6%						
0	1	2	-24		FT%	10-15	66.7%						
0	0	1	11	GM	FG%	22-60	36.7%						
1	0	1	21		3PT%	6-23	26.1%						
0	0	0	-3		FT%	14-19	73.7%						
0	0	0	-6		Dead	Ball Rebo	unds: 3, 0						
0	1	0	13										

		roommour rouion.re
- 66	Record: 12-1 (3-0)	

			FG	3P	FT	Re	bou	nds	Fo	uls	TP	۸.	то	ст	Blo	cks	+/-
NO.	Name	Min	M-A	M-A	M-A	OR	DR	TOT	PF	FD	IP	AS	10	31	BS	BA	+/-
15	Norchad Omier F	26:30	3-8	0-1	4-4	5	3	8	5	3	10	0	4	2	4	0	8
2	Isaiah Wong G	36:57	7-13	2-3	8-9	1	5	6	3	6	24	5	3	0	0	2	5
11	Jordan Miller G	30:24	3-9	1-4	4-4	1	4	5	2	2	11	2	2	0	1	1	4
24	Nijel Pack G	36:10	4-10	1-4	1-2	0	3	3	0	1	10	1	2	0	0	0	-4
55	Wooga Poplar G	18:02	1-5	1-4	0-0	0	6	6	2	1	3	0	0	3	0	0	-2
4	Bensley Joseph	27:42	3-3	2-2	0-1	0	3	3	2	3	8	1	0	0	1	0	-7
1	Anthony Walker	06:18	0-2	0-1	0-0	0	0	0	0	0	0	0	0	0	0	0	-2
5	Harlond Beverly	03:52	0-2	0-2	0-0	0	0	0	0	0	0	1	0	0	0	0	8
0	AJ Casey	13:18	0-1	0-1	0-2	0	2	2	2	1	0	1	0	0	1	0	0
12	Favour Aire	00:47	0-0	0-0	0-0	0	0	0	1	0	0	0	0	0	0	0	0
Tear	n					2	2	4			0		0				
Tota	ls		21-53	7-22	17-22	9	28	37	17	17	66	11	11	5	7	3	2

-/-	ı		Snooti	ng by Pe	erioa
-/-	Ш	1 st	FG%	13-29	44.8%
8	Ш		3PT%	5-12	41.7%
5	Ш		FT%	5-5	100%
4	Ш	2 nd	FG%	8-24	33.3%
-4	Ш		3PT%	2-10	20.0%
-2	Ш		FT%	12-17	70.6%
-7	Ш	GM	FG%	21-53	39.6%
-2	Ш		3PT%	7-22	31.8%
8	Ш		FT%	17-22	77.3%
0	1		Dead	Roll Rohr	unde: 2 1

Technical Fouls::NONE TOT

	UVA	MIA	Point
Biggest lead	2 (1 st 19:37)	15 (2 nd 17:52)	Turno
Best Scoring Run	10(2 nd 8:54)	12(1st 15:31)	Paint
Lead Changes		1	Secor
Times Tied		1	Fast E
Time with Lead	00:34	38:48	Bench

nts from	UVA	MIA	Period by Period Scoring									
novers	11	3		1st	2nd	TOT						
nt	28	18	UVA	-	-00	0.4						
ond Chance	11	12	UVA	26	38	64						
t Breaks	0	9	MIA	36	30	66						
nch	31	8	WIA	36	30	99						

GAME 11 - NO. 13 VIRGINIA 66, UALBANY 46



Official Basketball Box Score - Final **UAlbany at Virginia** 12/28/22 John Paul Jones Arena, Charlottesville No. 13 Virginia vs UAlbany Men's Basketball

io. 13 virginia vs UAIbany Men's Basketbali	
	Officials: Lee Cassell, Paul Szelc, Jenna

			FG	3P	FT	Re	bou	ınds	For	uls	TP	40	то	ет	Blo	cks	+/-
NO.	Name	Min	M-A	M-A	M-A	OR	DR	TOT	PF	FD	11-	АЗ	10	31	BS	BA	+/-
1	Gerald Drumgoole Jr. F	31:19	2-12	1-7	2-2	0	4	4	2	В	7	0	1	0	0	4	-21
3	Trey Hutcheson F	27:20	3-7	1-5	0-0	1	4	5	2	0	7	0	0	1	2	0	-23
15	Jonathan Beagle F	34:16	4-6	0-2	1-3	1	4	5	3	2	9	4	3	0	0	0	-17
13	Sarju Patel G	24:08	1-3	0-2	1-2	0	2	2	0	1	3	0	0	0	1	0	-23
44	Marcus Jackson G	14:01	0-3	0-0	0-0	1	0	1	4	0	0	1	0	0	0	1	-2
4	Malik Edmead	23:30	2-7	1-1	4-4	0	1	1	3	2	9	3	2	1	0	1	-15
11	Tairi Ketner	06:12	0-2	0-0	0-0	0	1	1	1	0	0	0	2	0	0	1	-3
2	Da'Kquan Davis	28:44	4-11	3-9	0-0	0	6	6	1	1	11	1	0	1	0	0	2
10	Aaron Reddish	09:01	0-1	0-1	0-0	0	0	0	0	0	0	0	0	0	0	0	-1
14	Japannah Kellogg	01:29	0-0	0-0	0-0	1	0	1	0	0	0	0	0	0	0	0	3
Tear	n					2	2	4			0		2				
Tota	ls		16-52	6-27	8-11	6	24	30	16	9	46	9	10	3	3	7	-20

	1 st FG%	9-23	39.1%
1	3PT%	3-12	25.0%
3	FT%	3-4	75%
7	2 nd FG%	7-29	24.1%
3	3PT%	3-15	20.0%
	FT%	5-7	71.4%
5	GM FG%	16-52	30.8%
	3PT%	6-27	22.2%
	FT%	8-11	72.7%
	Dead	Ball Reb	ounds: 3, 0

	echr	ical	Eou	le…N	ONE	
ø	10	3	3	7	-20	
	2					
0	0	0	0	0	3	
0	0	0	0	0	- 1	

Official Basketball Box Score - Final Virginia at Georgia Tech	Ga Ga

NC44

GAME 12 - NO. 13 VIRGINIA 74, GEORGIA TECH 56

Bert Smith, Tommy Morrissey, Courtney Smith

															Oilic	idis. L	out on
Virgi	nia - 74	Re	cord: 1)-2 (2-1)													
			FG	3P	FT	Re	Rebounds	Fouls		Ŧ	AS	τ0	от.	Blo	cks		
NO.	Name	Min	M-A	M-A	M-A	OR	DR	TOT	PF	FD	IP	AS	10	31	BS	BA	+/-
1	Jayden Gardner F	22:01	7-12	0-0	0-0	0	2	2	2	0	14	1	1	1	0	0	13
21	Kadin Shedrick F	16:53	3-4	0-0	5-5	2	2	4	4	4	11	1	1	1	2	0	12
0	Kihei Clark G	30:34	6-9	2-3	1-3	1	1	2	1	3	15	8	3	3	0	1	19
2	Reece Beekman G	26:45	3-6	2-3	0-0	1	3	4	1	0	8	4	2	2	0	0	23
4	Armaan Franklin G	31:28	3-12	3-9	2-2	2	1	3	1	4	11	4	0	5	0	0	19
11	Isaac McKneely	24:28	3-5	3-5	0-0	1	3	4	2	0	9	2	3	0	0	0	2
5	Ben Vander Plas	21:04	1-3	0-1	1-2	1	5	6	0	3	3	0	0	2	0	0	11
22	Francisco Caffaro	05:46	0-1	0-0	0-0	0	0	0	1	0	0	0	0	0	0	0	8
13	Ryan Dunn	11:44	1-1	0-0	0-0	1	2	3	0	0	2	1	1	0	1	0	-3
10	Taine Murray	04:09	0-1	0-1	0-0	0	0	0	0	0	0	0	0	0	0	0	-4
12	Chase Coleman	02:34	0-0	0-0	1-2	0	0	0	1	1	1	0	0	0	0	0	-4
24	Tristan How	02:34	0-3	0-0	0-2	2	1	3	1	1	0	0	0	0	0	0	-6
Tear	Team					0	0	0			0		0				
Tota	ls		27-57	10-22	10-16	11	20	31	14	16	74	21	11	14	3	1	18

13-25 8-15 2-4 14-32 2-7 8-12	52.0% 53.3% 50% 43.8% 28.6% 66.7%
2-4 14-32 2-7	50% 43.8% 28.6%
14-32 2-7	43.8% 28.6%
2-7	28.6%
8-12	00 70/
	00.776
27-57	47.4%
10-22	45.5%
10-16	62.5%
	10-22

			FG	3P	FT	Re	bou	ınds	Fo	uls	TP	40	то	СТ	Blo	cks	+/-
NO.	Name	Min	M-A	M-A	M-A	OR	DR	TOT	PF	FD	11-	AS	10	31	BS	BA	+/-
1	Jayden Gardner F	27:15	7-11	0-0	2-3	3	4	7	0	2	16	0	0	0	2	1	19
5	Ben Vander Plas F	15:06	1-4	1-4	0-2	1	1	2	3	1	3	1	0	0	1	0	5
0	Kihei Clark G	26:41	3-4	1-1	1-2	0	4	4	1	2	8	10	2	2	0	1	25
4	Armaan Franklin G	31:08	7-13	3-6	3-3	1	1	2	0	3	20	0	1	0	2	0	36
11	Isaac McKneely G	27:56	2-7	0-3	1-1	0	3	3	2	1	5	2	1	1	0	1	9
21	Kadin Shedrick	22:00	3-6	0-0	2-2	1	5	6	1	3	8	1	0	1	1	0	18
10	Taine Murray	13:15	0-2	0-2	2-2	0	3	3	0	1	2	0	0	0	0	0	-6
13	Ryan Dunn	18:02	1-2	0-1	0-0	0	3	3	1	0	2	0	2	0	1	0	-5
22	Francisco Caffaro	13:27	1-1	0-0	0-5	0	2	2	1	3	2	0	1	0	0	0	5
12	Chase Coleman	05:10	0-2	0-1	0-0	0	0	0	0	0	0	1	0	0	0	0	-6
Team					2	4	6			0		1					
Tota	ls		25-52	5-18	11-20	8	30	38	9	16	66	15	8	4	7	3	20
												Te	chn	ical	Foul	eNC	JNE

3110	oung by F	eriou
1 st FG9	6 13-29	44.8%
3PT	% 1-7	14.3%
FT%	6-9	66.7%
2nd FG9	6 12-23	52.2%
3PT	% 4-11	36.4%
FT%	5-11	45.5%
GM FG%	25-52	48.1%
3PT	% 5-18	27.8%
FT%	11-20	55.0%
De	ad Ball Rebi	ounds: 4, 0

15	χ	4	/	3	20
Te	chni	ical	Fou	le::Ni	JNE

	ALB	UVA	Points from	Α
Biggest lead	4 (1 st 7:55)	28 (2 nd 4:30)	Turnovers	_
Best Scoring Run	8(1 st 7:55)	18(2 nd 17:17)		
Lead Changes		7	Second Chance	
Times Tied		3	Fast Breaks	
Time with Lead	03:32	32:32	Bench	2

oints from	ALB	UVA	l	Period	by Po	eriod S	corin
ırnovers	2	9	l		1st	2nd	TOT
aint	18	34	l	ALB	24	22	40
econd Chance	2	9		ALB	24	22	46
ast Breaks	2	14	ĺ	UVA	33	33	66
ench	20	14	ĺ	UVA	33	33	00

Technical Fouls::NONE

Geor	gia Tech - 56		Re	cord: 7-6	6 (0-3)																
				FG	3P	FT	Re	bou	ınds	Fo	uls	TP	•	то	СТ	Blo	cks	+/-	Shooti	ng By Pe	eriod
NO	Name		Min	M-A	M-A	M-A	OR	DR	TOT	PF	FD	IP	AS	10	51	BS	BA	+/-	1st FG%	9-20	45.0%
14	Jalon Moore	F	21:49	0-2	0-0	2-2	0	1	1	0	1	2	0	1	1	0	0	-23	3PT%	3-7	42.9%
24	Rodney Howard	С	27:54	4-6	0-0	0-0	1	4	5	1	0	8	1	4	1	0	0	-18	FT%	4-5	80%
0	Lance Terry	G	27:38	2-5	1-2	2-2	1	1	2	3	2	7	1	2	0	0	0	-11	2 nd FG%	11-25	44.0%
-1	Kyle Sturdivant	G	29:40	1-4	0-2	0-0	0	2	2	2	1	2	8	5	1	0	0	0	3PT%	4-9	44.4%
3	Dallan "Deebo" Coleman	G	33:54	2-6	1-3	1-2	0	4	4	3	2	6	1	4	0	0	0	-18	FT%	5-8	62.5%
4	Ja'von Franklin		22:20	5-9	0-0	1-4	5	4	9	2	5	11	0	1	1	0	2	3	GM FG%	20-45	44.4%
5	Deivon Smith		08:26	0-0	0-0	0-0	0	1	1	3	0	0	0	3	0	1	0	-15	3PT%	7-16	43.8%
13	Miles Kelly		28:19	6-13	5-9	3-3	0	1	1	2	3	20	0	3	2	0	1	-8	FT%	9-13	69.2%
Tea	m						1	4	5			0		0					Dead	Ball Rebo	unds: 1, 1
Tota	ils			20-45	7-16	9-13	8	22	30	16	14	56	11	23	6	1	3	-18			

-/-	1st FG%	9-20	45.0%
23	3PT%	3-7	42.9%
18	FT%	4-5	80%
11	2 nd FG%	11-25	44.0%
0	3PT%	4-9	44.4%
18	FT%	5-8	62.5%
3	GM FG%	20-45	44.4%
15	3PT%	7-16	43.8%
-8	FT%	9-13	69.2%
	Dead	Ball Reb	ounds: 1, 1
40			

	UVA	GaTech	Points from
Biggest lead	27 (2 nd 14:41)	0 (1 st 20:00)	Turnovers
Best Scoring Run	25(2 nd 14:41)	6(1 st 7:07)	Paint
Lead Changes	0		Second Cha
Times Tied	- 1		Fast Breaks
Time with Lead	39:17	00:00	Bench

ints from	UVA	GaTech	Period by	Peri	od So	orir
rnovers	30	17		1st	2nd	TO
int	28	24	UVA	36		74
cond Chance	10	4	UVA	36	38	/4
st Breaks	14	15	GaTech	05	04	56
nch	15	31	Garecn	25	31	20

od by	Peri	od So	coring
	1st	2nd	TOT
/A	36	38	74

GAME 13 - PITTSBURGH 68, NO. 11 VIRGINIA 65



Biggest le Best Scor Lead Char

Times Tie

Official Basketball Box Score - Final Virginia at Pittsburgh
01/03/23 Petersen Events Center, Pittsburgh
2022-23 Men's Basketball

NC44

Officials: Ted Valentine, Pat Driscoll, Matt Potter

Virgir	nia - 65	Red	cord: 10-	-3 (2-2)														
			FG	3P	FT	Re	bou	nds	Fo	uls	TP	40	то	ет	Blo	cks	+/-	
NO.	Name	Min	M-A	M-A	M-A	OR	DR	TOT	PF	FD	11-	AS	10	31	BS	BA	+/-	
1	Jayden Gardner	23:22	2-7	0-0	0-0	1	2	3	2	1	4	1	0	2	0	0	-4	
21	Kadin Shedrick	26:36	4-5	0-0	2-2	2	2	4	3	3	10	2	3	0	1	1	5	
0	Kihei Clark C	34:38	7-12	2-5	1-1	0	4	4	4	1	17	8	5	0	0	0	4	
2	Reece Beekman C	35:32	4-9	3-5	1-1	0	6	6	2	2	12	3	1	0	0	1	-6	
4	Armaan Franklin C	30:08	6-12	2-3	0-0	1	3	4	1	0	14	3	0	2	0	1	3	
5	Ben Vander Plas	21:57	1-4	0-3	0-0	1	0	1	2	1	2	0	0	2	0	0	-11	
11	Isaac McKneely	22:52	2-5	2-5	0-0	0	0	0	2	1	6	0	0	1	0	0	-8	
13	Ryan Dunn	04:55	0-1	0-0	0-0	1	1	2	2	0	0	0	1	0	0	0	2	
Tear	n		•			0	4	4			0		1					
Tota	ls		26-55	9-21	4-4	6	22	28	18	9	65	17	11	7	1	3	-3	

Shooti	ng By P	eriod
1st FG%	13-27	48.1%
3PT%	5-14	35.7%
FT%	2-2	100%
2 nd FG%	13-28	46.4%
3PT%	4-7	57.1%
FT%	2-2	100%
GM FG%	26-55	47.3%
3PT%	9-21	42.9%
FT%	4-4	100.0%

U	~	0	0			JF 1 /0	3-14	33.7 /0					
3	0	1	1	5		FT%	2-2	100%					
5	0	0	0	4	21	nd FG%	13-28	46.4%					
1	0	0	1	-6		3PT%	4-7	57.1%					
0	2	0	1	3		FT%	2-2	100%					
0	2	0	0	-11	G	M FG%	26-55	47.3%					
0	1	0	0	-8		3PT%	9-21	42.9%					
1	0	0	0	2		FT%	4-4	100.0%					
1						Dead	Ball Reb	ounds: 0,					
11	7	1	3	-3									
chr	chnical Fouls: NONE												

Pittsb	ittsburgh - 68 Record: 11-4 (4-0) FG 3P FT Rebounds Fouls Blocks																	
				FG	3P	FT	Re	bou	nds	Fo	uls	TP	AS	Τ0	СТ	Blo	cks	+/-
NO.	Name		Min	M-A	M-A	M-A	OR	DR	TOT	PF	FD	IP	AS	10	31	BS	BA	+/-
2	Blake Hinson	F	36:57	6-13	3-7	1-2	0	3	3	1	5	16	1	2	0	1	1	5
33	Federiko Federiko	С	33:24	4-6	0-0	0-0	6	5	11	2	2	8	2	1	1	0	0	5
0	Nelly Cummings	G	33:53	2-4	0-2	2-2	0	1	1	1	2	6	8	0	2	0	0	6
3	Greg Elliott	G	19:39	1-7	1-7	2-2	0	3	3	2	1	5	2	1	1	0	0	-3
11	Jamarius Burton	G	38:03	5-14	0-0	5-5	0	4	4	2	5	15	2	1	0	1	0	8
22	Nike Sibande		26:40	5-8	3-4	3-4	1	5	6	1	2	16	1	2	0	1	0	7
31	Jorge Diaz Graham		04:10	0-1	0-1	0-0	0	1	1	0	0	0	0	1	0	0	0	-8
5	Nate Santos		01:57	0-0	0-0	0-0	0	0	0	0	0	0	0	0	0	0	0	-5
25	Guillermo Diaz Graham		05:17	0-1	0-1	2-2	0	0	0	0	1	2	0	0	1	0	0	0
Tear	2	1	3			0		0										
Tota	ls			23-54	7-22	15-17	9	23	32	9	18	68	16	8	5	3	1	3
													Te	echn	ical	Foul	s::N	ONE

. 1	Shooti	ng By Pe	riod
+/-	1st FG%	8-25	32.0%
5	3PT%	3-11	27.3%
	FT%	4-5	80%
6	2 nd FG%	15-29	51.7%
-3 8 7	3PT%	4-11	36.4%
8	FT%	11-12	91.7%
	GM FG%	23-54	42.6%
-8	3PT%	7-22	31.8%
-5	FT%	15-17	88.2%
0	Dead	Ball Rebo	unds: 1, 0
3	Ī		

										Tec	hnical	Fouls::	N
	UVA	PITT	Point	s from		ΙΙVΔ	PITT	Б	avlad	hu D	aulad C	coring	i
ead	13 (1st 4:39)	6 (2 nd 0:03)				-		-	eriou		_		ı
	, ,	, ,	Turno	overs		12	21			1st	2nd	TOT	1
ring Run	8(1st 6:08)	14(2 nd 10:47)	Paint			24	24	Τ.					ì
nges		5	Seco	nd Chan	псе	11	11	ľ	JVA	33	32	65	ı
d		6	Fast I	Breaks		0	7	Τ,	PITT	23	45	68	ı
Lead	27:57	07:19	Benc	h		8	18	Ι'	-111	23	45	06	
			,					_		•			

GAME 14 - NO. 11 VIRGINIA 73, SYRACUSE 66

Official Basketball Box Score - Final **Syracuse at Virginia** 01/07/23 John Paul Jones Arena, Charlottesville 2022-23 Men's Basketball

																U	ericiai	s: Jam	e Lucke, Carer	De Armsu	ong, Jen
Syrac	cuse - 66	_	R	ecord:			_			_		_	_	_	_		_	_			
				FG	3P	FT			ınds	Fο	uls	ть	Aς	то	ст	Blo	cks	+/-		ng By Pe	
NO.	Name		Min	M-A	M-A	M-A	OR	DR	TOT	PF	FD		~		٠.	BS	BA	.,-	1st FG%	10-26	38.5
0	Chris Bell	F	15:53	3-3	2-2	0-0	0	0	0	5	0	8	0	0	0	0	0	-6	3PT%	2-5	40.0
2	John Bol Ajak	F	03:35	0-0	0-0	0-0	0	0	0	1	0	0	0	1	0	0	0	-8	FT%	4-4	100
14	Jesse Edwards	С	26:06	2-5	0-0	0-0	3	7	10	1	2	4	3	4	2	1	0	-13	2 nd FG%	14-28	50.0
3	Judah Mintz	G	35:22	7-14	1-1	3-4	0	4	4	3	9	18	3	4	1	0	2	-8	3PT%	6-9	66.7
11	Joseph Girard III	G	27:41	6-17	5-9	2-2	0	3	3	1	1	19	2	1	2	0	2	-8	FT%	6-11	54.5
1	Maliq Brown		36:25	3-6	0-0	4-6	3	5	8	4	3	10	0	3	2	1	2	1	GMFG%	24-54	44.4
5	Justin Taylor		23:27	3-7	0-2	1-2	1	1	2	1	1	7	2	1	2	1	0	-2	3PT% FT%	8-14 10-15	57.1 66.7
10	Symir Torrence		12:28	0-0	0-0	0-0	0	1	1	1	0	0	5	0	0	0	0	8		Sall Rebo	_
24	Quadir Copeland		01:07	0-0	0-0	0-0	0	0	0	0	0	0	0	1	0	0	0	-5	Dead B	all Reboi	unas: 3
55	Mounir Hima		13:54	0-2	0-0	0-1	1	5	6	3	1	0	0	1	0	4	0	6			
Tear	n						1	2	3			0		0							
Tota	als			24-54	8-14	10-15	9	28	37	20	17	66	15	16	9	7	6	-7			
													Te	chni	ical	Foul	ls: N	ONE			
/irgi	nia - 73		R	ecord:	11-3 (3	-2)															
				FG	3P	FT	Re	ebo	unds	Fo	ouls	ТВ	100	то	ет	Blo	ocks	+/-	Shootin	ng By Pe	eriod
NO.	Name		Min	M-A	M-A	M-A	OR	DR	TOT	PF	FD	''	~	10	31	BS	BA	''-	1st FG%	12-25	48.0
1	Jayden Gardner	F	26:54	4-11	0-0	2-3	1	2	3	2	4	10	0	0	0	0	3	8	3PT%	7-13	53.8
21	Kadin Shedrick	F	23:29	4-6	0-0	3-4	3	4	7	4	3	11	0	1	3	4	1	4	FT%	4-6	66.7
0	Kihei Clark	G	32:24	2-5	0-1	1-2	1	1	2	3	5	5	11	3	2	0	0	5	2 nd FG%	11-28	39.3
2	Reece Beekman	G	31:18	3-5	2-3	5-6	0	1	1	3	3	13	7	1	2	0	0	11	3PT%	5-13	38.5
4	Armaan Franklin	G	33:54	4-11	4-9	4-7	2	4	6	1	5	16	3	1	2	1	2	7	FT%	11-16	68.8
5	Ben Vander Plas		24:45	2-7	2-6	0-0	0	4	4	1	0	6	1	2	1	1	0	-1	GMFG%	23-53	43.4
11	Isaac McKneely		22:24	4-7	4-7	0-0	0	3	3	2	0	12	0	1	1	0	0	-2	3PT%	12-26	46.2

.,	Shootin	ng By Pe	eriod
T/-	1st FG%	12-25	48.0%
8	3PT%	7-13	53.8%
4	FT%	4-6	66.7%
5	2nd FG%	11-28	39.3%
11	3PT%	5-13	38.5%
7	FT%	11-16	68.8%
-1	GMFG%	23-53	43.4%
-2	3PT%		46.2%
3	FT%	15-22	68.2%
J	Dead B	all Rebo	unds: 2, 0
_			

21	Kadin Shedrick	k F	23:29	4-6	0-0	3-4	3	4	7	4	3	11	0	1	3	4	1	4	_
0	Kihei Clark	G	32:24	2-5	0-1	1-2	1	1	2	3	5	5	11	3	2	0	0	5	2 ^r
2	Reece Beekma	an G	31:18	3-5	2-3	5-6	0	1	1	3	3	13	7	1	2	0	0	11	
4	Armaan Frankl	lin G	33:54	4-11	4-9	4-7	2	4	6	1	5	16	3	1	2	1	2	7	١
5	Ben Vander Pla	as	24:45	2-7	2-6	0-0	0	4	4	1	0	6	1	2	1	1	0	-1	GI
11	Isaac McKneel	ly	22:24	4-7	4-7	0-0	0	3	3	2	0	12	0	1	1	0	0	-2	
22	Francisco Caff	faro	04:52	0-1	0-0	0-0	0	2	2	1	0	0	0	1	0	0	1	3	ш
Tea	m						0	2	2			0		0					
Tota	als			23-53	12-26	15-22	7	23	30	17	20	73	22	10	11	6	7	7	
													Te	chni	cal F	oul	s: N	ONE	
		SYR		UVA		Points	fue		- C	YR	U	//							_
Bigg	gest lead	0 (1 st 20:00) 23 (2 nd 15		Turno				17	2		Pe	riod		_		cori	
Poo							ver	s	_	_	-	-	\perp		1st	2	nd	TO	Τ.
	t Scoring Run	13 (2 14:50) 12 (2 ''~ 16:		Paint				20		8	۰	YR	26	1.	40	66	.
	d Changes		0			Secon	d C	han	ce	5	1 6		ı۳		20	1	40	00	1
Tim	es Tied		0			Fast B	rea	ks		4	1	9	Γ.	IVA	35	Т	20	73	П
Tim	e with Lead	00:00		39:26		Bench				17	1	8	Ľ	VΑ	35	L	38	/3	1

GAME 15 - NO. 13 VIRGINIA VS. NORTH CAROLINA

GAME 16 - NO. 13 VIRGINIA AT FLORIDA STATE

THE LAST TIME

VIRGINIA INDIVIDUALS

- Scored 30 points: Kyle Guy vs. Marshall (12/31/18)
- · Scored 40 points: Sean Singletary (41) at Miami (3/1/08)
- Two players with 20 points: Jay Huff (21) and Sam Hauser (21) vs. Syracuse (1/25/21)
- •Three players with 20 points: Chris Williams (27), Roger Mason, Jr. (22) and Donald Hand (20) vs. Duke (1/5/00)
- Four players with 20 points: Chris Williams (23), Donald Hand (22), Adam Hall (21) and Travis Watson (20) vs.Georgetown (3/15/00)
- A player with back-to-back 25-point games: Joe Harris, 26 vs. Virginia Tech (2/12/13), 27 at North Carolina (2/16/13)
- One player scored in double figures: Jayden Gardner (17) vs. North Carolina (3/10/22)
- No players scored in double figures: vs. Florida (3/18/17)
- Five players scored in double figures: Armaan Franklin (16), Reece Beekman (13), Isaac McKneely (12), Kadin Shedrick (11) Jayden Gardner (10) vs. Syracuse (1/7/23)
- Six players scored in double figures: Sean Singletary (27), Adrian Joseph (13), Jamil Tucker (13), Mamadi Diane (12), Calvin Baker (11) and Laurynas Mikalauskas (11) vs. Maryland (3/9/08)
- Seven players scored in double figures: Cornel Parker (20), Junior Burrough (15), Ted Jeffries (14), Cory Alexander (13), Jason Williford (12), Yuri Barnes (11) and Doug Smith (11) vs. Clemson (1/13/93)
- Had 15 rebounds: Mike Tobey (16) vs. Tennessee State (11/25/14)
- Had 20 rebounds: Mike Tobey (20) vs. Louisville (3/5/16)
- Had 25 rebounds: Bob Mortell (25) vs. Washington & Lee (2/27/60)
- Two players with 10 rebounds: Francisco Caffaro (12) and Jayden Gardner (10) at Notre Dame (1/29/22)
- Three players with 10 rebounds: Jay Huff (12), Kihei Clark (11) and Braxton Key (10) at Syracuse (11/6/19)
- **Double-Double:** Jayden Gardner (12 points, 11 rebounds) at Michigan (11/29/22)
- Two players had a double-double: Jayden Gardner (22 points, 10 rebounds) and Francisco Caffaro (11 points and 12 rebounds) at Notre Dame (1/29/22)
- Three players had a double-double: Jason Williford (10 pts, 15 rebs), Ted Jeffries (23 pts, 10 rebs), and Cornel Parker (11 pts, 11 rebs) at William & Mary (1/25/93)
- Double-Double with points and assists: Reece Beekman (11 points, 10 assists) vs. Baylor (11/18/22)
- Triple-Double: Ralph Sampson (15 pts, 22 rebs, 10 blks) vs. Old Dominion (12/29/79)
- Three Double-Doubles in a row: Sam Hauser [3] (13 pts, 10 rebs) at Notre Dame (12/30/20), (16 pts, 11 rebs) vs. Wake Forest (1/6/21), (17 pts, 10 rebs) at Boston College (1/9/21)
- **20 points and 20 rebounds:** Travis Watson (21 points, 20 rebounds) vs. Wofford (1/2/03)
- **20 points and 10 rebounds:** Jayden Gardner (22 points, 10 rebounds) at Notre Dame (1/29/22)
- 13 assists: Kihei Clark (13) vs. Navy (12/29/19)
- 11 assists: Kihei Clark (11) vs. Syracuse (1/7/23)
- •10 assists: Kihei Clark (11) vs. Syracuse (1/7/23)
- 5 blocked Shots: Kadin Shedrick (6) vs. Clemson (12/22/21)
- 5 steals: Reece Beekman (5) at Louisville (3/5/22)
- Led UVA in points, rebounds and assists: Sam Hauser (15 points, 9 rebounds, 3 assists) vs. Ohio (3/20/21)
- Hit a last second shot to win a game: Reece Beekman at Duke (2/7/22) [3-pointer with 1.1 seconds remaining]
- Played more than 40 minutes: Reece Beekman (45) at North Texas (3/20/22)
- · Played 40 minutes: Kihei Clark (40), vs. St. Bonaventure (3/22/22)

VIRGINIA TEAM

- Won in Overtime: 71-69 at North Texas (3/20/22)
- Lost in Overtime: 63-55 vs. Syracuse (1/11/20)
- · Played Two Overtimes: at Virginia Tech, 80-78 2 OT (2/12/17)
- Played Three Overtimes: vs. Georgetown, L 115-111 (3/15/00)
- Shot 70 percent for a half: 70.4% (19-27) vs. Austin Peay 1st Half (11/13/17)
- Shot 60 percent in a game: 60% (30-50) vs. Miami (2/5/22)
- Shot less than 30 percent in a game: 29.5% (13-44) vs. VCU (12/9/18)
- Shot 100 percent from the free throw line: 100% (3-3) vs. Miami (2/5/22) & (14-14) vs. NC State (2/24/21)
- Shot 90 percent from the free throw line: 91.3% (21-23) vs. Georgia Tech (2/12/22)
- Shot 70 percent from 3-point line: 72% (18-25) at Syracuse (3/4/19)
- \cdot Shot less than 30 percent in a half: 28% (7-25) in 1st Half vs. St. Bonaventure (3/22/22)
- Shot less than 20 percent in a half: 18.5% (5-27) in 1st Half vs. North Carolina (3/10/22)
- Shot 55 percent or better and lost: 58.5% (31-53) at North Carolina (2/16/13)
- Shot 50 percent or better and lost: 52.6% (30-57) vs. lowa (11/29/21)
- Attempted 50 FTs: 52 (made 34) vs. Howard (12/12/94)
- Attempted 35 3-pointers: 38 (11-38) vs. Va. Tech (2/10/18)
- Did Not Attempt a FT: 0 vs. Wisconsin (11/27/17)
- Made 30 FTs: 31 (31 of 36) vs. Tennessee (3/18/07)
- Made 15 3-pt FGs: 15 at Clemson (1/16/21)
- Failed to make a 3-pt FG: vs. Louisville (0 of 6) (3/9/22)
- Had 50 rebounds: 50 vs. JMU (11/10/19)
- · Had 25 assists: 26 vs. lowa State (3/25/16)
- Had 15 steals: 16 vs. NC State (2/24/08) • Had 10 blocks: 10 vs. JMU (12/6/22)
- Scored 50 pts in a half: 56 vs. Baylor, 2nd half (11/18/22)
- Scored 60 pts in a half: 60 vs. Gonzaga, 1st half (1/3/07)
- · Scored 70 pts in a half: 70 vs. Coastal Carolina, 2nd half (11/20/00)
- Scored 100 pts (ACC): 103 vs. Maryland (1/16/07)
- Scored 100 pts (non-conf): 100 vs. Marshall (12/31/18)
- Scored under 20 pts in 1st half: 17 vs. St. Bonaventure (3/22/22)
- Scored under 20 pts in 2nd half: 19 at North Carolina (2/18/17)
- Scored under 50 pts in a game: 43 vs. North Carolina (3/10/22)
- **Defeated top-5 opponent:** 86-79 vs. #5 Baylor (11/18/22)
- \cdot Defeated top-5 opponent on the road: 65-63 at #4 Duke (1/27/18)
- Defeated top-5 opponent at neutral site: 86-79 vs. #5 Baylor (11/18/22)
- Defeated top-ranked opponent: 86-73 vs. #1 North Carolina (1/30/86)
- Won when trailing by 16 points: Trailed 32-16 during 63-61 vs. Ohio State (11/30/16)
- Won when trailing by 17 points: Trailed 31-14 during 61-58 overtime win vs. Maryland (3/10/13)

OPPONENT INDIVIDUALS

- Scored 30 points: Buddy Boeheim (31), Syracuse (3/11/21)
- Scored 35 points: Carsen Edwards (42), Purdue (3/30/19)
- Scored 40 points: Carsen Edwards (42), Purdue (3/30/19)
- Scored 50 points: Len Chappell (50), Wake (2/12/62)
- Two players with 20 points: Jericole Hellems (21) and Tarquavion Smith (20) at NC State (1/22/22)
- Two players with 25 points: Corey Kispert (32) and Drew Timme (29) vs. Gonzaga (12/26/20)
- Three players with 20 points: Jordan McRae (21), Jarnell Stokes (20), Josh Richardson (20), at Tennessee (12/30/13)
- Two players with 30 points: Trevor Powell (31) and Tony Smith (31) at Marquette (2/3/90)
- \cdot No players scored in double figures: Lehigh (11/26/21)
- Five players scored in double figures: Jarace Walker (17), Marcus Sasser (13), Tramon Mark (13), Jamal Shead (11), J'Wan Roberts (10) vs. Houston (12/17/22)
- Six players scored in double figures: C.J. Harris (15), Ari Stewart (12), Travis McKie (12), J.T. Terrell (11), Ty Walker (11), Gary Clark (10), at Wake Forest (1/29/11)
- Seven players scored in double figures: Stanley Burrell (15), Drew Lavender (13), C.J. Anderson (12), B.J. Raymond (12), Josh Duncan (11), Charles Bronson (11) and Jason Love (10), at Xavier (1/3/08)
- **Double-Double:** Dominick Welch (10 points, 10 rebounds), St. Bonaventure (3/22/22)
- **Double-Double with points and assists:** Keifer Sykes (21 pts, 10 assts), at Green Bay (12/7/13)
- Two players had a double-double: Marvin Bagley III (30 pts, 14 rebs) & Wendell Carter Jr. (14 pts. 15 rebs), Duke (1/27/18)
- Player had 20 points and 20 rebounds: Armando Bacot (29 points, 22 rebounds). North Carolina (1/8/222)
- · Had 15 rebounds: Amando Bacot (16), North Carolina (2/20/20)
- · Had 20 rebounds: Armando Bacot (22), North Carolina (1/8/22)
- · Had 10 assists: Keifer Sykes (10), at Green Bay (12/7/13)
- 5 Blocked Shots: Moses Wright (5), Georgia Tech (1/23/21)
- **5 Steals:** Jordan Miller (7), Miami (2/5/22) & Jose Alvarado (6), Georgia Tech (1/23/21)
- Hit a last second shot to win a game: Matthew Cleveland, Florida State (2/26/22), 3-pointer at the end of regulation

OPPONENT TEAM

- Shot less than 30 percent in a game: 27.3% (15-55), JMU (12/6/22)
- Shot less than 30 percent in a game (ACC): 27.1% (13-48), Virginia Tech (1/4/20)
- Shot 60 percent in a game: 60% (30-50) at NC State (1/22/22)
- Shot 55 percent or better and lost: 55.3% (26-47), Cleveland State (11/25/09)
- Scored 100 pts: 106, Washington (11/22/10)
- Scored 90 pts in an ACC game: 93, North Carolina (2/16/13)
- Scored 60 nts in a half: 60 at Miami 2nd half (3/1/08)
- Scored 50 pts in a half: 54, vs. Gonzaga, 2nd half (12/26/21)
- Scored 45 pts in the first half: 45, at Florida State (2/15/21)
- Scored under 10 pts in 1st half: 7, at Pitt (2/24/18)
- \cdot Scored under 20 pts in 1st half: 19, Georgia Tech (2/12/22)
- Scored under 20 pts in 2nd half: 19, vs. Towson (11/25/20)
- Scored under 40 pts in a game: 39, vs. Virginia Tech (1/4/20)
- Had 25 assists: 27. at Xavier (1/3/08)
- · Had 15 steals: 15.VMI (11/16/08)
- Had 10 blocks: 10 at Maryland (3/5/11)
- Failed to make a 3-pt FG: Georgia Tech (1/22/15)

JOHN PAUL JONES ARENA RECORDS

VIRGINIA PLAYERS
Points: 40, J.R. Reynolds vs. Wake Forest, 1/21/07 Most 1st Half Points: 23, Sean Singletary vs. Virginia Tech, 1/16/08 Most 2nd Half Points: 26, Sylven Landesberg vs. Boston College, 2/4/09 Rebounds: 20, Mike Tobey vs. Louisville, 3/5/16 Field Goals: 14, Jayden Gardner vs. FDU, 12/18/21 Field Goal Attempts: 23, Sylven Landesberg vs. Boston College, 2/4/09 Field Goal Pct.: 1.000 (9-9), Mike Scott vs. Wake Forest, 2/8/12 3-Point Field Goals: 8, Mustapha Farrakhan vs. Howard, 1/4/11 3-Point FG Attempts: 12, Sean Singletary vs. Georgia Tech, 2/24/07 3-Point FG Pct.: 1.000 (5-5), Malcolm Brogdon vs. Boston College, 2/3/16 1.000 (5-5), Justin Anderson vs. Tennessee State, 11/25/14 1.000 (4-4), De'Andre Hunter vs. Coppin State, 11/16/18 1.000 (4-4), De'Andre Hunter vs. Miami, 2/26/14 1.000 (4-4), London Perrantes vs. Miami, 2/26/14 1.000 (4-4), Joe Harris vs. Hampton, 11/26/13 14, Sean Singletary vs. Hampton, 12/16/06 14, Sylven Landesberg vs. Florida State, 1/24/09
Free Throw Attempts:
1.000 (12-12), Malcolm Brogdon vs. Villanova, 12/19/15 Assists: 12, Ty Jerome vs. Virginia Tech, 1/15/19 Steals: 7, Sean Singletary vs. NC State, 2/24/08 Blocks: 10, by Jay Huff vs. Duke, 2/29/20
VIRGINIA TEAM
Most Points: 108 vs. Gonzaga, 1/3/07 Fewest Points: 38 vs. Wisconsin, 12/4/13 Most 1st Half: 60 vs. Gonzaga, 1/3/07 Fewest 1st Half: 15 vs. lowa State, 12/30/10 Most 2nd Half: 57 vs. Arizona, 11/12/06 Fewest 2nd Half: 15 vs. Duke, 2/16/11 Rebounds: 54 vs. UMES, 11/26/06 Field Goals: 43 vs. VMI, 11/16/08 Field Goal Attempts: 82 vs. UNC, 1/15/09 Field Goal Pct.: 667 (32-48) vs. Howard, 1/4/11 3-Pt. FG: 18 vs. Gonzaga, 1/3/07 3-Pt. FG Attempts: 38 vs. Virginia Tech, 2/10/18 3-Point FG Pct.: 727 (8-11) vs. North Texas, 11/20/12 Free Throws: 39 vs. Maryland, 1/16/07
FT Attempted: .49 vs. Maryland, 1/16/07 Fewest FT Attempted: 0 vs. Wisconsin, 11/27/17 Free Throw Pct: 1.000 (19-19) vs. Winthrop, 11/15/11
Assists:
Steals. 10 vs. No. State, 2/24/08 Blocks: 13 vs. Duke, 2/29/20 Most Turnovers: 21 vs. Longwood, 12/7/07 21 vs. Hampton, 12/19/07 Fewest Turnovers: 2 vs. Louisville, 2/7/15
MISCELLANEOUSBiggest Comeback:19 points vs. Arizona, 11/12/06Biggest Lead Given up in a Loss:14 points vs. Bradley, 3/26/08Largest Lead:59 vs. Coppin State, 11/16/1857 points vs. Grambling State, 11/22/16Biggest Deficit:38 points vs. Clemson, 2/7/08Largest Margin of Victory:57 vs. Coppin State, 11/16/1856 points vs. Grambling State, 11/22/16Largest Margin of Defeat:31 points vs. Clemson, 2/7/08
Overtime Games (Record):

OPPONENT PLAYERS
Points:
Most 1st Half Points:
Most 2nd Half Points:
Rebounds:
Field Goals:
Field Goal Attempts:
Field Goal Pct.:
3-Point Field Goals:
3-Pt. FG Attempts:
3-Pt. FG Pct.:
Free Throws Made:
FT Attempted:
FT Pct.:
1.000 (8-8), Sean Mosley, Maryland, 3/6/10
1.000 (7-7), Roy Devyn Marble, Iowa, 3/27/13
Assists:
Steals:
Blocks: 6, 2x, last by Mouhamadou Gueye, Stony Brook, 12/18/19
OPPONENT TEAM
Most Points:
Fewest Points:
Most 1st Half:
Fewest 1st Half:
Most 2nd Half:
Fewest 2nd Half:
Rebounds:
Field Goals:
Field Goal Attempts:
Field Goal Pct.:
3-Pt. FG:
3-Pt. FG Attempts:
3-Point FG Pct.:
Free Throws:
FT Attempted:
Free Throw Pct.:
Zero Free Throw Attempts: Miami, 2/5/22
Assists:
Steals:
Blocks:
10, North Carolina, 1/15/09
Most Turnovers:
Fewest Turnovers:
DECORD AT IOUN PAUL IONES ARENA

RECORD AT JOHN PAUL JONES ARENA

LONGEST WINNING STREAKS

24 games from 2/7/15 vs. Louisville through 11/30/16 vs. Ohio State 21 games from 12/21/13 vs. Northern lowa through 1/22/15 vs. Georgia Tech

LONGEST ACC WINNING STREAK

21 games from 1/6/13 vs. North Carolina through 1/22/15 vs. Georgia Tech

LONGEST LOSING STREAK

4 games from 2/6/10 vs. Wake Forest through 3/6/10 vs. Maryland



2022-23 Virginia Men's Basketball




0 · KIHEI CLARK Gr. · G · 5-10 · 167 Woodland Hills, Calif.



1 · JAYDEN GARDNER 5th Year · F · 6-6 · 233 Wake Forest, N.C.




2 · REECE BEEKMAN Jr. · G · 6-3 · 190 Milwaukee, Wis.



4 · ARMAAN FRANKLIN Sr. · G · 6-4 · 200 Indianapolis, Ind.




5 · BEN VANDER PLAS Gr. · F · 6-8 · 236 Ripon, Wis.



10 · TAINE MURRAY So. · G · 6-5 · 205 Auckland, N.Z.



11 · ISAAC MCKNEELY Fr. · G · 6-4 · 179 Poca, W.Va.



12 · CHASE COLEMAN Sr. · G · 5-10 · 165 Norfolk, Va.



13 · RYAN DUNN Fr. · G · 6-8 · 208 Freeport, N.Y.



21 · KADIN SHEDRICK R-Jr.. · F · 6-11 · 231 Raleigh, N.C.



22 · FRANCISCO CAFFARO R-Sr. · C · 7-1 · 254 Sante Fe, Argentina



23 · ISAAC TRAUDT Fr. · F · 6-10 · 229 Grand Island, Neb.



24 · TRISTAN HOW Jr. · F · 6-7 · 202 Virginia Beach, Va.



35 · LEON BOND III Fr. · G/F · 6-5 · 200 Wauwatosa, Wis.



TONY BENNETT Head Coach 14th Season



O KIHEI CLARK

Graduate Student • Guard • 5-10 • 167 Woodland Hills, Calif. • Taft Charter

2022-23 HIGHLIGHTS

- Cousy Award Preseason Top-20 Watch List
- Had 9 points, five assists and four rebounds vs. NCCU (11/7/22)
- Recorded eight points, seven assists and two steals vs. Monmouth (11/11/22)

- (11/11/22)
 Scored 12 points and had two steals vs. Illinois (11/20/22)
 Handed out a game-high eight assists vs. UMES (11/25/22)
 Scored 16 points at Michigan (11/29/22)
 Recorded game-high 18 points (9 of 10 FT) vs. FSU (12/3/22)
 Scored 18 points and dished seven assists vs. JMU (12/6/22)
 Registered nine points and eight assists vs. Houston (12/17/22)
 Tallied 13 points and three steals at Miami (12/20/22)
 Registered eight points and 10 assists, including his 600th career assist, in his school record 139th game vs. UAlbany (12/28/22)
 Team-highs in points (15) and assists (8) at Georgia Tech (12/31/22)
 Game-high 17 points and eight assists at Pitt (1/3/23)
- Game-high 17 points and eight assists at Pitt (1/3/23)
- Tallied a game-high 11 assists vs. Syracuse (1/7/23)

CLARK CAREER STATISTICS

				Field Go	als	3-Poir	nt	F-Thro	ws		Rebo	unds								Scoring		
SEASON	TEAM	GP-GS	MIN/AVG	FG-FGA	FG%	3FG-3FGA	3FG%	FT-FTA	FT%	OFF	DEF	TOT	AVG	PF-FO	Α	то	BLK	STL	PTS	AVG		
2018-19	UVa	38-20	1020/26.8	55-157	.350	29-85	.341	33-40	.825	16	73	89	2.3	52-0	97	39	0	28	172	4.5		
2019-20	UVa	30-30	1112/37.1	105-280	.375	36-96	.375	78-89	.876	11	114	125	4.2	54-0	176	105	3	37	324	10.8		
2020-21	UVa	25-23	850/34.0	85-207	.411	20-62	.323	47-64	.734	6	45	51	2.0	30-0	113	53	0	18	237	9.5		
2021-22	UVa	35-35	1263/36.1	117-302	.387	54-156	.346	61-78	.782	12	91	103	2.9	40-0	153	77	4	30	349	10.0		
2022-23	UVa	14-14	457/32.7	49-111	.441	18-44	.409	44-60	.733	7	30	37	2.6	21-0	88	31	1	20	160	11.4		
TOTA	AL	142-122	4702/33.1	411-1057	.389	157-443	.354	263-331	.795	52	353	405	2.9	197-0	627	305	8	133	1242	8.7		

Single Game Highs

Statistic	Value	
Points	25	vs Duke 02/23/22
Rebounds	11	at Syracuse 11/06/19
Assists	13	vs Navy 12/29/19
Steals	3	13 times
Blocks	1	8 times
FG Made	9	vs Duke 02/23/22
FG Attempts	16	vs Florida St. 02/26/22
3FG Made	6	vs Duke 02/23/22
3FG Attempts	11	vs Duke 02/23/22
FT Made	10	vs Boston College 02/01/22
FT Attempts	12	vs Kent St. 12/04/20, vs James Madison 12/06/22

CLARK 2022-23 GAME-BY-GAME

	nnonent Date GS M					3-Point	ers	Free tl	hrows	ı	Rebo	unds	5							
Opponent	Date	GS	MIN	FG-FGA	PCT	3FG-3FGA	PCT	FT-FTA	PCT	OFF	DEF	тот	AVG	PF	Α	то	BLK	STL	PTS	AVG
N.C. Central	11/07/2022	*	34:08	3-9	.333	2-6	.333	1-4	.250	0	2	2	2.0	1	5	2	0	0	9	9.0
Monmouth	11/11/2022	*	20:26	3-4	.750	2-3	.667	0-0	.000	1	0	1	1.5	1	7	0	0	2	8	8.5
vs Baylor	11/18/2022	*	35:23	3-8	.375	1-2	.500	0-0	.000	0	4	4	2.3	0	3	3	0	0	7	8.0
vs Illinois	11/20/2022	*	34:10	4-9	.444	2-4	.500	2-2	1.000	1	2	3	2.5	1	3	2	0	2	12	9.0
UMES	11/25/2022	*	31:01	1-4	.250	0-1	.000	3-3	1.000	0	2	2	2.4	1	8	2	1	2	5	8.2
at Michigan	11/29/2022	*	38:02	4-9	.444	1-2	.500	7-8	.875	0	2	2	2.3	1	4	1	0	1	16	9.5
Florida St.	12/03/2022	*	35:27	4-9	.444	1-3	.333	9-10	.900	1	2	3	2.4	0	3	3	0	1	18	10.7
James Madison	12/06/2022	*	38:56	5-11	.455	2-5	.400	6-12	.500	0	2	2	2.4	1	7	3	0	1	18	11.6
Houston	12/17/2022	*	35:18	2-8	.250	1-5	.200	4-4	1.000	0	2	2	2.3	4	8	2	0	1	9	11.3
at Miami (FL)	12/20/2022	*	30:00	2-10	.200	1-3	.333	8-9	.889	2	2	4	2.5	2	3	0	0	3	13	11.5
UAlbany	12/28/2022	*	26:41	3-4	.750	1-1	1.000	1-2	.500	0	4	4	2.6	1	10	2	0	2	8	11.2
at Georgia Tech	12/31/2022	*	30:34	6-9	.667	2-3	.667	1-3	.333	1	1	2	2.6	1	8	3	0	3	15	11.5
at Pittsburgh	01/03/2023	*	34:38	7-12	.583	2-5	.400	1-1	1.000	0	4	4	2.7	4	8	5	0	0	17	11.9
Syracuse	01/07/2023	*	32:24	2-5	.400	0-1	.000	1-2	.500	1	1	2	2.6	3	11	3	0	2	5	11.4
Totals		14	457:08	49-111	.441	18-44	.409	44-60	.733	7	30	37	2.6	21	88	31	1	20	160	11.4

Games Played	Minutes/ game	Points/ game	FG Pct	3FG Pct	FT Pct	Rebounds/ game	Assists/ game	Turnovers/ game	Assist/Turnover ratio	Steals/ game	Blocks/ game
14	32.7	11.4	44.1	40.9	73.3	2.6	6.3	2.2	2.8	1.4	0.1



JAYDEN GARDNER

Fifth Year • Forward • 6-6 • 233 Wake Forest, N.C. • Heritage • East Carolina

2022-23 HIGHLIGHTS • Preseason All-ACC second team

- Malone Award Preseason Top-20 Watch List
- Malone Award Preseason lop-20 Watch List
 Surpassed 2,000 career points with three points vs. NCCU (11/7/22)
 Recorded 12 points and five rebounds vs. Illinois (11/20/22)
 Scored game-high 26 points (12 of 15 FG) vs. UMES (11/22/22)
 Registered 12 points and 11 rebounds at Michigan (11/29/22)
 Tallied 14 points and eight rebounds vs. JMU (12/6/22)
 Netted 13 points along with six rebounds vs. Houston (12/17/22)
 Recorded 16 points and seven rebounds vs. UAlbany (12/28/22)
 Scored 14 points at Georgia Tech (12/31/22)

- Scored 14 points at Georgia Tech (12/31/22) Scored 10 points and grabbed 1,000th career rebound vs. Syracuse

GARDNER CAREER STATISTICS

				Field Go	als	3-Poir	nt	F-Thro	ws		Rebo	ounds							Sco	ring
SEASON	TEAM	GP-GS	MIN/AVG	FG-FGA	FG%	3FG-3FGA	3FG%	FT-FTA	FT%	OFF	DEF	TOT	AVG	PF-FO	Α	то	BLK	STL	PTS	AVG
2018-19	ECU	31-31	948/30.6	166-337	.493	2-10	.200	171-228	.750	93	169	262	8.5	88-3	39	75	14	24	505	16.3
2019-20	ECU	31-30	1066/34.4	223-428	.521	4-20	.200	160-218	.734	91	194	285	9.2	91-4	67	83	15	34	610	19.7
2020-21	ECU	19-18	665/35.0	123-257	.479	3-6	.500	98-133	.737	39	119	158	8.3	42-0	27	45	3	11	347	18.3
2021-22	UVa	35-35	1144/32.7	219-437	.501	3-14	.214	96-121	.793	80	143	223	6.4	74-0	50	52	13	18	537	15.3
2022-23	UVa	14-14	347/24.8	63-121	.521	0-0	.000	32-52	.615	26	48	74	5.3	22-0	8	11	7	14	158	11.3
TOTAL FO	R UVa	49-49	1491/30.4	282-558	.505	3-14	.214	128-173	.740	106	191	297	6.1	96-0	58	63	20	32	695	14.2
TOTA	AL.	130-128	4170/32.1	794-1580	.503	12-50	.240	557-752	.741	329	673	1002	7.7	317-7	191	266	52	101	2157	16.6

Single Game Highs

Statistic	Value	
Points	35	at UCF 01/13/19
Rebounds	20	at UCF 01/13/19
Assists	4	10 times
Steals	3	4 times
Blocks	3	vs Georgia Tech 02/12/22, at Miami (FL) 02/19/22
FG Made	14	vs Fairleigh Dickinson 12/18/21
FG Attempts	24	vs Temple 02/23/20
3FG Made	2	vs UCF 03/04/21, vs Iowa 11/29/21
3FG Attempts	4	vs SMU 01/11/20, vs Clemson 12/22/21
FT Made	16	vs App State 11/30/18
FT Attempts	19	vs App State 11/30/18

GARDNER 2022-23 GAME-BY-GAME

				Tota	al	3-Pointe	ers	Free th	rows	F	Rebo	unds	5							
Opponent	Date	GS	MIN	FG-FGA	PCT	3FG-3FGA	PCT	FT-FTA	PCT	OFF	DEF	тот	AVG	PF	Α	то	BLK	STL	PTS	AVG
N.C. Central	11/07/2022	*	19:41	0-4	.000	0-0	.000	3-5	.600	4	5	9	9.0	0	0	0	0	0	3	3.0
Monmouth	11/11/2022	*	15:46	3-7	.429	0-0	.000	3-4	.750	3	2	5	7.0	4	1	0	0	0	9	6.0
vs Baylor	11/18/2022	*	17:12	1-4	.250	0-0	.000	5-7	.714	0	3	3	5.7	2	2	2	0	1	7	6.3
vs Illinois	11/20/2022	*	26:46	3-5	.600	0-0	.000	6-9	.667	2	3	5	5.5	1	1	3	0	1	12	7.8
UMES	11/25/2022	*	25:01	12-15	.800	0-0	.000	2-5	.400	0	3	3	5.0	2	0	0	0	0	26	11.4
at Michigan	11/29/2022	*	33:07	6-15	.400	0-0	.000	0-0	.000	3	8	11	6.0	1	2	1	0	3	12	11.5
Florida St.	12/03/2022	*	23:29	5-9	.556	0-0	.000	0-0	.000	5	2	7	6.1	2	0	3	2	2	10	11.3
James Madison	12/06/2022	*	32:22	5-7	.714	0-0	.000	4-8	.500	2	6	8	6.4	2	0	1	2	2	14	11.6
Houston	12/17/2022	*	33:17	4-8	.500	0-0	.000	5-6	.833	2	4	6	6.3	0	0	0	1	0	13	11.8
at Miami (FL)	12/20/2022	*	20:26	4-6	.667	0-0	.000	0-2	.000	0	2	2	5.9	2	0	0	0	2	8	11.4
UAlbany	12/28/2022	*	27:15	7-11	.636	0-0	.000	2-3	.667	3	4	7	6.0	0	0	0	2	0	16	11.8
at Georgia Tech	12/31/2022	*	22:01	7-12	.583	0-0	.000	0-0	.000	0	2	2	5.7	2	1	1	0	1	14	12.0
at Pittsburgh	01/03/2023	*	23:22	2-7	.286	0-0	.000	0-0	.000	1	2	3	5.5	2	1	0	0	2	4	11.4
Syracuse	01/07/2023	*	26:54	4-11	.364	0-0	.000	2-3	.667	1	2	3	5.3	2	0	0	0	0	10	11.3
Totals		14	346:39	63-121	.521	0-0	.000	32-52	.615	26	48	74	5.3	22	8	11	7	14	158	11.3

Games Played	Minutes/ game	Points/ game	FG Pct	3FG Pct	FT Pct	Rebounds/ game	Assists/ game	Turnovers/ game	Assist/Turnover ratio	Steals/ game	Blocks/ game
14	24.8	11.3	52.1	0.0	61.5	5.3	0.6	0.8	0.7	1.0	0.5



2 REECE BEEKMAN

Junior • Guard • 6-3 • 190 Baton Rouge, La. • Scotlandville Magnet

2022-23 HIGHLIGHTS

- MVP of Continental Main Event in Las Vegas (11/20/21)
- ACC Player of the Week (11/21/22)

- ACC Player of the Week (11/21/22)

 Netted 10 points with five assists vs. NCCU (11/7/22)

 Had seven points and six assists vs. Monmouth (11/11/22)

 Recorded 10 points and 10 assists vs. Baylor (11/18/22)

 Registered 17 points and three steals vs. Illinois (11/20/22)

 Tallied nine points, five rebounds and four steals vs. UMES (11/25/22)

 Scored team-high 18 points at Michigan (11/29/22)

 Played four minutes before leaving with injury vs. JMU (12/6/22)

 Posted 10 points, nine rebounds and nine assists at Miami (12/20/22)

 Missed the UAlbany (12/28/22) game due to injury

 Tallied 12 points and six rebounds at Pitt (1/3/23)

 Recorded 13 points and seven rebounds vs. Syracuse (1/7/23)

- Recorded 13 points and seven rebounds vs. Syracuse (1/7/23)

BEEKMAN CAREER STATISTICS

					Field G	oals	3-Poi	nt	F-Thre	ows		Rebo	unds							Sco	ring
SEA	SON	TEAM	GP-GS	MIN/AVG	FG-FGA	FG%	3FG-3FGA	3FG%	FT-FTA	FT%	OFF	DEF	TOT	AVG	PF-FO	Α	то	BLK	STL	PTS	AVG
202	0-21	UVa	25-20	733/29.3	42-110	.382	9-37	.243	25-33	.758	5	66	71	2.8	37-0	75	29	10	30	118	4.7
202	1-22	UVa	35-35	1228/35.1	115-256	.449	22-65	.338	35-46	.761	15	121	136	3.9	62-2	181	50	25	73	287	8.2
202	2-23	UVa	13-13	377/29.0	40-89	.449	16-32	.500	31-38	.816	7	39	46	3.5	25-0	65	24	6	17	127	9.8
	TOTA	۱L	73-68	2339/32.0	197-455	.433	47-134	.351	91-117	.778	27	226	253	3.5	124-2	321	103	41	120	532	7.3

Single Game Highs

Statistic	Value	
Points	20	vs Clemson 12/22/21
Rebounds	12	at Louisville 03/05/22
Assists	11	vs Louisville 01/24/22
Steals	6	vs Navy 11/09/21
Blocks	2	9 times
FG Made	8	at Pittsburgh 01/19/22
FG Attempts	12	at North Carolina 01/08/22, vs Illinois 11/20/22
3FG Made	3	4 times
3FG Attempts	5	vs Clemson 12/22/21, at Pittsburgh 01/19/22, at Pittsburgh 01/03/23
FT Made	6	vs Illinois 11/20/22
FT Attempts	8	vs Illinois 11/20/22

BEEKMAN 2022-23 GAME-BY-GAME

				Tot	al	3-Point	ers	Free t	hrows	F	Rebo	unds	5							
Opponent	Date	GS	MIN	FG-FGA	PCT	3FG-3FGA	PCT	FT-FTA	PCT	OFF	DEF	тот	AVG	PF	A	то	BLK	STL	PTS	AVG
N.C. Central	11/07/2022	*	26:05	3-7	.429	2-3	.667	2-2	1.000	0	3	3	3.0	3	5	4	0	1	10	10.0
Monmouth	11/11/2022	*	21:27	2-7	.286	1-4	.250	2-2	1.000	1	1	2	2.5	2	6	1	2	2	7	8.5
vs Baylor	11/18/2022	*	33:32	2-6	.333	2-2	1.000	4-4	1.000	0	1	1	2.0	1	10	3	1	1	10	9.0
vs Illinois	11/20/2022	*	33:35	5-12	.417	1-3	.333	6-8	.750	1	3	4	2.5	2	3	1	0	3	17	11.0
UMES	11/25/2022	*	28:08	3-5	.600	1-1	1.000	2-2	1.000	0	5	5	3.0	0	2	2	1	4	9	10.6
at Michigan	11/29/2022	*	38:06	7-10	.700	1-1	1.000	3-4	.750	1	3	4	3.2	1	5	1	0	1	18	11.8
Florida St.	12/03/2022	*	31:08	1-7	.143	0-3	.000	5-6	.833	0	4	4	3.3	3	5	1	1	0	7	11.1
James Madison	12/06/2022	*	03:47	1-1	1.000	0-0	.000	0-0	.000	0	0	0	2.9	0	1	0	0	0	2	10.0
Houston	12/17/2022	*	33:33	1-5	.200	1-3	.333	1-2	.500	1	2	3	2.9	4	5	3	1	1	4	9.3
at Miami (FL)	12/20/2022	*	34:31	5-9	.556	0-1	.000	0-1	.000	2	7	9	3.5	3	9	4	0	0	10	9.4
at Georgia Tech	12/31/2022	*	26:45	3-6	.500	2-3	.667	0-0	.000	1	3	4	3.5	1	4	2	0	2	8	9.3
at Pittsburgh	01/03/2023	*	35:32	4-9	.444	3-5	.600	1-1	1.000	0	6	6	3.8	2	3	1	0	0	12	9.5
Syracuse	01/07/2023	*	31:18	3-5	.600	2-3	.667	5-6	.833	0	1	1	3.5	3	7	1	0	2	13	9.8
Totals		13	377:27	40-89	.449	16-32	.500	31-38	.816	7	39	46	3.5	25	65	24	6	17	127	9.8

Games Played	Minutes/ game	Points/ game	FG Pct	3FG Pct	FT Pct	Rebounds/ game	Assists/ game	Turnovers/ game	Assist/Turnover ratio	Steals/ game	Blocks/ game
13	29.0	9.8	44.9	50.0	81.6	3.5	5.0	1.8	2.7	1.3	0.5



4 ARMAAN FRANKLIN

Senior • Guard • 6-4 • 200 Indianapolis, Ind. • Cathedral • Indiana

2022-23 HIGHLIGHTS

- Scored game-high 21 points (4-7 3FGs) vs. NCCU (11/7/22) Set career highs in points (26), free throws (9) and free throw attempts (10) vs. Baylor (11/18/22)
 • Scored eight points vs. JMU (12/6/22)
- Scored 10 points vs. Houston (12/17/22)
- Tallied 20 points and career-high two blocked vs. UAlbany (12/28/22)
 Scored 11 points along with a career-high five steals at Georgia Tech

- Netted 14 points and four rebounds at Pitt (1/3/23) Scored team-high 16 points (4-9 3FG) vs. Syracuse (1/7/23)

FRANKLIN CAREER STATISTICS

				Field G	oals	3-Poir	nt	F-Thro	ws		Rebo	unds							Sco	ring
SEASON	TEAM	GP-GS	MIN/AVG	FG-FGA	FG%	3FG-3FGA	3FG%	FT-FTA	FT%	OFF	DEF	TOT	AVG	PF-FO	Α	то	BLK	STL	PTS	AVG
2019-20	IND	32-9	441/13.8	39-112	.348	17-64	.266	24-39	.615	2	50	52	1.6	43-0	41	30	3	8	119	3.7
2020-21	IND	22-20	664/30.2	87-203	.429	36-85	.424	40-54	.741	13	78	91	4.1	61-3	47	48	5	26	250	11.4
2021-22	UVa	35-34	1031/29.5	140-357	.392	53-179	.296	57-75	.760	11	86	97	2.8	71-0	49	43	9	35	390	11.1
2022-23	UVa	14-14	386/27.6	51-127	.402	29-70	.414	28-36	.778	8	44	52	3.7	22-0	17	13	5	15	159	11.4
TOTAL FO	OR UVa	49-48	1417/28.9	191-484	.395	82-249	.329	85-111	.766	19	130	149	3.0	93-0	66	56	14	50	549	11.2
TOT	AL	103-77	2521/24.5	317-799	.397	135-398	.339	149-204	.730	34	258	292	2.8	197-3	154	134	22	84	918	8.9

Single Game Highs

g.c -a		
Statistic	Value	
Points	26	vs Baylor 11/18/22
Rebounds	8	4 times
Assists	8	vs Western III. 11/05/19
Steals	5	at Georgia Tech 12/31/22
Blocks	2	vs UAlbany 12/28/22
FG Made	8	at Illinois 12/26/20, vs Georgia 11/22/21, vs Miami (FL) 02/05/22
FG Attempts	17	vs Northwestern 12/23/20
3FG Made	5	6 times
3FG Attempts	11	vs St. Bonaventure 03/22/22
FT Made	9	vs Baylor 11/18/22
FT Attempts	10	vs Baylor 11/18/22

FRANKLIN 2022-23 GAME-BY-GAME

				Tota	al	3-Pointe	ers	Free tl	rows	F	Rebo	unds	5							
Opponent	Date	GS	MIN	FG-FGA	PCT	3FG-3FGA	PCT	FT-FTA	PCT	OFF	DEF	тот	AVG	PF	Α	то	BLK	STL	PTS	AVG
N.C. Central	11/07/2022	*	34:52	5-9	.556	4-7	.571	7-8	.875	1	3	4	4.0	1	1	0	0	0	21	21.0
Monmouth	11/11/2022	*	18:22	3-6	.500	2-4	.500	0-0	.000	0	3	3	3.5	3	0	2	0	0	8	14.5
vs Baylor	11/18/2022	*	33:26	7-12	.583	3-6	.500	9-10	.900	1	3	4	3.7	2	1	1	0	3	26	18.3
vs Illinois	11/20/2022	*	33:50	4-12	.333	1-5	.200	0-0	.000	0	5	5	4.0	3	0	2	0	2	9	16.0
UMES	11/25/2022	*	27:21	2-6	.333	1-4	.250	0-0	.000	0	4	4	4.0	0	3	0	0	0	5	13.8
at Michigan	11/29/2022	*	25:58	1-6	.167	0-2	.000	0-2	.000	0	4	4	4.0	2	0	1	0	0	2	11.8
Florida St.	12/03/2022	*	21:53	3-7	.429	2-4	.500	1-2	.500	0	2	2	3.7	3	0	3	1	0	9	11.4
James Madison	12/06/2022	*	26:15	3-8	.375	2-5	.400	0-0	.000	0	3	3	3.6	4	2	1	0	1	8	11.0
Houston	12/17/2022	*	24:10	3-6	.500	2-3	.667	2-2	1.000	0	6	6	3.9	1	0	1	0	0	10	10.9
at Miami (FL)	12/20/2022	*	13:04	0-7	.000	0-3	.000	0-0	.000	0	2	2	3.7	0	0	0	1	0	0	9.8
UAlbany	12/28/2022	*	31:08	7-13	.538	3-6	.500	3-3	1.000	1	1	2	3.5	0	0	1	2	0	20	10.7
at Georgia Tech	12/31/2022	*	31:28	3-12	.250	3-9	.333	2-2	1.000	2	1	3	3.5	1	4	0	0	5	11	10.8
at Pittsburgh	01/03/2023	*	30:08	6-12	.500	2-3	.667	0-0	.000	1	3	4	3.5	1	3	0	0	2	14	11.0
Syracuse	01/07/2023	*	33:54	4-11	.364	4-9	.444	4-7	.571	2	4	6	3.7	1	3	1	1	2	16	11.4
Totals		14	385:48	51-127	.402	29-70	.414	28-36	.778	8	44	52	3.7	22	17	13	5	15	159	11.4

Games Played	Minutes/ game	Points/ game	FG Pct	3FG Pct	FT Pct	Rebounds/ game	Assists/ game	Turnovers/ game	Assist/Turnover ratio	Steals/ game	Blocks/ game
14	27.6	11.4	40.2	41.4	77.8	3.7	1.2	0.9	1.3	1.1	0.4



BEN VANDER PLAS

Graduate Student • Forward • 6-8 • 236 Ripon, Wis. • Ripon • Ohio University

2022-23 HIGHLIGHTS

- Recorded seven points and four rebounds in UVA debut vs. NCCU (11/7/22)
- Tallied 10 points, three rebounds and three assists vs. Monmouth (11/11/22)
- (11/1/22)
 Scored 14 points vs. Baylor (11/18/22)
 Tallied eight points and game-high 10 rebounds vs. Illinois (11/20/22)
 Scored 10 points at Michigan (11/29/22)
 Netted 20 points (4-9 3FG) at Miami (12/20/22)
 Scored 16 19 20th care rebound at Goograp Tech (12/21/21)

- Secured his 800th career rebound at Georgia Tech (12/31/22)

VANDER PLAS CAREER STATISTICS

				Field Go	als	3-Poi	nt	F-Thro	WS		Rebo	unds							Sco	ring
SEASON	TEAM	GP-GS	MIN/AVG	FG-FGA	FG%	3FG-3FGA	3FG%	FT-FTA	FT%	OFF	DEF	TOT	AVG	PF-FO	Α	TO	BLK	STL	PTS	AVG
2018-19	Ohio	31-1	718/23.2	94-231	.407	50-162	.309	29-41	.707	40	122	162	5.2	55-0	48	33	15	28	267	8.6
2019-20	Ohio	31-31	1022/33.0	183-372	.492	41-137	.299	80-135	.593	39	175	214	6.9	84-2	86	89	21	32	487	15.7
2020-21	Ohio	25-25	845/33.8	114-263	.433	51-146	.349	42-55	.764	19	126	145	5.8	60-1	94	58	15	36	321	12.8
2021-22	Ohio	35-35	1237/35.4	166-362	.459	67-198	.338	98-138	.710	40	197	237	6.8	81-3	107	63	16	62	497	14.2
2022-23	UVa	14-1	313/22.4	30-78	.385	15-51	.294	20-32	.625	11	41	52	3.7	22-0	18	9	5	8	95	6.8
TOTAL FO	R UVa	14-1	313/22.4	30-78	.385	15-51	.294	20-32	.625	11	41	52	3.7	22-0	18	9	5	8	95	6.8
TOTA	\L	136-93	4136/30.4	587-1306	.449	224-694	.323	269-401	.671	149	661	810	6.0	302-6	353	252	72	166	1667	12.3

Single Game Highs

Statistic	Value	
Points	30	vs Miami (OH) 02/15/22
Rebounds	13	at Central Mich. 02/16/19, at Western Mich. 01/04/20
Assists	10	vs Central Mich. 02/22/22
Steals	4	10 times
Blocks	2	12 times
FG Made	11	at Buffalo 01/14/20, vs Toledo 03/12/21
FG Attempts	20	at Buffalo 01/14/20
3FG Made	6	at Akron 03/02/19, vs Kent St. 01/07/22
3FG Attempts	11	at Bowling Green 03/01/22
FT Made	9	vs Miami (OH) 02/15/22, at NIU 03/04/22
FT Attempts	12	vs Central Mich. 03/09/20

VANDER PLAS 2022-23 GAME-BY-GAME

				Tota	al	3-Point	ers	Free th	rows		Rebo	unds	5							
Opponent	Date	GS	MIN	FG-FGA	PCT	3FG-3FGA	PCT	FT-FTA	PCT	OFF	DEF	тот	AVG	PF	Α	то	BLK	STL	PTS	AVG
N.C. Central	11/07/2022		22:52	2-5	.400	2-4	.500	1-2	.500	0	4	4	4.0	1	2	0	1	1	7	7.0
Monmouth	11/11/2022		19:11	3-4	.750	2-3	.667	2-3	.667	0	3	3	3.5	1	3	0	1	0	10	8.5
vs Baylor	11/18/2022		24:06	4-5	.800	2-3	.667	4-6	.667	0	2	2	3.0	1	1	1	0	1	14	10.3
vs Illinois	11/20/2022		24:10	0-3	.000	0-3	.000	8-9	.889	2	8	10	4.8	2	2	1	0	0	8	9.8
UMES	11/25/2022		19:07	1-3	.333	0-0	.000	0-1	.000	3	4	7	5.2	3	2	0	0	1	2	8.2
at Michigan	11/29/2022		24:23	4-5	.800	1-1	1.000	1-2	.500	0	0	0	4.3	1	1	1	0	0	10	8.5
Florida St.	12/03/2022		26:36	3-11	.273	1-5	.200	0-0	.000	1	3	4	4.3	2	1	0	1	0	7	8.3
James Madison	12/06/2022		25:55	1-4	.250	0-3	.000	1-2	.500	0	5	5	4.4	2	1	2	0	0	3	7.6
Houston	12/17/2022		16:59	0-7	.000	0-6	.000	0-0	.000	0	0	0	3.9	0	1	1	0	0	0	6.8
at Miami (FL)	12/20/2022		27:18	7-13	.538	4-9	.444	2-3	.667	2	2	4	3.9	3	2	1	0	0	20	8.1
UAlbany	12/28/2022	*	15:06	1-4	.250	1-4	.250	0-2	.000	1	1	2	3.7	3	1	0	1	0	3	7.6
at Georgia Tech	12/31/2022		21:04	1-3	.333	0-1	.000	1-2	.500	1	5	6	3.9	0	0	0	0	2	3	7.3
at Pittsburgh	01/03/2023		21:57	1-4	.250	0-3	.000	0-0	.000	1	0	1	3.7	2	0	0	0	2	2	6.8
Syracuse	01/07/2023		24:45	2-7	.286	2-6	.333	0-0	.000	0	4	4	3.7	1	1	2	1	1	6	6.8
Totals		1	313:29	30-78	.385	15-51	.294	20-32	.625	11	41	52	3.7	22	18	9	5	8	95	6.8

· · · · · ·											
Games Played	Minutes/ game	Points/ game	Pct		FT Pct	Rebounds/ game	Assists/ game	Turnovers/ game	Assist/Turnover ratio	Steals/ game	Blocks/ game
14	22.4	6.8	38.5	29.4	62.5	3.7	1.3	0.6	2.0	0.6	0.4



O TAINE MURRAY

Sophomore • Guard • 6-5 • 205 Auckland, N.Z. • Rosmini College

- **2022-23 HIGHLIGHTS** Netted seven points in 16 minutes vs. Monmouth (11/11/22)
- Played 12 minutes vs. UMES (11/25/22)
- Played three minutes vs. JMU (12/6/22)
- Scored two points in nine minutes of action at Miami (12/20/22) Played four minutes at Georgia Tech (12/31/22)

MURRAY CAREER STATISTICS

				Field G	ioals	3-Poir	nt	F-Thr	ows	ı	Rebo	und	5						Sco	ring
SEASON	TEAM	GP-GS	MIN/AVG	FG-FGA	FG%	3FG-3FGA	3FG%	FT-FTA	FT%	OFF	DEF	тот	AVG	PF-FO	A ·	го	BLK	STL	PTS	AVG
2021-22	UVa	19-0	143/7.5	13-33	.394	8-23	.348	4-8	.500	6	11	17	0.9	14-0	2	4	1	2	38	2.0
2022-23	UVa	7-0	60/8.5	4-13	.308	1-9	.111	3-4	.750	0	9	9	1.3	5-0	3	1	2	0	12	1.7
тот	AL	26-0	203/7.8	17-46	.370	9-32	.281	7-12	.583	6	20	26	1.0	19-0	5	5	3	2	50	1.9

Single Game Highs

Statistic	Value	
Points	14	vs Iowa 11/29/21
Rebounds	4	vs UMES 11/25/22
Assists	1	5 times
Steals	1	vs Radford 11/12/21, at NC State 01/22/22
Blocks	1	vs Pittsburgh 12/03/21, vs Monmouth 11/11/22, vs James Madison 12/06/22
FG Made	5	vs lowa 11/29/21
FG Attempts	7	vs lowa 11/29/21
3FG Made	4	vs Iowa 11/29/21
3FG Attempts	6	vs Iowa 11/29/21
FT Made	2	at Clemson 01/04/22, vs UAlbany 12/28/22
FT Attempts	2	5 times

MURRAY 2022-23 GAME-BY-GAME

				Tot	:al	3-Pointe	ers	Free tl	nrows	I	Rebo	unds	5							
Opponent	Date	GS	MIN	FG-FGA	PCT	3FG-3FGA	PCT	FT-FTA	PCT	OFF	DEF	тот	AVG	PF	Α	το ι	BLK	STL	PTS	AVG
N.C. Central	11/07/2022		02:13	0-0	.000	0-0	.000	0-0	.000	0	1	1	1.0	0	0	0	0	0	0	0.0
Monmouth	11/11/2022		16:04	3-6	.500	1-3	.333	0-0	.000	0	0	0	0.5	2	1	0	1	0	7	3.5
UMES	11/25/2022		12:04	0-3	.000	0-3	.000	1-2	.500	0	4	4	1.7	2	1	0	0	0	1	2.7
James Madison	12/06/2022		03:09	0-0	.000	0-0	.000	0-0	.000	0	0	0	1.3	0	1	0	1	0	0	2.0
at Miami (FL)	12/20/2022		08:54	1-1	1.000	0-0	.000	0-0	.000	0	1	1	1.2	1	0	1	0	0	2	2.0
UAlbany	12/28/2022		13:15	0-2	.000	0-2	.000	2-2	1.000	0	3	3	1.5	0	0	0	0	0	2	2.0
at Georgia Tech	12/31/2022		04:09	0-1	.000	0-1	.000	0-0	.000	0	0	0	1.3	0	0	0	0	0	0	1.7
Totals		0	59:48	4-13	.308	1-9	.111	3-4	.750	0	9	9	1.3	5	3	1	2	0	12	1.7

Games Played	Minutes/ game	Points/ game	Pct Pct		FT Pct	Rebounds/ game	Assists/ game	Turnovers/ game	Assist/Turnover ratio	Steals/ game	Blocks/ game
7	8.5	1.7	30.8	11.1	75.0	1.3	0.4	0.1	3.0	0.0	0.3



ISAAC MCKNEELY

Freshman • Guard • 6-4 • 179 Poca, W.Va. • Poca

2022-23 HIGHLIGHTS

- Scored three points in collegiate debut vs. NCCU (11/7/22) Game-high 15 points (4 of 6 3FG) vs. Monmouth (11/11/22)
- Tallied six points and three rebounds vs. UMES (11/25/22)

- Scored four points (3 of 5 3FG) along with four rebounds at Georgia
 Scored nine points (3 of 5 3FG) along with four rebounds at Georgia Tech (12/31/22)
- Drilled a pair of 3-pointers at Pitt (1/3/23)
- Scored 12 points on four 3-pointers vs. Syracuse (1/7/23)

MCKNEELY CAREER STATISTICS

				Field G	ioals	3-Poir	nt	F-Thr	ows		Rebo	unds	5						Sco	ring
SEASON	TEAM	GP-GS	MIN/AVG	FG-FGA	FG%	3FG-3FGA	3FG%	FT-FTA	FT%	OFF	DEF	тот	AVG	PF-FO	Α	то	BLK	STL	PTS	AVG
2022-23	UVa	14-1	296/21.1	26-73	.356	22-58	.379	7-11	.636	4	26	30	2.1	16-0	11	13	1	6	81	5.8
тот	AL	14-1	296/21.1	26-73	.356	22-58	.379	7-11	.636	4	26	30	2.1	16-0	11	13	1	6	81	5.8

Single Game Highs

	ì	
Statistic	Value	
Points	15	vs Monmouth 11/11/22
Rebounds	5	vs Florida St. 12/03/22, at Miami (FL) 12/20/22
Assists	3	at Miami (FL) 12/20/22
Steals	1	6 times
Blocks	1	vs N.C. Central 11/07/22
FG Made	5	vs Monmouth 11/11/22
FG Attempts	9	at Miami (FL) 12/20/22
3FG Made	4	vs Monmouth 11/11/22, vs Syracuse 01/07/23
3FG Attempts	7	at Miami (FL) 12/20/22, vs Syracuse 01/07/23
FT Made	2	at Miami (FL) 12/20/22
FT Attempts	3	vs Monmouth 11/11/22

MCKNEELY 2022-23 GAME-BY-GAME

				Tota	al	3-Pointe	ers	Free t	hrows		Rebo	unds	5							
Opponent	Date	GS	MIN	FG-FGA	PCT	3FG-3FGA	PCT	FT-FTA	PCT	OFF	DEF	тот	AVG	PF	Α	то	BLK	STL	PTS	AVG
N.C. Central	11/07/2022		22:42	1-4	.250	1-4	.250	0-0	.000	0	1	1	1.0	1	0	1	1	0	3	3.0
Monmouth	11/11/2022		27:36	5-8	.625	4-6	.667	1-3	.333	0	2	2	1.5	0	1	0	0	0	15	9.0
vs Baylor	11/18/2022		11:13	0-1	.000	0-0	.000	0-0	.000	0	0	0	1.0	1	2	0	0	0	0	6.0
vs Illinois	11/20/2022		15:03	1-3	.333	1-2	.500	0-0	.000	0	0	0	0.8	1	0	0	0	0	3	5.3
UMES	11/25/2022		11:59	2-6	.333	2-4	.500	0-0	.000	0	3	3	1.2	2	0	1	0	0	6	5.4
at Michigan	11/29/2022		09:39	0-1	.000	0-1	.000	0-0	.000	0	0	0	1.0	1	0	1	0	0	0	4.5
Florida St.	12/03/2022		18:44	1-5	.200	1-4	.250	1-2	.500	2	3	5	1.6	0	0	2	0	1	4	4.4
James Madison	12/06/2022		25:57	1-6	.167	1-5	.200	1-2	.500	1	1	2	1.6	0	1	1	0	1	4	4.4
Houston	12/17/2022		24:46	3-6	.500	2-5	.400	1-1	1.000	0	2	2	1.7	1	0	0	0	0	9	4.9
at Miami (FL)	12/20/2022		30:43	1-9	.111	1-7	.143	2-2	1.000	0	5	5	2.0	1	3	2	0	1	5	4.9
UAlbany	12/28/2022	*	27:56	2-7	.286	0-3	.000	1-1	1.000	0	3	3	2.1	2	2	1	0	1	5	4.9
at Georgia Tech	12/31/2022		24:28	3-5	.600	3-5	.600	0-0	.000	1	3	4	2.3	2	2	3	0	0	9	5.3
at Pittsburgh	01/03/2023		22:52	2-5	.400	2-5	.400	0-0	.000	0	0	0	2.1	2	0	0	0	1	6	5.3
Syracuse	01/07/2023		22:24	4-7	.571	4-7	.571	0-0	.000	0	3	3	2.1	2	0	1	0	1	12	5.8
Totals		1	296:02	26-73	.356	22-58	.379	7-11	.636	4	26	30	2.1	16	11	13	1	6	81	5.8

Games Played	Minutes/ game	Points/ game	FG Pct	3FG Pct	FT Pct	Rebounds/ game	Assists/ game	Turnovers/ game	Assist/Turnover ratio	Steals/ game	Blocks/ game
14	21.1	5.8	35.6	37.9	63.6	2.1	0.8	0.9	0.8	0.4	0.1



2 CHASE COLEMAN

Senior • Guard • 5-10 • 165 Norfolk, Va. • Maury

2022-23 HIGHLIGHTS

- Dished two assists in nine minutes vs. Monmouth (11/11/22)
- Scored three points in five minutes of action vs. UMES (11/25/22)
- Played five minutes vs. UAlbany (12/28/22)

 Made 1 of 2 free throws in three minutes at Georgia Tech (12/31/22)

COLEMAN CAREER STATISTICS

				Field C	Goals	3-Poir	nt	F-Thr	ows		Rebo	und	5						Sco	ring
SEASON	TEAM	GP-GS	MIN/AVG	FG-FGA	FG%	3FG-3FGA	3FG%	FT-FTA	FT%	OFF	DEF	тот	AVG	PF-FO	Α	то	BLK	STL	PTS	AVG
2019-20	UVa	17-0	87/5.1	5-18	.278	2-8	.250	0-0	.000	0	8	8	0.5	9-0	4	7	0	5	12	0.7
2020-21	UVa	5-0	7/1.4	1-1	1.000	0-0	.000	0-0	.000	0	1	1	0.2	1-0	0	0	0	0	2	0.4
2021-22	UVa	4-0	7/1.8	1-2	.500	0-1	.000	0-0	.000	0	0	0	0.0	0-0	0	2	0	1	2	0.5
2022-23	UVa	4-0	21/5.2	1-5	.200	1-3	.333	1-3	.333	0	0	0	0.0	2-0	4	2	0	0	4	1.0
TOTA	٩L	30-0	122/4.1	8-26	.308	3-12	.250	1-3	.333	0	9	9	0.3	12-0	8	11	0	6	20	0.7

Single Game Highs

Statistic	Value	
Points	3	vs Virginia Tech 01/04/20, vs Arizona St. 11/24/19, vs UMES 11/25/22
Rebounds	2	vs Massachusetts 11/23/19
Assists	2	vs Monmouth 11/11/22
Steals	1	6 times
FG Made	1	8 times
FG Attempts	3	vs James Madison 11/10/19, vs Arizona St. 11/24/19
3FG Made	1	vs Virginia Tech 01/04/20, vs Arizona St. 11/24/19, vs UMES 11/25/22
3FG Attempts	2	at Boston College 01/07/20, vs Arizona St. 11/24/19
FT Made	1	at Georgia Tech 12/31/22
FT Attempts	2	at Georgia Tech 12/31/22

COLEMAN 2022-23 GAME-BY-GAME

				Tota	al	3-Point	ers	Free th	rows	l	Rebo	unds					
Opponent	Date	GS	MIN	FG-FGA	PCT	3FG-3FGA	PCT	FT-FTA	PCT	OFF	DEF	TOT AVG	PF A	то	BLK	STL F	TS AVG
Monmouth	11/11/2022		08:30	0-1	.000	0-1	.000	0-1	.000	0	0	0.0	1 2	1	0	0	0.0
UMES	11/25/2022		04:42	1-2	.500	1-1	1.000	0-0	.000	0	0	0.0	0 1	1	0	0	3 1.5
UAlbany	12/28/2022		05:10	0-2	.000	0-1	.000	0-0	.000	0	0	0.0	0 1	0	0	0	0 1.0
at Georgia Tech	12/31/2022		02:34	0-0	.000	0-0	.000	1-2	.500	0	0	0.0	1 0	0	0	0	1 1.0
Totals		0	20:56	1-5	.200	1-3	.333	1-3	.333	0	0	0.0	2 4	2	0	0	4 1.0

Games Played	Minutes/ game	Points/ game	FG Pct	3FG Pct	FT Pct	Rebounds/ game	Assists/ game	Turnovers/ game	Assist/Turnover ratio	Steals/ game	Blocks/ game
4	5.2	1.0	20.0	33.3	33.3	0.0	1.0	0.5	2.0	0.0	0.0



3 RYAN DUNN

Freshman • Guard • 6-8 • 208 Freeport, N.Y. • Perkiomen School

2022-23 HIGHLIGHTS

- Tallied 13 points, six rebounds, three blocks and two steals in collegiate debut vs. Monmouth (11/11/22)
- Played 12 minutes vs. UMES (11/25/22)
- Scored four points (4 of 4 FT) and had five rebounds in 15 minutes vs. FSU (12/3/22)
- Recorded four points, five rebounds and three blocks in 18 minutes
- vs. JMU (12/6/22)

 Recorded two points, three rebounds and one block at Georgia Tech (12/31/22)

DUNN CAREER STATISTICS

				Field G	oals	3-Poi	nt	F-Thr	ows		Rebo	und	5						Sco	ring
SEASON 1	ГЕАМ	GP-GS	MIN/AVG	FG-FGA	FG%	3FG-3FGA	3FG%	FT-FTA	FT%	OFF	DEF	тот	AVG	PF-FO	Α	то	BLK	STL	PTS	AVG
2022-23	UVa	12-0	141/11.7	10-21	.476	2-6	.333	6-9	.667	4	25	29	2.4	14-0	3	5	11	2	28	2.3
TOTA	L	12-0	141/11.7	10-21	.476	2-6	.333	6-9	.667	4	25	29	2.4	14-0	3	5	11	2	28	2.3

Single Game Highs

Statistic	Value	
Points	13	vs Monmouth 11/11/22
Rebounds	6	vs Monmouth 11/11/22
Assists	2	vs Monmouth 11/11/22
Steals	2	vs Monmouth 11/11/22
Blocks	3	vs Monmouth 11/11/22, vs James Madison 12/06/22
FG Made	5	vs Monmouth 11/11/22
FG Attempts	6	vs Monmouth 11/11/22
3FG Made	1	vs Monmouth 11/11/22, vs Baylor 11/18/22
3FG Attempts	2	vs James Madison 12/06/22
FT Made	4	vs Florida St. 12/03/22
FT Attempts	4	vs Monmouth 11/11/22, vs Florida St. 12/03/22

DUNN 2022-23 GAME-BY-GAME

				Tot	al	3-Point	ers	Free th	rows		Rebo	unds	5							
Opponent	Date	GS	MIN	FG-FGA	PCT	3FG-3FGA	PCT	FT-FTA	PCT	OFF	DEF	тот	AVG	PF	Α	то	BLK S	STL I	PTS	AVG
Monmouth	11/11/2022		26:42	5-6	.833	1-1	1.000	2-4	.500	1	5	6	6.0	3	2	0	3	2	13	13.0
vs Baylor	11/18/2022		06:34	1-2	.500	1-1	1.000	0-1	.000	0	0	0	3.0	1	0	0	0	0	3	8.0
vs Illinois	11/20/2022		03:22	0-0	.000	0-0	.000	0-0	.000	0	1	1	2.3	0	0	0	0	0	0	5.3
UMES	11/25/2022		11:43	0-2	.000	0-1	.000	0-0	.000	0	0	0	1.8	0	0	1	1	0	0	4.0
at Michigan	11/29/2022		04:34	0-0	.000	0-0	.000	0-0	.000	0	1	1	1.6	0	0	0	0	0	0	3.2
Florida St.	12/03/2022		15:05	0-0	.000	0-0	.000	4-4	1.000	0	5	5	2.2	3	0	0	1	0	4	3.3
James Madison	12/06/2022		18:40	2-5	.400	0-2	.000	0-0	.000	0	5	5	2.6	3	0	0	3	0	4	3.4
Houston	12/17/2022		03:08	0-0	.000	0-0	.000	0-0	.000	0	1	1	2.4	0	0	0	0	0	0	3.0
at Miami (FL)	12/20/2022		16:28	0-2	.000	0-0	.000	0-0	.000	1	1	2	2.3	1	0	0	1	0	0	2.7
UAlbany	12/28/2022		18:02	1-2	.500	0-1	.000	0-0	.000	0	3	3	2.4	1	0	2	1	0	2	2.6
at Georgia Tech	12/31/2022		11:44	1-1	1.000	0-0	.000	0-0	.000	1	2	3	2.5	0	1	1	1	0	2	2.5
at Pittsburgh	01/03/2023		04:55	0-1	.000	0-0	.000	0-0	.000	1	1	2	2.4	2	0	1	0	0	0	2.3
Totals		0	140:57	10-21	.476	2-6	.333	6-9	.667	4	25	29	2.4	14	3	5	11	2	28	2.3

-											
Games Played	Minutes/ game	Points/ game	FG Pct	3FG Pct	FT Pct	Rebounds/ game	Assists/ game	Turnovers/ game	Assist/Turnover ratio	Steals/ game	Blocks/ game
12	11.7	2.3	47.6	33.3	66.7	2.4	0.3	0.4	0.6	0.2	0.9



KADIN SHEDRICK

RS Junior • Forward • 6-11 • 231 Holly Springs, N.C. • Holly Springs

2022-23 HIGHLIGHTS

- Tallied 10 points, seven rebounds, two steals and two blocks vs. NCCU (11/7/22)
- Scored nine points along with a game-high seven rebounds vs. Monmouth (11/11/22)
- Registered 17 points and two blocks vs. Baylor (11/18/22)
- Recorded 13 points (4-4 FG, 5-5 FT), three steals and two blocks vs. UMES (11/25/22)

- UNICS (11/25/22)
 Tallied 12 points (5-6 FG) and two steals at Michigan (11/29/22)
 Blocked four shots vs. FSU (12/3/22) and JMU (12/6/22)
 Scored team-high 16 points vs. Houston (12/17/22)
 Netted eight points and six rebounds vs. UAlbany (12/28/22)
- Had 11 points, four rebounds and two blocks at Georgia Tech (12/31/22)
- Reached double figures with 10 points at Pitt (1/3/23)
- Posted 10 points, seven rebounds, four blocks and three steals vs. Syracuse (1/7/23)

SHEDRICK CAREER STATISTICS

				Field G	oals	3-Poir	nt	F-Thro	ws		Rebo	unds	i						Sco	ring
SEASON	TEAM	GP-GS	MIN/AVG	FG-FGA	FG%	3FG-3FGA	3FG%	FT-FTA	FT%	OFF	DEF	TOT	AVG	PF-FO	Α	то	BLK	STL	PTS	AVG
2020-21	UVa	11-0	87/7.9	11-21	.524	0-1	.000	6-9	.667	12	12	24	2.2	14-0	3	6	4	2	28	2.5
2021-22	UVa	35-19	727/20.8	91-142	.641	0-1	.000	61-86	.709	55	123	178	5.1	97-2	8	31	67	20	243	6.9
2022-23	UVa	14-13	316/22.6	46-66	.697	1-3	.333	38-46	.826	20	43	63	4.5	40-2	11	14	26	18	131	9.4
тот	AL	60-32	1130/18.8	148-229	.646	1-5	.200	105-141	.745	87	178	265	4.4	151-4	22	51	97	40	402	6.7

Single Game Highs

Statistic	Value	
Points	20	at Louisville 03/05/22
Rebounds	13	at Miami (FL) 02/19/22
Assists	2	4 times
Steals	3	4 times
Blocks	6	vs Clemson 12/22/21
FG Made	8	at Duke 02/07/22, at Louisville 03/05/22
FG Attempts	9	at Louisville 03/05/22
3FG Made	1	at Michigan 11/29/22
3FG Attempts	1	5 times
FT Made	10	vs Radford 11/12/21
FT Attempts	10	vs Radford 11/12/21

SHEDRICK 2022-23 GAME-BY-GAME

				Tot	al	3-Point	ers	Free t	hrows	F	Rebo	unds	5							
Opponent	Date	GS	MIN	FG-FGA	PCT	3FG-3FGA	PCT	FT-FTA	PCT	OFF	DEF	тот	AVG	PF	Α	то	BLK	STL	PTS	AVG
N.C. Central	11/07/2022	*	27:15	3-6	.500	0-1	.000	4-4	1.000	2	5	7	7.0	3	2	0	2	2	10	10.0
Monmouth	11/11/2022	*	20:54	2-4	.500	0-0	.000	5-6	.833	2	5	7	7.0	2	0	1	1	3	9	9.5
vs Baylor	11/18/2022	*	32:16	6-6	1.000	0-0	.000	5-7	.714	0	3	3	5.7	5	1	2	2	2	17	12.0
vs Illinois	11/20/2022	*	19:21	2-3	.667	0-0	.000	3-4	.750	1	5	6	5.8	2	1	2	1	0	7	10.8
UMES	11/25/2022	*	17:01	4-4	1.000	0-0	.000	5-5	1.000	3	0	3	5.2	0	1	1	2	3	13	11.2
at Michigan	11/29/2022	*	22:14	5-6	.833	1-1	1.000	1-3	.333	0	1	1	4.5	5	0	0	0	2	12	11.3
Florida St.	12/03/2022	*	23:50	1-3	.333	0-0	.000	1-2	.500	2	4	6	4.7	4	0	0	4	0	3	10.1
James Madison	12/06/2022	*	24:59	1-3	.333	0-1	.000	0-0	.000	0	5	5	4.8	2	1	1	4	1	2	9.1
Houston	12/17/2022	*	28:49	7-8	.875	0-0	.000	2-2	1.000	2	1	3	4.6	3	1	1	1	0	16	9.9
at Miami (FL)	12/20/2022	*	10:43	1-2	.500	0-0	.000	0-0	.000	0	1	1	4.2	2	0	1	1	0	2	9.1
UAlbany	12/28/2022		22:00	3-6	.500	0-0	.000	2-2	1.000	1	5	6	4.4	1	1	0	1	1	8	9.0
at Georgia Tech	12/31/2022	*	16:53	3-4	.750	0-0	.000	5-5	1.000	2	2	4	4.3	4	1	1	2	1	11	9.2
at Pittsburgh	01/03/2023	*	26:36	4-5	.800	0-0	.000	2-2	1.000	2	2	4	4.3	3	2	3	1	0	10	9.2
Syracuse	01/07/2023	*	23:29	4-6	.667	0-0	.000	3-4	.750	3	4	7	4.5	4	0	1	4	3	11	9.4
Totals		13	316:20	46-66	.697	1-3	.333	38-46	.826	20	43	63	4.5	40	11	14	26	18	131	9.4

Games Played	Minutes/ game	Points/ game	FG Pct	3FG Pct	FT Pct	Rebounds/ game	Assists/ game	Turnovers/ game	Assist/Turnover ratio	Steals/ game	Blocks/ game
14	22.6	9.4	69.7	33.3	82.6	4.5	0.8	1.0	0.8	1.3	1.9



22 FRANCISCO CAFFARO

RS Senior • Center • 7-1 • 254 Santa Fe, Argentina • NBA Global Academy

2022-23 HIGHLIGHTS

- Tallied 10 points and four rebounds vs. NCCU (11/7/22)
 Missed Monmouth game due to participation with Argentina National
- Feam at World Cup qualifier in the Dominican Republic on Nov. 10

 Scored nine points along with six rebounds for Argentina in a World Cup qualifier vs. the Dominican Republic on Nov. 10
- Recorded four points and two rebounds at Miami (12/20/22)
 Missed the Pitt game (1/3/23) with a foot injury

CAFFARO CAREER STATISTICS

				Field G	oals	3-Poi	nt	F-Thre	ows		Rebo	unds	,						Sco	ring
SEASON	TEAM	GP-GS	MIN/AVG	FG-FGA	FG%	3FG-3FGA	3FG%	FT-FTA	FT%	OFF	DEF	TOT	AVG	PF-FO	Α	то	BLK	STL	PTS	AVG
2019-20	UVa	20-2	150/7.5	9-17	.529	0-0	.000	10-15	.667	10	14	24	1.2	24-0	0	9	5	2	28	1.4
2020-21	UVa	17-0	117/6.9	6-12	.500	0-0	.000	8-10	.800	9	12	21	1.2	16-0	2	7	1	0	20	1.2
2021-22	UVa	35-16	620/17.7	55-105	.524	0-0	.000	41-68	.603	55	107	162	4.6	79-3	8	32	11	7	151	4.3
2022-23	UVa	10-0	78/7.8	8-11	.727	0-0	.000	6-12	.500	7	11	18	1.8	15-0	1	6	1	0	22	2.2
тот	AL	82-18	965/11.8	78-145	.538	0-0	.000	65-105	.619	81	144	225	2.7	134-3	11	54	18	9	221	2.7

Single Game Highs

Statistic	Value	
Points	16	vs Virginia Tech 01/12/22
Rebounds	12	at Notre Dame 01/29/22
Assists	1	11 times
Steals	2	at Notre Dame 01/29/22
Blocks	2	vs Fairleigh Dickinson 12/18/21, vs Florida St. 02/26/22
FG Made	5	vs Virginia Tech 01/12/22, at Notre Dame 01/29/22
FG Attempts	9	vs Wake Forest 01/15/22, at Notre Dame 01/29/22
FT Made	6	vs Virginia Tech 01/12/22
FT Attempts	10	vs Virginia Tech 01/12/22

CAFFARO 2022-23 GAME-BY-GAME

				Tot	al	3-Pointe	ers	Free t	hrows		Rebo	unds	5							
Opponent	Date	GS	MIN	FG-FGA	PCT	3FG-3FGA	PCT	FT-FTA	PCT	OFF	DEF	тот	AVG	PF	Α	то	BLK	STL	PTS	AVG
N.C. Central	11/07/2022		10:12	3-3	1.000	0-0	.000	4-5	.800	1	3	4	4.0	2	1	0	0	0	10	10.0
vs Baylor	11/18/2022		06:18	1-1	1.000	0-0	.000	0-0	.000	2	0	2	3.0	2	0	0	0	0	2	6.0
vs Illinois	11/20/2022		09:43	1-1	1.000	0-0	.000	0-0	.000	1	1	2	2.7	2	0	1	1	0	2	4.7
UMES	11/25/2022		11:53	1-1	1.000	0-0	.000	0-0	.000	1	1	2	2.5	1	0	1	0	0	2	4.0
at Michigan	11/29/2022		03:57	0-1	.000	0-0	.000	0-0	.000	0	0	0	2.0	3	0	1	0	0	0	3.2
Florida St.	12/03/2022		03:48	0-0	.000	0-0	.000	0-0	.000	1	1	2	2.0	0	0	0	0	0	0	2.7
at Miami (FL)	12/20/2022		07:53	1-1	1.000	0-0	.000	2-2	1.000	1	1	2	2.0	2	0	1	0	0	4	2.9
UAlbany	12/28/2022		13:27	1-1	1.000	0-0	.000	0-5	.000	0	2	2	2.0	1	0	1	0	0	2	2.8
at Georgia Tech	12/31/2022		05:46	0-1	.000	0-0	.000	0-0	.000	0	0	0	1.8	1	0	0	0	0	0	2.4
Syracuse	01/07/2023		04:52	0-1	.000	0-0	.000	0-0	.000	0	2	2	1.8	1	0	1	0	0	0	2.2
Totals		0	77:49	8-11	.727	0-0	.000	6-12	.500	7	11	18	1.8	15	1	6	1	0	22	2.2

Games Played	Minutes/ game	Points/ game	FG Pct	3FG Pct	FT Pct	Rebounds/ game	Assists/ game	Turnovers/ game	Assist/Turnover ratio	Steals/ game	Blocks/ game
10	7.8	2.2	72.7	0.0	50.0	1.8	0.1	0.6	0.2	0.0	0.1



24 TRISTAN HOW

Junior • Forward • 6-7 • 202 Virginia Beach, Va. • Norfolk Collegiate

2022-23 HIGHLIGHTS

- Scored three points along with three rebounds in collegiate debut vs. Monmouth (11/11/22)
- Totaled three rebounds in three minutes at Georgia Tech (12/31/22)

HOW CAREER STATISTICS

				Field G	ioals	3-Poi	nt	F-Thr	ows		Rebo	und	s						Sco	ring
SEASON	TEAM	GP-GS	MIN/AVG	FG-FGA	FG%	3FG-3FGA	3FG%	FT-FTA	FT%	OFF	DEF	тот	AVG	PF-FO	Α	то	BLK	STL	PTS	AVG
2022-23	UVa	2-0	8/3.8	1-4	.250	0-0	.000	1-4	.250	3	3	6	3.0	2-0	0	0	0	0	3	1.5
TOT	AL	2-0	8/3.8	1-4	.250	0-0	.000	1-4	.250	3	3	6	3.0	2-0	0	0	0	0	3	1.5

Single Game Highs

Statistic	Value	
Points	3	vs Monmouth 11/11/22
Rebounds	3	vs Monmouth 11/11/22, at Georgia Tech 12/31/22
FG Made	1	vs Monmouth 11/11/22
FG Attempts	3	at Georgia Tech 12/31/22
FT Made	1	vs Monmouth 11/11/22
FT Attempts	2	vs Monmouth 11/11/22, at Georgia Tech 12/31/22

HOW 2022-23 GAME-BY-GAME

				Tot		3-Point		Free th		_		unds						
Opponent	Date	GS	MIN	FG-FGA	PCT	3FG-3FGA	PCT	FT-FTA	PCT	OFF	DEF	TOT	AVG	PF	ΑT	O BL	K STL	. PTS AVG
Monmouth	11/11/2022		05:02	1-1	1.000	0-0	.000	1-2	.500	1	2	3	3.0	1	0	0	0 0	3 3.0
at Georgia Tech	12/31/2022		02:34	0-3	.000	0-0	.000	0-2	.000	2	1	3	3.0	1	0	0	0 (0 1.5
Totals		0	07:36	1-4	.250	0-0	.000	1-4	.250	3	3	6	3.0	2	0	0 () 0	3 1.5

Games Played	Minutes/ game	Points/ game	FG Pct	3FG Pct	FT Pct	Rebounds/ game	Assists/ game	Turnovers/ game	Assist/Turnover ratio	Steals/ game	Blocks/ game
2	3.8	1.5	25.0	0.0	25.0	3.0	0.0	0.0	0.0	0.0	0.0



2022-23 Virginia Men's Basketball Combined Team Statistics All games

Page 1/1 as of Jan 08, 2023

Game Records

Record	Overall	Home	Away	Neutral
ALL GAMES	11-3	7-1	2-2	2-0
CONFERENCE	3-2	2-0	1-2	0-0
NON-CONFERENCE	8-1	5-1	1-0	2-0

Score by Periods

Team	1st	2nd	ОТ	тот
Virginia	450	530	0	980
Opponents	388	446	0	834

Team Box Score

Na	Player				Tota	ıl	3-Poir	nt	F-Thre	ow		Rebo	unds	;								
NO.	riayei	GP-GS	MIN	AVG	FG-FGA	FG%	3FG-3FGA	3FG%	FT-FTA	FT%	OFF	DEF	TOT	AVG	PF	DQ	Α	то	BLK	STL	PTS	AVG
0	CLARK, Kihei	14-14	457:08	32.7	49-111	.441	18-44	.409	44-60	.733	7	30	37	2.6	21	0	88	31	1	20	160	11.4
4	FRANKLIN, Armaan	14-14	385:48	27.6	51-127	.402	29-70	.414	28-36	.778	8	44	52	3.7	22	0	17	13	5	15	159	11.4
1	GARDNER, Jayden	14-14	346:39	24.8	63-121	.521	0-0	.000	32-52	.615	26	48	74	5.3	22	0	8	11	7	14	158	11.3
2	BEEKMAN, Reece	13-13	377:27	29.0	40-89	.449	16-32	.500	31-38	.816	7	39	46	3.5	25	0	65	24	6	17	127	9.8
21	SHEDRICK, Kadin	14-13	316:20	22.6	46-66	.697	1-3	.333	38-46	.826	20	43	63	4.5	40	2	11	14	26	18	131	9.4
5	VANDER PLAS, Ben	14-1	313:29	22.4	30-78	.385	15-51	.294	20-32	.625	11	41	52	3.7	22	0	18	9	5	8	95	6.8
11	MCKNEELY, Isaac	14-1	296:02	21.1	26-73	.356	22-58	.379	7-11	.636	4	26	30	2.1	16	0	11	13	1	6	81	5.8
13	DUNN, Ryan	12-0	140:57	11.7	10-21	.476	2-6	.333	6-9	.667	4	25	29	2.4	14	0	3	5	11	2	28	2.3
22	CAFFARO, Francisco	10-0	77:49	7.8	8-11	.727	0-0	.000	6-12	.500	7	11	18	1.8	15	0	1	6	1	0	22	2.2
10	MURRAY, Taine	7-0	59:48	8.5	4-13	.308	1-9	.111	3-4	.750	0	9	9	1.3	5	0	3	1	2	0	12	1.7
24	HOW, Tristan	2-0	07:36	3.8	1-4	.250	0-0	.000	1-4	.250	3	3	6	3.0	2	0	0	0	0	0	3	1.5
12	COLEMAN, Chase	4-0	20:56	5.2	1-5	.200	1-3	.333	1-3	.333	0	0	0	0.0	2	0	4	2	0	0	4	1.0
Tea	m										18	21	39					9				
Tot	al	14	2800		329-719	.458	105-276	.380	217-307	.707	115	340	455	32.5	206	2	229	138	65	100	980	70.0
Op	ponents	14	2796		300-743	.404	98-282	.348	136-185	.735	127	319	446	31.9	259	8	152	183	50	73	834	59.6

Team Statistics

	UVA	OPI
Scoring	980	834
Points per game	70.0	59.6
Scoring margin	+10.4	
Field goals-att	329-719	300-743
Field goal pct	.458	.404
3 point fg-att	105-276	98-282
3-point FG pct	.380	.348
3-pt FG made per game	7.5	7.0
Free throws-att	217-307	136-185
Free throw pct	.707	.735
F-Throws made per game	15.5	9.7
Rebounds	455	446
Rebounds per game	32.5	31.9
Rebounding margin	+0.6	
Assists	229	152
Assists per game	16.4	10.9
Turnovers	138	183
Turnovers per game	9.9	13.1
Turnover margin	+3.2	-
Assist/turnover ratio	1.7	0.8
Steals	100	73
Steals per game	7.1	5.2
Blocks	65	50
Blocks per game	4.6	3.6
Winning streak	1	
Home win streak	2	-
Attendance	112195	31292
Home games-Avg/Game	8-14024	4-7823
Neutral site-Avg/Game	-	2-3839

Team Results

realli Nesults				
Date	Opponent		Score	Att.
11/07/2022	N.C. Central	W	73-61	13238
11/11/2022	Monmouth	W	89-42	13487
11/18/2022	vs Baylor	W	86-79	0
11/20/2022	vs Illinois	W	70-61	7678
11/25/2022	UMES	W	72-45	13882
11/29/2022	at Michigan	W	70-68	12200
12/03/2022	Florida St.	W	62-57	14280
12/06/2022	James Madison	W	55-50	14193
12/17/2022	Houston	L	61-69	14629
12/20/2022	at Miami (FL)	L	64-66	7257
12/28/2022	UAlbany	W	66-46	14269
12/31/2022	at Georgia Tech	W	74-56	5371
01/03/2023	at Pittsburgh	L	65-68	6464
01/07/2023	Syracuse	W	73-66	14217





2022-23 Virginia Men's Basketball Points-rebounds-assists All games

Page 1/1 as of Jan 08, 2023

0	Data	C		0	1	2	4	5	10	11	12	13	21	22
Opponent	Date	Score		CLARK,KIHE	GARDNER,JA	BEEKMAN,RE	FRANKLIN,A	VANDER PLA	MURRAY,TAI	MCKNEELY,I	COLEMAN,CH	DUNN,RYAN	SHEDRICK,K	CAFFARO,FR
N.C. Central	11/07/2022	73-61	W	9-2-5	3-9-0	10-3-5	21-4-1	7-4-2	0-1-0	3-1-0	DNP	DNP	10-7-2	10-4-1
Monmouth	11/11/2022	89-42	W	8-1-7	9-5-1	7-2-6	8-3-0	10-3-3	7-0-1	15-2-1	0-0-2	13-6-2	9-7-0	DNP
vs Baylor	11/18/2022	86-79	W	7-4-3	7-3-2	10-1-10	26-4-1	14-2-1	DNP	0-0-2	DNP	3-0-0	17-3-1	2-2-0
vs Illinois	11/20/2022	70-61	W	12-3-3	12-5-1	17-4-3	9-5-0	8-10-2	DNP	3-0-0	DNP	0-1-0	7-6-1	2-2-0
UMES	11/25/2022	72-45	W	5-2-8	26-3-0	9-5-2	5-4-3	2-7-2	1-4-1	6-3-0	3-0-1	0-0-0	13-3-1	2-2-0
at Michigan	11/29/2022	70-68	W	16-2-4	12-11-2	18-4-5	2-4-0	10-0-1	DNP	0-0-0	DNP	0-1-0	12-1-0	0-0-0
Florida St.	12/03/2022	62-57	W	18-3-3	10-7-0	7-4-5	9-2-0	7-4-1	DNP	4-5-0	DNP	4-5-0	3-6-0	0-2-0
James Madison	12/06/2022	55-50	W	18-2-7	14-8-0	2-0-1	8-3-2	3-5-1	0-0-1	4-2-1	DNP	4-5-0	2-5-1	DNP
Houston	12/17/2022	61-69	L	9-2-8	13-6-0	4-3-5	10-6-0	0-0-1	DNP	9-2-0	DNP	0-1-0	16-3-1	DNP
at Miami (FL)	12/20/2022	64-66	L	13-4-3	8-2-0	10-9-9	0-2-0	20-4-2	2-1-0	5-5-3	DNP	0-2-0	2-1-0	4-2-0
UAlbany	12/28/2022	66-46	W	8-4-10	16-7-0	DNP	20-2-0	3-2-1	2-3-0	5-3-2	0-0-1	2-3-0	8-6-1	2-2-0
at Georgia Tech	12/31/2022	74-56	W	15-2-8	14-2-1	8-4-4	11-3-4	3-6-0	0-0-0	9-4-2	1-0-0	2-3-1	11-4-1	0-0-0
at Pittsburgh	01/03/2023	65-68	L	17-4-8	4-3-1	12-6-3	14-4-3	2-1-0	DNP	6-0-0	DNP	0-2-0	10-4-2	DNP
Syracuse	01/07/2023	73-66	W	5-2-11	10-3-0	13-1-7	16-6-3	6-4-1	DNP	12-3-0	DNP	DNP	11-7-0	0-2-0

Opponent	Date	Score		24 HOW,TRISTA
N.C. Central	11/07/2022	73-61	W	DNP
Monmouth	11/11/2022	89-42	W	3-3-0
vs Baylor	11/18/2022	86-79	W	DNP
vs Illinois	11/20/2022	70-61	W	DNP
UMES	11/25/2022	72-45	W	DNP
at Michigan	11/29/2022	70-68	W	DNP
Florida St.	12/03/2022	62-57	W	DNP
James Madison	12/06/2022	55-50	W	DNP
Houston	12/17/2022	61-69	L	DNP
at Miami (FL)	12/20/2022	64-66	L	DNP
UAlbany	12/28/2022	66-46	W	DNP
at Georgia Tech	12/31/2022	74-56	W	0-3-0
at Pittsburgh	01/03/2023	65-68	L	DNP
Syracuse	01/07/2023	73-66	W	DNP





2022-23 Virginia Men's Basketball Team Game-by-Game All games

Page 1/1 as of Jan 08, 2023

				Tota	I	3-Point	ers	Free th	rows		Rebo	unds								
Opponent	Date	Score		FG-FGA	PCT	3FG-3FGA	PCT	FT-FTA	PCT	OFF	DEF	TOT	AVG	PF	Α	то	BLK	STL	PTS	AVG
N.C. Central	11/07/2022	73-61	W	20-47	.426	11-25	.440	22-30	.733	10	27	37	37.0	12	16	8	4	4	73	73.0
Monmouth	11/11/2022	89-42	W	30-54	.556	13-25	.520	16-25	.640	11	24	35	36.0	20	23	6	8	9	89	81.0
vs Baylor	11/18/2022	86-79	W	25-45	.556	9-14	.643	27-35	.771	8	19	27	33.0	15	20	14	3	8	86	82.7
vs Illinois	11/20/2022	70-61	W	20-48	.417	5-17	.294	25-32	.781	9	28	37	34.0	14	10	12	2	8	70	79.5
UMES	11/25/2022	72-45	W	27-51	.529	5-15	.333	13-18	.722	7	26	33	33.8	11	18	10	5	10	72	78.0
at Michigan	11/29/2022	70-68	W	27-53	.509	4-8	.500	12-19	.632	6	19	25	32.3	15	12	7	0	7	70	76.7
Florida St.	12/03/2022	62-57	W	18-51	.353	5-19	.263	21-26	.808	12	26	38	33.1	17	9	12	10	4	62	74.6
James Madison	12/06/2022	55-50	W	19-45	.422	5-21	.238	12-24	.500	3	30	33	33.1	14	14	9	10	6	55	72.1
Houston	12/17/2022	61-69	L	20-48	.417	6-22	.273	15-17	.882	6	20	26	32.3	13	15	10	3	2	61	70.9
at Miami (FL)	12/20/2022	64-66	L	22-60	.367	6-23	.261	14-19	.737	11	26	37	32.8	17	17	10	3	6	64	70.2
UAlbany	12/28/2022	66-46	W	25-52	.481	5-18	.278	11-20	.550	8	30	38	33.3	9	15	8	7	4	66	69.8
at Georgia Tech	12/31/2022	74-56	W	27-57	.474	10-22	.455	10-16	.625	11	20	31	33.1	14	21	11	3	14	74	70.2
at Pittsburgh	01/03/2023	65-68	L	26-55	.473	9-21	.429	4-4	1.000	6	22	28	32.7	18	17	11	1	7	65	69.8
Syracuse	01/07/2023	73-66	W	23-53	.434	12-26	.462	15-22	.682	7	23	30	32.5	17	22	10	6	11	73	70.0
Total		980		329-719	.458	105-276	.380	217-307	.707	115	340	455	32.5	206	229	138	65	100	980	70.0
Opponents		834		300-743	.404	98-282	.348	136-185	.735	127	319	446	31.9	259	152	183	50	73	834	59.6

Virginia Averages

Games Played	Points/ game	FG Pct	3FG Pct	FT Pct	Rebounds/ game	Assists/ game	Turnovers/ game	Assist/Turnover ratio	Steals/ game	Blocks/ game
14	70.0	45.8	38.0	70.7	32.5	16.4	9.9	1.7	7.1	4.6





2022-23 Virginia Men's Basketball Opponents Game-by-Game All games

Page 1/1 as of Jan 08, 2023

				Tota	I	3-Pointe	ers	Free th	rows		Rebo	ounds								
Opponent	Date	Score		FG-FGA	PCT	3FG-3FGA	PCT	FT-FTA	PCT	OFF	DEF	TOT	AVG	PF	Α	то	BLK	STL	PTS	AVG
N.C. Central	11/07/2022	73-61	W	22-53	.415	8-19	.421	9-14	.643	8	19	27	27.0	25	8	8	4	6	61	61.0
Monmouth	11/11/2022	89-42	W	16-41	.390	3-11	.273	7-15	.467	6	15	21	24.0	21	5	21	0	3	42	51.5
vs Baylor	11/18/2022	86-79	W	28-58	.483	11-26	.423	12-14	.857	12	17	29	25.7	24	15	13	2	7	79	60.7
vs Illinois	11/20/2022	70-61	W	24-59	.407	9-26	.346	4-9	.444	11	23	34	27.8	22	11	13	4	5	61	60.8
UMES	11/25/2022	72-45	W	19-55	.345	3-18	.167	4-5	.800	8	21	29	28.0	16	7	15	2	5	45	57.6
at Michigan	11/29/2022	70-68	W	26-49	.531	8-19	.421	8-10	.800	5	24	29	28.2	16	10	12	9	3	68	59.3
Florida St.	12/03/2022	62-57	W	21-64	.328	6-18	.333	9-9	1.000	16	24	40	29.9	19	12	13	4	4	57	59.0
James Madison	12/06/2022	55-50	W	15-55	.273	7-23	.304	13-18	.722	13	28	41	31.3	21	5	12	1	8	50	57.9
Houston	12/17/2022	61-69	L	25-51	.490	8-21	.381	11-13	.846	7	23	30	31.1	17	17	8	3	4	69	59.1
at Miami (FL)	12/20/2022	64-66	L	21-53	.396	7-22	.318	17-22	.773	9	28	37	31.7	17	11	11	7	5	66	59.8
UAlbany	12/28/2022	66-46	W	16-52	.308	6-27	.222	8-11	.727	6	24	30	31.5	16	9	10	3	3	46	58.5
at Georgia Tech	12/31/2022	74-56	W	20-45	.444	7-16	.438	9-13	.692	8	22	30	31.4	16	11	23	1	6	56	58.3
at Pittsburgh	01/03/2023	65-68	L	23-54	.426	7-22	.318	15-17	.882	9	23	32	31.5	9	16	8	3	5	68	59.1
Syracuse	01/07/2023	73-66	W	24-54	.444	8-14	.571	10-15	.667	9	28	37	31.9	20	15	16	7	9	66	59.6
Total		834		300-743	.404	98-282	.348	136-185	.735	127	319	446	31.9	259	152	183	50	73	834	59.6
Virginia		980		329-719	.458	105-276	.380	217-307	.707	115	340	455	32.5	206	229	138	65	100	980	70.0

Opponents Averages

Games Played	Points/ game	FG Pct	3FG Pct	FT Pct	Rebounds/ game	Assists/ game	Turnovers/ game	Assist/Turnover ratio	Steals/ game	Blocks/ game
14	59.6	40.4	34.8	73.5	31.9	10.9	13.1	0.8	5.2	3.6

