2022-23 VIRGINIA MEN'S BASKETBALL · GAME 27 AT NORTH CAROLINA · CHAPEL HILL, N.C.



VIRGINIA ATHLETICS MEDIA RELATIONS 295 Massie Road, Room 154 Charlottesville, VA 22904 Men's Basketball Contact: Erich Bacher 0: (434) 982-5530 C: (720) 318-5538 E-mail: bacher@virginia.edu Web: VirginiaSports.com Twitter: @UVAMensHoops, @ErichJBacher

24 NCAA TOURNAMENT APPEARANCES · 2019 NCAA CHAMPIONS · 3 NCAA FINAL FOURS · 11 ALL-AMERICANS · 27 ALL-ACC FIRST TEAM SELECTIONS

GAME INFORMATION

Date/Time: Saturday, Feb. 25, 2023 / 6 p.m. Site: Chapel Hill, N.C./Smith Center (21,750) TV: ESPN

Online: WatchESPN.com

Doug Sherman, Cory Alexander & Angel Gray Westwood One Radio: Kevin Kugler & Ben Braun Radio: Virginia Sports Radio Network **Online**: VirginiaSports.com

John Freeman & Jimmy Miller

Satellite Radio: SiriusXM (85 or 194), SXM App (956) Live Stats: VirginiaSports.com Twitter: @UVAMensHoops

Virginia vs. North Carolina: 61-133

Charlottesville: 38-44 (8-4 at John Paul Jones Arena) Chapel Hill: 9-67 (7-25 at Smith Center) Neutral: 14-22 (4-14 at ACC Tournament) First: Feb. 24, 1911 (W, 18-15 in Chapel Hill) Last: Jan. 10, 2023 (W, 65-58 in Charlottesville) Winning Streak: Virginia, 1 game

2022-23 SCHEDULE/RESULTS (21-4, 13-3 ACC)

2022-23	2022-23 SCHEDULE/RESULTS (21-4, 13-3 ACC)					
Date	Opponent	TV	Time/Result			
Nov. 7	[18] NCCU	RSN	W, 73-61			
Nov. 11	[18] Monmouth	RSN	W, 89-42			
Nov. 14	[18] Northern Iowa	ACCN	Canceled			
Nov. 18	[16] vs. Baylor (5) #	ESPN2	W, 86-79			
Nov. 20	[16] vs. Illinois (19) #	ESPN	W, 70-61			
Nov. 25	[5] UMES	ACCN	W, 72-45			
Nov. 29	[3] at Michigan (RV) %	ESPN	W, 70-68			
Dec. 3	[3] Florida State *	ESPN2	W, 62-57			
Dec. 6	[3] JMU	ACCN	W, 55-50			
Dec. 17	[2] Houston (5)	ESPN2	L, 69-61			
Dec. 20	[6[at Miami (22)*	ACCN	L, 66-64			
Dec. 28	[13] UAlbany	ACCN	W, 66-46			
Dec. 31	[13] at Georgia Tech *	ACCN	W, 74-56			
Jan. 3	[11] at Pittsburgh *	ACCN	L, 68-65			
Jan. 7	[11] Syracuse *	ACCN	W, 73-66			
Jan. 10	[13] North Carolina *	ESPN	W, 65-58			
Jan. 14	[13] at Florida State *	ESPN2	W, 67-58			
Jan. 18	[10] Virginia Tech *	ESPNU	W, 78-68			
Jan. 21	[10] at Wake Forest *	ESPNU	W, 76-67			
Jan. 28	[7] Boston College *	RSN	W, 76-57			
Jan. 30	[6] at Syracuse *	ESPN	W, 67-62			
Feb. 4	[6] at Virginia Tech *	ESPN2	L, 74-68			
Feb. 7	[8] NC State (22) *	ACCN	W, 63-50			
Feb. 11	[8] Duke (RV) *	ESPN	W, 69-62 OT			
Feb. 15	[7] at Louisville *	ESPNU	W, 61-58			
Feb. 18	[7] Notre Dame *	ESPN2	W, 57-55			
Feb. 22	[6] at Boston College *	RSN	L, 63-48			
Feb. 25	[6] at North Carolina *	ESPN	6 p.m.			
Feb. 28	Clemson *	ACCN	7 p.m.			
Mar. 4	Louisville *	ESPN2	2 p.m.			
Mar. 7-11	-11 ACC Tournament, Greensboro, N.C.					

Home games in Bold

All times Eastern

- Continental Tire Main Event, Las Vegas, Nev. % - ACC/B1G Challenge

* - ACC Game

PRONUNCIATION GUIDE

Kihei Clark	Key-HEY
Francisco Caffaro	CAF-uh-row
Armaan Franklin	Ar-MAHN
Isaac Traudt	Trout



[6/6] VIRGINIA CAVALIERS (21-5, 13-4 ACC) Head Coach: Tony Bennett (Green Bay, 1992)

UVA: 337-122 (14th season), Career: 406-155 (17th season)

AT

NORTH CAROLINA (17-11, 9-8 ACC)

Head Coach: Hubert Davis (North Carolina, 1992)

North Carolina: 46-21 (2nd season), Career: Same

FOR OPENERS

No. 6 Virginia (21-5) is tied for second in the ACC at 13-4, while North Carolina (17-11) is tied for seventh at 9-8. The Cavaliers own the ACC's best league road record over the

past 11 seasons at 67-34.

UVA has have won five or more ACC games for seven consecutive seasons.

· Jayden Gardner (Wake Forest) and Kadin Shedrick (Holly Springs) are North Carolina natives.

· UNC forward Justin McKoy played two seasons at Virginia from 2020-21.

· UVA freshman Leon Bond III and UNC freshman Seth Trimble are both from the Milwaukee area and competed against each other in high school and AAU.

· UVA is 8-4 away from home, including a 6-4 true road record. · UVA ranks first nationally in assist/turnover ratio (1.79), fourth

in turnovers per game (8.9), ninth in scoring defense (60.1 ppg), 14th in fouls per game (14.0), 22nd in assists per game

(15.9) and 23rd in turnover margin (3.6).

ALL-TIME VS. NORTH CAROLINA

· UVA is 61-133 all-time vs. North Carolina in the series that dates to 1910-11.

. The Cavaliers defeated the Tar Heels, 65-58, earlier this season

Bennett is 13-10 all-time vs. UNC, including a loss as head

coach of Washington State in the 2008 NCAA Sweet 16.

LAST TIME VS. THE TAR HEELS

Then-No. 13 Virginia used a 17-2 second-half run in its 65-58 win over North Carolina on Jan. 10 at John Paul Jones Arena.

· Ben Vander Plas (17 points, 8 rebounds), Reece Beekman (13 points, 5 assists), Armaan Franklin (12 points, 9 rebounds) and Isaac McKneely (11 points, 4-5 FG) all scored in double figures for the Hoos.

· UVA boasted eight blocked shots, including three each from Franklin and Vander Plas, and eight steals, five of which came at the hands of Beekman.

injury 1:19 into the contest.

HOOS AMONG ACC LEADERS

· UVA leads the ACC in scoring defense (60.2), assists (15.9 apg) and assist/turnover ratio (1.79). · Reece Beekman ranks first in assist/turnover ratio (3.1), third

in assists (4.9 apg) and fifth in steals (1.5 spg). · Kihei Clark ranks second in the ACC in assists (5.7 apg) and

- assist/turnover ratio (2.8).
- VIRGINIA'S STARTING LINEUP AT BOSTON COLLEGE (2/22/23)

Pos.	No.	Player (Hometown)	Yr.	Ht.	Wt.	
G	0	Kihei Clark (Woodland Hills, Calif.)	Gr.	5-10	167	1
G	2	Reece Beekman (Milwaukee, Wis.)	Jr.	6-3	190	Ş
G	4	Armaan Franklin (Indianapolis. Ind.)	Sr.	6-4	200	1
F	1	Jayden Gardner (Wake Forest, N.C.)	Gr.	6-6	233	1
F	5	Ben Vander Plas (Ripon, Wis.)	Gr.	6-8	236	1
OFF '	THE	BENCH				
G	11	Isaac McKneely (Poca, W.Va.)	Fr.	6-4	179	(
G	13	Ryan Dunn (Freeport, N.Y.)	Fr.	6-8	208	1
F	21	Kadin Shedrick (Holly Springs, N.C.)	R-Jr.	6-11	231	(
С	22	Francisco Caffaro (Sante Fe, Argentina)	R-Sr.	7-1	254	1

· Kadin Shedrick ranks seventh in blocks (1.3 bpg) and Ryan Dunn ranks 11th (1.0 bpg). Armaan Franklin ranks 13th in 3-pointers per game (2.0).

HOO ARE THESE CAVALIERS?

· UVA returned all five starters from last season's team, which finished 21-14, 12-8 ACC (sixth) and advanced to the NIT. · We play defense, take quality shots, pass the basketball, limit turnovers and transition points, rebound and play more defense. The Cavaliers return 91.4 percent of its scoring from last season, most among all NCAA Division I teams.

· Kihei Clark (11.6 ppg, 5.7 apg), Reece Beekman (9.7 ppg, 3.1 rpg, 4.9 apg), Jayden Gardner (11.3 ppg, 5.2 rpg), Armaan Franklin (12.4 ppg, 4.2 rpg) and Ben Vander Plas (7.5 ppg, 4.7 rpg) have started the past 11 games.

· Isaac McKneely (6.5 ppg, 40.8% 3FG), Ryan Dunn (2.4 ppg, 2.7 rpg, 1.0 bpg), Kadin Shedrick (6.2 ppg, 3.5 rpg, 1.3 bpg), Francisco Caffaro (1.6 ppg, 1.7 rpg) and Taine Murray (1.5 ppg) provide depth off the bench.

· UVA used the starting lineup of Clark, Beekman, Franklin, Gardner and Shedrick in 14 games.

· Isaac Traudt and Leon Bond III are redshirting this season.

LAST TIME OUT

· No. 6 Virginia (21-5, 13-4 ACC) had its four-game win streak snapped on the road Feb. 22 as the Cavaliers dropped a 63-48 decision to Boston College (14-15, 7-11 ACC) at Conte Forum. · UVA shot 32 percent from the field, including 19 percent from 3-point range, while the Eagles shot 52 percent.

. The Cavaliers' 48 points also marked a season low.

· Jayden Gardner led the effort for Virginia as he recorded 16 points on 6-of-12 shooting and added five rebounds and two blocked shots.

· Makai Ashton-Langford led BC with 16 points and Jaeden Zackery and DeMarr Langford Jr. each chipped in 12.

VIRGINIA RANKED NO. 6 IN LATEST AP POLL

· UVA is ranked No. 6 in the latest AP national poll and has been ranked in the top-20 in all 16 polls.

· UVA's No. 2 ranking on Dec. 12 as UVA's highest since spending the last four weeks at No. 2 in 2018-19.

· UVA returned to the top-5 for the first time on Nov. 21 since a No. 4-preseason ranking in 2020-21.

- The Cavaliers were ranked No. 18 in the AP Preseason poll.
- · UVA was ranked in the preseason AP top-25 for the fifth

straight year and ninth in the last 10 seasons.

ABOUT THE 2022-23 SCHEDULE

Three Virginia opponents are ranked in the latest AP Top-25 poll (Houston, Baylor, Miami,), while two received votes. UVA is 3-2 vs. ranked foes (Baylor, Illinois and NC State).

RPG NOTES

	WVL.	PPG	RPG	NOTES
)	167	11.6	5.7(a)	12.4 ppg in ACC action; 5+ assists in 15 games
	190	9.6	4.9(a)	2nd double-double vs. Baylor (10p, 10a); 11p, 4r, 5a vs. ND
	200	12.4	4.2	12th 20-pt effort vs. Duke; 38.7% 3FG; 12.5 ppg in ACC
	233	11.3	5.2	2,293 points, 1,060 rebounds; 42 20-point games (9 at UVA)
	236	7.5	4.7	Ohio transfer has 1,768 career points, 876 rebounds & 240 3's
	179	6.5	2.3	11+ PTS in 5 games; 40.8% 3FG; 2+ 3-pointers in 14 games
	208	2.4	2.7	6p, 4r, 1b, 2s at FSU; 2+ blocks in 5 games; 8 rebounds at WF
L	231	6.2	3.5	67.1% FG & 79.6% FT; 2+ BLK in 27 career games
	254	1.6	1.7	Played in 15 games; 68.8% FG; 10 PTS & 4 REB vs. NCCU

at John Paul Jones Arena.

· Virginia is 9-67 all-time vs. the Tar Heels in Chapel Hill, including a 4-4 mark in the Tony Bennett era.

· North Carolina star Armando Bacot left the game with an ankle

· RJ Davis led the Tar Heels with 16 points.

2022-23 VIRGINIA MEN'S BASKETBALL NOTES

VIRGINIA HEAD COACH TONY BENNETT

• Dean and Markel Families Head Men's Basketball Coach Tony Bennett has a 337-122 (.734) mark in 14 seasons at UVA and 406-155 (.724) career mark in 17 seasons as a head coach. • Bennett passed Terry Holland (326-173, 16 seasons) as the all-time winningest coach at UVA with the win over Syracuse (1/7/23).

 \cdot Bennett recorded his 400th career win at Wake Forest (1/21/23).

• Bennett has guided the Cavaliers to five ACC regular-season titles (2014, 2015, 2018, 2019 and 2021), two ACC Tournament titles (2014 and 2018) and one NCAA national champion-ship (2019).

The three-time National (2007, 2015 and 2018) and four-time ACC Coach of the Year (2014, 2015, 2018 and 2019) guided UVA to its 10th consecutive postseason berth in 2021-22.

 In 2018-19, Bennett led the Cavaliers to their first NCAA national championship, a share of their ninth ACC regular-season title and a school-record 35 wins.

• Bennett is the third coach in ACC men's basketball history to lead his program to 12-straight winning conference seasons, joining North Carolina's Dean Smith (33) and Duke's Mike Krzyzewski (13).

 He has led UVA to outright ACC regular-season and tournament championships in the same season two times (2014 and 2018).
 Bennett is the fifth coach in ACC history to win at least three outright ACC regular-season titles (Frank McGuire, Dean Smith, Mike Krzyzewski and Roy Williams).

· UVA is 174-74 (.702) in ACC play (98-25 at home & 76-49 away), 191-38 (.834) at home and 162-47 (.775) in non-conference action (91-10 at JPJ) under Bennett.

 Bennett ranks fourth all-time in winning percentage (.702) among ACC head coaches with 100 or more ACC wins.

PLAYER NOTES

Shooting guard Armaan Franklin (26, 25, 23, 21, 20, 20) leads
 Virginia with six 20-point games, while Jayden Gardner (26, 20),
 Kihei Clark (20) and Ben Vander Plas (20) have also registered
 20-point efforts.

• Franklin has led UVA in scoring in 10 contests this season and reached 1,000 career points vs. Boston College.

• Franklin registered his first career double-double with 25 points and career-best 10 rebounds at Wake Forest.

• Gardner has a pair of double-doubles (12 points, 11 rebounds at Michigan and 20 points and 10 rebounds at Virginia Tech).

Gardner scored his 2,000th point vs. NC Central and snared his 1,000th career rebound vs. Syracuse on Jan. 3.

1,000th career rebound vs. Syracuse on Jan. 3.

 \cdot Gardner has led UVA in scoring in six contests and has reached double figures in scoring in seven of the last 10 games.

· Isaac McKneely has made at least one 3-pointer in 20 games and two or more 3-pointers in 14 contests.

·Vander Plas recorded his first double-double at UVA (15th

career) with 10 points and 11 rebounds at Louisville.

• Beekman is shooting career bests from 3-point range (38,1%) and charity stripe (81.4%).

• Ryan Dunn has registered five multi-block games, including four games with three blocks.

OFFENSIVE MINDED HOOS

· UVA is averaging 68.3 points per game, most since averaging 71.4 points in 2018-19.

• UVA is shooting 44.9 percent from the field, including 36.4 percent from 3-point range and 70.3 percent free throws. • UVA's 70.3 free throw percentage is its lowest since 67.3

percent in 2013-14.

 \cdot UVA scored 70 or more points in its first six games (11 overall) for the first time since 2003-04 (8 games).

• UVA scored at least 70 points in six straight games for the first time since December of 2014.

· UVA shot 44.9 percent from the field, including 32.3 percent from 3-point range, last season.

BENNETT/VANDER PLAS CONNECTION

 Ohio transfer Bennett (Ben) Vander Plas was named after Tony Bennett's father, Dick Bennett.
 Vander Plas' father Dean Vander Plas was a collegiate team-

mate of Tony Bennett for three seasons under Dick Bennett at UW-Green Bay from 1989-91.

• Vander Plas scored 17 points in Ohio's 62-58 win over Virginia in the first round of the 2021 NCAA Tournament.

THE DEFENSE NEVER RESTS

· UVA ranks 10th nationally in scoring defense at 60.2 ppg. · The Cavaliers ranked eighth nationally in scoring defense in 2021-22 at 60.1 ppg.

• UVA has limited its opponents to 41.7 percent field goal shooting, including 34.3 percent from 3-point range.

NATIONAL DEFENSIVE POINTS PER GAME				
RANKINGS	UNDER TONY BENNETT			
Year	School	Pts/Gm	Rank	
2006-07	Washington State	59.5	17th	
2007-08	Washington State	56.4	3rd	
2008-09	Washington State	55.4	1st	
2009-10	Virginia	63.6	54th	
2010-11	Virginia	62.4	36th	
2011-12	Virginia	54.2	2nd	
2012-13	Virginia	55.6	5th	
2013-14	Virginia	55.7	1st	
2014-15	Virginia	51.5	1st	
2015-16	Virginia	60.1	2nd	
2016-17	Virginia	56.4	1st	
2017-18	Virginia	54.0	1st	
2018-19	Virginia	56.1	1st	
2019-20	Virginia	52.4	1st	
2020-21	Virginia	60.5	6th	
2021-22	Virginia	60.1	6th	
2022-23	Virginia	60.2	9th	

• The Cavaliers have forced 21 shot clock violations and have averaged 28 shot clock violations since 2019.

· UVA is 11-1 when outrebounding its opponents.

In 2021-22, the Cavaliers limited their opponents to 40.3 percent shooting and 33.6 percent from 3-point range.
Bennett-coached teams have led the nation in scoring defense seven times and finished in the top-five nationally 11 times.

GRUMPY OLD MEN

 UVA's roster includes sixth-year Ben Vander Plas, fifth-years Francisco Caffaro, Kihei Clark and Jayden Gardner, fourth-years Chase Coleman, Armaan Franklin and Kadin Shedrick, and thirdyear Reece Beekman.

The average age of the Cavaliers is 20.8 years old.

• Gardner ranks first among active Division I players in career free throw attempts (790), fourth in free throws made (585), sixth in field goals made (848), seventh in points (2,293), ninth in double-doubles (38), 11th in rebounds (1,062) and 12th in field goals attempted (1,687).

• Clark ranks sixth among active DI players in assists (688), 16th in games (154) and 22nd in assist/turnover ratio (2.10). • Gardner (2,293 points), Vander Plas (1,768 points) and Clark

(1,384 points) have played in a combined 444 career games.

CLARK CAREER NOTES

· Kihei Clark is the ACC's all-time wins leader (72) and minutes leader at 5,110.

Clark also became UVA's all-time leader in assists (688), wins (118), games (154) and starts (134) this season.

· Clark (688 assists) passed John Crotty (683 from 1988-91) for first on UVA's all-time assists list.

 \cdot Clark (118 wins) passed Mamadi Diakite (110 from 2017-20) for first on UVA's career wins list.

· Clark (72 ACC wins) passed Duke's Shane Battier (70 from

2017-20) for first on the career ACC wins (regular season and ACC Tournament) list.

• Clark ranks 25th on UVA's all-time scoring list 1,384 points. • Clark needs 32 points to pass Mel Kennedy (1,415 from 1985-88) for 24th on the list.

WATCH ME NOW

• Kihei Clark was named to Bob Cousy Award Top-20 Watch List for the fourth straight season.

- Jayden Gardner was named to Karl Malone Award Top-20 Watch List for the second straight season.

· Gardner was a Wooden Preseason Top-50 Watch List honoree.

THERE'S NO PLACE LIKE HOME

 \cdot Virginia is 229-54 (.809), including a 13-1 mark in 2022-23, in 17 seasons at John Paul Jones Arena.

 \cdot UVA was 10-1 at JPJ in 2020-21 and is 191-38 (.834), including a 156-23 (.872) mark the past 11 seasons.

• UVA is an ACC-leading 85-13 (.867) in league home games over the past 11 seasons. Duke is second at 83-15 (.847). • UVA has won 10+ home games for 13 straight seasons.

SUPER 70s AND AWESOME 80s

• Virginia is 11-0 when scoring 70 or more points in 2022-23 and 155-11 all-time under Tony Bennett.

Virginia is 46-1 all-time under when scoring 80 or more points under Bennett with their lone loss a 93-81 setback at North Carolina in 2012-13.

• Bennett was 4-0 when scoring 80+ at Washington State. • UVA scored 100 points against Marshall (2018-19) for the first time under Tony Bennett and added 97 points against Coppin State (2018-19).

· UVA is 4-0 all-time when scoring 90 or more under Bennett.





PAGE 2

EDUCATION

College: Green Bay, 1992

COACHING EXPERIENCE

1999-00	Wisconsin (staff volunteer)
2000-01	Wisconsin (assistant coach)
2003-04	Washington State (assistant coach)
2004-06	Washington State (associate head coach)
2006-09	Washington State (head coach)
2009-	Virginia (head coach)

THE BENNETT RECORD

IT RECORD		
School	Record (Conf)	Postseason
Washington St.	26-8 (13-5)	NCAA 2nd Round
Washington St.	26-9 (11-7)	NCAA Sweet 16
Washington St.	17-16 (8-10)	NIT 1st Round
Virginia	15-16 (5-11)	
Virginia	16-15 (7-9)	
Virginia	22-10 (9-7)	NCAA 2nd Round
Virginia	23-12 (11-7)	NIT Quarterfinals
Virginia	30-7 (16-2)	NCAA Sweet 16
Virginia	30-4 (16-2)	NCAA Third Round
Virginia	29-8 (13-5)	NCAA Elite Eight
Virginia	23-11 (11-7)	NCAA 2nd Round
Virginia	31-3 (17-1)	NCAA 1st Round
Virginia	35-3 (16-2)	NCAA Champions
Virginia	23-7 (15-5)	N/A
Virginia	18-7 (13-4)	NCAA First Round
Virginia	21-14 (12-8)	NIT Quarterfinals
Virginia	21-5 (13-4)	
17 seasons	406-155	
14 seasons	337-122	
	Washington St. Washington St. Virginia	Washington St. 26-8 (13-5) Washington St. 26-9 (11-7) Washington St. 17-16 (8-10) Virginia 15-16 (5-11) Virginia 16-15 (7-9) Virginia 22-10 (9-7) Virginia 30-7 (16-2) Virginia 30-4 (16-2) Virginia 23-12 (11-7) Virginia 30-4 (16-2) Virginia 30-4 (16-2) Virginia 23-11 (11-7) Virginia 31-3 (17-1) Virginia 31-3 (17-1) Virginia 31-3 (17-1) Virginia 31-3 (17-1) Virginia 23-7 (15-5) Virginia 18-7 (13-4) Virginia 21-14 (12-8) Virginia 21-5 (13-4) 17 seasons 406-155

BENNETT VS. 2022-23 OPPONENTS

Opponent	Career	Virginia
UAlbany	1-0	1-0
Baylor	2-1	1-0
Boston College	13-6	13-6
UCLA	1-6	0-0
Clemson	14-4	14-4
Duke	6-13	6-13
Florida State	11-11	11-11
Georgia Tech	17-2	17-2
Houston	0-2	0-2
Illinois	1-0	1-0
JMU	4-1	4-1
Louisville	16-2	16-2
Maryland Eastern Shore	2-0	2-0
Miami	12-6	12-6
Michigan	2-0	2-0
Monmouth	2-0	2-0
North Carolina	13-10	13-9
NCCU	1-0	1-0
NC State	15-5	15-5
Northern Iowa	1-0	1-0
Notre Dame	13-2	12-2
Pitt	12-3	12-2
Syracuse	12-3	12-3
Virginia Tech	18-9	18-9
Wake Forest	11-5	11-5

VIRGINIA IN THE POLLS

Date	AP	Coaches	Date	AP	Coaches
Preseason	18	18	Jan. 23	7	6
Nov. 14	16	14	Jan. 30	6	4
Nov. 21	5	6	Feb. 6	8	9
Nov. 28	3	3	Feb. 13	7	6
Dec. 5	3	3	Feb. 20	6	6
Dec. 12	2	2			
Dec. 19	6	6			
Dec. 26	13	12			
Jan. 2	11	11			
Jan. 9	13	12			
Jan. 16	10	10			

2022-23 VIRGINIA MEN'S BASKETBALL NOTES

VANDER PLAS EARNS ACADEMIC ALL-DISTRICT HONORS

 \cdot Ben Vander Plas was named to the Men's Basketball Division I CSC Academic All-District®Team.

• Vander Plas earned his third Academic All-District Team honor after posting perfect 4.0 GPA in the fall semester at UVA. •• • Vander Plas, who was named the CoSIDA Division I Men's Basketball Academic All-America® of the Year in 2021-22, is a graduate transfer enrolled in the professional learning program at Virginia.

• He earned his undergraduate degree in communications studies and master's degrees in sports administration and management from Ohio University.

MEET THE ROOKIES

The Cavaliers welcome freshmen Isaac McKneely (Mr. Basketball West Virginia), Isaac Traudt (Mr. Basketball Nebraska), Ryan Dunn (brother of MLB pitcher Justin Dunn) and Leon Bond III to this year's team.

LAND OF CHEESE

• In addition to head coach Tony Bennett (Green Bay) and Director of Scouting Brad Soderberg (Stevens Point), UVA's roster includes Wisconsin natives Reece Beekman (Milwaukee), Leon Bond III (Wauwatosa) and Ben Vander Plas (Ripon).

CAVALIERS ADD GEORGETOWN TRANSFER DANTE HARRIS

 UVA added Georgetown transfer Dante Harris on Jan. 4, 2023.
 The 6-0, 170-pound guard averaged 10 points, 3.5 rebounds and 3.6 assists in 55 career games for the Hoyas from 2020-22. He shot 36.5 percent from the field and 79.8 percent from the free throw line. Harris scored in double figures 20 times, including a pair of 20-point games.

Harris averaged 11.9 points and 3.6 rebounds along with team-high in assists (118) as a sophomore in 2021-22.
He was named the Most Outstanding Player of the 2021 Big East Tournament as a freshman.

 \cdot Harris will practice with the Cavaliers and have three years of eligibility beginning with the 2023-24 season.

CAVALIERS INK BUCHANAN AND GERTRUDE TO NLIS

· UVA signed Blake Buchanan (Coeur d'Alene, Idaho/Lake City), and Elijah Gertrude (Jersey City, N.J./Hudson Catholic Regional) to National Letters of Intent on Nov. 9.

 Buchanan is a 6-10, 215-pound skilled forward who averaged 13 points and eight rebounds during his junior season at Lake City High School.

• Buchanan is ranked No. 74 in the On3 rankings.

- Gertrude is a 6-4, 180-pound athletic guard, who averaged 14.3 points as a junior for Hudson Catholic Regional H.S.
- · Gertrude is ranked No. 70 in the On3 rankings.

HOLDING FOES UNDER 50

• UVA is 109-2, including a 3-0 mark in 2022-23, when limiting foes to fewer then 50 points during the Tony Bennett era. • Bennett-coached teams are 134-3 when holding opponents to fewer than 50 points (25-1 in 3 years at Washington State). • UVA is 27-0 when holding foes to fewer than 40 under Bennett.

UVA VS. RANKED OPPONENTS

• UVA is 51-44 against ranked foes in the Tony Bennett era. • UVA is 3-2 vs. ranked opponents in 2022-23, recording wins against Baylor, Illinois and NC State.

- · UVA's 11 ranked wins in 2018-19 marked a school record.
- · UVA is 163-337 vs. ranked opponents since 1953-54.
- · UVA is 1-31 all-time vs. No. 1-ranked opponents (86-73 win vs. No. 1 North Carolina on Jan. 30, 1986).

REECE IN RARE COMPANY

Last season, Reece Beekman became the first ACC player since Grant Hill (1993-94) to register at least 175 assists, 50 steals and 25 blocks in a season.

• Beekman joined Ty Lawson (2008-09), Chris Corchiani (1988-89) and Sidney Lowe (1980-81 & 1982-83), and Muggsy Bogues (1984-85) to lead the ACC in assists, steals and assist/turnover ratio.

GARDNER EARNS PRESEASON ALL-ACC HONORS

 Jayden Gardner was named to the preseason All-ACC second team for the second consecutive season.
 Gardner landed on the All-ACC third team in 2021-22 after

ranking seventh in the ACC in field goal percentage (50.1%) and free throw percentage (79.3%), 12th in scoring (15.3 ppg) and 17th in rebounding (6.4 rpg).

VIRGINIA PICKED THIRD IN THE ACC

· UVA was selected third in the 2022-23 ACC Preseason Poll.
· North Carolina is the preseason favorite, followed by Duke, Virginia, Miami and Florida State in the top five.
· Voters selected Notre Dame sixth, followed by Virginia Tech, Syracuse, Wake Forest and NC State. Clemson was picked 11th followed by Louisville, BC, Pitt and Georgia Tech.
· UVA has finished at or higher than their predicted finish in 12 of the last 14 seasons.

2021-22 SEASON HIGHLIGHTS

 \cdot Virginia finished the 2021-22 season with a 21-14 record and finished sixth in the ACC at 12-8.

The Cavaliers earned their 14th NIT berth and 10th consecutive postseason berth.

- \cdot UVA won 21 or more games for the 10th time under head coach Tony Bennett.
- \cdot UVA won 12 or more ACC games for the fourth straight year.
- UVA advanced to the ACC Tournament quarterfinals. • UVA finished with .500 or better road record (7-6) for the sixth straight year.
- · UVA captured the Roman Legends Classic in Newark, N.J.,
- defeating Georgia (65-55) and Providence (58-40). • UVA posted three quad one wins (Providence, Duke & Miami). • UVA added four quad two wins (@Syracuse, @Clemson, Virginia Tech and Miami).

CAVALIERS IN THE NBA

 Malcolm Brogdon (Indiana), Mamadi Diakite (Cleveland), Joe Harris (Brooklyn), Anthony Gill (Washington), Sam Hauser (Boston), De'Andre Hunter (Atlanta), Ty Jerome (Golden State) and Trey Murphy III (New Orleans) are former Cavaliers who played in the NBA during the 2022-23 season.
 Murphy finished second in the 2023 NBA Slam Dunk Contest held in Salt Lake City, Utah.

Diakite and Jerome are on two-way contracts.

• Indiana head coach Rick Carlisle is a Virginia alum who led Dallas to an NBA title.

ON THE HORIZON

• No. 6 Virginia hosts Clemson on Tuesday, Feb. 28. Tipoff at John Paul Jones Arena is set for 7 p.m. on ACC Network.

UVA RECORDS WATCH

No.	Name	Career Wins at UVA
1.	Tony Bennett (2009-)	337
No.	Name	Player Wins at UVA
1.	Kihei Clark (2019-)	118
No.	Name	Player ACC Wins at UVA
1.	Kihei Clark (2019-)	72
No.	Name	Career Minutes
1.	Kihei Clark (2019-)	5,110
No.	Name	Career Games
1.	Kihei Clark (2019-)	154
No.	Name	Career Assists
1.	Kihei Clark (2019-)	688
No.	Name	Career Starts

110.	Name	
1.	Kihei Clark (2019-)	134

No.	Name	Career Points
23.	Lee Raker (1978-81)	1,423
24.	Mel Kennedy (1985-88)	1,415
25.	Kihei Clark (2019-)	1,384

UVA'S RECORD UNDER TONY BENNETT WHEN..

PAGE 3

	All	2022-23
Leading at the half	264-32	15-1
Trailing at the half	63-84	6-4
Tied at the half	10-5	0-0
Playing Overtime	12-10	1-0
Shooting 50% or better	129-11	7-0
Shooting between 40-49.9%	164-46	12-3
Shooting less than 40%	44-65	2-2
Opponents shoot 50% or better	26-34	2-2
Opponents shoot less than 50%	311-88	19-3
UVA outrebounds its opponent	234-38	11-1
Opponent outrebounds UVA	94-80	10-3
Teams are tied in rebounds	9-4	0-1
UVA has 10 or more steals	29-5	4-0
UVA shoots 70% FT or better	209-66	11-3
UVA shoots less than 70% FT	128-57	10-2
Scoring less than 50 points	10-20	0-1
Scoring 50-59 points	48-47	2-0
Scoring 60-69 points	124-43	8-4
Scoring 70-79 points	113-10	9-0
Scoring 80-89 points	38-1	2-0
Scoring more than 90 points	4-0	0-0
Allowing fewer than 50 points	109-2	3-0
Allowing fewer than 40 points	27-0	0-0
Playing in John Paul Jones Arena	191-38	13-1
Playing on the road	91-61	6-4
Playing on a neutral court	55-23	2-0
Game decided by 1-4 points	51-49	3-2
Game decided by 5-10 points	86-32	11-2
Game decided by 11+ points	200-41	7-1
Playing at night	231-84	14-3
Playing in the afternoon	106-38	7-2
Playing on Monday	33-15	2-0
Playing on Tuesday	55-14	4-2
Playing on Wednesday	57-17	3-1
Playing on Thursday	21-10	0-0
Playing on Friday	36-11	3-0
Playing on Saturday	97-45	8-2
Playing on Sunday	37-10	1-0
Playing in November	78-15	6-0
Playing in December	58-17	4-2
Playing in January	83-29	7-1
Playing in February	68-36	4-2
Playing in March	48-25	0-0
Playing in April	2-0	0-0

CAVALIERS IN THE PROS

Justin Anderson (2013-15), Fort Wayne (G League) Darion Atkins (2012-15), Trento (Italian Serie A) Malcolm Brogdon (2012-16), Boston (NBA) Mamadi Diakite (2016-20), Cleveland (NBA/G League) Anthony Gill (2014-16), Washington (NBA) Kyle Guy (2017-19), Joventut (Liga ACB) Devon Hall (2015-18), Milano (Italian Serie A) Joe Harris (2011-14), Brooklyn (NBA) Sam Hauser (2021), Boston (NBA) De'Andre Hunter (2017-19), Atlanta (NBA) Ty Jerome (2017-19), Golden State (NBA) Braxton Key (2019-20), Delaware (G League) Sylvan Landesberg (2009-10), Shandong-Heroes (CBA) Jerome Meyinsse (2007-10), Ironi Hai (Israel Winner) Laurynas Mikalauskas (2006-08), Telsiai (Lithuanian NKL) Akil Mitchell (2011-14), AEK Athensis (Greek GBL) Trey Murphy III (2021), New Orleans (NBA) London Perrantes (2014-17), Hapoel Galil Gilboa (Israeli Winner) Jack Salt (2016-19), Taylor (New Zealand NBL) Mike Scott (2008-12), Sluc Nancy Basket Pro (French ProA) Kody Stattmann (2019-22), Brisbane (Australian NBL) Mike Tobey (2013-16), Barcelona (Liga ACB) Tomas Woldetensae (2020-21), Varese (Italian Serie A2)

GAME 1 - NO. 18 VIRGINIA 73, NCCU 61

C	a.a.						N.(C. C John F	sketba entra aul Jon 223 Me	al at es Are	Virg ma, C	inia harlot	1	e		Off	icials	: Roge	r Ayers	, Anthony	Game Atten	Time: 9:00 Duration: 1 dance: 13, Scott Arbog
I.C. 0	Central - 61		Re	ecord: 0	-1																	
				FG	3P	FT	Re	bou	inds	Fou	ls .	ΓP	AS	то	ST	Blo	cks	+/-		Shootii	ng By P	eriod
NO.	Name		Min	M-A	M-A	M-A	OR	DR	TOT	PF	FD	1P .	AS	10	51	BS	BA	+/-	1st	FG%	10-29	34.5%
2	Kris Monroe	F	23:52	0-7	0-4	0-0	0	2	2	4	0	0	0	2	0	0	1	-6		3PT%	4-13	30.8%
35	Brendan Medley-B	acon C	25:48	2-5	0-0	2-3	1	5	6	3	2	6	1	0	0	1	0	-10		FT%	6-10	60%
5	Justin Wright	G	32:16	7-13	3-3	3-4	2	1	3			20	1	2	2	0	0	-5	2 nd	FG%	12-24	50.0%
11	Margue Maultsby	G	13:49	1-3	1-2	0-0	0	2	2	4	0	3	1	1	0	0	0	-2		3PT%	4-6	66.7%
21	Eric Boone	G	36:47	7-9	1-1	3-5	1	3	4		6	18	3	3	3	0	1	-7		FT%	3-4	75%
52	Devin Butts	-	19:37	2-6	2-5	0-0	0	1	1			6	0	0	0	0	0	-9	GM	FG%	22-53	41.5%
44	Dan Oladapo		20:01	0-3	0-0	1-2	1	2	3	2	1	1	0	0	0	0	1	-7		3PT%	8-19	42.1%
0	Fred Cleveland Jr.		03:13	0-1	0-1	0-0	0	0	0		0	0	1	0	0	0	0	-5		FT%	9-14	64.3%
10	Devin Gordon		18:25	2-5	1-3	0-0	1	0	1			5	0	0	1	3	1	-4		Dead	Ball Reb	ounds: 1,
23	Cameron Butler		04:23	1-1	0-0	0-0	1	0	1			2	1	0	0	0	0	-1				
1	Ja'Darius Harris		01:49	0-0	0-0	0-0	0	0	0			0	0	0	0	0	0	-4				
Tean					100		1	3	4			0	Ť	0	-		-					
Tota				22-53	0 10	0.14	8	19	27	25	_	51	8	8	6	4	4	-12				
													T	echi	nical	Fou	Is: N	IONE				
/irgir	nia - 73		Re	cord: 1	-0								T	echi	nical	Fou	ls: N	IONE				
/irgir	nia - 73		Re	cord: 1 FG	-0 3P	FT	F	Rebo	ounds	s Fo	uls	тр		1	T		ls: N			Shootii	ng By P	eriod
	nia - 73 Name		Re			FT M-A	1.1		Dunds R TOT			ТР	AS	1	ST			+/-	1 st	FG%	ng By P 9-22	
		F		FG	3P	1	1.1	RD	R TO			TP		1	T	Blo	cks		1st	FG% 3PT%	9-22 6-12	40.9% 50.0%
NO.	Name		Min	FG M-A	3Р м-а	M-A	c	R D	r tot	PF	FD		AS	то	ST	Blo	CKS BA	+/-	1st	FG%	9-22	40.9% 50.0%
NO . 1	Name Jayden Gardner	F	Min 19:41	FG M-A 0-4	3P M-A 0-0	M-A 3-5	C	R D 4 5 2 5	к тот 9 7	r pre	FD 4	3	AS	то	S Т 0	Blo BS 0	BA 1	+/- -1		FG% 3PT% FT% FG%	9-22 6-12	40.9% 50.0% 87.5% 44.0%
NO. 1 21	Name Jayden Gardner Kadin Shedrick	F	Min 19:41 27:15	FG M-A 0-4 3-6	3P M-A 0-0 0-1	M-A 3-5 4-4		R D 1 5 2 5 0 2	R TO 9 7	r PF 0 3	FD 4 4	3 10	AS 0 2	TO 0 0	ST 0 2	Blo BS 0 2	BA 1	+/- -1 8		FG% 3PT% FT% FG% 3PT%	9-22 6-12 14-16 11-25 5-13	40.9% 50.0% 87.5% 44.0% 38.5%
NO. 1 21 0	Name Jayden Gardner Kadin Shedrick Kihei Clark	F G G	Min 19:41 27:15 34:08	FG M-A 0-4 3-6 3-9	3P M-A 0-0 0-1 2-6	M-A 3-5 4-4 1-4		R D 4 5 2 5 0 2 0 3	R TO	r PF 0 3 1	FD 4 4	3 10 9	AS 0 2 5	0 0 2	ST 0 2 0	Blc BS 0 2 0	BA 1 1	+/- -1 8 11	2 nd	FG% 3PT% FT% FG% 3PT% FT%	9-22 6-12 14-16 11-25 5-13 8-14	40.9% 50.0% 87.5% 44.0% 38.5% 57.1%
NO. 1 21 0 2	Name Jayden Gardner Kadin Shedrick Kihei Clark Reece Beekman	F G G	Min 19:41 27:15 34:08 26:05	FG M-A 0-4 3-6 3-9 3-7	3P M-A 0-0 0-1 2-6 2-3	M-A 3-5 4-4 1-4 2-2		R D 1 5 2 5 0 2 0 3 1 3	R TO 9 7 2 3 4 4	r PF 0 3 1 3	FD 4 4 4 2	3 10 9 10	AS 0 2 5 5	0 0 2 4	ST 0 2 0 1	Blo BS 0 2 0 0	BA 1 1 1 0	+/- -1 8 11 9	2 nd	FG% 3PT% FT% FG% 3PT% FT% FG%	9-22 6-12 14-16 11-25 5-13 8-14 20-47	40.9% 50.0% 87.5% 44.0% 38.5% 57.1% 42.6%
NO. 1 21 0 2 4	Name Jayden Gardner Kadin Shedrick Kihei Clark Reece Beekman Armaan Franklin	F G G	Min 19:41 27:15 34:08 26:05 34:52	FG M-A 0-4 3-6 3-9 3-7 5-9	3P M-A 0-0 0-1 2-6 2-3 4-7	M-A 3-5 4-4 1-4 2-2 7-8		R D 4 5 2 5 0 2 0 3 1 3 0 1	r tor 9 7 2 3 4 4	r PF 0 3 1 3 1 3	FD 4 4 4 2 7	3 10 9 10 21	AS 0 2 5 5 1	0 0 2 4 0	0 2 0 1 0	Blo BS 0 2 0 0 0 0	BA 1 1 1 0 0	+/- -1 8 11 9 10	2 nd	FG% 3PT% FT% 5G% 3PT% FT% FG% 3PT%	9-22 6-12 14-16 11-25 5-13 8-14 20-47 11-25	40.9% 50.0% 87.5% 44.0% 38.5% 57.1% 42.6% 44.0%
NO. 1 21 0 2 4 11	Name Jayden Gardner Kadin Shedrick Kihei Clark Reece Beekman Armaan Franklin Isaac McKneely	F G G	Min 19:41 27:15 34:08 26:05 34:52 22:42	FG M-A 0-4 3-6 3-9 3-7 5-9 1-4	3P M-A 0-0 0-1 2-6 2-3 4-7 1-4	M-A 3-5 4-4 1-4 2-2 7-8 0-0		R D 4 5 2 5 0 2 1 3 0 1 0 4	R TOT 9 7 2 3 4 4 1 4	r PF 0 3 1 3 1 1 1 1	FD 4 4 2 7 0	3 10 9 10 21 3	AS 0 2 5 5 1 0	TO 0 2 4 0 1	ST 0 2 0 1 0 0	Blo BS 0 2 0 0 0 0 1	BA 1 1 1 0 0 0	+/- -1 8 11 9 10 4 10	2 nd	FG% 3PT% FG% 3PT% FT% FG% 3PT% FT%	9-22 6-12 14-16 11-25 5-13 8-14 20-47 11-25 22-30	40.9% 50.0% 87.5% 44.0% 38.5% 57.1% 42.6% 44.0% 73.3%
NO. 1 21 0 2 4 11 5	Name Jayden Gardner Kadin Shedrick Kihei Clark Reece Beekman Armaan Franklin Isaac McKneely Ben Vander Plas Francisco Caffaro	F G G	Min 19:41 27:15 34:08 26:05 34:52 22:42 22:52	FG M-A 3-6 3-9 3-7 5-9 1-4 2-5	3P M-A 0-0 0-1 2-6 2-3 4-7 1-4 2-4	M-A 3-5 4-4 1-4 2-2 7-8 0-0 1-2		R Di 4 5 2 5 2 5 3 3 1 3 0 4 1 3	R TOT 9 7 2 3 4 4 1 4 4 4 4	r PF 0 3 1 3 1 3 1 1	FD 4 4 2 7 0 1	3 10 9 10 21 3 7	AS 0 2 5 5 1 0 2	TO 0 2 4 0 1	ST 0 2 0 1 0 0 1	Blc BS 0 2 0 0 0 0 1 1	BA 1 1 1 0 0 0 1	+/- -1 8 11 9 10 4	2 nd	FG% 3PT% FG% 3PT% FT% FG% 3PT% FT%	9-22 6-12 14-16 11-25 5-13 8-14 20-47 11-25 22-30	40.9% 50.0% 87.5% 44.0% 38.5% 57.1% 42.6% 44.0% 73.3%
NO. 1 21 0 2 4 11 5 22	Name Jayden Gardner Kadin Shedrick Kihei Clark Reece Beekman Armaan Franklin Isaac McKneely Ben Vander Plas Francisco Caffaro Taine Murray	F G G	Min 19:41 27:15 34:08 26:05 34:52 22:42 22:52 10:12	FG M-A 3-6 3-9 3-7 5-9 1-4 2-5 3-3	3P M-A 0-0 2-6 2-3 4-7 1-4 2-4 0-0	M-A 3-5 4-4 1-4 2-2 7-8 0-0 1-2 4-5		R Di 4 5 2 5 2 5 2 5 2 5 2 3 3 3 1 3 1 3 1 3 1 3 2 1	R TOT 9 7 2 3 4 4 1 4 4 4 4 1	r PF 0 3 1 3 1 1 1 1 2	FD 4 4 4 2 7 0 1 3	3 10 9 10 21 3 7 10	AS 0 2 5 5 1 0 2 1	TO 0 2 4 0 1 0 0	ST 0 2 0 1 0 0 1 0 1 0	Blo BS 0 2 0 0 0 0 1 1 0	BA 1 1 1 0 0 0 1 0	+/- -1 8 11 9 10 4 10 7	2 nd	FG% 3PT% FG% 3PT% FT% FG% 3PT% FT%	9-22 6-12 14-16 11-25 5-13 8-14 20-47 11-25 22-30	40.9% 50.0% 87.5% 44.0% 38.5% 57.1% 42.6% 44.0% 73.3%
NO. 1 21 0 2 4 11 5 22 10	Name Jayden Gardner Kadin Shedrick Kihei Clark Reece Beekman Armaan Franklin Isaac McKneely Ben Vander Plas Francisco Caffaro Taine Murray n	F G G	Min 19:41 27:15 34:08 26:05 34:52 22:42 22:52 10:12	FG M-A 0-4 3-6 3-9 3-7 5-9 1-4 2-5 3-3 0-0	3P M-A 0-0 0-1 2-6 2-3 4-7 1-4 2-4 0-0 0-0	M-A 3-5 4-4 1-4 2-2 7-8 0-0 1-2 4-5		R Di 4 5 2 5 2 5 2 5 3 3 1 3 1 3 1 3 2 1 3 1 3 2	R TOT 9 7 2 3 4 1 4 4 4 4 4 1 2 2	r PF 0 3 1 3 1 1 1 1 2 0	FD 4 4 4 2 7 0 1 3	3 10 9 10 21 3 7 10 0	AS 0 2 5 5 1 0 2 1	TO 0 2 4 0 1 0 0 0	ST 0 2 0 1 0 0 1 0 1 0	Blo BS 0 2 0 0 0 0 1 1 0	BA 1 1 1 0 0 0 1 0	+/- -1 8 11 9 10 4 10 7	2 nd	FG% 3PT% FG% 3PT% FT% FG% 3PT% FT%	9-22 6-12 14-16 11-25 5-13 8-14 20-47 11-25 22-30	40.9% 50.0% 87.5% 44.0% 38.5% 57.1% 42.6% 44.0% 73.3%
NO. 1 21 0 2 4 11 5 22 10 Tean	Name Jayden Gardner Kadin Shedrick Kihei Clark Reece Beekman Armaan Franklin Isaac McKneely Ben Vander Plas Francisco Caffaro Taine Murray n	F G G	Min 19:41 27:15 34:08 26:05 34:52 22:42 22:52 10:12	FG M-A 0-4 3-6 3-9 3-7 5-9 1-4 2-5 3-3 0-0	3P M-A 0-0 0-1 2-6 2-3 4-7 1-4 2-4 0-0 0-0	M-A 3-5 4-4 1-4 2-2 7-8 0-0 1-2 4-5 0-0		R Di 4 5 2 5 2 5 2 5 3 3 1 3 1 3 1 3 2 1 3 1 3 2	R TOT 9 7 2 3 4 1 4 4 4 4 4 1 2 2	r PF 0 3 1 3 1 1 1 1 2 0	FD 4 4 2 7 0 1 3 0	3 10 9 10 21 3 7 10 0 0	AS 0 2 5 5 1 0 2 1 0 2 1 0 1 6	TO 0 2 4 0 1 0 0 0 1 8	ST 0 2 0 1 0 0 1 0 0 1 0 0 1 0 0	Blo BS 0 2 0 0 0 1 1 0 0 0 1 1 0 0	BA 1 1 1 0 0 0 1 0 0 4	+/- -1 8 11 9 10 4 10 7 2	2 nd	FG% 3PT% FG% 3PT% FT% FG% 3PT% FT%	9-22 6-12 14-16 11-25 5-13 8-14 20-47 11-25 22-30	40.9% 50.0% 87.5% 44.0% 38.5% 57.1% 42.6% 44.0% 73.3%
NO. 1 21 0 2 4 11 5 22 10 Tean	Name Jayden Gardner Kadin Shedrick Kihei Clark Reece Beekman Armaan Franklin Isaac McKneely Ben Vander Plas Francisco Caffaro Taine Murray n	F G G	Min 19:41 27:15 34:08 26:05 34:52 22:42 22:52 10:12 02:13	FG M-A 0-4 3-6 3-9 3-7 5-9 1-4 2-5 3-3 0-0	3P M-A 0-0 0-1 2-6 2-3 4-7 1-4 2-4 0-0 0-0 11-25	M-A 3-5 4-4 1-4 2-2 7-8 0-0 1-2 4-5 0-0		R D 4 5 2 5 2 5 3 3 1 3 1 3 1 3 1 3 2 0 2 0 2 0	R TOT 9 7 2 3 4 4 1 4 4 4 4 1 2 7 37	r PF 0 3 1 3 1 3 1 1 1 1 2 0 0 12	FD 4 4 2 7 0 1 3 0 25	3 10 9 10 21 3 7 10 0 0 73	AS 0 2 5 5 1 0 2 1 0 2 1 0 16	TO 0 2 4 0 1 0 0 0 1 8 ech	ST 0 2 0 1 0 0 1 0 0 1 0 0 4	Blo BS 0 0 0 0 1 1 1 0 0 0 8 7 7 8 7 8 7 8 7 8 7 8 7 8 7 8 7	BA 1 1 1 0 0 0 1 0 0 4 8: N	+/- -1 8 11 9 10 4 10 7 2 12 ONE	2 nd	FG% 3PT% FG% 3PT% FT% FG% 3PT% FT%	9-22 6-12 14-16 11-25 5-13 8-14 20-47 11-25 22-30	40.9% 50.0% 87.5% 44.0% 38.5% 57.1% 42.6% 44.0% 73.3%
NO. 1 21 0 2 4 11 5 22 10 Tean Tota	Name Jayden Gardner Kadin Shedrick Kihei Clark Reece Beekman Armaan Franklin Isaac McKneely Ben Vander Plas Francisco Caffaro Taine Murray n Is	F G G G	Min 19:41 27:15 34:08 26:05 34:52 22:42 22:52 10:12 02:13	FG M-A 3-6 3-9 3-7 5-9 1-4 2-5 3-3 0-0 20-47	3P M-A 0-0 0-1 2-6 2-3 4-7 1-4 2-4 0-0 0-0 111-25	M-A 3-5 4-4 1-4 2-2 7-8 0-0 1-2 4-5 0-0	C C C C C C C C C C C C C C C C C C C	R DI 4 5 2 5 2 5 2 5 2 5 2 5 2 5 2 5 2 5 3 3 1 3 1 3 1 3 1 3 1 3 1 3 1 3 1 3 1 3 1 3 1 3 1 3 1 3 1 3 1 3 1 3 1 3 1 3 2 0 2 0 3 1 3 3 3 3 3 3 3 3	R TOT i 9 i 7 i 2 i 3 i 4 1 2 i 4 i 4 i 2 i 3 i 4 i 2 i 3 i 4 i 4 i 2 i 3 i 4 i 4 i 2 j 3 i 4 i 4 i 4 i 2 i 3 i 1 i 2 i 3 i 3 i 3 i 4 i 4 i 4 i 1	r PF 0 3 1 3 1 1 1 1 2 0 0 12 2 C L	FD 4 4 2 7 0 1 3 0 25	3 10 9 10 21 3 7 10 0 0 73	AS 0 2 5 5 1 0 2 1 0 2 1 0 16	TO 0 2 4 0 1 0 0 0 1 8 echi	ST 0 2 0 1 0 0 1 0 0 1 0 0 1 0 0 4 4 nical	Blc BS 0 2 0 0 0 1 1 1 0 0 0 4 Fou	BA 1 1 1 0 0 0 1 0 0 4 8 5 cor	+/1 8 11 9 10 4 10 7 2 12 IONE	2 nd	FG% 3PT% FG% 3PT% FT% FG% 3PT% FT%	9-22 6-12 14-16 11-25 5-13 8-14 20-47 11-25 22-30	40.9% 50.0% 87.5% 44.0% 38.5% 57.1% 42.6% 44.0% 73.3%
NO. 1 21 0 2 4 11 5 22 10 Tean Tota Bigg	Name Jayden Gardner Kadin Shedrick Kihel Clark Reece Beekman Armaan Franklin Isaac McKneely Ben Vander Plas Francisco Caffaro Taine Murray n Is est lead 2 2 (Г G G G S S NCC	Min 19:41 27:15 34:08 26:05 34:52 22:42 22:52 10:12 02:13	FG M-A 0-4 3-6 3-9 3-7 5-9 1-4 2-5 3-3 0-0 20-47 20-47	3P M-A 0-0 0-1 2-6 2-3 4-7 1-4 2-4 0-0 0-0 0-0	M-A 3-5 4-4 1-4 2-2 7-8 0-0 1-2 4-5 0-0 5 22-3	C C C C C C C C C C C C C C C C C C C	R DI 4 5 2 5 2 5 2 5 2 5 2 5 2 5 2 5 2 5 3 3 1 3 1 3 1 3 1 3 1 3 1 3 1 3 1 3 1 3 1 3 1 3 1 3 1 3 1 3 1 3 1 3 1 3 1 3 2 0 2 0 3 1 3 3 3 3 3 3 3 3	R TOT i 9 i 7 i 2 i 3 i 4 1 4 1 2 i 4 1 2 i 7 37 37	r PF 0 3 1 3 1 1 1 1 1 2 0 0 12 2 C L 0	FD 4 4 2 7 0 1 3 0 25 VA 6	3 10 9 10 21 3 7 10 0 0 73	AS 0 2 5 5 1 0 2 1 0 2 1 0 16	TO 0 2 4 0 1 0 0 0 1 8 echi	ST 0 2 0 1 0 0 1 0 0 1 0 0 1 0 0 4 4 nical	Blo BS 0 0 0 0 1 1 1 0 0 8 7 8 7 8 7 8 7 8 7 8 7 8 7 8 7 8 7	BA 1 1 1 0 0 0 1 0 0 4 8: N	+/1 8 11 9 10 4 10 7 2 12 IONE	2 nd	FG% 3PT% FG% 3PT% FT% FG% 3PT% FT%	9-22 6-12 14-16 11-25 5-13 8-14 20-47 11-25 22-30	40.9% 50.0% 87.5% 44.0% 38.5% 57.1% 42.6% 44.0% 73.3%
NO. 1 21 0 2 4 11 5 22 10 Tean Tota Bigg Best	Name Jayden Gardner Kadin Shedrick Kihe Clark Reece Beekman Armaan Franklin Sisaa McKneely Ben Vander Plas Sis sest lead 2 ((Scoring Run 12 (RCC 1 st 19:04) 2 nd 14:21	Min 19:41 27:15 34:08 26:05 34:52 22:42 22:52 10:12 02:13 16 (1) 10 (2	FG M-A 0-4 3-6 3-9 3-7 5-9 1-4 2-5 3-3 0-0 20-47 20-47	3P M-A 0-0 0-1 2-6 2-3 4-7 1-4 2-4 0-0 0-0 111-25 1 11-25 0 0 0 0 0 0	M-A 3-5 4-4 1-4 2-2 7-8 0-0 1-2 4-5 0-0 5 22-3 5 22-3 5 22-3 5 7 0-0 5 22-3	C C C C C C C C C C C C C C C C C C C	R DI 4 5 2 5 2 5 2 5 2 5 3 3 1 3	R TOT i 9 i 7 i 2 i 3 i 4 1 1 i 4 1 2 7 37 NCC 11 2	r PF 0 3 1 3 1 1 1 1 1 2 0 0 12 2 C L 0 0	FD 4 4 4 2 7 0 1 3 0 25 ▼A 6 18	3 10 9 10 21 3 7 10 0 0 73	AS 0 2 5 5 1 0 2 1 0 2 1 0 16	TO 0 2 4 0 1 0 0 0 1 8 echi d by	ST 0 2 0 1 0 0 1 0 0 1 0 0 1 0 0 4 4 nical	Blc BS 0 2 0 0 0 1 1 1 0 0 0 4 Fou	BA 1 1 1 0 0 0 1 0 0 4 8 5 cor	+/1 8 11 9 10 4 10 7 2 I2 I2 I0 NE ing DT	2 nd	FG% 3PT% FG% 3PT% FT% FG% 3PT% FT%	9-22 6-12 14-16 11-25 5-13 8-14 20-47 11-25 22-30	40.9% 50.0% 87.5% 44.0% 38.5% 57.1% 42.6% 44.0% 73.3%
NO. 1 21 0 2 4 11 5 22 10 Tean Tota Bigg Best Lead	Name Jayden Gardner Kadin Shedrick Kihel Clark Reece Beekman Armaan Franklin Isaac McKneely Ben Vander Plas Francisco Caffaro Taine Murray n Is est lead 2 2 (F G G G T S H S S P C C 1 st 19:04) 2 nd 14:21	Min 19:41 27:15 34:08 26:05 34:52 22:42 22:52 10:12 02:13	FG M-A 0-4 3-6 3-9 3-7 5-9 1-4 2-5 3-3 0-0 20-47 20-47	3P M-A 0-0 0-1 2-6 2-3 4-7 1-4 2-4 0-0 0-0 111-25	M-A 3-5 4-4 1-4 2-2 7-8 0-0 1-2 4-5 0-0 5 22-3	C C C C C C C C C C C C C C C C C C C	R Di 4 5 2 5 0 2 0 3 1 3 0 1 2 0 0 1 2 0 0 1 2 0 0 2 0 2 0 2 0 2 0 2	R TOT i 9 i 7 i 2 i 3 i 4 1 1 i 4 1 2 i 3 i 4 1 2 7 37 NCC 11 2	r PF 0 3 1 3 1 1 1 1 2 0 0 12 2 0 0 0 5	FD 4 4 2 7 0 1 3 0 25 VA 6	3 10 9 10 21 3 7 10 0 0 73	AS 0 2 5 5 1 0 2 1 0 2 1 0 16 To erio	TO 0 2 4 0 1 0 0 0 1 8 echi d by	ST 0 2 0 1 0 0 1 0 0 1 0 0 1 0 0 4 4 mical	Blo BS 0 2 0 0 1 1 1 0 0 1 1 1 0 0 7 Fou S 2nd	BA 1 1 1 1 1 0 0 1 0 0 0 1 0 0 0 1 0 0 0 1 0 0 0 1 0 0 0 1 0 0 0 4 1 5 5	+/1 8 11 9 10 4 10 7 2 I2 I2 I0 NE ing DT	2 nd	FG% 3PT% FG% 3PT% FT% FG% 3PT% FT%	9-22 6-12 14-16 11-25 5-13 8-14 20-47 11-25 22-30	40.9% 50.0% 87.5% 44.0% 38.5% 57.1% 42.6% 44.0%

Monn	nouth - 42		Red	cord: 0-		FT	Del		Le				_	_	DI	alaa I		Oheed		ul a d
	Mana		Min	FG M-A	3P M-A	FT M-A	OR	DR TO		ouls	ΤР	AS '	то	ST	Blo	CKS BA	+/-	1 st FG%	ng By Pe	
	Name	F	MIN 17:33	M-A 5-7	M-A 0-0	M-A 0-1	2	2 4	4		10	~	3	~		ва 1	-12	1º FG% 3PT%	8-20	40.0
5	Myles Foster	F	25:51	5-7	0-0	0-1	0	3 3	0		10 2	0	3	0	0	1	-12	3P1% FT%	1-3 4-6	33.3
35 13	Klemen Vuga Jack Collins	G	25:51	2-5	1-4	0-0	1	3 3	3		2	1	3	1	0	0	-30			66.79
20	Tahron Allen	G	26:25	2-5	0-1	1-5		3 4	2		5	1	2	0	0	2	-21	2 nd FG%	8-21	38.19
20	Myles Ruth		20.25	2-7	0-1	4-4		1 1	2		5 8	0	2	1	0	2	-25	3PT%	2-8	25.0
14	Jack Holmstrom	G	21:02	2-0	1-2	0-0		1 2	1	1	3	0	0	0	0	2	-32	FT%	3-9	33.3
33	Amaan Sandhu		24.20	0-1	0-1	1-2		0 0	3		3	1	3	0	0	0	-32	GM FG% 3PT%	16-41 3-11	39.09
3	Jakari Spence		18:58	0-1	0-1	1-2	1	1 2	4		1	2	0	0	0	0	-26	3P1% FT%	3-11 7-15	27.3° 46.7°
4	Andrew Ball		13:05	1-3	1-2	0-0	0	2 2	(3	2	2	0	0	0	-20			_
4	Jayden Doyle		13:05	2-4	0-0	0-0	0	2 2	2		4	0	2	1	0	1	-24	Dead	Ball Rebo	ounds: 3
	, ,		13.22	2-4	0-0	0-1	0	1 1	4		4	U	2		U	1	-0			
Tear	n																			
	-		Ber		3-11	7-15	6	15 2	2	1 20	42	_	21	3 ical	0 Fou	8 I s: :N	-47 ONE			
	ıls nia - 89		Rec	16-41 cord: 2-		7-15		15 2 ebour		1 20 Foul:	42	Те	21 chn	ical	Foul	-	ONE	Shooti	ng By Pe	eriod
'irgiı	-		Rec	cord: 2-)		R	-	ds		42 3	Те	21 chn	ical	Foul	Is::N	_	Shooti 1 st FG%	ng By Pe 12-26	
/irgiı	nia - 89	F		ord: 2-) 3P	FT	R	ebour	ds	Foul	42	Те	21 chn	ical	Fou	ls::N	ONE			46.2
/irgii	nia - 89 Name	F	Min	FG M-A) ЗР м-а	FT M-A	R	ebour	ds ot	Foul:	42 5 TF 9	Te AS	21 chn	ST	Foul Blo BS	IS::N	0NE +/-	1 st FG%	12-26	46.2° 46.7°
/irgin NO.	nia - 89 Name Jayden Gardner		Min 15:46	FG M-A 3-7	3P M-A 0-0	FT M-A 3-4	R OF 3	ebour DR 2	ds от 5	Foul: PF FI 4 2	42 5 TF 9 9	Te AS 1	21 chn TO	ST 0	Foul Blo BS 0	DCKS BA	ONE +/- 7	1 st FG% 3PT%	12-26 7-15	46.2 46.7 78.6
/irgin NO. 1 21	nia - 89 Name Jayden Gardner Kadin Shedrick	F	Min 15:46 20:54	FG M-A 3-7 2-4	3P M-A 0-0 0-0	FT M-A 3-4 5-6	Ri OF 3	ebour DR 2 5	ds от 5 7	Foul: PF FI 4 2 2 6	42 5 TF 9 9 8	Te AS 1 0	21 chn TO 1	ST 0 3	Bio BS 0 1 0 2	DCKS BA 0 0	+/- 7 24	1 st FG% 3PT% FT%	12-26 7-15 11-14	46.29 46.79 78.69 64.39
/irgii NO. 1 21 0	nia - 89 Name Jayden Gardner Kadin Shedrick Kihei Clark	F G G	Min 15:46 20:54 20:26 21:27 18:22	FG M-A 3-7 2-4 3-4	3P M-A 0-0 0-0 2-3	FT M-A 3-4 5-6 0-0	R/ 0F 3 2 1	ebour 2 5 0	ds от 5 7	Foul: PF FI 4 2 2 6 1 2	42 5 TF 9 9 8	Te AS 1 0 7	21 chn 0 1 0	ST 0 3 2 2 0	Foul Blo BS 0 1 0	DCKS BA 0 0 0	+/- 7 24 32 21 18	1 st FG% 3PT% FT% 2 nd FG%	12-26 7-15 11-14 18-28	46.29 46.79 78.69 64.39 60.09
/irgin NO. 1 21 0 2	hia - 89 Name Jayden Gardner Kadin Shedrick Kihei Clark Reece Beekman Armaan Franklin Isaac McKneely	F G G	Min 15:46 20:54 20:26 21:27	FG M-A 3-7 2-4 3-4 2-7 3-6 5-8	3P M-A 0-0 2-3 1-4 2-4 4-6	FT M-A 3-4 5-6 0-0 2-2	R/ 0F 3 2 1	ebour 2 5 0 1 3	ds от 5 7 1 2	Foul: PF FI 4 2 2 6 1 2 2 1 3 1 0 1	42 5 7 8 7 8 15	Te AS 1 0 7 6	21 chn 0 1 0 1	ST 0 3 2 2	Bio BS 0 1 0 2	0 0 0 0 0 0 0	+/- 7 24 32 21 18 35	1 st FG% 3PT% FT% 2 nd FG% 3PT%	12-26 7-15 11-14 18-28 6-10	46.29 46.79 78.69 64.39 60.09 45.59
/irgin NO. 1 21 0 2 4	Name Jayden Gardner Kadin Shedrick Kihei Clark Reece Beekman Armaan Franklin	F G G	Min 15:46 20:54 20:26 21:27 18:22	FG M-A 3-7 2-4 3-4 2-7 3-6	3P M-A 0-0 2-3 1-4 2-4	FT M-A 3-4 5-6 0-0 2-2 0-0	R OF 3 2 1 1 0	ebour 2 5 0 1 3	ds от 5 7 1 2 3	Foul: PF FI 4 2 2 6 1 2 2 1 3 1	42 5 TF 9 9 8 7 8 15 10	Te AS 1 0 7 6 0	21 chn 0 1 0 1 2	ST 0 3 2 2 0 0 0	Bio BS 0 1 0 2 0	0 0 0 0 0 0 0 0	+/- 7 24 32 21 18 35 36	1 st FG% 3PT% FT% 2 nd FG% 3PT% FT%	12-26 7-15 11-14 18-28 6-10 5-11	46.2 46.7 78.6 64.3 60.0 45.5 55.6
/irgin 1 21 0 2 4 11	Name Jayden Gardner Kadin Shedrick Kihei Clark Reece Beekman Armaan Franklin Isaac McKneely Ben Vander Plas Ryan Dunn	F G G	Min 15:46 20:54 20:26 21:27 18:22 27:36 19:11 26:42	FG M-A 3-7 2-4 3-4 2-7 3-6 5-8 3-4 5-6	3P M-A 0-0 2-3 1-4 2-4 4-6 2-3 1-1	FT M-A 3-4 5-6 0-0 2-2 0-0 1-3 2-3 2-4	R 0F 3 2 1 1 0 0 0 0	ebour 2 5 0 1 3 2 3 5	ds ot 5 7 1 2 3 2 3 6	Foul: PF FI 4 2 2 6 1 2 2 1 3 1 0 1 1 3 3 3	42 42 5 7 8 7 8 15 10 13	Te AS 1 0 7 6 0 1	21 chn 0 1 0 1 2 0	ST 0 3 2 2 0 0 0 2	Foul BIC BS 0 1 0 2 0 0 1 3	0 0 0 0 0 0 0 0 0 0 0 0 0 0 0 0 0 0 0	+/- 7 24 32 21 18 35 36 36	1 st FG% 3PT% FT% 2 nd FG% 3PT% FT% GM FG%	12-26 7-15 11-14 18-28 6-10 5-11 30-54	46.29 46.79 78.69 64.39 60.09 45.59 55.69 52.09
NO. 1 21 0 2 4 11 5	Name Jayden Gardner Kadin Shedrick Kihei Clark Reece Beekman Armaan Franklin Isaac McKneely Ben Vander Plas Ryan Dunn Taine Murray	F G G	Min 15:46 20:54 20:26 21:27 18:22 27:36 19:11 26:42 16:04	FG M-A 3-7 2-4 3-4 2-7 3-6 5-8 3-4	3P M-A 0-0 2-3 1-4 2-4 4-6 2-3	FT M-A 3-4 5-6 0-0 2-2 0-0 1-3 2-3	Ri OF 3 2 1 1 0 0 0	ebour 2 5 0 1 3 2 3 5	ds ot 5 7 1 2 3 2 3	Foul: PF FI 4 2 2 6 1 2 2 1 3 1 0 1 1 3 3 3 2 0	42 42 5 7 8 7 8 15 10 13	Te AS 1 0 7 6 0 1 3	21 chn 0 1 0 1 2 0 0	ST 0 3 2 2 0 0 0	Бор Віс В В О 1 О 2 О 0 1	0 0 0 0 0 0 0 0 0 0 0 0 0 0 0 0	+/- 7 24 32 21 18 35 36	1 st FG% 3PT% FT% 2 nd FG% 3PT% FT% GM FG% 3PT% FT%	12-26 7-15 11-14 18-28 6-10 5-11 30-54 13-25	46.29 46.79 78.69 64.39 60.09 45.59 55.69 52.09 64.09
/irgin 1 21 0 2 4 11 5 13	Nane Jayden Gardner Kadin Shedrick Kihei Clark Reece Beekman Armaan Franklin Isaac McKneely Ben Vander Plas Ryan Dunn Taine Murray Chase Coleman	F G G	Min 15:46 20:54 20:26 21:27 18:22 27:36 19:11 26:42 16:04 08:30	FG M-A 3-7 2-4 3-4 2-7 3-6 5-8 3-4 5-6	3P M-A 0-0 2-3 1-4 2-4 4-6 2-3 1-1	FT M-A 3-4 5-6 0-0 2-2 0-0 1-3 2-3 2-4	R 0F 3 2 1 1 0 0 0 0	ebour 2 5 0 1 3 2 3 5 0 0 0 0	ds or 5 7 1 2 3 2 3 6 0 0	Foul: PF FI 4 2 2 6 1 2 2 1 3 1 2 1 3 1 3 1 3 3 3 3 2 0 1 1	42 42 5 7 8 7 10 13 7 0	AS 1 0 7 6 0 1 3 2 1 2	21 cchn 0 1 0 1 2 0 0 0 0 0 1	ical ST 0 3 2 2 0 0 0 2 0 0 0 0 0 0 0 0 0 0 0 0 0	Bid BS 0 1 0 2 0 0 1 3 1 0	Docks BA 0 0 0 0 0 0 0 0 0 0 0 0 0 0 0 0 0 0	+/- 7 24 32 21 18 35 36 36 15 8	1 st FG% 3PT% FT% 2 nd FG% 3PT% FT% GM FG% 3PT% FT%	12-26 7-15 11-14 18-28 6-10 5-11 30-54 13-25 16-25	46.29 46.79 78.69 64.39 60.09 45.59 55.69 52.09 64.09
/irgin NO. 1 21 0 2 4 11 5 13 10	Name Jayden Gardner Kadin Shedrick Kihei Clark Reece Beekman Armaan Franklin Isaac McKneely Ben Vander Plas Ryan Dunn Taine Murray	F G G	Min 15:46 20:54 20:26 21:27 18:22 27:36 19:11 26:42 16:04	FG M-A 3-7 2-4 3-4 2-7 3-6 5-8 3-4 5-6 3-6 3-6	3P M-A 0-0 2-3 1-4 2-4 4-6 2-3 1-1 1-3	FT M-A 3-4 5-6 0-0 2-2 0-0 1-3 2-3 2-4 0-0	Ri OF 3 2 1 1 0 0 0 0 1 0 0 1 0 1 0 1 1	ebour 2 5 0 1 3 2 3 5 0 0 0 2	ds or 5 7 1 2 3 2 3 6 0 0 3	Foul: PF FI 4 2 2 6 1 2 2 1 3 1 0 1 1 3 3 3 2 0	42 3 7 8 15 10 13 7 0 3	Te AS 1 0 7 6 0 1 3 2 1	21 chn 0 1 2 0 0 0 0 0 0 1 0 0 0 0 0 0 0 0	ical ST 0 3 2 2 0 0 0 0 2 0 0	Foul Blc BS 0 1 0 2 0 0 1 3 1	0 0 0 0 0 0 0 0 0 0 0 0 0 0 0 0 0 0 0	+/- 7 24 32 21 18 35 36 36 15	1 st FG% 3PT% FT% 2 nd FG% 3PT% FT% GM FG% 3PT% FT%	12-26 7-15 11-14 18-28 6-10 5-11 30-54 13-25 16-25	46.29 46.79 78.69 64.39 60.09 45.59 55.69 52.09 64.09
/irgin NO. 1 21 0 2 4 11 5 13 10 12	Name Jayden Gardner Kadin Shedrick Kihei Clark Reece Beekman Armaan Franklin Isaac McKneely Ben Vander Plas Ryan Dunn Taine Murray Chase Coleman Tristan How	F G G	Min 15:46 20:54 20:26 21:27 18:22 27:36 19:11 26:42 16:04 08:30 05:02	FG M-A 3-7 2-4 3-4 2-7 3-6 5-8 3-4 5-6 3-6 3-6 0-1	3P M-A 0-0 2-3 1-4 2-4 4-6 2-3 1-1 1-3 0-1	FT M-A 3-4 5-6 0-0 2-2 0-0 1-3 2-3 2-4 0-0 0-1	Ri OFF 3 2 1 1 1 0 0 0 0 0 0 1 1 0 0 0	ebour 2 5 0 1 3 2 3 5 0 0 0 2 1	ds ot 5 7 1 2 3 2 3 6 0 0 3 3 3	Foul: PF FI 4 2 2 6 1 2 2 1 3 1 2 1 3 1 3 1 3 3 3 3 2 0 1 1	42 42 5 7 8 7 8 7 8 15 10 13 7 0 3 0	AS 1 0 7 6 0 1 3 2 1 2	21 cchn 0 1 0 1 2 0 0 0 0 0 1	ical ST 0 3 2 2 0 0 0 2 0 0 0 0 0 0 0 0 0 0 0 0 0	Bid BS 0 1 0 2 0 0 1 3 1 0	Docks BA 0 0 0 0 0 0 0 0 0 0 0 0 0 0 0 0 0 0	+/- 7 24 32 21 18 35 36 36 15 8	1 st FG% 3PT% FT% 2 nd FG% 3PT% FT% GM FG% 3PT% FT%	12-26 7-15 11-14 18-28 6-10 5-11 30-54 13-25 16-25	46.29 46.79 78.69 64.39 60.09 45.59 55.69 52.09 64.09

	MON	UVA							
		-	Points from	MON	UVA	Period	by Pe	riod S	corina
	1 - 1	47 (2 nd 1:02)	Turnovers	2	35		1st	2nd	TOT
Best Scoring Run	4(1 st 18:47)	17(2 nd 11:43)	Paint	24	32				
Lead Changes		1	Second Chance	2	15	MON	21	21	42
Times Tied		2	Fast Breaks	2	12	UVA	42	47	89
Time with Lead	06:13	32:33	Bench	12	48	UVA	42	47	09

			3 -	NO.	16	S VI	RG	INI	A	86	5,	NC	Э.	5	BA	١Y	_0	R T	79		
NC	ал						V	Basketb: irginia 2 T-Mob 122-23 M	at l ie Are	Bayl	or s Veg						Offic	ials: R	lay Natili,	Game Du	ne: 4:00 PM ration: 2:19 Greg Nixon
Virgi	nia - 86		Re	cord: 3	-0																
				FG	3P	FT		ounds		ouls	ΤР	AS	то	sт		cks	+/-			ng By Pe	
	Name	ner F	Min	M-A	M-A	M-A		DR TOT			-			-	BS	BA		1 st	FG%	12-25	48.0%
1 21	Jayden Gardr Kadin Shedric		17:12	1-4 6-6	0-0	5-7 5-7		33 33	2	4	7	2	2	1	0	0	3		3PT% FT%	1-2 5-9	50.0% 55.6%
21	Kihei Clark	K F	32:16	3-8	1-2	0-0		33 44	0	2	7	3	2	2	2	0	-2		FI%	5-9 13-20	55.6% 65.0%
2	Reece Beekm		33:32	2-6	2-2	4-4		1 1	1	3	10	10	3	1	1	1	5	2110	3PT%	13-20 8-12	66.7%
4	Armaan Frank		33:26	7-12	3-6	9-10		3 4	2	5	26	1	1	3	0	1	4		5P1%	22-26	84.6%
5	Ben Vander P	las	24:06	4-5	2-3	4-6	0	2 2	1	4	14	1	1	1	0	0	6	GM	FG%	25-45	55.6%
11	Isaac McKnee	ely	11:13	0-1	0-0	0-0	0	0 0	1	0	0	2	0	0	0	0	14		3PT%	9-14	64.3%
22	Francisco Cat	ffaro	06:18	1-1	0-0	0-0	2	0 2	2	0	2	0	0	0	0	0	9		FT%	27-35	77.1%
13	Ryan Dunn		06:34	1-2	1-1	0-1	0	0 0	1	1	3	0	0	0	0	0	3		Dead	Ball Rebo	unds: 3, 0
Tear							5	38			0		2								
Tota	ils			25-45	9-14	27-35	8	19 27	15	24	86	20	14	8	3	2	7				
										Tee	chnie	cal F	ouls	:Fra	nklin	2 nd	12:08				
Baylo	or - 79		Re	cord: 3	-1																
				FG	3P	FT		ound		buls	ΤР	AS	то	ST	Blo		+/-			ng By Pe	
-	Name		Min	M-A	M-A	M-A	OR 1	DR TO				-	-	-	BS	BA		1 st	FG%	13-30	43.3%
0	Flo Thamba	F	26:47 22:13	3-3	0-0	0-0							1	1	0						
11	Jalen Bridges Kevonte Geor	F				0.0			3	2	6	2				0	-1		3PT%	7-17	41.2%
1				0-5	0-3	2-2	1	1 2	2	1	2	0	1	1	1	2	-3		FT%	0-2	0%
4	L L Cruor		27:26	6-15	3-6	5-5	1 0	1 2 0 0	2	1 5	2 20	0 2	1 5	1 2	1 0	2 0	-3 1	2 nd	FT% FG%	0-2 15-28	0% 53.6%
4	LJ Cryer	G	27:26 31:12	6-15 8-12	3-6 3-5	5-5 0-0	1 0 0	1 2 0 0 0 0	2 5 1	1 5 1	2 20 19	0 2 4	1 5 0	1 2 0	1 0 0	2 0 0	-3 1 2	2 nd	FT% FG% 3PT%	0-2 15-28 4-9	0% 53.6% 44.4%
4 10 3	LJ Cryer Adam Flagler Dale Bonner		27:26	6-15	3-6	5-5	1 0	1 2 0 0	2	1 5	2 20	0 2	1 5	1 2	1 0	2 0	-3 1	2	FT% FG% 3PT% FT%	0-2 15-28 4-9 12-12	0% 53.6% 44.4% 100%
10	Adam Flagler Dale Bonner	G	27:26 31:12 37:09	6-15 8-12 5-14	3-6 3-5 4-8	5-5 0-0 1-1	1 0 0	1 2 0 0 0 0 2 2	2 5 1 2	1 5 1 0	2 20 19 15	0 2 4 7	1 5 0 3	1 2 0 2	1 0 0	2 0 0	-3 1 2 -7	2	FT% FG% 3PT%	0-2 15-28 4-9	0% 53.6% 44.4%
10 3	Adam Flagler	G	27:26 31:12 37:09 22:50	6-15 8-12 5-14 1-3	3-6 3-5 4-8 0-2	5-5 0-0 1-1 2-2	1 0 0 1	1 2 0 0 0 0 2 2 3 4	2 5 1 2 5	1 5 1 0 2	2 20 19 15 4	0 2 4 7 0	1 5 0 3 2	1 2 0 2 0	1 0 0 0	2 0 0 1	-3 1 2 -7 -15	2	FT% FG% 3PT% FT% FG%	0-2 15-28 4-9 12-12 28-58	0% 53.6% 44.4% 100% 48.3%
10 3 15	Adam Flagler Dale Bonner Josh Ojianwu	G G na	27:26 31:12 37:09 22:50 09:00	6-15 8-12 5-14 1-3 1-1	3-6 3-5 4-8 0-2 0-0	5-5 0-0 1-1 2-2 0-0	1 0 0 1 1	1 2 0 0 0 0 2 2 3 4 2 3	2 5 1 2 5 1	1 5 1 0 2 1	2 20 19 15 4 2	0 2 4 7 0	1 5 0 3 2 0	1 2 0 2 0 0	1 0 0 1 1	2 0 1 0 0	-3 1 2 -7 -15 -10	2	FT% FG% 3PT% FT% FG% 3PT% FT%	0-2 15-28 4-9 12-12 28-58 11-26	0% 53.6% 44.4% 100% 48.3% 42.3% 85.7%
10 3 15 33	Adam Flagler Dale Bonner Josh Ojianwu Caleb Lohner Langston Love	G G na	27:26 31:12 37:09 22:50 09:00 19:44	6-15 8-12 5-14 1-3 1-1 4-4	3-6 3-5 4-8 0-2 0-0 1-1	5-5 0-0 1-1 2-2 0-0 2-4	1 0 0 1 1 3	1 2 0 0 0 0 2 2 3 4 2 3 2 5	2 5 1 2 5 1 3	1 5 1 0 2 1 3	2 20 19 15 4 2 11	0 2 4 7 0 0	1 5 0 3 2 0 0	1 2 0 2 0 0 1	1 0 0 1 1 0 0	2 0 1 0 0 0 0	-3 1 2 -7 -15 -10 -3	2	FT% FG% 3PT% FT% FG% 3PT% FT%	0-2 15-28 4-9 12-12 28-58 11-26 12-14	0% 53.6% 44.4% 100% 48.3% 42.3% 85.7%
10 3 15 33 13	Adam Flagler Dale Bonner Josh Ojianwu Caleb Lohner Langston Love	G G na	27:26 31:12 37:09 22:50 09:00 19:44	6-15 8-12 5-14 1-3 1-1 4-4	3-6 3-5 4-8 0-2 0-0 1-1	5-5 0-0 1-1 2-2 0-0 2-4	1 0 0 1 1 3 0 5	1 2 0 0 2 2 3 4 2 3 2 5 0 0	2 5 1 2 5 1 3 2	1 5 1 0 2 1 3 0	2 20 19 15 4 2 11 0	0 2 4 7 0 0	1 5 0 3 2 0 0 0	1 2 0 2 0 0 1	1 0 0 1 1 0 0	2 0 1 0 0 0 0	-3 1 2 -7 -15 -10 -3	2	FT% FG% 3PT% FT% FG% 3PT% FT%	0-2 15-28 4-9 12-12 28-58 11-26 12-14	0% 53.6% 44.4% 100% 48.3% 42.3% 85.7%
10 3 15 33 13 Tear	Adam Flagler Dale Bonner Josh Ojianwu Caleb Lohner Langston Love	G G na	27:26 31:12 37:09 22:50 09:00 19:44	6-15 8-12 5-14 1-3 1-1 4-4 0-1	3-6 3-5 4-8 0-2 0-0 1-1 0-1	5-5 0-0 1-1 2-2 0-0 2-4 0-0	1 0 0 1 1 3 0 5 12	1 2 0 0 2 2 3 4 2 3 2 5 0 0 3 8	2 5 1 2 5 1 3 2 2 4	1 5 1 2 1 3 0	2 20 19 15 4 2 11 0 79	0 2 4 7 0 0 0 0 0	1 5 0 3 2 0 0 0 1 13	1 2 0 0 1 0 7	1 0 0 1 0 0 0 0	2 0 1 0 0 0 0 0 3	-3 1 2 -7 -15 -10 -3 1 -7	2	FT% FG% 3PT% FT% FG% 3PT% FT%	0-2 15-28 4-9 12-12 28-58 11-26 12-14	0% 53.6% 44.4% 100% 48.3% 42.3% 85.7%
10 3 15 33 13 Tear	Adam Flagler Dale Bonner Josh Ojianwu Caleb Lohner Langston Love	G G na	27:26 31:12 37:09 22:50 09:00 19:44	6-15 8-12 5-14 1-3 1-1 4-4 0-1 28-58	3-6 3-5 4-8 0-2 0-0 1-1 0-1	5-5 0-0 1-1 2-2 0-0 2-4 0-0 12-14	1 0 0 1 1 3 0 5 12 Te	1 2 0 0 2 2 3 4 2 3 2 5 0 0 3 8 17 29 echnic	2 5 1 2 5 1 3 2 2 4 al Fo	1 5 1 2 1 3 0 15 0	2 20 19 15 4 2 11 0 79 Boni	0 2 4 7 0 0 0 0 15	1 5 0 3 2 0 0 0 1 13	1 2 0 0 1 0 7	1 0 0 1 0 0 0 2	2 0 1 0 0 0 0 0 0 3 er 2 ^{no}	-3 1 2 -7 -15 -10 -3 1 -7	2	FT% FG% 3PT% FT% FG% 3PT% FT%	0-2 15-28 4-9 12-12 28-58 11-26 12-14	0% 53.6% 44.4% 100% 48.3% 42.3% 85.7%
10 3 15 33 13 Tear Tota	Adam Flagler Dale Bonner Josh Ojianwu Caleb Lohner Langston Love n	G G B Vir	27:26 31:12 37:09 22:50 09:00 19:44 03:39	6-15 8-12 5-14 1-3 1-1 4-4 0-1 28-58	3-6 3-5 4-8 0-2 0-0 1-1 0-1 11-26	5-5 0-0 1-1 2-2 0-0 2-4 0-0 12-14	1 0 0 1 1 3 0 5 12 Te	1 2 0 0 2 2 3 4 2 3 2 5 0 0 3 8 17 29 echnic	2 5 1 2 5 1 3 2 2 0 24 al Fo	1 5 1 2 1 3 0 15 0	2 20 19 15 4 2 11 0 79 Boni	0 2 4 7 0 0 0 0 15 ner 2 by F	1 5 0 3 2 0 0 0 1 13 nd17 Perio	1 2 0 2 0 1 0 7 7 :11L	1 0 0 1 0 0 2 .ohne	2 0 1 0 0 0 0 3 er 2 nd	-3 1 2 -7 -15 -10 -3 1 -7	2	FT% FG% 3PT% FT% FG% 3PT% FT%	0-2 15-28 4-9 12-12 28-58 11-26 12-14	0% 53.6% 44.4% 100% 48.3% 42.3% 85.7%
10 3 15 33 13 Teal Tota	Adam Flagler Dale Bonner Josh Ojianwu Caleb Lohner Langston Love n Ils	G G 9 vir 22 (2 nd 10:48)	27:26 31:12 37:09 22:50 09:00 19:44 03:39 ba	6-15 8-12 5-14 1-3 1-1 4-4 0-1 28-58 y 4:11)	3-6 3-5 4-8 0-2 0-0 1-1 0-1 11-26 Points Turno	5-5 0-0 1-1 2-2 0-0 2-4 0-0 12-14	1 0 0 1 1 3 0 5 12 Te	1 2 0 0 2 2 3 4 2 3 2 5 0 0 3 8 17 29 echnic vir t 21	2 5 1 2 5 1 3 2 2 0 24 al Fo 5 ay 14	1 5 1 2 1 3 0 15 0	2 20 19 15 4 2 11 0 79 Boni	0 2 4 7 0 0 0 0 15	1 5 0 3 2 0 0 0 1 13	1 2 0 2 0 1 0 7 7 :11L	1 0 0 1 0 0 0 2	2 0 1 0 0 0 0 3 er 2 nd	-3 1 2 -7 -15 -10 -3 1 -7	2	FT% FG% 3PT% FT% FG% 3PT% FT%	0-2 15-28 4-9 12-12 28-58 11-26 12-14	0% 53.6% 44.4% 100% 48.3% 42.3% 85.7%
10 3 15 33 13 Tear Tota Bigg	Adam Flagler Dale Bonner Josh Ojianwur Caleb Lohner n Langston Lower n Is gest lead t Scoring Run	G G 9 <u>vir</u> 22 (2 nd 10:48) 14(2 nd 13:04)	27:26 31:12 37:09 22:50 09:00 19:44 03:39	6-15 8-12 5-14 1-3 1-1 4-4 0-1 28-58 y 4:11)	3-6 3-5 4-8 0-2 0-0 1-1 0-1 11-26 Points Turno Paint	5-5 0-0 1-1 2-2 0-0 2-4 0-0 12-14	1 0 0 1 1 1 3 0 5 12 Te	1 2 0 0 2 2 3 4 2 3 2 5 0 0 3 8 17 29 echnic vir t 21 24	2 5 1 2 5 1 3 2 2 1 3 2 2 1 3 2 2 1 3 2 2 1 3 2 2 1 1 3 2 2 1 1 3 2 2 1 1 3 2 2 1 1 3 2 2 5 5 1 1 3 2 2 5 5 1 1 3 2 2 5 5 1 1 3 2 5 5 1 1 2 5 5 1 1 2 2 5 5 1 1 2 2 5 5 1 1 2 2 5 5 1 1 2 2 5 5 5 1 1 2 2 5 5 5 1 2 2 5 5 5 1 2 2 5 5 5 5	1 5 1 0 2 1 3 0 4 15 0 0 15	2 20 19 15 4 2 11 0 79 Boni	0 2 4 7 0 0 0 0 15 ner 2 by F	1 5 0 3 2 0 0 0 1 13 nd17 Perio	1 2 0 2 0 1 0 7 7 :11L d Se d	1 0 0 1 0 0 2 .ohne	2 0 1 0 0 0 0 3 er 2 nd	-3 1 2 -7 -15 -10 -3 1 -7	2	FT% FG% 3PT% FT% FG% 3PT% FT%	0-2 15-28 4-9 12-12 28-58 11-26 12-14	0% 53.6% 44.4% 100% 48.3% 42.3% 85.7%
10 3 15 33 Tear Tota Bigg Bess Lead	Adam Flagler Dale Bonner Josh Ojianwu Caleb Lohner Langston Love n Ils	G G 9 vir 22 (2 nd 10:48)	27:26 31:12 37:09 22:50 09:00 19:44 03:39 ba	6-15 8-12 5-14 1-3 1-1 4-4 0-1 28-58 y 4:11)	3-6 3-5 4-8 0-2 0-0 1-1 0-1 11-26 Points Turno Paint	5-5 0-0 1-1 2-2 0-0 2-4 0-0 12-14 12-14 sfrom vers	1 0 0 1 1 1 3 0 5 12 Te	1 2 0 0 2 2 3 4 2 3 2 5 0 0 3 8 17 29 echnic vir t 21 24	2 5 1 2 5 1 3 2 2 0 24 al Fo 5 ay 14	1 5 1 0 2 1 3 0 4 15 0 0 15	2 20 19 15 4 2 11 0 79 Bonn	0 2 4 7 0 0 0 0 0 15 15 by F	1 5 0 3 2 0 0 0 0 1 13 13 nd17 Perio	1 2 0 2 0 1 0 7 7 :11L d Sc d	1 0 0 1 0 0 0 0 2 ohne Corir TOT	2 0 1 0 0 0 0 3 er 2 nd	-3 1 2 -7 -15 -10 -3 1 -7	2	FT% FG% 3PT% FT% FG% 3PT% FT%	0-2 15-28 4-9 12-12 28-58 11-26 12-14	0% 53.6% 44.4% 100% 48.3% 42.3% 85.7%
10 3 15 33 13 Tear Tota Bigg Bes	Adam Flagler Dale Bonner Josh Ojianwur Caleb Lohner n Langston Lower n Is gest lead t Scoring Run	G G 9 <u>vir</u> 22 (2 nd 10:48) 14(2 nd 13:04)	27:26 31:12 37:09 22:50 09:00 19:44 03:39 ba	6-15 8-12 5-14 1-3 1-1 4-4 0-1 28-58 y 4:11)	3-6 3-5 4-8 0-2 0-0 1-1 0-1 11-26 Points Turno Paint	5-5 0-0 1-1 2-2 0-0 2-4 0-0 12-14	1 0 0 1 1 1 3 0 5 12 Te	1 2 0 0 2 2 3 4 2 3 2 5 0 0 3 8 17 29 echnic vir t 21 24	2 5 1 2 5 1 3 2 2 1 3 2 2 1 3 2 2 1 3 2 2 1 3 2 2 1 1 3 2 2 1 1 3 2 2 1 1 3 2 2 5 5 1 1 3 2 2 5 5 1 1 3 2 2 5 5 1 1 3 2 2 5 5 1 1 2 5 5 1 1 2 5 5 5 1 1 2 2 5 5 1 1 2 2 5 5 1 1 2 2 5 5 5 1 1 2 2 5 5 5 1 2 5 5 5 5	1 5 1 0 2 1 3 0 4 15 0 0 15	2 20 19 15 4 2 11 0 79 Bonn	0 2 4 7 0 0 0 0 0 15 15 by F	1 5 0 3 2 0 0 0 0 1 13 13 nd17 Perio	1 2 0 2 0 1 0 7 7 :11L d Se d	1 0 0 1 0 0 0 0 2 ohne Corir TOT	2 0 1 0 0 0 0 3 er 2 nd	-3 1 2 -7 -15 -10 -3 1 -7	2	FT% FG% 3PT% FT% FG% 3PT% FT%	0-2 15-28 4-9 12-12 28-58 11-26 12-14	0% 53.6% 44.4% 100% 48.3% 42.3% 85.7%

GAME 4 - NO. 16 VIRGINIA 70, NO. 19 ILLINOIS 61

NC	'AA)								Illin 10/22	nois T-Mob	at V ile Are	k Scor I rgin na, Las asketb	ia s Veg									Game Tin Game Du	
																			Offic	ials: B	ert Smith	, Ray Natii	, Greg Ni
Ilinoi	s - 61			Rec	cord: 4-1		1				-	. 1	_							_			
					FG	3P	FT		bour		Fou		TP .	AS	то	ST	Blo		+/-			ng By P	
	Name		_	Min	M-A	M-A	M-A		DR	-		FD .				-	BS	BA		1.	FG%	12-30	40.0
	Matthew May	•••		22:56	2-7	0-2	0-0	0	4	4	1		4	0	0	0	0	1	-5		3PT%	4-12	33.3
33	Coleman Haw			30:32	4-9	2-5	0-1	1	0	1	1		10	3	3	0	3	0	-13		FT%	3-6	50'
0	Terrence Sha			35:05	4-10	1-5	0-2	0	4	4	5		9	6	6	1	0	0	-12	-	FG%	12-29	41.4
	RJ Melendez			27:14	3-7	2-4	0-0	0	0	0	3		8	0	2	1	0	0	-12		3PT%	5-14	35.7
	Skyy Clark		- I I	22:23	2-4	2-4	2-2	2	2	4	3		8	1	- 1	0	0	0	-11		FT%	1-3	33.3
1	Sencire Harris	S		09:22	1-3	0-1	1-2	1	1	2	2		3	1	0	0	1	0	7		FG%	24-59	40.7
3	Jayden Epps			26:52	6-13	2-5	0-0	1	3	4	4		14	0	0	2	0	1	1		3PT%	9-26	34.6
	Ty Rodgers			07:46	0-1	0-0	0-0	1	2	3	2		0	0	0	0	0	0	1		FT%	4-9	44.4
42	Dain Dainja			17:50	2-5	0-0	1-2	1	5	6	1		5	0	0	1	0	0	-1		Dead	Ball Reb	ounds: 1
	n							4	2	6		_	0		0								
fota	-			Ber	24-59	9-26	4-9	11	23	34	22	14 6	51		13 chn	5 ical	4 Fou	2 Is::N	-9 ONE				
rota	ls iia - 70			Rec	24-59 cord: 4-0		4-9 FT			34 unds				Te	chn	ical	Fou	ls::N		_	Shooti	na By P	eriod
Tota Tirgin	-			Rec	cord: 4-0	0			ebo		s Fo	14 e	51 TP		-	-	Fou				Shooti FG%	ng By P 10-27	
Tota 'irgin	ia - 70	ner	F		FG	3P	FT	R	ebo	und	s Fo T PF	ouls		Te	chn	ical	Fou	ls::N ocks	ONE	1 st		5,	37.0
Total 'irgin NO. 1	iia - 70 Name			Min	FG M-A	3Р м-а	FT M-A	R	ebo R DR	unds	s Fo	ouls FD	ТР	Te AS	TO	ical ST	Fou Blo BS	IS::N ocks BA	ONE +/-	1 st	FG%	10-27	37.0 33.3
Total irgin NO. 1 21	iia - 70 Name Jayden Gardr	:k	F	Min 26:46	Cord: 4-0 FG M-A 3-5	3P M-A 0-0	FT M-A 6-9	R 0F 2	ebo R DR 3	unda to 5	s Fo T PF	FD 5	TP	Те АS 1	TO 3	ST	Fou Blo BS	IS::N DCKS BA	ONE +/- 13	1 st	FG% 3PT%	10-27 4-12	37.0 33.3 62.5
Virgin	iia - 70 Name Jayden Gardr Kadin Shedric	:k	F G	Min 26:46 19:21	FG M-A 3-5 2-3	3P M-A 0-0 0-0 2-4 1-3	FT M-A 6-9 3-4	8 0F 2 1	ebo 3 DR 3 5 2 3	unds to 5 6	FC T PF 1 2 1 2	FD 5 2 2 7	TP 12 7	Te AS 1 1	TO 3 2	ST 1 2 3	Fou Blo BS 0 1	Is::N DCks BA 1 0	ONE +/- 13 7	1 st 2 nd	FG% 3PT% FT%	10-27 4-12 5-8	37.0 33.3 62.5 47.6
NO. 1 21 0 2	ia - 70 Name Jayden Gardr Kadin Shedric Kihei Clark	k (nan (F G G	Min 26:46 19:21 34:10	FG M-A 3-5 2-3 4-9	3P M-A 0-0 0-0 2-4	FT M-A 6-9 3-4 2-2	8 0F 2 1	ebo 3 DR 3 5 2 3	unds то 5 6 3	5 Fo T PF 1 2 1 2 3	FD 5 2 2	TP 12 7 12 17 9	AS 1 3	TO 3 2 2	ST 1 2	Fou BIC BS 0 1 0	DCKS BA 1 0 2	+/- 13 7 13	1 st 2 nd	FG% 3PT% FT% FG%	10-27 4-12 5-8 10-21	37.0 33.3 62.5 47.6 20.0
NO. 1 21 0 2 4	ia - 70 Name Jayden Gardr Kadin Shedric Kihei Clark Reece Beekm	ik nan (klin (F G G G	Min 26:46 19:21 34:10 33:35	FG M-A 3-5 2-3 4-9 5-12	3P M-A 0-0 0-0 2-4 1-3	FT M-A 6-9 3-4 2-2 6-8	8 0F 2 1 1	ebo 3 DR 3 5 2 3	unds 5 6 3 4	5 FC T PF 1 2 1 2 3	FD 5 2 2 7	TP 12 7 12 17	AS 1 1 3 3	TO 3 2 2 1	ST 1 2 3	Bio BS 0 1 0 0	BA 1 0 2 0	+/- 13 7 13 14	1 st 2 nd	FG% 3PT% FT% FG% 3PT%	10-27 4-12 5-8 10-21 1-5	37.0 33.3 62.5 47.6 20.0 83.3
NO. 1 21 0 2 4 5	ia - 70 Name Jayden Gardr Kadin Shedric Kihei Clark Reece Beekm Armaan Frank	k (nan (klin (las	F G G G	Min 26:46 19:21 34:10 33:35 33:50	FG M-A 3-5 2-3 4-9 5-12 4-12	3P M-A 0-0 0-0 2-4 1-3 1-5	FT M-A 6-9 3-4 2-2 6-8 0-0	8 01 2 1 1 1 0	ebo 3 DR 3 5 2 3 5	unds 5 6 3 4 5	5 Fo T PF 1 2 1 2 3	FD 5 2 7 2	TP 12 7 12 17 9	AS 1 1 3 3 0	TO 3 2 2 1 2	ST 1 2 3 2	Fou Blo BS 0 1 0 0 0 0	Is::N BA 1 0 2 0 1	+/- 13 7 13 14 10	1 st 2 nd GM	FG% 3PT% FT% FG% 3PT% FT%	10-27 4-12 5-8 10-21 1-5 20-24	37.0 33.3 62.5 47.6 20.0 83.3 41.7
NO. 1 21 0 2 4 5 22	ia - 70 Name Jayden Gardr Kadin Shedric Kihei Clark Reece Beekm Armaan Frank Ben Vander P	k (nan (klin (las ffaro	F G G G Z G	Min 26:46 19:21 34:10 33:35 33:50 24:10	FG M-A 3-5 2-3 4-9 5-12 4-12 0-3	3P M-A 0-0 0-0 2-4 1-3 1-5 0-3	FT M-A 6-9 3-4 2-2 6-8 0-0 8-9	R 0F 2 1 1 1 2 2 2 2 1 1 2 2 2 2 1 2 2 2 1 2 2 1 2 2 1 2 1 2 1 2 1 2 1 2 1 2 1 2 1 1 2 1 2 1 2 1 2 1 2 1 2 1 1 2 1 1 2 1 1 2 1 2 1 2 1 1 2 1 1 2 1 1 1 1 1 2 1 1 1 2 1 1 1 1 2 1	ebo 3 DR 3 5 2 3 5 8	unds 5 6 3 4 5	5 Fo 7 PF 1 2 1 2 3 2	FD 5 2 7 2 4	TP 12 7 12 17 9 8	AS 1 1 3 3 0 2	TO 3 2 1 2 1	ST 1 0 2 3 2 0	Fou BS 0 1 0 0 0 0 0	BA 1 0 2 0 1 0	+/- 13 7 13 14 10 1	1 st 2 nd GM	FG% 3PT% FT% FG% 3PT% FT% FG%	10-27 4-12 5-8 10-21 1-5 20-24 20-24	37.0 33.3 62.5 47.6 20.0 83.3 41.7 29.4
NO. 1 21 0 2 4 5 22 11	ia - 70 Name Jayden Gardr Kadin Shedric Kihei Clark Reece Beekm Armaan Franh Ben Vander P Francisco Cal	k (nan (klin (las ffaro	F G G G G	Min 26:46 19:21 34:10 33:35 33:50 24:10 09:43	Cord: 4-0 FG M-A 3-5 2-3 4-9 5-12 4-12 0-3 1-1	3P M-A 0-0 2-4 1-3 1-5 0-3 0-0	FT M-A 6-9 3-4 2-2 6-8 0-0 8-9 0-0	R 01 2 1 1 1 0 2 1	ebo 3 DR 3 5 2 3 5 8 1	unds 5 6 3 4 5 10 2	5 FC T PF 1 2 1 2 3 2 2 2	FD 5 2 2 7 2 4 0	TP 12 7 12 17 9 8 2	AS 1 1 3 3 0 2 0	TO 3 2 1 2 1 2 1 1 1	ical ST 1 0 2 3 2 0 0	Fou BIG BS 0 1 0 0 0 0 0 1	BA 0 2 0 1 0 1 0 0 1 0 0 0	+/- 13 7 13 14 10 1 -3	1 st 2 nd GM	FG% 3PT% FT% FG% 3PT% FG% 3PT% FT%	10-27 4-12 5-8 10-21 1-5 20-24 20-24 5-17	37.0 33.3 62.5 47.6 20.0 83.3 41.7 29.4 78.1
Tota NO. 1 21 0 2 4 5 22 11 13	ia - 70 Name Jayden Gardr Kadin Shedric Kihei Clark Reece Beekm Armaan Fran Ben Vander P Francisco Cal Isaac McKnee Ryan Dunn	k (nan (klin (las ffaro	F G G G G	Min 26:46 19:21 34:10 33:35 33:50 24:10 09:43 15:03	Cord: 4-0 FG M-A 3-5 2-3 4-9 5-12 4-12 0-3 1-1 1-3	3P M-A 0-0 2-4 1-3 1-5 0-3 0-0 1-2	FT 6-9 3-4 2-2 6-8 0-0 8-9 0-0 0-0	R 01 2 1 1 1 1 0 2 1 0	ebo 3 DR 3 5 2 3 5 8 1 0	unds 5 6 3 4 5 10 2 0	FC T PF 1 2 1 2 3 2 2 1	FD 5 2 7 2 7 2 4 0 0	TP 12 7 12 17 9 8 2 3	AS 1 1 3 0 2 0 0	TO 3 2 2 1 2 1 1 0	ST 1 2 3 2 0 0 0	Fou BIC BS 0 1 0 0 0 0 1 0 0	BA 1 0 2 0 1 0 1 0 0 0 0 0 0 0 0	+/- 13 7 13 14 10 1 -3 -7	1 st 2 nd GM	FG% 3PT% FT% FG% 3PT% FG% 3PT% FT%	10-27 4-12 5-8 10-21 1-5 20-24 20-48 5-17 25-32	37.0 33.3 62.5 47.6 20.0 83.3 41.7 29.4 78.1
/irgin NO. 1 21 0 2 4 5 22 11 13 Tean	ia - 70 Name Jayden Gardr Kadin Shedric Kihei Clark Reece Beekn Armaan Frank Ben Vander P Francisco Cat Isaac McKnee Ryan Dunn	k (nan (klin (las ffaro	F G G G G	Min 26:46 19:21 34:10 33:35 33:50 24:10 09:43 15:03	Cord: 4-0 FG M-A 3-5 2-3 4-9 5-12 4-12 0-3 1-1 1-3	3P M-A 0-0 2-4 1-3 1-5 0-3 0-0 1-2 0-0	FT 6-9 3-4 2-2 6-8 0-0 8-9 0-0 0-0	R 08 1 1 1 1 1 1 1 1 1 1 0 0 2 1 1 0 0 0 1	ebo 3 DR 3 5 2 3 5 8 1 0 1	unds to 5 6 3 4 5 10 2 0 1 1	FC T PF 1 2 1 2 1 2 3 2 2 1 0	FD 5 2 7 2 4 0 0	TP 12 7 12 17 9 8 2 3 0	AS 1 1 3 3 0 2 0 0 0 0 0 0 0 10	TO 3 2 2 1 2 1 1 0 0 0 12	ST 1 2 3 2 0 0 0 0 0 8	Bid BS 0 1 0 0 0 0 1 0 0 1 0 0 2	Is::N bocks BA 1 0 2 0 1 0 0 0 0 0 0 0 0 0 0 0 0 0	+/- 13 7 13 14 10 1 -3 -7 -3 9	1 st 2 nd GM	FG% 3PT% FT% FG% 3PT% FG% 3PT% FT%	10-27 4-12 5-8 10-21 1-5 20-24 20-48 5-17 25-32	37.0° 33.3° 62.5° 47.6° 20.0° 83.3° 41.7° 29.4° 78.1°
NO. 1 21 0 2 4 5 22 11 13 Tean	ia - 70 Name Jayden Gardr Kadin Shedric Kihei Clark Reece Beekn Armaan Frank Ben Vander P Francisco Cat Isaac McKnee Ryan Dunn	k (nan (klin (las ffaro	F G G G G	Min 26:46 19:21 34:10 33:35 33:50 24:10 09:43 15:03	FG M-A 3-5 2-3 4-9 5-12 4-12 0-3 1-1 1-3 0-0	3P M-A 0-0 2-4 1-3 1-5 0-3 0-0 1-2 0-0	FT 6-9 3-4 2-2 6-8 0-0 8-9 0-0 0-0 0-0	R 08 1 1 1 1 1 1 1 1 1 1 0 0 2 1 1 0 0 0 1	ebo 3 DR 3 5 2 3 5 8 1 0 1 0	unds to 5 6 3 4 5 10 2 0 1 1	FC T PF 1 2 1 2 1 2 3 2 2 1 0	FD 5 2 7 2 4 0 0	TP 12 7 12 17 9 8 2 3 0 0	AS 1 1 3 3 0 2 0 0 0 0 0 0 0 10	TO 3 2 2 1 2 1 1 0 0 0 12	ST 1 2 3 2 0 0 0 0 0 8	Bid BS 0 1 0 0 0 0 1 0 0 1 0 0 2	Is::N bocks BA 1 0 2 0 1 0 0 0 0 0 0 0 0 0 0 0 0 0	+/- 13 7 13 14 10 1 -3 -7 -3	1 st 2 nd GM	FG% 3PT% FT% FG% 3PT% FG% 3PT% FT%	10-27 4-12 5-8 10-21 1-5 20-24 20-48 5-17 25-32	37.0 33.3 62.5 47.6 20.0 83.3 41.7 29.4 78.1
NO. 1 21 0 2 4 5 22 11 13 Tean	ia - 70 Name Jayden Gardr Kadin Shedric Kihei Clark Reece Beekn Armaan Frank Ben Vander P Francisco Cat Isaac McKnee Ryan Dunn	k (nan (klin (las ffaro	F G G G G	Min 26:46 19:21 34:10 33:35 33:50 24:10 09:43 15:03	FG MA 3-5 2-3 4-9 5-12 4-12 0-3 1-1 1-3 0-0 20-48	3P M-A 0-0 2-4 1-3 1-5 0-3 0-0 1-2 0-0 5-17	FT M-A 6-9 3-4 2-2 6-8 0-0 0-0 0-0 0-0 25-3	R 01 2 1 1 1 0 2 1 1 0 0 0 0 1 2 9	ebo 3 DR 3 5 2 3 5 8 1 0 1 0 28	unds to 5 6 3 4 5 10 2 0 1 1 3 37	F C T PF 1 2 1 2 3 2 2 2 1 0 7 14	FD 5 2 2 7 2 4 0 0 0 0 2 2 2 2 2 2 2 2 2 2 2 2 2 2	TP 12 7 12 17 9 8 2 3 0 0 70	AS 1 1 3 0 2 0 0 0 0 0 10 Te	TO 3 2 2 1 2 1 1 0 0 0 12 chn	ST 1 0 2 3 2 0 0 0 0 0 0 0 0 0 0 0 0 0	Bid Bs 0 1 0 0 0 1 0 0 1 0 0 2 Fou	IS::N BA 1 0 2 0 1 0 0 0 0 0 0 0 1 1 0 0 0 0 1 1 0 1 1 0 1 1 0 1 1 0 1 1 0 1 1 0 1 1 1 1 1 1 1 1 1 1 1 1 1	+/- 13 7 13 14 10 1 -3 -7 -3 9	1 st 2 nd GM	FG% 3PT% FT% FG% 3PT% FG% 3PT% FT%	10-27 4-12 5-8 10-21 1-5 20-24 20-48 5-17 25-32	37.0 33.3 62.5 47.6 20.0 83.3 41.7 29.4 78.1
Total 'irgin NO. 1 21 0 2 4 5 22 11 13 Tean Total	ia - 70 Name Jayden Gardr Kadin Shedric Kihei Clark Reece Beekn Armaan Frank Ben Vander P Francisco Cat Isaac McKnee Ryan Dunn	k (i nan (i klin (i l'las ffaro ely	F G G G G (C G (C G (C G) (C (C G) (C C) (C C) (C C) (C C) (C C) (C C) (C) (Min 26:46 19:21 34:10 33:35 33:50 24:10 09:43 15:03 03:22	Cord: 4-0 FG M-A 3-5 2-3 4-9 5-12 4-12 0-3 1-1 1-3 0-0 20-48	3P M-A 0-0 2-4 1-3 1-5 0-3 0-0 1-2 0-0	FT M-A 6-9 3-4 2-2 6-8 0-0 0-0 0-0 0-0 25-3 from	R 01 2 1 1 1 0 2 1 1 0 0 0 0 1 2 9	ebo 3 DR 3 5 2 3 5 8 1 0 1 0	unds to 5 6 3 4 5 10 2 0 1 1 3 37 1 U	FC T PF 1 2 1 2 1 2 3 2 2 1 0	FD 5 2 2 7 2 4 0 0 0 0 2 2 2 2 2 2 2 2 2 2 2 2 2 2	TP 12 7 12 17 9 8 2 3 0 0 70	AS 1 1 3 0 2 0 0 0 0 0 10 Te by P	TO 3 2 2 1 2 1 2 1 1 0 0 0 12 chn	ST 1 0 2 3 2 0 0 0 0 0 0 0 0 0 0 0 0 0	Fou Bld BS 0 1 0 0 0 0 0 1 0 0 0 1 0 0 2 Fou	IS::N BA 1 0 2 0 1 0 0 0 0 0 0 0 0 0 0 0 0 0 0 0	+/- 13 7 13 14 10 1 -3 -7 -3 9	1 st 2 nd GM	FG% 3PT% FT% FG% 3PT% FG% 3PT% FT%	10-27 4-12 5-8 10-21 1-5 20-24 20-48 5-17 25-32	37.0 33.3 62.5 47.6 20.0 83.3 41.7 29.4 78.1
Virgin NO. 1 21 0 2 4 5 22 11 13 Tean Tota Bigg	hia - 70 Name Jayden Gardr Kadin Shedric Kihei Clark Reece Beekm Karmaan Frank Ben Vander P Francisco Cal Isaac McKen Ryan Dunn h	k (i nan (i klin (i las ffaro ely	F G G G G G G G G G G G G G G G G G G G	Min 26:46 19:21 34:10 33:35 33:50 24:10 09:43 15:03 03:22	Cord: 4-6 FG M-A 3-5 2-3 4-9 5-12 4-12 0-3 1-1 1-3 0-0 20-48	3P M-A 0-0 0-0 2-4 1-3 1-5 0-3 0-0 1-2 0-0 5-17 Points	FT M-A 6-9 3-4 2-2 6-8 0-0 0-0 0-0 0-0 25-3 from	R 01 2 1 1 1 0 2 1 1 0 0 0 0 1 2 9	ebo 3 DR 3 5 2 3 5 8 1 0 1 0 28 II	unds to 75 6 3 4 5 6 3 4 5 10 2 0 1 1 3 37 1 U	B Fc 1 2 1 2 1 2 1 2 1 2 1 2 1 2 1 2 1 2 1 2 1 2 1 2 1 2 1 2 1 14	FD 5 2 2 7 2 4 0 0 0 0 0	TP 12 7 12 17 9 8 2 3 0 0 70	AS 1 3 0 2 0 0 10 Te by P 1st	TO 3 2 1 2 1 1 0 0 12 chn erio 2r	ST 1 0 2 3 2 0 0 0 0 0 0 0 0 0 0 0 0 0	Fou Bld BS 0 1 0 0 0 0 0 0 1 0 0 0 1 0 0 0 1 2 Fou Scritt TO	IS::N BA 1 0 2 0 1 0 0 0 0 0 0 0 0 0 0 0 0 0 0 0	+/- 13 7 13 14 10 1 -3 -7 -3 9	1 st 2 nd GM	FG% 3PT% FT% FG% 3PT% FG% 3PT% FT%	10-27 4-12 5-8 10-21 1-5 20-24 20-48 5-17 25-32	37.0 33.3 62.5 47.6 20.0 83.3 41.7 29.4 78.1
Virgin NO. 1 21 0 2 4 5 22 11 13 Tean Total Bigg Best	iia - 70 Name Jayden Gardr Kadin Shedric Kihei Clark Reece Beekm Armaan Franł Ben Vander P Francisco Cal Isaac McKnee Ryan Dunn n Is est lead	k (nan () lan () las ffaro aly III 3 (1 st 10:49) 8(2 nd 4:49)	F G G G G G G G G G G G G G G G G G G G	Min 26:46 19:21 34:10 33:35 33:50 24:10 09:43 15:03 03:22 UVA (2 nd 0	Cord: 4-6 FG M-A 3-5 2-3 4-9 5-12 4-12 0-3 1-1 1-3 0-0 20-48 20-48	3P M-A 0-0 0-0 2-4 1-3 1-5 0-3 0-0 1-2 0-0 5-17 Points Turnor	FT M-A 6-9 3-4 2-2 6-8 0-0 8-9 0-0 0-0 0-0 0-0 25-3: from vers	R 0P 2 1 1 1 1 0 2 1 1 0 0 0 0 1 1 2 9	ebo 3 DR 3 5 2 3 5 8 1 0 1 0 28 1 9 9 21	unds to to to to to to to to to to	FC T PF 1 2 1 2 1 2 1 0 ' 14 IVA 19	FD 5 2 2 7 2 4 0 0 0 0 0	TP 12 7 12 17 9 8 2 3 0 0 70	AS 1 1 3 0 2 0 0 0 0 0 10 Te by P	TO 3 2 2 1 2 1 2 1 1 0 0 0 12 chn	ST 1 0 2 3 2 0 0 0 0 0 0 0 0 0 0 0 0 0	Fou Bld BS 0 1 0 0 0 0 0 1 0 0 0 1 0 0 2 Fou	IS::N BA 1 0 2 0 1 0 0 0 0 0 0 0 0 0 0 0 0 0 0 0	+/- 13 7 13 14 10 1 -3 -7 -3 9	1 st 2 nd GM	FG% 3PT% FT% FG% 3PT% FG% 3PT% FT%	10-27 4-12 5-8 10-21 1-5 20-24 20-48 5-17 25-32	37.0° 33.3° 62.5° 47.6° 20.0° 83.3° 41.7° 29.4° 78.1°
NO. 1 1 2 1 2 4 5 22 11 13 Tean Total Bigg Best Lead Time	ia - 70 Name Jayden Gardr Kalin Shedrick Kihei Clark Reece Beekr Arman Frank Ben Vander P Francisco Cal Isaac McKne Ryan Dunn n Is est lead Scoring Run	k () nan () las ffaro eiy <u>III</u> <u>3 (1st 10:49)</u> 8(2 nd 4:49) 1	F G G G G G G G G G G G G G G G G G G G	Min 26:46 19:21 34:10 33:35 33:50 24:10 09:43 15:03 03:22 UVA (2 nd 0	Cord: 4-6 FG M-A 3-5 2-3 4-9 4-9 4-9 4-12 0-3 1-1 1-3 0-0 20-48 1:18)	3P M-A 0-0 0-0 2-4 1-3 1-5 0-3 0-0 1-2 0-0 5-17 Points Turnov	FT M-A 6-9 3-4 2-2 6-8 0-0 0-0 0-0 0-0 0-0 25-3 i from vers d Ch	R 0P 2 1 1 1 1 0 0 2 1 1 0 0 0 0 1 1 2 9 0 1	ebo 3 DR 3 5 2 3 5 8 1 0 1 0 28 1 9 9 21	unds TO 5 6 3 4 5 10 2 0 1 1 3 37 1 U 8 1 3 37	FC T PPF 1 2 1 2 1 2 1 2 1 1 2 1 0 7 14 19 28	Puls FD 5 2 2 7 7 2 4 0 0 0 0 0 22	TP 12 7 12 17 9 8 2 3 0 0 70	AS 1 3 0 2 0 0 10 Te by P 1st	TO 3 2 1 2 1 1 0 0 12 chn erio 2r	ST 1 0 2 3 2 0 0 0 0 0 0 0 0 0 0 0 0 0	Fou Bld BS 0 1 0 0 0 0 0 0 1 0 0 0 1 0 0 0 1 2 Fou Scritt TO	IS::N BA 1 0 2 0 1 0 0 0 0 0 0 0 0 0 0 0 0 0 0 0	+/- 13 7 13 14 10 1 -3 -7 -3 9	1 st 2 nd GM	FG% 3PT% FT% FG% 3PT% FG% 3PT% FT%	10-27 4-12 5-8 10-21 1-5 20-24 20-48 5-17 25-32	37.09 33.39 62.59 47.69 20.09 83.39 41.79 29.49 78.19

GAME 2 - NO. 18 VIRGINIA 89, MONMOUTH 42

GAME 5 - NO. 5 VIRGINIA 72, MARYLAND EASTERN SHORE 45

NCAA					N	11/ o. 5 Vir	25/22	John F	IES a	at Vii nes Ar	rgin i rena, C	ia Chark	ottesvi			cials: E	Brian C)'Conne	all, Tomn		Game Du Attenda	me: 6:00 F iration: 1: ince: 13,8i yne Gladdi
MES - 45			Red	cord: 2-	4																	
				FG	3P	FT	Re	boun	ıds	Fou	ls _	ΓP	AS	то	ST	Blo	cks	,	:	Shootin	ng By Po	eriod
NO. Name			Min	M-A	M-A	M-A	OR	DR '	тот	PF F	FD	IP .	AS	10	51	BS	BA	+/-	1 st	FG%	10-27	37.0%
12 Nathaniel F	ollard, Jr.	F	24:38	3-7	0-0	3-3	2	4	6	3	3	9	1	1	1	0	1	-13	1	3PT%	1-9	11.19
0 Ahamadou	Fofana	G	23:22	4-9	0-2	0-0	0	0	0	3	0	8	0	2	0	0	0	-10	1	FT%	1-1	100%
2 Chace Dav	is	G	31:09	2-7	0-2	1-2	1	1	2	2	3	5	1	1	0	0	0	-22	2nd	FG%	9-28	32.19
3 Zion Styles			23:13	5-12	1-2	0-0	2	2	4			11	0	2	1	0	2	-18	:	3PT%	2-9	22.2%
5 Da'Shawn	Phillip	G	25:47	2-8	0-4	0-0	1	4	5			4	2	1	1	1	2	-28	1	FT%	3-4	75%
1 Donchevel			19:39	1-3	1-2	0-0	1	5	6			3	1	4	0	0	0	-3	GM	FG%	19-55	34.5%
11 Kohen Tho		_	19:53	1-2	1-2	0-0	0	2	2	-		3	1	1	0	0	0	-14		3PT%	3-18	16.7%
15 Glen Ander			14:08	0-3	0-2	0-0	0	2	2			0	0	1	2	0	0	-15	1	FT%	4-5	80.0%
24 Troy Hupst		_	09:28	1-3	0-1	0-0	0	0	0			2	0	0	0	1	0	-5		Dead B	Ball Reb	ounds: 3,
10 Dionte Joh			04:28	0-1	0-1	0-0	0	0	0	•		0	1	0	0	0	0	1				
13 Victory Nal		_	02:48	0-0	0-0	0-0	0	0	0	-		0	0	0	0	0	0	-4				
23 Toby Nnad	ozie		01:27	0-0	0-0	0-0	0	0	0	0	-	0	0	0	0	0	0	-4				
Feam							1	1	2		_	0		2								
				19-55	3-18	4-5	8	21	29	16 1	11 4	15	7	15	5	2	5	-27				
			Red	cord: 5-		+5					1	Tecl	hnica	al Fo	uls:	Fofa		st 6:48				
irginia - 72				cord: 5-1 FG) 3P	FT	F	Rebou	unds	Fo	uls	Tecl	hnica AS	al Fo	uls: ST	Blo	na 1 ¹				ng By Po	
'irginia - 72 NO. Name	rdner	F	Min	FG M-A) ЗР м-а	FT M-A	F	RDR	unds TOT	Fo	uls FD	ТР	AS	то	ST	Blo	na 1 ¹ ocks BA	st 6:48 +/-	1 st	FG%	15-25	60.0%
irginia - 72 NO. Name 1 Jayden Ga			Min 25:01	Cord: 5-1 FG M-A 12-15	3P M-A 0-0	FT M-A 2-5	F	R DR	unds TOT 3	Fo PF	FD 3	TP 26	AS 0	то 0	ST 0	Blc BS 0	na 1 ^s ocks BA 0	st 6:48 +/- 14	1 st			60.0% 40.0%
irginia - 72 NO. Name 1 Jayden Ga 21 Kadin Shec	lrick	F	Min 25:01 17:01	Cord: 5-1 FG M-A 12-15 4-4	3P M-A 0-0 0-0	FT M-A 2-5 5-5	F O C	R DR 0 3 3 0	unds TOT 3 3	Fo PF 2 0	FD 3 4	TP 26 13	AS 0 1	TO 0 1	ST 0 3	Blc BS 0 2	na 1 ¹ ocks BA	* ¹ 6:48 +/- 14 23	1 st :	FG% 3PT% FT%	15-25 2-5 8-10	60.0% 40.0% 80%
irginia - 72 NO. Name 1 Jayden Ga	lrick	F G	Min 25:01	Cord: 5-1 FG M-A 12-15	3P M-A 0-0	FT M-A 2-5	F O C C	R DR) 3 3 0) 2	unds TOT 3	Fo PF	FD 3	TP 26	AS 0	то 0	ST 0	Blc BS 0	na 1 ⁴ ocks BA 0 0	st 6:48 +/- 14	1 st 2 nd	FG% 3PT% FT% FG%	15-25 2-5 8-10 12-26	60.0% 40.0% 80% 46.2%
irginia - 72 NO. Name 1 Jayden Ga 21 Kadin Shec 0 Kihei Clark	lrick kman	F G G	Min 25:01 17:01 31:01	Cord: 5-1 FG M-A 12-15 4-4 1-4	3P M-A 0-0 0-0 0-1	FT M-A 2-5 5-5 3-3	F 0 0 0 0 0	R DR 0 3 3 0 0 2 0 5	unds ToT 3 3 2	Fo PF 2 0 1	FD 3 4 2	TP 26 13 5	AS 0 1 8	TO 0 1 2	ST 0 3 2	Blc BS 0 2 1	na 1 ³ ocks BA 0 1	+/- 14 23 15	1 st 2 nd	FG% 3PT% FT%	15-25 2-5 8-10	60.0% 40.0% 80% 46.2% 30.0%
irginia - 72 NO. Name 1 Jayden Ga 21 Kadin Shec 0 Kihei Clark 2 Reece Bee	lrick kman anklin	F G G	Min 25:01 17:01 31:01 28:08	Cord: 5-1 FG M-A 12-15 4-4 1-4 3-5	3P M-A 0-0 0-0 0-1 1-1	FT M-A 2-5 5-5 3-3 2-2	F 0 0 0 0 0	R DR 0 3 3 0 0 2 0 5 0 4	unds тот 3 3 2 5	Fo PF 2 0 1 0	UIS FD 3 4 2 2	TP 26 13 5 9	AS 0 1 8 2	TO 0 1 2 2	0 3 2 4	Blc BS 0 2 1 1	na 1 ¹ ocks BA 0 1 0	+/- 14 23 15 27	1 st	FG% 3PT% FT% FG% 3PT%	15-25 2-5 8-10 12-26 3-10	60.0% 40.0% 80% 46.2% 30.0% 62.5%
Irginia - 72 NO. Name 1 Jayden Ga 21 Kadin Shec 0 Kihei Clark 2 Reece Bee 4 Armaan Fra	rick kman anklin r Plas	F G G	Min 25:01 17:01 31:01 28:08 27:21	Cord: 5-1 FG M-A 12-15 4-4 1-4 3-5 2-6	3P M-A 0-0 0-1 1-1 1-4	FT M-A 2-5 5-5 3-3 2-2 0-0	F 0 0 0 0 0 0 0 0 0	R DR 0 3 3 0 2 5 0 4 3 4	unds тот 3 2 5 4	Fo PF 2 0 1 0 0	FD 3 4 2 0	TP 26 13 5 9 5	AS 0 1 8 2 3	TO 0 1 2 2 0	0 3 2 4 0	Blo BS 0 2 1 1 0	0 0 0 0 0 0 0 0 0 0 0 0 0 0 0 0 0 0 0	+/- 14 23 15 27 27	1 st 2 nd GM	FG% 3PT% FT% FG% 3PT% FT%	15-25 2-5 8-10 12-26 3-10 5-8	60.0% 40.0% 80% 46.2% 30.0% 62.5% 52.9%
Irginia - 72 NO. Name 1 Jayden Ga 21 Kadin Shec 0 Kihei Clark 2 Reece Bee 4 Armaan Fra 5 Ben Vande	kman anklin r Plas neely	F G G	Min 25:01 17:01 31:01 28:08 27:21 19:07	FG M-A 12-15 4-4 1-4 3-5 2-6 1-3	3P M-A 0-0 0-0 0-1 1-1 1-4 0-0	FT M-A 2-5 5-5 3-3 2-2 0-0 0-1	F 0 0 0 0 0 0 0 0 0 0 0 0 0 0 0 0 0 0 0	R DR 0 3 3 0 2 2 0 5 0 4 3 4 0 3	unds <u>tot</u> 3 3 2 5 4 7	Fo PF 2 0 1 0 0 3	FD 3 4 2 2 0 3	TP 26 13 5 9 5 2	AS 0 1 8 2 3 2	TO 0 1 2 2 0 0	0 3 2 4 0	Blc BS 0 2 1 1 0 0 0	na 1 ^s ocks BA 0 1 0 0 0 0 0 0	+/- 14 23 15 27 27 4	1 st	FG% 3PT% FT% FG% 3PT% FT% FG%	15-25 2-5 8-10 12-26 3-10 5-8 27-51	60.0% 40.0% 80% 46.2% 30.0% 62.5% 52.9% 33.3%
Irginia - 72 NO. Name 1 Jayden Ga 21 Kadin Shec 0 Kihei Clark 2 Reece Bee 4 Armaan Frr 5 Ben Vande 11 Isaac McK	kman anklin r Plas neely Caffaro	F G G	Min 25:01 17:01 31:01 28:08 27:21 19:07 11:59	FG M-A 12-15 4-4 1-4 3-5 2-6 1-3 2-6	3P M-A 0-0 0-1 1-1 1-4 0-0 2-4	FT M-A 2-5 5-5 3-3 2-2 0-0 0-1 0-0	F 0 0 0 0 0 0 0 0 0 0 0 0 0 0 0 0 0 0 0	R DR 0 3 3 0 2 5 0 4 3 4 0 3 1 1	unds TOT 3 2 5 4 7 3 2 0	Fo PF 2 0 1 0 0 3 2 1 0 0 1 0 0 1 0 0 1 0 0 1 0 0 0 0 1 0 0 0 0 0 0 0 0 0 0 0 0 0	FD 3 4 2 2 0 3 0	TP 26 13 5 9 5 2 6	AS 0 1 8 2 3 2 0	TO 0 1 2 0 0 1 1 1 1	ST 0 3 2 4 0 1 0	Blc BS 0 2 1 1 0 0 0	BA 0 0 0 1 0 0 1 0 1 0 0 1 0 0 0 0 0 0 0 0 0 0 0 0 0	**6:48 +/- 14 23 15 27 27 4 6 9 -2	1 st	FG% 3PT% FT% FG% 3PT% FT% 3PT% FT%	15-25 2-5 8-10 12-26 3-10 5-8 27-51 5-15 13-18	60.0% 40.0% 80% 46.2% 30.0% 62.5% 52.9% 33.3% 72.2%
Irginia - 72 NO. Name Jayden Ga 21 Kadin Shec 0 Kihei Clark 2 Reece Bee 4 Armaan Fr 5 Ben Vande 11 Isaac McK 22 Francisco (rick kman anklin r Plas neely Caffaro	F G G	Min 25:01 17:01 31:01 28:08 27:21 19:07 11:59 11:53	FG M-A 12-15 4-4 1-4 3-5 2-6 1-3 2-6 1-1 0-2 0-3	3P M-A 0-0 0-1 1-1 1-4 0-0 2-4 0-0	FT M-A 2-5 5-5 3-3 2-2 0-0 0-1 0-0 0-0	F 0 0 0 0 0 0 0 0 0 0 0 0 0 0 0 0 0 0 0	R DR 0 3 3 0 2 5 0 4 3 4 0 3 1 1 0 0	unds <u>tot</u> 3 2 5 4 7 3 2 0 4 4	Fo PF 2 0 1 0 0 3 2 1 1	FD 3 4 2 2 0 3 0 1 0 1 0	TP 26 13 5 9 5 2 6 2 0 1	AS 0 1 8 2 3 2 0 0	TO 0 1 2 0 0 1 1 1	ST 0 3 2 4 0 1 0 0 0 0 0	Blc BS 0 2 1 1 1 0 0 0 0 0	ma 1 ⁴ ocks BA 0 0 1 0 0 0 1 0 0 0 0 0 0 0 0 0 0 0 0 0	**6:48 +/- 14 23 15 27 27 4 6 9 -2 6	1 st	FG% 3PT% FT% FG% 3PT% FT% 3PT% FT%	15-25 2-5 8-10 12-26 3-10 5-8 27-51 5-15 13-18	60.0% 40.0% 80% 46.2% 30.0% 62.5% 52.9% 33.3% 72.2%
irginia - 72 NO. Name 1 Jayden Ga 21 Kadin Shec 0 Kihei Clark 2 Reece Bee 4 Armaan Fri 5 Ben Vande 11 Isaac McK 22 Francisco (13 Ryan Dunr	kman anklin r Plas neely Caffaro	F G G	Min 25:01 17:01 31:01 28:08 27:21 19:07 11:59 11:53 11:43	FG M-A 12-15 4-4 1-4 3-5 2-6 1-3 2-6 1-1 0-2	3P M-A 0-0 0-1 1-1 1-4 0-0 2-4 0-0 0-1	FT M-A 2-5 5-5 3-3 2-2 0-0 0-1 0-0 0-0 0-0 0-0	F 0 0 0 0 0 0 0 0 0 0 0 0 0 0 0 0 0 0 0	R DR 0 3 3 0 2 5 0 4 3 4 0 3 1 1 0 0 1 1 0 4	unds <u>тот</u> 3 2 5 4 7 3 2 0 4 0 4 0	Fo PF 2 0 1 0 0 3 2 1 0 0 1 0 0 1 0 0 1 0 0 1 0 0 0 0 1 0 0 0 0 0 0 0 0 0 0 0 0 0	FD 3 4 2 0 3 0 1 0	TP 26 13 5 9 5 2 6 2 0 1 3	AS 0 1 8 2 3 2 0 0 0	TO 0 1 2 2 0 0 1 1 1 0 1 1 1 0 1	ST 0 3 2 4 0 1 0 0 0	Blc BS 0 2 1 1 1 0 0 0 0 0 1	BA 0 0 0 1 0 0 1 0 1 0 0 1 0 0 0 0 0 0 0 0 0 0 0 0 0	**6:48 +/- 14 23 15 27 27 4 6 9 -2	1 st	FG% 3PT% FT% FG% 3PT% FT% 3PT% FT%	15-25 2-5 8-10 12-26 3-10 5-8 27-51 5-15 13-18	60.0% 40.0% 80% 46.2% 30.0% 62.5% 52.9% 33.3% 72.2%
Irginia - 72 NO. Name 1 Jayden Ga 21 Kadin Shec 0 Kihei Clark 2 Recce Bee 4 Armaan Fr; 5 Ben Vande 11 Isaac McK 22 Francisco (13 Ryan Durn 0 Taine Murr; 12 Chase Colo	kman anklin r Plas neely Caffaro	F G G	Min 25:01 17:01 31:01 28:08 27:21 19:07 11:59 11:53 11:43 12:04	Cord: 5-1 FG 12-15 4-4 1-4 3-5 2-6 1-3 2-6 1-1 0-2 0-3 1-2	3P M-A 0-0 0-1 1-1 1-4 0-0 2-4 0-0 0-1 0-3 1-1	FT M-A 2-55 5-5 3-33 2-2 0-0 0-1 0-0 0-0 0-0 0-0 0-0 0-0 0-0	F 0 0 0 0 0 0 0 0 0 0 0 0 0 0 0 0 0 0 0	R DR 0 3 3 0 2 5 0 4 3 4 0 3 1 1 0 0 0 4 0 3 1 1 0 0 0 0 0 0	unds tot 3 3 2 5 4 7 3 2 0 4 0 4 0 0 0	Fo PF 2 0 1 0 0 3 2 1 0 2	FD 3 4 2 2 0 3 0 1 0 1 0	TP 26 13 5 9 5 2 6 2 0 1 3 0	AS 0 1 8 2 3 2 0 0 0 0 1	TO 0 1 2 2 0 0 1 1 1 0	ST 0 3 2 4 0 1 0 0 0 0 0	Blc BS 0 2 1 1 1 0 0 0 0 0 1 0	na 1 ⁴ ocks BA 0 0 1 0 0 0 0 0 0 0 0 0 0 0 0 0	+/- 14 23 15 27 27 4 6 9 -2 6 6	1 st	FG% 3PT% FT% FG% 3PT% FT% 3PT% FT%	15-25 2-5 8-10 12-26 3-10 5-8 27-51 5-15 13-18	60.0% 40.0% 80% 46.2% 30.0% 62.5% 52.9% 33.3% 72.2%
 21 Kadin Shee 0 Kihei Clark 2 Reece Bee 4 Armaan Fra 5 Ben Vande 11 Isaac McKi 22 Francisco 0 13 Ryan Dunn 10 Taine Murr 	kman anklin r Plas neely Caffaro	F G G	Min 25:01 17:01 31:01 28:08 27:21 19:07 11:59 11:53 11:43 12:04	FG M-A 12-15 4-4 1-4 3-5 2-6 1-3 2-6 1-1 0-2 0-3	3P M-A 0-0 0-1 1-1 1-4 0-0 2-4 0-0 0-1 0-3	FT M-A 2-5 5-5 3-3 2-2 0-0 0-1 0-0 0-0 0-0 0-0 1-2	F 0 0 0 0 0 0 0 0 0 0 0 0 0 0 0 0 0 0 0	R DR 0 3 3 0 2 5 0 4 3 4 0 3 1 1 0 0 0 4 0 3 0 0 0 0 0 0 0 0	unds <u>тот</u> 3 2 5 4 7 3 2 0 4 0 4 0	Fo PF 2 0 1 0 3 2 1 0 2 0 0	FD 3 4 2 2 0 3 0 1 0 1 0 1 0	TP 26 13 5 9 5 2 6 2 0 1 3	AS 0 1 8 2 3 2 0 0 0 0 1 1 1 1 8	TO 0 1 2 2 0 0 1 1 1 1 1 10	ST 0 3 2 4 0 1 0 0 0 0 0 0 10	Blc BS 0 2 1 1 1 0 0 0 0 1 1 0 0 0 5	na 1 ¹ ocks BA 0 0 1 0 0 0 0 0 0 0 0 0 2	+/- 14 23 15 27 27 4 6 9 -2 6 6 6	1 st	FG% 3PT% FT% FG% 3PT% FT% 3PT% FT%	15-25 2-5 8-10 12-26 3-10 5-8 27-51 5-15 13-18	60.0% 40.0% 80% 46.2% 30.0% 62.5% 52.9% 33.3% 72.2%
Irginia - 72 NO. Name 1 Jayden Ga 21 Kadin Shec 0 Kihei Clark 2 Rece Bee 4 Armaan Fra 5 Ben Vande 11 Isaac McKi 22 Francisco (13 Ryan Dunn 10 Taine Murr. 12 Chase Cold Feam	kman anklin r Plas neely Caffaro	F G G	Min 25:01 17:01 31:01 28:08 27:21 19:07 11:59 11:53 11:43 12:04	Cord: 5-1 FG M-A 12-15 4-4 1-4 3-5 2-6 1-3 2-6 1-3 2-6 1-1 0-2 0-3 1-2 27-51	3P M-A 0-0 0-0 0-1 1-1 1-4 0-0 2-4 0-0 0-1 0-3 1-1 5-15	FT M-A 2-55 5-55 3-33 2-22 0-00 0-11 0-00 0-00 1-22 0-00 13-1	F 0 0 0 0 0 0 0 0 0 0 0 0 0 0 0 0 0 0 0	R DR 0 3 33 0 2 2 0 2 0 2 0 3 4 3 1 1 0 0 0 4 0 0 0 0 0 0	unds ToT 3 2 5 4 7 3 2 0 4 0 0 33	Fo PF 2 0 1 0 0 3 2 1 0 2 0 1 1 1 1 1	FD 3 4 2 2 0 3 0 1 0 1 0 1 0	TP 26 13 5 9 5 2 6 2 0 1 3 0	AS 0 1 8 2 3 2 0 0 0 0 1 1 1 1 8	TO 0 1 2 2 0 0 1 1 1 1 1 10	ST 0 3 2 4 0 1 0 0 0 0 0 0 10	Blc BS 0 2 1 1 1 0 0 0 0 1 1 0 0 0 5	na 1 ¹ ocks BA 0 0 1 0 0 0 0 0 0 0 0 0 2	+/- 14 23 15 27 27 4 6 9 -2 6 6	1 st	FG% 3PT% FT% FG% 3PT% FT% 3PT% FT%	15-25 2-5 8-10 12-26 3-10 5-8 27-51 5-15 13-18	60.0% 40.0% 80% 46.2% 30.0% 62.5% 52.9% 33.3% 72.2%
Irginia - 72 NO. Name 1 Jayden Ga 21 Kadin Shec 0 Kihel Clark 2 Recce Bee 4 Armaan Fr. 5 Ben Vande 11 Isaac McK 2 Farchiso U 2 Francisco 12 Chase Coli Feam Taine Murr. 12 Chase Coli Feam Totals	Irick kman anklin r Plas beely Caffaro ay mman MES	FGGG	Min 25:01 17:01 31:01 28:08 27:21 19:07 11:59 11:53 11:43 12:04 04:42	Cord: 5-1 FG MA 12-15 4-4 1-4 3-5 2-6 1-3 2-6 1-1 0-2 0-3 1-2 27-51	3P M-A 0-0 0-0 0-1 1-1 1-4 0-0 0-1 0-3 1-1 5-15	FT M-A 2-55 5-55 3-33 2-22 0-00 0-11 0-00 0-00 1-22 0-00 13-11 5 from	F 0 0 0 0 0 0 0 0 0 0 0 0 0 0 0 0 0 0 0	R DR 0 3 3 0 2 5 0 4 0 3 1 1 0 0 0 4 0 0 0 0 0 0 0 0 0 0 0 0 0 0	unds tot 3 2 5 4 7 3 2 0 4 0 0 3 3 3 2 5 4 5 4 7 3 2 5 4 5 4 5 5 4 5 5 5 4 5 5 5 5 5 5 5 5 5 5 5 5 5	Fo PF 2 0 1 0 0 3 2 1 0 2 0 1 1 1 1 1 1 1	FD 3 4 2 2 0 3 0 1 0 16	TP 26 13 5 9 5 2 6 2 0 1 3 0 72	AS 0 1 8 2 3 2 0 0 0 0 1 1 1 1 8 7 6 by F	TO 0 1 2 0 0 1 1 1 1 1 1 0 1 1 1 0 echn	ST 0 3 2 4 0 1 0 0 0 0 0 0 0 0 10 ical	Blc BS 0 2 1 1 0 0 0 0 1 0 0 5 Foul	na 1 ^s BA 0 0 1 0 0 0 1 0 0 0 0 0 0 2 Is::N	+/- 14 23 15 27 27 4 6 9 -2 6 6 6	1 st	FG% 3PT% FT% FG% 3PT% FT% 3PT% FT%	15-25 2-5 8-10 12-26 3-10 5-8 27-51 5-15 13-18	60.09 40.09 809 46.29 30.09 62.59 52.99 33.39 72.29
Irginia - 72 NO. Name 1 Jayden Ga 21 Kadin Shei 21 Kadin Shei 21 Kadin Shei 21 Kadin Shei 21 Kadin Shei 21 Kadin Shei 21 Kadin Shei 22 Francisco (1 23 Fyan Dun 10 Taine Murr. 10 Taine Murr. 10 Rase Coli Chase Coli Chas	Irick kman anklin r Plas beely Caffaro ay mman MES 0 (1 st 20:00)	F G G Z 29	Min 25:01 17:01 31:01 28:08 27:21 19:07 11:59 11:53 11:43 12:04 04:42 UVA 0(2 nd C	Cord: 5- FG M-A 12-15 4-4 1-4 3-5 2-6 1-1 0-2 0-3 1-2 27-51	3P M-A 0-0 0-0 0-1 1-1 1-4 0-0 0-1 0-3 1-1 5-15 5-15	FT M-A 2-55 5-55 3-33 2-22 0-00 0-11 0-00 0-00 1-22 0-00 13-11 5 from	F 0 0 0 0 0 0 0 0 0 0 0 0 0 0 0 0 0 0 0	R DR 0 3 3 0 2 5 0 4 0 3 4 3 0 4 0 3 1 1 0 0 0 0 0 0 0 0 0 0 0 0 0 0 0 0 0 0 0 0 0 0 0 0 0 0	unds Tot 3 2 5 4 7 3 2 0 4 0 0 3 3 2 5 4 7 3 2 5 4 7 3 2 5 4 7 3 2 5 4 7 3 2 5 4 5 5 4 5 5 4 5 5 4 5 5 5 5 5 4 5 5 5 5 5 5 5 5 5 5 5 5 5	Fo PF 2 0 1 0 0 3 2 1 0 2 0 1 1 1 1 1 1 1 1 1	FD 3 4 2 2 0 3 0 1 0 16	TP 26 13 5 9 5 2 6 2 0 1 3 0 72	AS 0 1 8 2 3 2 0 0 0 1 1 1 1 8 7 6	TO 0 1 2 0 0 1 1 1 1 1 1 0 1 1 1 0 echn	ST 0 3 2 4 0 1 0 0 0 0 0 0 0 0 10 ical	Blc BS 0 2 1 1 0 0 0 0 1 0 0 5 Foul	na 1 ^s BA 0 0 1 0 0 0 1 0 0 0 0 0 0 2 Is::N	+/- 14 23 15 27 27 4 6 9 -2 6 6 6	1 st	FG% 3PT% FT% FG% 3PT% FT% 3PT% FT%	15-25 2-5 8-10 12-26 3-10 5-8 27-51 5-15 13-18	60.09 40.09 809 46.29 30.09 62.59 52.99 33.39 72.29
Irginia - 72 NO. Name 1 Jayden Ga 1 Sayden Ga 2 Kadin Sheir Clark, 2 Reece Bee 4 Armaan Fr 5 Ben Vande 13 Isaac McK. 22 Francisco (13 13 Takan McK. 13 Takan McK. 10 Taine Murr. Fotals Siggest lead Gagest Scoring R State Scoring R	Irick kman nklin r Plas beely Caffaro ay mman MES 0 (1 st 20:00)	F G G Z 29	Min 25:01 17:01 31:01 28:08 27:21 19:07 11:59 11:53 11:43 12:04 04:42	Cord: 5-4 FG M-A 12-15 4-4 1-4 3-5 2-6 1-3 2-6 1-3 2-6 1-3 2-6 1-3 2-6 1-3 2-6 1-3 2-6 1-3 2-6 1-3 2-6 1-3 2-6 1-3 2-6 1-3 2-6 1-3 2-6 1-3 2-6 1-3 2-6 1-3 2-6 1-2 1-2 2-7 5 1-2 2-7 1-2 2-7 1-2 2-7 1-2 2-7 1-2 2-7 1-2 2-7 1-2 2-7 1-2 2-7 1-2 2-7 1-2 1-2 2-7 2-7 1-2 2-7 1-2 2-7 1-2 2-7 1-2 2-7 1-2 2-7 1-2 2-7 1-2 2-7 1-2 2-7 1-2 2-7 1-2 2-7 1-2 2-7 1-2 2-7 1-2 2-7 1-2 2-7 1-2 2-7 1-2 2-7 2-7 2-7 2-7 2-7 2-7 2-7 2-7 2-7 2	3P M-A 0-0 0-0 0-1 1-1 1-4 0-0 0-1 0-3 1-1 5-15	FT M-A 2-5 5-5 3-3 2-2 0-0 0-1 0-0 0-0 0-0 0-0 0-0 1-2 0-0 13-1 3 \$ fron vers	F 0 (() () () () () () () () () () () () ()	R DR 0 3 3 0 2 5 0 5 0 4 0 3 4 3 1 1 0 0 0 4 0 0	unds Tot 3 2 5 4 7 3 2 5 4 7 3 2 0 0 0 3 3 2 5 4 7 3 2 5 4 7 3 2 5 4 7 3 2 5 4 7 3 2 5 5 4 7 3 2 5 5 4 7 3 2 5 5 4 7 3 2 5 5 4 7 3 2 5 5 4 7 3 2 5 5 4 7 3 2 5 5 4 7 3 2 5 5 4 7 3 2 5 5 5 5 5 5 5 5 5 5 5 5 5	Fo PF 2 0 1 0 0 3 2 1 0 2 0 1 1 1 1 1 1 1	FD 3 4 2 2 0 3 4 2 0 3 0 1 0 16 Per	TP 26 13 5 9 5 2 6 2 0 1 3 0 72	AS 0 1 8 2 3 2 0 0 0 0 1 1 1 1 8 7 6 by F	TO 0 1 2 0 0 1 1 1 1 1 1 0 1 1 1 0 echn	ST 0 3 2 4 0 1 0 0 0 0 0 0 0 0 0 0 0 0 0 0 0 0 0	Blc BS 0 2 1 1 0 0 0 0 1 0 0 5 Foul	na 1 ^s BA 0 0 1 0 0 0 1 0 0 0 0 0 0 2 Is::N	+/- 14 23 15 27 27 4 6 9 -2 6 6 6	1 st	FG% 3PT% FT% FG% 3PT% FT% 3PT% FT%	15-25 2-5 8-10 12-26 3-10 5-8 27-51 5-15 13-18	60.0% 40.0% 80% 46.2% 30.0% 62.5% 52.9% 33.3% 72.2%
Iriginia - 72 NO. Name 1 Jayden Ga 21 Kadin Shec 0 Kihei Clark 2 Reece Bee 4 Armaan Frr 5 Ben Vande 11 Isaac McK 22 Francisco G 13 Ryan Dunr 10 Taine Murr. 12 Chase Cole	Irick kman anklin r Plas beely Caffaro ay mman MES 0 (1 st 20:00)	F G G 29 10	Min 25:01 17:01 31:01 28:08 27:21 19:07 11:59 11:53 11:43 12:04 04:42 UVA 0(2 nd C	Cord: 5-4 FG M-A 12-15 4-4 1-4 3-5 2-6 1-3 2-6 1-3 2-6 1-3 2-6 1-1 0-2 2-3 2-1 0-3 1-2 27-51	3P M-A 0-0 0-0 0-1 1-1 1-4 0-0 2-4 0-0 0-1 1-4 0-0 2-4 0-0 1-1 1-4 5-15 Points	FT M-A 2-55 5-55 3-32 2-22 0-0 0-1 0-0 0-0 0-0 0-0 13-1 s from vers d Ch	F 0 0 (() 0 () 0 () 0 () 0 () 0 () 0 () 0	R DR 0 3 3 0 2 5 0 5 0 4 0 3 4 3 1 1 0 0 0 4 0 0	Unds TOT 3 3 2 5 4 7 3 2 5 4 7 3 2 0 0 0 0 3 3 2 5 4 7 3 2 2 5 4 7 3 2 2 5 4 7 3 2 2 5 4 7 3 2 2 5 4 7 3 2 5 4 7 3 2 2 5 4 7 3 2 2 5 4 7 3 2 5 4 7 3 2 2 5 4 7 3 2 2 5 4 7 3 2 2 5 4 7 3 2 2 5 4 7 3 2 2 5 4 7 3 2 2 5 4 7 3 2 2 5 5 4 7 7 3 2 2 6 6 7 7 8 7 7 8 7 8 7 8 7 7 8 8 7 7 8 7 7 8 7 7 7 7 8 7 7 7 7 7 7 7 7 7 7 7 7 7	Fo PF 2 0 1 0 0 3 2 1 0 2 0 1 1 0 2 0 1 1 1 0 2 2 0 1 1 0 2 2 0 1 0 0 2 2 1 0 0 0 1 0 0 0 1 0 0 0 0	FD 3 4 2 2 0 3 0 1 0 1 0 1 0 1 0 1 0 1 0 1 0 1 0 1	TP 26 13 5 9 5 2 6 2 0 1 3 0 72 iod	AS 0 1 8 2 3 2 0 0 0 1 1 1 1 1 5 5 5 6 1 1 1 1 1 1 1 1 1 1 1 1 1	TO 0 1 2 0 0 1 1 1 0 1 1 1 0 1 1 1 0 2 2 0 0 1 1 1 0 0 1 1 2 2 0 0 0 1 1 2 2 0 0 0 1 1 2 2 0 0 0 1 1 1 1 0 0 0 1 1 1 1 0 0 0 1 1 1 0 0 0 1 1 1 0 0 0 1 1 1 0 0 0 1 1 1 0 0 0 1 1 1 0 0 0 1 1 1 0 0 0 1 1 1 0 0 0 1 1 1 0 0 0 1 1 1 0 0 0 1 1 1 0 0 0 1 1 1 0 0 0 1 1 1 0 0 0 0 0 1 1 1 0 0 0 1 0 0 0 0 0 0 0 0 0 0 0 0 0	ST 0 3 2 4 0 1 0 0 0 0 0 0 0 0 0 0 0 0 0 0 0 0 0	Bic BS 0 2 1 1 0 0 0 0 1 0 0 5 Foul Corin	na 1 ^s BA 0 0 1 0 0 0 1 0 0 0 0 0 0 2 Is::N	+/- 14 23 15 27 27 4 6 9 -2 6 6 6	1 st	FG% 3PT% FT% FG% 3PT% FT% 3PT% FT%	15-25 2-5 8-10 12-26 3-10 5-8 27-51 5-15 13-18	40.0% 40.0% 80% 46.2% 52.9% 33.3% 72.2%

NC	244						11/3		-23 Me			nn Arb tball	or								Offic
/irgir	nia - 70		Re	cord: 6-	0																Um
				FG	3P	FT	Re	bou	nds	Fo	uls	ΤР	AS	то	ST	Blo	cks	+/-	Shoo	ting By P	eriod
NO.	Name		Min	M-A	M-A	M-A	OR	DR	тот	PF	FD	IP	AS	10	51	BS	BA	+/-	1 st FG%	14-25	56.
1	Jayden Gardner	r F	33:07	6-15	0-0	0-0	3	8	11	1	0	12	2	1	3	0	3	13	3PT%	2-5	40.
21	Kadin Shedrick	F	22:14	5-6	1-1	1-3	0	1	1	5	3	12	0	0	2	0	0	10	FT%	4-6	66.
0	Kihei Clark	G	38:02	4-9	1-2	7-8	0	2	2	1	5	16	4	1	1	0	2	8	2 nd FG%	13-28	46
2	Reece Beekma	n G	38:06	7-10	1-1	3-4	1	3	4	1	3	18	5	1	1	0	2	2	3PT%	2-3	66.
4	Armaan Franklin	n G	25:58	1-6	0-2	0-2	0	4	4	2	1	2	0	1	0	0	2	8	FT%	8-13	61.
5	Ben Vander Pla	s	24:23	4-5	1-1	1-2	0	0	0	1	3	10	1	1	0	0	0	-10	GM FG%	27-53	50.
11	Isaac McKneely	/	09:39	0-1	0-1	0-0	0	0	0	1	0	0	0	1	0	0	0	-14	3PT%	4-8	50
22	Francisco Caffa	ro	03:57	0-1	0-0	0-0	0	0	0	3	0	0	0	1	0	0	0	-4	FT%	12-19	63
13	Ryan Dunn		04:34	0-0	0-0	0-0	0	1	1	0	0	0	0	0	0	0	0	-3	Dea	d Ball Reb	ounds
							0					0		0							
Tear	n						2	0	2												
Tota			Re	27-53		12-19	6	19	2 25	15	15	70	12 T	7 echr	7 ical	0 Fou	9 I s: :N	2 ONE			
Tota	ls		Rei			12-19	6		25		15 uls		Т	echr	ical	Fou	-	ONE		ling By P	eriod
Tota Nichi	ls		Re	cord: 5-	2		6 Re	19	25 nds			70 TP		echr		Fou	Is::N	_		ting By P 19-31	
Tota Nichi	lls gan - 68	ns II F	Min	cord: 5-	2 3P	FT	6 Re	19 bou	25 nds	Fo	uls		Т	echr	ical	Fou	ls::N	ONE	Shoo	19-31	61
NO.	ls gan - 68 Name		Min 29:57	FG M-A	2 3P M-A	FT M-A	6 Re OR	19 bou	25 nds TOT	Fo	uls FD	ТР	T	echr TO	ical ST	Fou Blo BS	DCKS BA	ONE +/-	Shoo 1 st FG%	19-31	61. 53.
Tota Aichi NO.	ls gan - 68 Name Terrance Williar		Min 29:57 35:03	FG M-A 3-6	2 3P M-A 1-4	FT M-A 1-2	6 Re OR 1	19 bou DR 6	25 nds TOT 7	Fo PF 2	uls FD 2	TP 8	T AS 1	echr TO 2	ical ST 0	Fou Blo BS 0	DCKS BA 0	ONE +/- -3	Shoo 1 st FG% 3PT%	19-31 7-13	61. 53
NO.	ls gan - 68 Name Terrance Williar Hunter Dickinso	on C G	Min 29:57 35:03 35:01	FG M-A 3-6 9-17	2 3P M-A 1-4 0-1	FT M-A 1-2 5-6	6 Re 0R 1 2	19 bou DR 6 5	25 nds TOT 7 7	Fo PF 2 3	uls FD 2 8	TP 8 23	T AS 1 2	echr TO 2 4	ST 0 1	Fou Blo BS 0 5	DCks BA 0 0	ONE +/- -3 0	Shoo 1 st FG% 3PT% FT%	19-31 7-13 0-0 7-18	61 53 38
NO.	lls gan - 68 Name Terrance Williar Hunter Dickinso Kobe Bufkin	on C G	Min 29:57 35:03 35:01 30:55	FG M-A 3-6 9-17 4-8	2 M-A 1-4 0-1 1-3	FT M-A 1-2 5-6 2-2	6 0R 1 2 0	19 bou DR 6 5 4	25 nds TOT 7 7 4	F0 PF 2 3 1	uls FD 2 8 2	TP 8 23 11	T AS 1 2 2	echr 2 4 1	ST 0 1	Fou Blo BS 0 5 2	DCKS BA 0 0 0	ONE +/- -3 0 -1	Shoo 1 st FG% 3PT% FT% 2 nd FG%	19-31 7-13 0-0 7-18	61. 53. 38. 16.
NO. 5 1 2 3	gan - 68 Name Terrance Williar Hunter Dickinso Kobe Bufkin Jaelin Llewellyn	on C G	Min 29:57 35:03 35:01 30:55	FG M-A 3-6 9-17 4-8 2-4	2 M-A 1-4 0-1 1-3 2-3	FT M-A 1-2 5-6 2-2 0-0 0-0	6 0R 1 2 0 0	19 bou DR 6 5 4 1	25 nds TOT 7 7 4 1	Fo PF 2 3 1 4	uls FD 2 8 2 1	TP 8 23 11 6	T AS 1 2 2 2	echr 2 4 1	ST 0 1 1	Fou Blo BS 0 5 2 0	DCks BA 0 0 0 0	+/- -3 0 -1 -2	Shoo 1 st FG% 3PT% FT% 2 nd FG% 3PT%	19-31 7-13 0-0 7-18 1-6	61. 53. 38. 16. 8
NO. 5 1 2 3 13	gan - 68 Name Terrance Williar Hunter Dickinso Kobe Bufkin Jaelin Llewellyn Jett Howard	on C G	Min 29:57 35:03 35:01 30:55 36:07	Cord: 5- FG M-A 3-6 9-17 4-8 2-4 6-11	2 M-A 1-4 0-1 1-3 2-3 3-7	FT M-A 1-2 5-6 2-2 0-0 0-0	6 Re 0 1 2 0 0 1 1	19 bou DR 6 5 4 1 2	25 nds TOT 7 7 4 1 3	Fo PF 2 3 1 4 2	uls FD 2 8 2 1 0	TP 8 23 11 6 15	T AS 1 2 2 2 2	echr 2 4 1 1 0	ST 0 1 1 0	Fou Blo BS 0 5 2 0 1	DCks BA 0 0 0 0 0 0	+/- -3 0 -1 -2 6	Shoo 1 st FG% 3PT% FT% 2 nd FG% 3PT% FT%	19-31 7-13 0-0 7-18 1-6 8-10 26-49	61. 53. 38. 16. 53.
NO. 5 1 2 3 13 0	ls gan - 68 Name Terrance Williar Hunter Dickinso Kobe Bufkin Jaelin Llewellyn Jett Howard Dug McDaniel	on C G	Min 29:57 35:03 35:01 30:55 36:07 09:05	FG M-A 3-6 9-17 4-8 2-4 6-11 0-0	2 3P M-A 1-4 0-1 1-3 2-3 3-7 0-0	FT M-A 1-2 5-6 2-2 0-0 0-0 0-0	6 Re 0R 1 2 0 1 0 1 0	19 bou DR 6 5 4 1 2 1	25 nds TOT 7 7 4 1 3 1	Fo PF 2 3 1 4 2 2	uls FD 2 8 2 1 0	TP 8 23 11 6 15 0	T AS 1 2 2 2 2 0	echr 2 4 1 1 2 2	ical ST 0 1 1 1 0 0	Bio Bio Bio Bio Bio Bio C C C C C C C C C C	DCKS BA 0 0 0 0 0 0 0 0 0	ONE +/- -3 0 -1 -2 6 0	Shoo 1 st FG% 3PT% FT% 2 nd FG% 3PT% FT% GM FG%	19-31 7-13 0-0 7-18 1-6 8-10 26-49	61. 53. 38. 16. 8. 53. 42.
NO. 5 1 2 3 13 0 25	Is gan - 68 Name Terrance Williar Hunter Dickinsc Kobe Bufkin Jaelin Llewellyn Jett Howard Dug McDaniel Jace Howard	on C G	Min 29:57 35:03 35:01 30:55 36:07 09:05 08:27	FG M-A 3-6 9-17 4-8 2-4 6-11 0-0 0-1	2 3P M-A 1-4 0-1 1-3 2-3 3-7 0-0 0-0	FT M-A 1-2 5-6 2-2 0-0 0-0 0-0 0-0 0-0	6 Re 0R 1 2 0 0 1 0 0 0 1 0 0	19 bou DR 6 5 4 1 2 1 0	25 nds TOT 7 4 1 3 1 0	Fo PF 2 3 1 4 2 2 0	uls FD 2 8 2 1 0 1 0	TP 8 23 11 6 15 0 0 2 3	T AS 1 2 2 2 2 0 1	echr 2 4 1 1 0 2 1	ST 0 1 1 1 0 0 0	Fou Blo BS 0 5 2 0 1 0 0 1 0 0	DCKS BA 0 0 0 0 0 0 0 0 0 0 0	+/- -3 0 -1 -2 6 0 1	Shoo 1 st FG% 3PT% FT% 2 nd FG% 3PT% FT% GM FG% 3PT% FT%	19-31 7-13 0-0 7-18 1-6 8-10 26-49 8-19	61. 53. 38. 16. 53. 42. 80.
NO. 5 1 2 3 13 0 25 32	Is gan - 68 Name Terrance Williar Hunter Dickinso Kobe Bufkin Jaelin Llewellyn Jaelin Llewellyn Jatt Howard Dug McDaniel Jace Howard Tarris Reed Jr. Joey Baker	on C G	Min 29:57 35:03 35:01 30:55 36:07 09:05 08:27 04:57	FG M-A 3-6 9-17 4-8 2-4 6-11 0-0 0-1 1-1	2 3P M-A 1-4 0-1 1-3 2-3 3-7 0-0 0-0 0-0 0-0	FT M-A 1-2 5-6 2-2 0-0 0-0 0-0 0-0 0-0 0-0	6 Re 0R 1 2 0 0 1 0 0 1 0 0 1 1 0 0 1 1 0 0 1 1 0 0 1 1 0 0 1 1 0 0 1 1 0 0 1 0 0 1 0 1 0 1 0 0 1 0 1 0 0 0 1 0 0 0 1 0 0 0 0 0 0 0 1 0 0 0 0 0 0 1 0 0 0 0 0 1 0 0 0 0 0 0 0 0 0 0 0 0 0	19 bou br 6 5 4 1 2 1 0 1	25 nds TOT 7 4 1 3 1 0 2	Fo PF 2 3 1 4 2 2 0 0	uls FD 2 8 2 1 0 1 0 1	TP 8 23 11 6 15 0 0 2	T AS 1 2 2 2 2 0 1 0	echr 2 4 1 1 2 1 1	ical ST 0 1 1 1 0 0 0 0	Fou Blo BS 0 5 2 0 1 0 1 0 0 1	DCks BA 0 0 0 0 0 0 0 0 0 0 0 0 0 0 0 0	+/- -3 0 -1 -2 6 0 1 -2	Shoo 1 st FG% 3PT% FT% 2 nd FG% 3PT% FT% GM FG% 3PT% FT%	19-31 7-13 0-0 7-18 1-6 8-10 26-49 8-19 8-10	61. 53. 38. 16. 53. 42. 80.
NO. 5 1 2 3 13 0 25 32 15	Is gan - 68 Name Terrance Williar Hunter Dickinso Kobe Bufkin Jaelin Llewellyn Jett Howard Dug McDaniel Jace Howard Tarris Reed Jr. Joey Baker n	on C G	Min 29:57 35:03 35:01 30:55 36:07 09:05 08:27 04:57	FG M-A 3-6 9-17 4-8 2-4 6-11 0-0 0-1 1-1	2 3P M-A 1-4 0-1 1-3 2-3 3-7 0-0 0-0 0-0 0-0	FT M-A 1-2 5-6 2-2 0-0 0-0 0-0 0-0 0-0 0-0 0-0	6 Re 0R 1 2 0 0 1 0 0 1 0 0 1 0 0 1 0 0 1 0 0 0 1 0 0 0 0 0 0 0 0 0 0 0 0 0	19 bou DR 6 5 4 1 2 1 0 1 3	25 nds TOT 7 4 1 3 1 0 2 3	Fo PF 2 3 1 4 2 2 0 0	uls FD 2 8 2 1 0 1 0 1	TP 8 23 11 6 15 0 0 2 3	T AS 1 2 2 2 2 0 1 0	TO 2 4 1 1 0 2 1 1 0	ical ST 0 1 1 1 0 0 0 0	Fou Blo BS 0 5 2 0 1 0 1 0 0 1	DCks BA 0 0 0 0 0 0 0 0 0 0 0 0 0 0 0 0	+/- -3 0 -1 -2 6 0 1 -2	Shoo 1 st FG% 3PT% FT% 2 nd FG% 3PT% FT% GM FG% 3PT% FT%	19-31 7-13 0-0 7-18 1-6 8-10 26-49 8-19 8-10	61. 53. 38. 16. 53. 42. 80.
NO. 5 1 2 3 13 0 25 32 15 Tear	Is gan - 68 Name Terrance Williar Hunter Dickinso Kobe Bufkin Jaelin Llewellyn Jett Howard Dug McDaniel Jace Howard Tarris Reed Jr. Joey Baker n	on C G	Min 29:57 35:03 35:01 30:55 36:07 09:05 08:27 04:57	FG M-A 3-6 9-17 4-8 2-4 6-11 0-0 0-1 1-1 1-1	2 M-A 1-4 0-1 1-3 2-3 3-7 0-0 0-0 0-0 1-1	FT M-A 1-2 5-6 2-2 0-0 0-0 0-0 0-0 0-0 0-0 0-0 0-0	6 Re 0R 1 2 0 0 1 0 0 1 0 0 1 0 0 0 1 0 0 0 1 0 0 0 0 0 1 0 0 0 0 0 0 0 0 0 0 0 0 0	19 19 19 0 0 1 2 1 0 1 3 1	25 rods TOT 7 7 4 1 3 1 0 2 3 1 1	Fo PF 2 3 1 4 2 2 0 0 2 16	Uls FD 2 8 2 1 0 1 0 1 0 1 0 1 5	TP 8 23 11 6 15 0 0 2 3 0 68	T AS 1 2 2 2 2 2 0 1 0 0 0 1 0 0	TO 2 4 1 1 0 2 1 1 0 0 1 2	ical ST 0 1 1 1 0 0 0 0 0 0 0 0 0 0 0 0 0 0 0	Fou Bio Bio Bio C C C D C D C D C D C D C D C D C D C D C D D C D D D D D D D D	<pre>books backs b</pre>	+/- -3 0 -1 -2 6 0 1 -2 -9	Shoo 1 st FG% 3PT% FT% 2 nd FG% 3PT% FT% GM FG% 3PT% Dea	19-31 7-13 0-0 7-18 1-6 8-10 26-49 8-19 8-10	61. 53. 38. 16. 8 53. 42. 80.
NO. 5 1 2 3 13 0 25 32 15 Tear	Is gan - 68 Name Terrance Williar Hunter Dickinso Kobe Bufkin Jaelin Llewellyn Jett Howard Dug McDaniel Jace Howard Tarris Reed Jr. Joey Baker n	on C G	Min 29:57 35:03 35:01 30:55 36:07 09:05 08:27 04:57	FG M-A 3-6 9-17 4-8 2-4 6-11 0-0 0-1 1-1 1-1 26-49	2 3P M-A 1-4 0-1 1-3 2-3 3-7 0-0 0-0 0-0 0-0 0-0 1-1 8-19	FT M-A 1-2 5-6 2-2 0-0 0-0 0-0 0-0 0-0 0-0 0-0 0-0	6 Re 0R 1 2 0 0 1 0 0 1 0 0 1 0 0 0 1 0 0 0 1 0 0 0 0 0 1 0 0 0 0 0 0 0 0 0 0 0 0 0	19 19 0 0 1 2 1 0 1 3 1 24	25 rods TOT 7 7 4 1 3 1 0 2 3 1 1	Fo PF 2 3 1 4 2 2 0 0 2 16	uls FD 2 8 2 1 0 1 0 1 0 1 5 FD 7 2 8 2 1 0 1 5	TP 8 23 11 6 15 0 2 3 0 68 0 68	T AS 1 2 2 2 2 0 1 0 0 1 0 0 10	TO 2 4 1 1 0 2 1 1 0 0 1 2	ical ST 0 1 1 1 1 0 0 0 0 0 0 0 0 0 0 0 0 0 0	Fou Bld BS 0 5 2 0 1 1 0 0 1 0 0 1 0 0 1 0 0 1 0 0	BA 0 0 0 0 0 0 0 0 0 0 0 0 0	+/- -3 0 -1 -2 6 0 1 -2 -9	Shoo 1 st FG% 3PT% FT% 2 nd FG% 3PT% FT% GM FG% 3PT% Dea	19-31 7-13 0-0 7-18 1-6 8-10 26-49 8-19 8-10	61. 53. 38. 16. 53. 42. 80.

Biggest lead	= ((st (0.00)		Points from	virg	MICH	Period	by Pe	eriod S	coring
			Turnovers	12	8		1st	2nd	TOT
Best Scoring Run	8(2 nd 7:25)	8(1 st 9:34)	Paint	44	24	10		-	70
Lead Changes	4	ļ	Second Chance	2	9	Virg	34	36	70
Times Tied	4	1	Fast Breaks	0	2	Mich	45	23	68
Time with Lead	10:23	25:16	Bench	10	5	wiich	45	23	00
						-			

	GAME		7 - 1	NO.	3 '	VIR	G	INI	A	62	, F	LC)R	ID	A	ST	AT	E !	57		
NC	744					12/03	FI /22 J	il Baske orida ohn Pau inia vs F	St.	at Vi s Aren	rgini: a, Char	a lottesv								Game Du Attenda	me: 2:00 PM iration: 2:08 ince: 14,280
Florid	la St 57			ord: 1-										c	fficial	s: Ror	Groov	er, Do	ug Sirmor	is, Clarenc	e Armstrong
FIORIC	ia 51 57		ne	FG	3P	FT	Reh	ound	s F	ouls			1		Blo	rks			Shooti	na By Pe	eriod
NO.	Name		Min	M-A	M-A	M-A	DR	DR TO	ТР	F FD	TP	AS	то	ST	BS	BA	+/-	1 st	FG%	7-28	25.0%
21	Cam'Ron Fletcher	F	26:02	1-7	0-2	0-0	2	5 7	2	2 1	2	1	1	1	1	2	0		3PT%	3-9	33.3%
24	Naheem McLeod	С	11:14	1-5	0-0	0-0	2	0 2	4	0	2	0	2	0	0	0	-8		FT%	5-5	100%
4	Caleb Mills	G	27:35	2-8	0-2	3-3	0	2 2	1		7	4	2	0	1	4	-11	2 nd	FG%	14-36	38.9%
22	Darin Green Jr.	G	33:06	6-13	3-5	2-2		3 4			17	2	1	1	1	0	-6		3PT%	3-9	33.3%
35	Matthew Cleveland	G	36:12	5-11	0-1	1-1		6 10			11	1	1	1	0	3	-9		FT%	4-4	100%
3	Cameron Corhen		27:30	2-9	0-1			1 3			5	0	2	0	0	1	1	GN	IFG%	21-64	32.8%
1	Jalen Warley		20:03	2-4	1-1		· .	3 4	1.1		7	3	з	1	0	0	6		3PT%	6-18	33.3%
	Tom House		12:38	2-6	2-5			2 2			6	0	0	0	1	0	3		FT%	9-9	100.0%
0	Chandler Jackson		05:40	0-1	0-1	0-0		0 0		2 0	0	1	0	0	0	0	-1		Dead	Ball Rebo	ounds: 1, 0
Tear					0.40	0.0			_	0.47		40				40	5				
Tota	IS			21-64	6-18	9-9	16 3	24 40	1	9 17	57	12	13	4	4	10	-5				
			_										ecnn	icai	Foul	IS::IN	ONE				
Virgir	nia - 62		Re	FG) (1-0) 3P	FT		eboun	da	Foul	_ 1	-	-	-	DIA		-	-			
							I Re														
			Min				0.0					AS	то	ST		ocks	+/-			ng By Pe	
	Name	E	Min	M-A	M-A	M-A		DR 1	тот	PF F	D	-	-	-	BS	ВА		1 st	FG%	6-26	23.1%
1	Jayden Gardner	F	23:29	5-9	M-A 0-0	м-а 0-0	5	2	т от 7	PF F	5 TP	0	3	2	BS 2	ва 1	9	1 st	FG% 3PT%	6-26 3-11	23.1% 27.3%
1 21	Jayden Gardner Kadin Shedrick	F	23:29 23:50	5-9 1-3	M-A 0-0 0-0	M-A 0-0 1-2	5 2	2 4	г от 7 6	PF F	5 3	0	3	2 0	вs 2 4	ва 1 1	9 17	Ĺ	FG% 3PT% FT%	6-26 3-11 6-8	23.1% 27.3% 75%
1 21 0	Jayden Gardner Kadin Shedrick Kihei Clark	F G	23:29 23:50 35:27	5-9	M-A 0-0	м-а 0-0	5 2 1	2	т от 7	PF F 2 4 4 0 4	TP 1 10 5 3 4 18	0 0 3	3 0 3	2 0 1	BS 2	ва 1	9 17 6	Ĺ	FG% 3PT% FT% FG%	6-26 3-11 6-8 12-25	23.1% 27.3% 75% 48.0%
1 21	Jayden Gardner Kadin Shedrick	F	23:29 23:50 35:27 31:08	5-9 1-3 4-9	M-A 0-0 0-0 1-3	M-A 0-0 1-2 9-10	5 2	2 4 2 4	тот 7 6 3	PF F 2 4 5 0 4 3 5	TP 1 10 5 3 1 18 3 7	0	3 0 3 1	2 0 1 0	BS 2 4 0	ва 1 1 0	9 17 6 2	Ĺ	FG% 3PT% FT%	6-26 3-11 6-8 12-25 2-8	23.1% 27.3% 75% 48.0% 25.0%
1 21 0 2	Jayden Gardner Kadin Shedrick Kihei Clark Reece Beekman	F G G	23:29 23:50 35:27	5-9 1-3 4-9 1-7	M-A 0-0 0-0 1-3 0-3	M-A 0-0 1-2 9-10 5-6	5 2 1 0	2 4 2	тот 7 6 3 4	PF F 2 4 4 0 4 3 3	TP 1 10 3 3 4 18 3 7 1 9	0 0 3 5	3 0 3	2 0 1	BS 2 4 0 1	BA 1 1 0 1	9 17 6	2 ^{nc}	FG% 3PT% FT% FG% 3PT%	6-26 3-11 6-8 12-25	23.1% 27.3% 75% 48.0% 25.0% 83.3%
1 21 0 2 4	Jayden Gardner Kadin Shedrick Kihei Clark Reece Beekman Armaan Franklin	F G G	23:29 23:50 35:27 31:08 21:53	5-9 1-3 4-9 1-7 3-7	M-A 0-0 1-3 0-3 2-4	M-A 0-0 1-2 9-10 5-6 1-2	5 2 1 0 0	2 4 2 4 2	тот 7 6 3 4 2	PF F 2 4 5 0 4 3 3	TP 1 10 3 3 4 18 3 7 9 1 7	0 0 3 5 0	3 0 3 1 3	2 0 1 0 0	BS 2 4 0 1 1	BA 1 1 0 1 0	9 17 6 2 9	2 ^{nc}	FG% 3PT% FT% FG% 3PT% FT%	6-26 3-11 6-8 12-25 2-8 15-18	23.1% 27.3% 75% 48.0% 25.0%
1 21 0 2 4 5	Jayden Gardner Kadin Shedrick Kihei Clark Reece Beekman Armaan Franklin Ben Vander Plas	F G G	23:29 23:50 35:27 31:08 21:53 26:36	5-9 1-3 4-9 1-7 3-7 3-11	M-A 0-0 1-3 0-3 2-4 1-5	M-A 0-0 1-2 9-10 5-6 1-2 0-0	5 2 1 0 0	2 4 2 4 2 3	7 6 3 4 2 4	PF F 2 4 3 3 2	TP 10 10 3 18 18 3 7 9 1 7 4	0 0 3 5 0 1	3 0 3 1 3 0	2 0 1 0 0 0	BS 2 4 0 1 1 1	BA 1 1 0 1 0 1	9 17 6 2 9 -6	2 ^{nc}	FG% 3PT% FT% FG% 3PT% FT%	6-26 3-11 6-8 12-25 2-8 15-18 18-51	23.1% 27.3% 75% 48.0% 25.0% 83.3% 35.3%
1 21 0 2 4 5 11	Jayden Gardner Kadin Shedrick Kihei Clark Reece Beekman Armaan Franklin Ben Vander Plas Isaac McKneely	F G G	23:29 23:50 35:27 31:08 21:53 26:36 18:44	5-9 1-3 4-9 1-7 3-7 3-11 1-5	M-A 0-0 1-3 0-3 2-4 1-5 1-4	M-A 0-0 1-2 9-10 5-6 1-2 0-0 1-2	5 2 1 0 0 1 2	2 4 2 4 2 3 3	тот 7 6 3 4 2 4 5	PF F 2 4 4 5 3 3 2 7 0 7	TP 1 10 5 3 4 18 3 7 1 9 1 7 1 4 0 0	0 0 3 5 0 1 0	3 0 3 1 3 0 2	2 0 1 0 0 0 1	BS 2 4 0 1 1 1 1 0	BA 1 1 0 1 0 1 0	9 17 6 2 9 -6 -4	2 ^{nc}	FG% 3PT% FT% FG% 3PT% FT% FG% 3PT% FT%	6-26 3-11 6-8 12-25 2-8 15-18 18-51 5-19 21-26	23.1% 27.3% 75% 48.0% 25.0% 83.3% 35.3% 26.3%
1 21 0 2 4 5 11 22	Jayden Gardner Kadin Shedrick Kihei Clark Reece Beekman Armaan Franklin Ben Vander Plas Isaac McKneely Francisco Caffaro Ryan Dunn	F G G	23:29 23:50 35:27 31:08 21:53 26:36 18:44 03:48	5-9 1-3 4-9 1-7 3-7 3-11 1-5 0-0	M-A 0-0 1-3 0-3 2-4 1-5 1-4 0-0	M-A 0-0 1-2 9-10 5-6 1-2 0-0 1-2 0-0	5 2 1 0 0 1 2 1	2 4 2 4 2 3 3 3 1	7 6 3 4 2 4 5 2	PF F 2 4 5 3 3 2 7 0 7 0 7	TP 1 10 5 3 4 18 3 7 1 9 1 7 1 4 0 0	0 0 3 5 0 1 0 0	3 0 3 1 3 0 2 0	2 0 1 0 0 0 1 1 0	BS 2 4 0 1 1 1 1 0 0 0	BA 1 1 0 1 0 1 0 0 0	9 17 6 2 9 -6 -4 -4	2 ^{nc}	FG% 3PT% FT% FG% 3PT% FT% FG% 3PT% FT%	6-26 3-11 6-8 12-25 2-8 15-18 18-51 5-19 21-26	23.1% 27.3% 75% 48.0% 25.0% 83.3% 35.3% 26.3% 80.8%
1 21 0 2 4 5 11 22 13	Jayden Gardner Kadin Shedrick Kihei Clark Reece Beekman Armaan Franklin Ben Vander Plas Isaac McKneely Francisco Caffaro Ryan Dunn n	F G G	23:29 23:50 35:27 31:08 21:53 26:36 18:44 03:48	5-9 1-3 4-9 1-7 3-7 3-11 1-5 0-0	M-A 0-0 1-3 0-3 2-4 1-5 1-4 0-0	M-A 0-0 1-2 9-10 5-6 1-2 0-0 1-2 0-0	5 2 1 0 1 2 1 2 1 0	2 4 2 4 2 3 3 1 5 0	7 6 3 4 2 4 5 2 5 5	PF F 2 4 5 3 3 2 7 0 7 0 7	TP 1 10 5 3 4 18 3 7 9 7 4 20 1 4 1 0 3 4 0 0 3 4	0 0 3 5 0 1 0 0	3 0 3 1 3 0 2 0 0 0	2 0 1 0 0 0 1 1 0	BS 2 4 0 1 1 1 1 0 0 0	BA 1 1 0 1 0 1 0 0 0	9 17 6 2 9 -6 -4 -4	2 ^{nc}	FG% 3PT% FT% FG% 3PT% FT% FG% 3PT% FT%	6-26 3-11 6-8 12-25 2-8 15-18 18-51 5-19 21-26	23.1% 27.3% 75% 48.0% 25.0% 83.3% 35.3% 26.3% 80.8%
1 21 0 2 4 5 11 22 13 Tear	Jayden Gardner Kadin Shedrick Kihei Clark Reece Beekman Armaan Franklin Ben Vander Plas Isaac McKneely Francisco Caffaro Ryan Dunn n	F G G	23:29 23:50 35:27 31:08 21:53 26:36 18:44 03:48	5-9 1-3 4-9 1-7 3-7 3-11 1-5 0-0 0-0	M-A 0-0 1-3 0-3 2-4 1-5 1-4 0-0 0-0	M-A 0-0 1-2 9-10 5-6 1-2 0-0 1-2 0-0 4-4	5 2 1 0 1 2 1 2 1 0 0 0	2 4 2 4 2 3 3 1 5 0	7 6 3 4 2 4 5 2 5 0	PF F 2 4 3 3 2 0 0 3 3 3 3 3 3 3 3 3 3 3 3 3	TP 1 10 5 3 4 18 3 7 9 7 4 20 1 4 1 0 3 4 0 0 3 4	0 0 3 5 0 1 0 0 0 0 0 0 9	3 0 3 1 3 0 2 0 0 0 0 12	2 0 1 0 0 1 0 1 0 0 1 4	BS 2 4 0 1 1 1 1 0 0 1	BA 1 1 0 1 0 1 0 0 0 0 4	9 17 6 2 9 -6 -4 -4 -4 -4 5	2 ^{nc}	FG% 3PT% FT% FG% 3PT% FT% FG% 3PT% FT%	6-26 3-11 6-8 12-25 2-8 15-18 18-51 5-19 21-26	23.1% 27.3% 75% 48.0% 25.0% 83.3% 35.3% 26.3% 80.8%
1 21 0 2 4 5 11 22 13 Tear	Jayden Gardner Kadin Shedrick Kihei Clark Reece Beekman Armaan Franklin Ben Vander Plas Isaac McKneely Francisco Caffaro Ryan Dunn n	F G G	23:29 23:50 35:27 31:08 21:53 26:36 18:44 03:48	5-9 1-3 4-9 1-7 3-7 3-11 1-5 0-0 0-0 18-51	M-A 0-0 1-3 0-3 2-4 1-5 1-4 0-0 0-0 5-19	M-A 0-0 1-2 9-10 5-6 1-2 0-0 1-2 0-0 4-4 21-26	5 2 1 0 1 2 1 2 1 0 0 0	2 4 2 4 2 3 3 1 5 0 26	rot 7 6 3 4 2 4 5 2 5 0 3 8	PF F 2 4 3 3 2 0 0 17 17 1	TP 1 10 3 4 18 7 9 0 3 4 0 3 0 9 62	0 0 3 5 0 1 0 0 0 0 0 0 0 7	3 0 3 1 3 0 2 0 0 0 0 12 echn	2 0 1 0 0 1 0 0 1 0 0 1 0 0 4	BS 2 4 0 1 1 1 0 0 1 1 7 0 7 0 1 7 7 0 7 7 7 7	BA 1 1 0 1 0 1 0 0 0 4 Is::N	9 17 6 2 9 -6 -4 -4 -4 -4 5	2 ^{nc}	FG% 3PT% FT% FG% 3PT% FT% FG% 3PT% FT%	6-26 3-11 6-8 12-25 2-8 15-18 18-51 5-19 21-26	23.1% 27.3% 75% 48.0% 25.0% 83.3% 35.3% 26.3% 80.8%
1 21 0 2 4 5 11 22 13 Tear Tota	Jayden Gardner Kadin Shedrick Khei Clark Reece Beekman Armaan Franklin Ben Vander Plas Isaac McKneely Francisco Caffaro Ryan Dunn n Is SSU	FGGG	23:29 23:50 35:27 31:08 21:53 26:36 18:44 03:48 15:05	5-9 1-3 4-9 1-7 3-7 3-11 1-5 0-0 0-0 18-51	M-A 0-0 1-3 0-3 2-4 1-5 1-4 0-0 0-0 5-19	M-A 0-0 1-2 9-10 5-6 1-2 0-0 1-2 0-0 4-4 21-26	5 2 1 0 1 2 1 2 1 0 0 0	2 4 2 4 2 3 3 1 5 0 26	TOT 7 6 3 4 2 4 5 2 5 0 38 UV	PF F 2 4 3 3 2 0 0 0 17 1 1 1 1 1 1 1 1 1 1 1 1 1	TP 1 10 5 3 4 18 3 7 9 7 4 20 1 4 1 0 3 4 0 0 3 4	0 0 3 5 0 1 0 0 0 0 0 0 0 7	3 0 3 1 3 0 2 0 0 0 0 12 echn	2 0 1 0 0 1 0 0 1 0 0 1 0 0 4 ical	BS 2 4 0 1 1 1 1 0 0 1 1 1 0 0 1 1 Foul	BA 1 1 1 0 1 0 1 0 0 0 4 Is::N	9 17 6 2 9 -6 -4 -4 -4 -4 5	2 ^{nc}	FG% 3PT% FT% FG% 3PT% FT% FG% 3PT% FT%	6-26 3-11 6-8 12-25 2-8 15-18 18-51 5-19 21-26	23.1% 27.3% 75% 48.0% 25.0% 83.3% 35.3% 26.3% 80.8%
1 21 2 4 5 11 22 13 Tear Tota	Jayden Gardner Kadin Shedrick Kheio Clark Reece Beekman Armaan Franklin Ben Vander Plas Isaac McKneely Francisco Caffaro Ryan Dunn n Is Fsu est lead 4 (1 st 1.29)	F G G	23:29 23:50 35:27 31:08 21:53 26:36 18:44 03:48 15:05 UVA (2 nd 11	5-9 1-3 4-9 1-7 3-7 3-71 1-5 0-0 0-0 18-51 18-51	M-A 0-0 1-3 0-3 2-4 1-5 1-4 0-0 0-0 5-19	M-A 0-0 1-2 9-10 5-6 1-2 0-0 1-2 0-0 4-4 21-26	5 2 1 0 1 2 1 2 1 0 0 0	2 4 2 4 2 3 3 1 5 0 26 FSU 12	TOT 7 6 3 4 2 4 2 4 5 2 5 0 38 UV. 14	PF F 2 2 4 2 3 2 3 2 0 0 0 0 0 0 0 0 0 0 3 3 2 7 7 7 7 7 7 7 7 7 7 7 7 7 7 7 7 7 7	TP 1 10 3 4 18 7 9 0 3 4 0 3 0 9 62	0 0 3 5 0 1 0 0 0 0 0 0 0 7	3 0 3 1 3 0 2 0 0 0 0 12 echn	2 0 1 0 0 1 0 0 1 0 0 1 0 0 4 ical	BS 2 4 0 1 1 1 0 0 1 1 7 0 7 0 1 7 7 0 7 7 7 7	BA 1 1 1 0 1 0 1 0 0 0 4 Is::N	9 17 6 2 9 -6 -4 -4 -4 -4 5	2 ^{nc}	FG% 3PT% FT% FG% 3PT% FT% FG% 3PT% FT%	6-26 3-11 6-8 12-25 2-8 15-18 18-51 5-19 21-26	23.1% 27.3% 75% 48.0% 25.0% 83.3% 35.3% 26.3% 80.8%
1 21 0 2 4 5 11 22 13 Tear Tota Bigg	Jayden Gardner Kadin Shedrick Kihei Clark Reece Beekman Armaan Franklin Ben Vander Plas Issaa McKneely Francisco Caffaro Ryan Dunn n Is Scoring Run 8(1 ^{ef} 1:29) Scoring Run 8(1 ^{ef} 1:29)	F G G G	23:29 23:50 35:27 31:08 21:53 26:36 18:44 03:48 15:05	5-9 1-3 4-9 1-7 3-7 3-11 1-5 0-0 0-0 18-51 (16) (45)	M-A 0-0 1-3 0-3 2-4 1-5 1-4 0-0 0-0 5-19 5-19	M-A 0-0 1-2 9-10 5-6 1-2 0-0 1-2 0-0 4-4 21-26 21-26	5 2 1 0 0 1 2 1 0 0 1 2 1 0 0 12	2 4 2 3 3 1 5 0 26 FSU 12 24	TOT 7 6 3 4 2 4 2 4 5 2 5 0 38 UV. 14 24 4 4 4 5 2 5 0 14 14 14 14 14 14 14 14 14 14	PF F 2 2 4 2 3 2 3 2 0 0 0 0 0 0 0 0 0 0 3 3 2 7 7 7 7 7 7 7 7 7 7 7 7 7 7 7 7 7 7	TP 1 10 3 4 18 7 9 0 3 4 0 3 0 9 62	0 0 3 5 0 1 0 0 0 0 0 0 0 7	3 0 3 1 3 0 2 0 0 0 0 12 echn Perio	2 0 1 0 0 1 0 0 1 0 0 1 0 0 1 0 0 1 0 0 1 0 0 1 0 0 1 0 0 1 0 0 1 0 0 1 0 0 0 1 0 0 0 1 0 0 0 0 0 1 0	BS 2 4 0 1 1 1 1 0 0 1 1 1 0 0 1 1 Foul	BA 1 1 1 0 1 0 1 0 0 0 4 Is::N	9 17 6 2 9 -6 -4 -4 -4 -4 5	2 ^{nc}	FG% 3PT% FT% FG% 3PT% FT% FG% 3PT% FT%	6-26 3-11 6-8 12-25 2-8 15-18 18-51 5-19 21-26	23.1% 27.3% 75% 48.0% 25.0% 83.3% 35.3% 26.3% 80.8%
1 21 0 2 4 5 11 22 13 Tear Tota Bigg Best Lead	Jayden Gardner Kadin Shedrick Khel Clark Reece Beekman Armaan Franklin Ben Vander Plas Issaa McKneely Francisco Caffaro Ryan Dunn n Is Sooring Run 8(1 st 1.29) Sooring Run 8(1 st 1.29)	F G G G 12 7 6	23:29 23:50 35:27 31:08 21:53 26:36 18:44 03:48 15:05 UVA (2 nd 11	5-9 1-3 4-9 1-7 3-7 3-11 1-5 0-0 0-0 18-51 (16) (16) (17) (16) (16) (17) (M-A 0-0 0-0 1-3 0-3 2-4 1-5 1-4 0-0 0-0 5-19 5-19	M-A 0-0 1-2 9-10 5-6 1-2 0-0 1-2 0-0 4-4 21-26 \$ \$	5 2 1 0 0 1 2 1 0 0 1 2 1 0 0 12	2 4 2 3 3 1 5 0 26 FSU 12 24 11	OT 7 6 3 4 2 4 5 2 5 0 3 8 8 UV 14 2 4 8	PF F 2 2 4 2 3 2 3 2 0 0 0 0 0 0 0 0 0 0 3 3 2 7 7 7 7 7 7 7 7 7 7 7 7 7 7 7 7 7 7	D TF 1 10 5 3 4 188 3 7 1 9 1 7 1 4 0 0 3 4 0 9 62	0 0 3 5 0 1 0 0 0 0 0 0 0 0 7 T	3 0 3 1 3 0 2 0 0 0 0 12 echn Perio	2 0 1 0 0 1 0 0 1 0 0 1 0 0 1 0 0 1 0 0 1 0 0 1 0 0 1 0 0 1 0 0 1 0 0 1 0 0 0 1 0 0 0 1 0 0 0 0 0 1 0	BS 2 4 0 1 1 1 1 0 0 1 1 0 1 1 0 5 0 1 1 0 7 7 0 1 7 7 7 7 7 7 7 7 7 7 7 7	BA 1 1 1 0 1 0 1 0 0 0 4 Is::N	9 17 6 2 9 -6 -4 -4 -4 -4 5	2 ^{nc}	FG% 3PT% FT% FG% 3PT% FT% FG% 3PT% FT%	6-26 3-11 6-8 12-25 2-8 15-18 18-51 5-19 21-26	23.1% 27.3% 75% 48.0% 25.0% 83.3% 35.3% 26.3% 80.8%
1 21 0 2 4 5 11 22 13 Tear Tota Bigg Best Leac Time	Jayden Gardner Kadin Shedrick Kihei Clark Reece Beekman Armaan Franklin Ben Vander Plas Issaa McKneely Francisco Caffaro Ryan Dunn n Is Scoring Run 8(1 ^{ef} 1:29) Scoring Run 8(1 ^{ef} 1:29)	F G G G	23:29 23:50 35:27 31:08 21:53 26:36 18:44 03:48 15:05 UVA (2 nd 11	5-9 1-3 4-9 1-7 3-7 3-71 1-5 0-0 0-0 18-51 18-51 16) 45)	M-A 0-0 0-0 1-3 0-3 2-4 1-5 1-4 0-0 0-0 5-19 5-19	M-A 0-0 1-2 9-10 5-6 1-2 0-0 1-2 0-0 1-2 0-0 4-4 21-26 4 4 4 21-26 6 from vers	5 2 1 0 0 1 2 1 0 0 1 2 1 0 0 12	2 4 2 3 3 1 5 0 26 FSU 12 24	TOT 7 6 3 4 2 4 2 4 5 2 5 0 38 UV. 14 24 4 4 4 5 2 5 0 14 14 14 14 14 14 14 14 14 14	PF F 2 4 4 3 3 2 0 0 0 0 0 0 17 1 A F A	D TF 1 10 5 3 4 188 3 7 1 9 1 7 1 4 0 0 3 4 0 9 62	0 0 3 5 0 1 0 0 0 0 0 0 0 0 7 T	3 0 3 1 3 0 2 0 0 0 0 12 echn Perio	2 0 1 0 0 1 0 0 1 0 0 1 0 0 4 ical d 5	BS 2 4 0 1 1 1 1 0 0 1 1 0 1 1 0 5 0 1 1 0 7 7 0 1 7 7 7 7 7 7 7 7 7 7 7 7	BA 1 1 1 0 1 0 1 0 0 0 4 Is::N	9 17 6 2 9 -6 -4 -4 -4 -4 5	2 ^{nc}	FG% 3PT% FT% FG% 3PT% FT% FG% 3PT% FT%	6-26 3-11 6-8 12-25 2-8 15-18 18-51 5-19 21-26	23.1% 27.3% 75% 48.0% 25.0% 83.3% 35.3% 26.3% 80.8%

GAME 8 - NO. 3 VIRGINIA 55. JMU 50

NC	ZAA					J	ame /22 J	I Bask S Ma ohn Par 2022-2	adiso	on a s An	at V ena, 0	irgi Charlo	nia	ie		Offi	cials:	Jamie	Luckie, Jeb Hart	Game Du Attenda	me: 8:00 l iration: 2: ince: 14,1 tin Porterfi
ame	s Madison - 50		Re	cord: 7-	3																
				FG	3P	FT	Re	bour		Fo		TP	AS	то	ST		cks	+/-	Shooti	ng By P	eriod
NO.	Name		Min	M-A	M-A	M-A	OR	DR	-	PF			20	10	-	BS	BA		1 st FG%	8-29	27.69
11	Justin Amadi	F		2-3	0-0	2-2	4	2	6	2	1	6	0	0	0	0	1	-1	3PT%	4-12	33.39
13	Mezie Offurum			1-5	0-1	0-2	1	4	5	5	2	2	1	1	0	0	1	-9	FT%	0-0	09
1	Noah Freidel	G		2-7	2-4	3-3	1	4	5	4	1	9	0	2	3	0	2	6	2 nd FG%	7-26	26.95
4	Vado Morse	G		3-10	3-7	2-2	1	1	2	1	2	11	3	2	1	0	1	1	3PT%	3-11	27.3
15	Takal Molson	G		6-15	2-5	6-9	0	6	6	1	6	20	0	з	1	0	2	-7	FT%	13-18	72.2
2	Tyree Ihenacho	D	18:13	0-2	0-2	0-0	2	3	5	1	0	0	1	3	1	1	0	-4	GM FG%	15-55	27.3
25	Alonzo Sule		18:29	0-2	0-0	0-0	2	3	5	1	0	0	0	0	0	0	1	-3	3PT%	7-23	30.4
5	Terrence Edwa	ards	12:36	1-7	0-3	0-0	1	1	2	1	2	2	0	1	0	0	1	-4	FT%	13-18	72.2
22	Julien Wooden		14:42	0-4	0-1	0-0	0	0	0	2	0	0	0	0	2	0	1	0	Dead	Ball Reb	ounds: 2
0	Xavier Brown		05:14	0-0	0-0	0-0	0	0	0	3	0	0	0	0	0	0	0	-4			
Tear	n		•				1	4	5			0		0							
Tota	ls			15-55	7-23	13-18	10				_		-		0						
	-i- 55					13-18	13	28	41	21	14	50	5 Te	12 chni	8 ical	1 Foul	10 s::N0	-5 ONE			
-	nia - 55			cord: 8-		FT	Re	bour	nds	Fo	uls		Te	chni	ical	Foul	s::NO	ONE		ng By P	eriod
-	Name		Min	cord: 8- FG M-A	0 3P M-A	FT M-A	Re	bour	nds TOT	Fo	uls FD	тр	Te AS	chni TO	ST	Foul Blo BS	S::NO	+/-	1 st FG%	11-27	40.7
NO.	Name Jayden Gardne		Min 32:23	FG M-A 5-7	0 3P M-A 0-0	FT M-A 4-8	Re or	DR 6	nds TOT 8	For PF	uls FD 6	TP 14	Te	TO 1	ST 2	Foul Blo BS 2	cks BA 0	+/-	1 st FG% 3PT%	11-27 3-13	40.7 23.1
NO.	Name Jayden Gardne Kadin Shedrick	۲ F	Min 32:23 24:59	cord: 8- FG M-A 5-7 1-3	0 3P M-A 0-0 0-1	FT M-A 4-8 0-0	Re	DR 6 5	nds TOT 8 5	For PF 2 2	uls FD 6 1	TP 14 2	AS 0 1	TO 1	ST 2	Foul Blo BS 2 4	s::No cks BA 0 0	+/- 1 2	1 st FG%	11-27	40.7 23.1
NO.	Name Jayden Gardne Kadin Shedrick Kihei Clark	c F G	Min 32:23 24:59 38:56	Cord: 8- FG M-A 5-7 1-3 5-11	0 3P M-A 0-0 0-1 2-5	FT M-A 4-8 0-0 6-12	Re or	DR 6 5 2	nds TOT 8 5 2	Fo PF 2 2	uls FD 6 1 8	TP 14 2 18	AS 0 1 7	TO 1 3	ST 2 1 1	Foul Blo BS 2 4 0	s::NO cks BA 0 1	+/- 1 2 5	1 st FG% 3PT%	11-27 3-13	40.7 23.1 40
NO. 1 21	Name Jayden Gardne Kadin Shedrick Kihei Clark Reece Beekma	an G	Min 32:23 24:59 38:56 03:47	Cord: 8- FG M-A 5-7 1-3 5-11 1-1	0 3P M-A 0-0 0-1 2-5 0-0	FT M-A 4-8 0-0 6-12 0-0	Re or 2 0 0 0	bour DR 6 5 2 0	nds TOT 8 5 2 0	For PF 2 1 0	UIS FD 6 1 8 0	TP 14 2 18 2	AS 0 1 7 1	TO 1	ST 2 1 1 0	Blo BS 2 4 0	s::No cks BA 0 0 1 0	+/- 1 2 5 2	1 st FG% 3PT% FT%	11-27 3-13 2-5	40.7 23.1 40 44.4
NO. 1 21 0	Name Jayden Gardne Kadin Shedrick Kihei Clark	an G	Min 32:23 24:59 38:56 03:47 26:14	Cord: 8- FG M-A 5-7 1-3 5-11 1-1 3-8	0 3P M-A 0-0 0-1 2-5 0-0 2-5	FT M-A 4-8 0-0 6-12	Re 0R 2 0 0 0 0	DR 6 5 2	nds TOT 8 5 2 0 3	Fo PF 2 2 1 0 4	uls FD 6 1 8 0	TP 14 2 18 2 8	AS 0 1 7 1 2	TO 1 1 3 0 1	ST 2 1 1 0	Blo BS 2 4 0 0	s::No cks BA 0 0 1 0 0	+/- 1 2 5 2 5	1 st FG% 3PT% FT% 2 nd FG%	11-27 3-13 2-5 8-18	40.7 23.1 40 44.4 25.0
NO. 1 21 0 2	Name Jayden Gardne Kadin Shedrick Kihei Clark Reece Beekma	G an G	Min 32:23 24:59 38:56 03:47	Cord: 8- FG M-A 5-7 1-3 5-11 1-1	0 3P M-A 0-0 0-1 2-5 0-0	FT M-A 4-8 0-0 6-12 0-0	Re or 2 0 0 0	bour DR 6 5 2 0	nds TOT 8 5 2 0	For PF 2 2 1 0 4 0	UIS FD 6 1 8 0	TP 14 2 18 2	AS 0 1 7 1	TO 1 1 3 0	ST 2 1 1 0	Foul Blo BS 2 4 0 0	s::No cks BA 0 0 1 0	+/- 1 2 5 2	1 st FG% 3PT% FT% 2 nd FG% 3PT%	11-27 3-13 2-5 8-18 2-8	40.7 23.1 40 44.4 25.0 52.6
NO. 1 21 0 2 4	Name Jayden Gardne Kadin Shedrick Kihei Clark Reece Beekma Armaan Frankl	G G an G lin G ly	Min 32:23 24:59 38:56 03:47 26:14	Cord: 8- FG M-A 5-7 1-3 5-11 1-1 3-8	0 3P M-A 0-0 0-1 2-5 0-0 2-5	FT M-A 4-8 0-0 6-12 0-0 0-0 0-0	Re 0R 2 0 0 0 0	bour DR 6 5 2 0 3	nds TOT 8 5 2 0 3	For PF 2 2 1 0 4 0 2	uls FD 6 1 8 0	TP 14 2 18 2 8	AS 0 1 7 1 2	TO 1 1 3 0 1	ST 2 1 1 0	Blo BS 2 4 0 0	s::No cks BA 0 0 1 0 0	+/- 1 2 5 2 5	1 st FG% 3PT% FT% 2 nd FG% 3PT% FT%	11-27 3-13 2-5 8-18 2-8 10-19	40.7 23.1 40 44.4 25.0 52.6 42.2
NO. 1 21 0 2 4 11	Name Jayden Gardne Kadin Shedrick Kihei Clark Reece Beekma Armaan Frankl Isaac McKneel	G G an G lin G ly	Min 32:23 24:59 38:56 03:47 26:14 25:57	Cord: 8- FG M-A 5-7 1-3 5-11 1-1 3-8 1-6	0 3P M-A 0-0 0-1 2-5 0-0 2-5 1-5	FT M-A 4-8 0-0 6-12 0-0 0-0 1-2	Re OR 2 0 0 0 0 1	DR 6 5 2 0 3 1	nds TOT 8 5 2 0 3 2	For PF 2 2 1 0 4 0	uls FD 6 1 8 0 4	TP 14 2 18 2 8 4	AS 0 1 7 1 2 1	TO 1 1 3 0 1 1	ST 2 1 1 0 1	Blo BS 2 4 0 0 0 0	s::No cks BA 0 0 1 0 0 0 0 0	+/- 1 2 5 2 5 -4	1 st FG% 3PT% FT% 2 nd FG% 3PT% FT% GM FG%	11-27 3-13 2-5 8-18 2-8 10-19 19-45	40.7 23.1 40 44.4 25.0 52.6 42.2 23.8
NO. 1 21 0 2 4 11 5	Name Jayden Gardne Kadin Shedrick Kihei Clark Reece Beekma Armaan Frankl Isaac McKneel Ben Vander Pla	G G an G lin G ly	Min 32:23 24:59 38:56 03:47 26:14 25:57 25:55	cord: 8- FG M-A 5-7 1-3 5-11 1-1 3-8 1-6 1-4	0 3P M-A 0-0 0-1 2-5 0-0 2-5 1-5 0-3	FT M-A 4-8 0-0 6-12 0-0 0-0 1-2 1-2	Re or 0 0 0 0 1 0	bour DR 6 5 2 0 3 1 5	nds ToT 8 5 2 0 3 2 5	For PF 2 2 1 0 4 0 2	uls FD 6 1 8 0 4 2	TP 14 2 18 2 8 4 3	AS 0 1 7 1 2 1 1	TO 1 1 3 0 1 1 2	ST 2 1 1 0 1 1 0	Blo BS 2 4 0 0 0 0 0	s::No baseline	+/- 1 2 5 2 5 -4 8	1 st FG% 3PT% FT% 2 nd FG% 3PT% FT% GM FG% 3PT% FT%	11-27 3-13 2-5 8-18 2-8 10-19 19-45 5-21	40.7 23.1 40 44.4 25.0 52.6 42.2 23.8 50.0
NO. 1 21 0 2 4 11 5 13 10	Name Jayden Gardne Kadin Shedrick Kihei Clark Reece Beekma Armaan Frankl Isaac McKneel Ben Vander Pla Ryan Dunn Taine Murray	G G an G lin G ly	Min 32:23 24:59 38:56 03:47 26:14 25:57 25:55 18:40	cord: 8- FG M-A 5-7 1-3 5-11 1-1 3-8 1-6 1-4 2-5	0 3P M-A 0-0 0-1 2-5 0-0 2-5 1-5 0-3 0-2	FT M-A 4-8 0-0 6-12 0-0 0-0 1-2 1-2 1-2 0-0	Re or 0 0 0 0 0 1 0 0	DR 6 5 2 0 3 1 5 5	nds TOT 8 5 2 0 3 2 5 5 5	For PF 2 2 1 0 4 0 2 3	UIS FD 6 1 8 0 4 2 0	TP 14 2 18 2 8 4 3 4	AS 0 1 7 1 2 1 1 0	TO 1 1 3 0 1 1 2 0	ST 2 1 1 0 1 1 0 0	Blo BS 2 4 0 0 0 0 0 3	s::NO baseline	+/- 1 2 5 2 5 -4 8 5	1 st FG% 3PT% FT% 2 nd FG% 3PT% FT% GM FG% 3PT% FT%	11-27 3-13 2-5 8-18 2-8 10-19 19-45 5-21 12-24	40.7 23.1 40 44.4 25.0 52.6 42.2 23.8 50.0
NO. 1 21 0 2 4 11 5 13	Name Jayden Gardne Kadin Shedrick Kihei Clark Reece Beekma Armaan Frankl Isaac McKneel Ben Vander Pla Ryan Dunn Taine Murray n	G G an G lin G ly	Min 32:23 24:59 38:56 03:47 26:14 25:57 25:55 18:40	cord: 8- FG M-A 5-7 1-3 5-11 1-1 3-8 1-6 1-4 2-5	0 3P M-A 0-0 0-1 2-5 0-0 2-5 1-5 0-3 0-2	FT M-A 4-8 0-0 6-12 0-0 0-0 1-2 1-2 1-2 0-0	Re OR 2 0 0 0 0 1 0 0 0 0 0 0 0 0 0 0 0 0 0	DR 6 5 2 0 3 1 5 5 0	nds TOT 8 5 2 0 3 2 5 5 0 3	For PF 2 2 1 0 4 0 2 3	UIS FD 6 1 8 0 0 4 2 0 0	TP 14 2 18 2 8 4 3 4 0	AS 0 1 7 1 2 1 1 0	TO 1 1 3 0 1 1 2 0 0	ST 2 1 1 0 1 1 0 0	Blo BS 2 4 0 0 0 0 0 3	s::NO baseline	+/- 1 2 5 2 5 -4 8 5	1 st FG% 3PT% FT% 2 nd FG% 3PT% FT% GM FG% 3PT% FT%	11-27 3-13 2-5 8-18 2-8 10-19 19-45 5-21 12-24	40.7 ⁴ 23.1 ⁴ 40 ⁴ 44.4 ⁴ 25.0 ⁶ 52.6 ⁴ 42.2 ⁴ 23.8 ⁴ 50.0 ⁶
NO. 1 21 0 2 4 11 5 13 10 Tear	Name Jayden Gardne Kadin Shedrick Kihei Clark Reece Beekma Armaan Frankl Isaac McKneel Ben Vander Pla Ryan Dunn Taine Murray n	G G an G lin G ly	Min 32:23 24:59 38:56 03:47 26:14 25:57 25:55 18:40	Cord: 8- FG M-A 5-7 1-3 5-11 1-1 3-8 1-6 1-4 2-5 0-0	0 3P M-A 0-0 0-1 2-5 0-0 2-5 1-5 0-3 0-2 0-0 0-0	FT M-A 4-8 0-0 6-12 0-0 0-0 1-2 1-2 1-2 0-0 0-0	Re or 0 0 0 0 0 1 0 0 0 0 0 0 0 0	DR 6 5 2 0 3 1 5 5 0 3	nds TOT 8 5 2 0 3 2 5 5 0 3	For PF 2 2 1 0 4 0 2 3 0	UIS FD 6 1 8 0 0 4 2 0 0	TP 14 2 18 2 8 4 3 4 0 0	Te AS 0 1 7 1 2 1 1 0 1 1 1 1 4	TO 1 1 1 3 0 1 1 2 0 0 0 0 9	ST 2 1 1 1 0 0 0 0 0 6	Blo BS 2 4 0 0 0 0 0 3 1 10	Cks BA 0 0 1 0 0 0 0 0 0 0 0 0 0	+/- 1 2 5 2 5 -4 8 5 1 5	1 st FG% 3PT% FT% 2 nd FG% 3PT% FT% GM FG% 3PT% FT%	11-27 3-13 2-5 8-18 2-8 10-19 19-45 5-21 12-24	40.7 ⁴ 23.1 ⁴ 40 ⁴ 44.4 ⁴ 25.0 ⁶ 52.6 ⁴ 42.2 ⁴ 23.8 ⁴ 50.0 ⁶
NO. 1 21 0 2 4 11 5 13 10 Tear	Name Jayden Gardne Kadin Shedrick Kihei Clark Reece Beekma Armaan Frankl Isaac McKneel Ben Vander Pla Ryan Dunn Taine Murray n	G G an G lin G ly	Min 32:23 24:59 38:56 03:47 26:14 25:57 25:55 18:40	Cord: 8- FG M-A 5-7 1-3 5-11 1-1 3-8 1-6 1-4 2-5 0-0 19-45	0 3P M-A 0-0 0-1 2-5 0-0 2-5 1-5 0-3 0-2 0-0 5-21	FT M-A 4-8 0-0 6-12 0-0 0-0 1-2 1-2 1-2 0-0 0-0 0-0	Re or 0 0 0 0 0 1 0 0 0 0 0 0 0 0	b b c c c c c c c c c c	nds tot 8 5 2 0 3 2 5 5 0 3 3 3 3 3 3 3	For PF 2 2 1 0 4 0 2 3 0 14	UIS FD 6 1 8 0 4 2 0 0 0 21	TP 14 2 8 4 3 4 0 555	Te AS 0 1 7 1 2 1 1 0 1 1 1 0 1 1 4 Te	TO 1 1 1 3 0 1 1 2 0 0 0 0 9 9	ST 2 1 1 0 1 1 0 0 0 0 6 ical	Blo Bs 2 4 0 0 0 0 0 3 1 Foul	s::NO cks BA 0 0 1 0 0 0 0 0 0 0 0 0 0 0 0 0 0 0 0	+/- 1 2 5 2 5 -4 8 5 1 5	1 st FG% 3PT% FT% 2 nd FG% 3PT% FT% GM FG% 3PT% FT%	11-27 3-13 2-5 8-18 2-8 10-19 19-45 5-21 12-24	40.7 ⁴ 23.1 ⁴ 40 ⁴ 44.4 ⁴ 25.0 ⁶ 52.6 ⁴ 42.2 ⁴ 23.8 ⁴ 50.0 ⁶
NO. 1 21 0 2 4 11 5 13 10 Tear Tota	Name Jayden Gardne Kadin Shedrick Kihei Clark Reece Beekma Armaan Frankl Isaac McKneel Ben Vander Pla Ryan Dunn Taine Murray n Is	G G an G lin G ly as	Min 32:23 24:59 38:56 03:47 26:14 25:57 25:55 18:40 03:09	Cord: 8- FG M-A 5-7 1-3 5-11 1-1 3-8 1-6 1-4 2-5 0-0 19-45	0 3P M-A 0-0 0-1 2-5 0-0 2-5 1-5 0-3 0-2 0-0 0-0	FT M-A 4-8 0-0 6-12 0-0 0-0 1-2 1-2 1-2 0-0 0-0 12-24 from	Re or 0 0 0 0 0 1 0 0 0 0 0 0 0 0	DR 6 5 2 0 3 1 5 5 0 3	nds TOT 8 5 2 0 3 2 5 5 0 3	For PF 2 2 1 0 4 0 2 3 0 14	UIS FD 6 1 8 0 4 2 0 0 0 21	TP 14 2 8 4 3 4 0 555	Te AS 0 1 7 1 2 1 1 0 1 1 1 0 1 1 1 4 Te	TO 1 1 1 2 0 0 0 9 9 9 9	ST 2 1 1 0 1 1 0 0 0 0 6 ical	Foul Blo BS 2 4 0 0 0 0 0 0 0 3 1 10 Foul	s::NO cks BA 0 0 1 0 0 0 0 0 0 0 0 0 0 0 0 0 0 0 0	+/- 1 2 5 2 5 -4 8 5 1 5	1 st FG% 3PT% FT% 2 nd FG% 3PT% FT% GM FG% 3PT% FT%	11-27 3-13 2-5 8-18 2-8 10-19 19-45 5-21 12-24	40.7 23.1 40 44.4 25.0 52.6 42.2 23.8 50.0
NO. 1 21 0 2 4 11 5 13 10 Tear Tota Bigg	Name Jayden Gardne Kadin Shedrick Kihei Clark Reece Beekma Armaan Frankl Isaac McKneel Ben Vander Pla Ryan Dunn Taine Murray n Is	G Gan G lin G ly as JMU 1 (1 st 16:01) 1	Min 32:23 24:59 38:56 03:47 26:14 25:57 18:40 03:09 UVA	Cord: 8- FG M-A 5-7 1-3 5-11 1-1 3-8 1-6 1-4 2-5 0-0 19-45	0 3P M-A 0-0 0-1 2-5 0-0 2-5 1-5 0-3 0-2 0-0 5-21 Points	FT M-A 4-8 0-0 6-12 0-0 0-0 1-2 1-2 1-2 0-0 0-0 12-24 from	Re or 0 0 0 0 0 1 0 0 0 0 0 0 0 0	b bour D R 6 5 2 0 3 1 5 5 0 3 30 JMU	nds TOT 8 5 2 0 3 2 5 5 0 3 3 3 3 UV/	For PF 2 2 1 0 4 0 2 3 0 14	uls FD 6 1 8 0 4 2 0 0 4 2 0 0 21	TP 14 2 18 2 8 4 3 4 0 0 555 od	Te 0 1 7 1 2 1 1 1 1 1 1 1 1 1 1 1 1 1	TO 1 1 1 1 2 0 0 0 9 echni erioc 2nc	ST 2 1 1 0 1 1 0 0 0 0 1 1 0 0 0 0 1 1 1 0 0 0 0 0 1 1 1 0 0 0 0 0 0 0 1 1 1 0 0 0 0 0 0 0 0 0 0 0 0 0	Foul Blo BS 2 4 0 0 0 0 0 0 1 10 Foul TOT	s::NO cks BA 0 0 1 0 0 0 0 0 0 0 0 0 0 0 0 0 0 0 0	+/- 1 2 5 2 5 -4 8 5 1 5	1 st FG% 3PT% FT% 2 nd FG% 3PT% FT% GM FG% 3PT% FT%	11-27 3-13 2-5 8-18 2-8 10-19 19-45 5-21 12-24	40.7 23.1 40 44.4 25.0 52.6 42.2 23.8 50.0
NO. 1 21 0 2 4 11 5 13 10 Tear Tota Bigg Best	Name Jayden Gardne Kadin Shedrick Kihei Clark Reece Beekma Armaan Frankl Isaac McKneel Ben Vander Ple Ryan Dunn Taine Murray n Is est lead	G Gan G lin G ly as JMU 1 (1 st 16:01) 1	Min 32:23 24:59 38:56 03:47 26:14 25:57 25:55 18:40 03:09	Cord: 8- FG M-A 5-7 1-3 5-11 1-1 3-8 1-6 1-4 2-5 0-0 19-45 (19-45) (19	0 3P M-A 0-0 0-1 2-5 0-0 2-5 1-5 0-3 0-2 5-21 Points Furnor Paint	FT M-A 4-8 0-0 6-12 0-0 0-0 1-2 1-2 1-2 0-0 0-0 12-24 from	Re or 0 0 0 0 0 0 0 0 0 3	bour DR 6 5 2 0 3 1 5 5 0 3 30 JMU 8	nds TOT 8 5 2 0 3 2 5 5 0 3 3 3 3 UV/ 11	For PF 2 2 1 0 4 0 2 3 0 14	UIS FD 6 1 8 0 4 2 0 0 0 21	TP 14 2 18 2 8 4 3 4 0 0 555 od	Te AS 0 1 7 1 2 1 1 0 1 1 1 0 1 1 1 4 Te	TO 1 1 1 2 0 0 0 9 9 9 9	ST 2 1 1 0 1 1 0 0 0 0 1 1 0 0 0 0 1 1 1 0 0 0 0 0 0 0 0 0 0 0 0 0	Foul Blo BS 2 4 0 0 0 0 0 0 0 3 1 10 Foul	s::NO cks BA 0 0 1 0 0 0 0 0 0 0 0 0 0 0 0 0 0 0 0	+/- 1 2 5 2 5 -4 8 5 1 5	1 st FG% 3PT% FT% 2 nd FG% 3PT% FT% GM FG% 3PT% FT%	11-27 3-13 2-5 8-18 2-8 10-19 19-45 5-21 12-24	40.7 23.1 40 44.4 25.0 52.6 42.2 23.8 50.0
NO. 1 21 0 2 4 11 5 13 10 Tear Tota Bigg Best Leac	Name Jayden Gardne Kadin Shedrick Kihei Clark Recce Beekma Armaan Frankl Isaac McKneel Ben Vander Pla Ryan Dunn Taine Murray m Is	G G an G lin G ly as JMU 1 (1 st 16:01) 1 5(2 nd 19:21)	Min 32:23 24:59 38:56 03:47 26:14 25:57 18:40 03:09 UVA	Cord: 8- FG M-A 5-7 1-3 5-11 1-1 3-8 1-6 1-4 2-5 0-0 19-45 19-45	0 3P M-A 0-0 0-1 2-5 0-0 2-5 1-5 0-3 0-2 5-21 Points Furnor Paint	FT M-A 4-8 0-0 6-12 0-0 1-2 1-2 1-2 0-0 0-0 12-24 12-24 from vers d Chan	Re or 0 0 0 0 0 0 0 0 0 3	bour DR 6 5 2 0 3 1 5 5 0 3 30 JMU 8 16	nds tot 8 5 2 0 3 2 5 5 0 3 3 3 UVF 11 24	For PF 2 2 1 0 4 0 2 3 0 14	uls FD 6 1 8 0 4 2 0 0 4 2 0 0 21	TP 14 2 8 4 3 4 0 55 0 0	Te 0 1 7 1 2 1 1 1 1 1 1 1 1 1 1 1 1 1	TO 1 1 1 1 2 0 0 0 9 echni erioc 2nc	ST 2 1 1 0 1 1 0 0 0 0 6 ical 1 Scc 1 1 5 cc	Foul Blo BS 2 4 0 0 0 0 0 0 1 10 Foul TOT	s::NO cks BA 0 0 1 0 0 0 0 0 0 0 0 0 0 0 0 0 0 0 0	+/- 1 2 5 2 5 -4 8 5 1 5	1 st FG% 3PT% FT% 2 nd FG% 3PT% FT% GM FG% 3PT% FT%	11-27 3-13 2-5 8-18 2-8 10-19 19-45 5-21 12-24	40.7 23.1 40 25.0 52.6 42.2 23.8 50.0

PAGE 5

Game Time: 9:30 PM Game Duration: 2:04 Attendance: 12,200

GAME 6 - NO. 3 VIRGINIA 70, MICHIGAN 68

Official Basketball Box Score - Final Virginia at Michigan 11/29/22 Crisler Center, Ann Arbor

GAME 9 - NO. 5 HOUSTON 69, NO. 2 VIRGINIA 61

	саа					12/17	H /22 Je	lous ohn Pi	ketbal ston aul Jon No. 5 H	at V es Ar	irgi ena,	nia Charle	ottesvil				Offici	als: Ro	n Groover, Pat I	Game Du Attenda	me: 2:00 Pf ration: 1:5 ince: 14,62 ent Hampto
Hous	ton - 69		Re	cord: 11 FG	1-1 3P	FT	Po	hou	nds	Fo	ulo					Pla	cks		Shooti	ng By Pe	viod
NO	. Name		Min	M-A	M-A	M-A			TOT		FD	ΤР	AS	то	ST	BS	BA	+/-	1 st FG%	13-27	48.1%
13	J'Wan Roberts	F	21:51	5-7	0-0	0-0	1	5	6	3	0	10	1	1	0	0	0	-6	3PT%	3-11	27.3%
25	Jarace Walker	F	38:13	6-11	2-3	3-3	2	5	7	3	2	17	4	1	1	1	1	10	FT%	1-1	100%
0	Marcus Sasser	G	38:53	4-14	3-10	2-3	0	0	0	1	4	13	3	0	3	0	1	5	2nd FG%	12-24	50.0%
1	Jamal Shead	G	34:47	5-9	1-4	0-0	0	3	3	3	2	11	4	2	0	0	0	6	3PT%	5-10	50.0%
12	Tramon Mark	G	36:54	3-6	2-2	5-6	1	5	6	0	4	13	3	1	0	0	1	7	FT%	10-12	83.3%
5	Ja'Vier Francis		03:38	1-1	0-0	1-1	0	0	0	1	1	3	0	0	0	0	0	1	GM FG%	25-51	49.0%
21	Emanuel Sharp		09:26	0-2	0-2	0-0	0	1	1	1	0	0	0	1	0	0	0	6	3PT%	8-21	38.1%
32	Reggie Chaney		16:18	1-1	0-0	0-0	3	2	5	5	0	2	2	1	0	2	0	11	FT%	11-13	84.6%
Tea	m						0	2	2			0		1					Dead	Ball Rebo	unds: 1, 0
T																					
Tota	als			25-51	8-21	11-13	7	23	30	17	13	69	17	8	4	3	3	8			
	nia - 61		Re	25-51 cord: 8-		11-13 FT		23 bou		17 Fo			Te	chn	ical	-	s::N	ONE	Shooti	ng By Pe	eriod
Virgi			Re Min	cord: 8-	1		Re		nds		uls	69 TP		chn	· ·	Foul	s::N		Shooti 1 st FG%	ng By Pe 9-22	eriod 40.9%
Virgi	nia - 61	r F		cord: 8- FG	1 3P	FT	Re	bou	nds	Fo	uls		Te	chn	ical	Foul	s::N	ONE			
Virgi	nia - 61 . Name	r F F	Min	FG M-A	1 3P M-A	FT M-A	Re	bou	nds TOT	Fo	uls FD	TP	Te	TO	ical ST	Foul Blo BS	S::N cks BA	ONE +/-	1 st FG%	9-22	40.9%
Virgi NO	nia - 61 . Name Jayden Gardne		Min 33:17	FG M-A 4-8	1 3P M-A 0-0	FT M-A 5-6	Re or 2	bou DR 4	nds TOT 6	For PF	uls FD 3	TP 13	Te AS 0	TO 0	ical ST 0	Foul Blo BS	cks BA 0	+/- -11	1 st FG% 3PT%	9-22 4-13	40.9% 30.8%
Virgi NO 1 21	nia - 61 . Name Jayden Gardne Kadin Shedrick	F	Min 33:17 28:49	FG M-A 4-8 7-8	1 3P M-A 0-0 0-0	FT M-A 5-6 2-2	Re OR 2	bou DR 4	nds TOT 6 3	For PF 0 3	uls FD 3 2	TP 13 16	AS 0 1	TO 1	ical ST 0 0	Blo BS 1	cks BA 0 0	+/- -11 4	1 st FG% 3PT% FT%	9-22 4-13 4-4	40.9% 30.8% 100%
Virgi NO 1 21 0	nia - 61 . Name Jayden Gardne Kadin Shedrick Kihei Clark	F G n G	Min 33:17 28:49 35:18	cord: 8- FG M-A 4-8 7-8 2-8	1 3P M-A 0-0 0-0 1-5	FT M-A 5-6 2-2 4-4	Re 0R 2 2 0	bou DR 4 1 2	nds TOT 6 3 2	Fo PF 0 3 4	uls FD 3 2 2	TP 13 16 9	AS 0 1 8	TO 0 1 2	ST 0 1	Blo BS 1 1 0	cks BA 0 1	+/- -11 4 -2	1 st FG% 3PT% FT% 2 nd FG%	9-22 4-13 4-4 11-26	40.9% 30.8% 100% 42.3%
Virgi NO 1 21 0 2	nia - 61 . Name Jayden Gardne Kadin Shedrick Kihei Clark Reece Beekma	F G n G	Min 33:17 28:49 35:18 33:33	Cord: 8- FG M-A 4-8 7-8 2-8 1-5	3P M-A 0-0 0-0 1-5 1-3	FT M-A 5-6 2-2 4-4 1-2	Re or 2 0 1	bou DR 4 1 2 2	nds TOT 6 3 2 3	Fo PF 0 3 4 4	uls FD 3 2 2 3	TP 13 16 9 4	AS 0 1 8 5	TO 0 1 2 3	ical ST 0 1	Foul BIO BS 1 1 0 1	cks BA 0 1 1	+/- -11 4 -2 -4	1 st FG% 3PT% FT% 2 nd FG% 3PT%	9-22 4-13 4-4 11-26 2-9	40.9% 30.8% 100% 42.3% 22.2%
Virgi NO 1 21 0 2 4	nia - 61 Jayden Gardne Kadin Shedrick Kihei Clark Reece Beekma Armaan Franklii	F G n G n G s	Min 33:17 28:49 35:18 33:33 24:10	Cord: 8- FG M-A 4-8 7-8 2-8 1-5 3-6	1 3P M-A 0-0 0-0 1-5 1-3 2-3	FT M-A 5-6 2-2 4-4 1-2 2-2	Re or 2 2 0 1 0	bou DR 4 1 2 6	nds TOT 6 3 2 3 6	Fo PF 0 3 4 4 1	IIS FD 3 2 2 3 5	TP 13 16 9 4 10	AS 0 1 8 5 0	TO 0 1 2 3 1	ST 0 1 1 0	Blo BS 1 1 0 1 0	cks BA 0 1 1 0	+/- -11 4 -2 -4 -9	1 st FG% 3PT% FT% 2 nd FG% 3PT% FT%	9-22 4-13 4-4 11-26 2-9 11-13	40.9% 30.8% 100% 42.3% 22.2% 84.6%
Virgi NO 1 21 0 2 4 5	nia - 61 Jayden Gardne Kadin Shedrick Kihei Clark Reece Beekma Armaan Frankli Ben Vander Pla	F G n G n G s	Min 33:17 28:49 35:18 33:33 24:10 16:59	Cord: 8- FG M-A 4-8 7-8 2-8 1-5 3-6 0-7	1 3P M-A 0-0 0-0 1-5 1-3 2-3 0-6	FT M-A 5-6 2-2 4-4 1-2 2-2 0-0	Re or 2 2 0 1 0 0	bou DR 4 1 2 6 0	nds ToT 6 3 2 3 6 0	Fo PF 0 3 4 4 1 0	FD 3 2 3 5 1	TP 13 16 9 4 10 0	AS 0 1 8 5 0 1	TO 0 1 2 3 1 1	ical ST 0 1 1 0 0	Blo BS 1 1 0 1 0 0 0	cks BA 0 1 1 0 1 1	+/- -11 4 -2 -4 -9 -9	1 st FG% 3PT% FT% 2 nd FG% 3PT% FT% GM FG%	9-22 4-13 4-4 11-26 2-9 11-13 20-48	40.9% 30.8% 100% 42.3% 22.2% 84.6% 41.7%
Virgi NO 1 21 0 2 4 5 11	nia - 61 Jayden Gardne Kadin Shedrick Kihei Clark Reece Beekma Armaan Franklii Ben Vander Pla Isaac McKneely Ryan Dunn	F G n G n G s	Min 33:17 28:49 35:18 33:33 24:10 16:59 24:46	Cord: 8- FG M-A 4-8 7-8 2-8 1-5 3-6 0-7 3-6	1 3P M-A 0-0 0-0 1-5 1-3 2-3 0-6 2-5	FT M-A 5-6 2-2 4-4 1-2 2-2 0-0 1-1	Re OR 2 2 0 1 0 0 0 0	bou DR 4 1 2 6 0 2	nds TOT 6 3 2 3 6 0 2	Fo PF 0 3 4 4 1 0 1	uls FD 3 2 2 3 5 1 1	TP 13 16 9 4 10 0 9	AS 0 1 8 5 0 1 0	TO 0 1 2 3 1 1 0	ical ST 0 0 1 1 0 0 0 0	Blo BS 1 1 0 1 0 0 0 0	cks BA 0 1 1 0 1 0 1 0	+/- -11 4 -2 -4 -9 -9 -9 -2	1 st FG% 3PT% FT% 2 nd FG% 3PT% FT% GM FG% 3PT% FT%	9-22 4-13 4-4 11-26 2-9 11-13 20-48 6-22 15-17	40.9% 30.8% 100% 42.3% 22.2% 84.6% 41.7% 27.3%
Virgi NO 1 21 0 2 4 5 11 13	nia - 61 Jayden Gardne Kadin Shedrick Kihei Clark Reece Beekma Armaan Frankli Ben Vander Pla Isaac McKneely Ryan Dunn m	F G n G n G s	Min 33:17 28:49 35:18 33:33 24:10 16:59 24:46	Cord: 8- FG M-A 4-8 7-8 2-8 1-5 3-6 0-7 3-6	1 3P M-A 0-0 1-5 1-3 2-3 0-6 2-5 0-0	FT M-A 5-6 2-2 4-4 1-2 2-2 0-0 1-1	Re or 2 2 0 1 0 0 0 0 0 0	bou DR 4 1 2 6 0 2 1	nds ToT 6 3 2 3 6 0 2 1	Fo PF 0 3 4 4 1 0 1 0	uls FD 3 2 2 3 5 1 1	TP 13 16 9 4 10 0 9 0	AS 0 1 8 5 0 1 0	TO 0 1 2 3 1 1 0 0	ical ST 0 0 1 1 0 0 0 0	Blo BS 1 1 0 1 0 0 0 0	cks BA 0 1 1 0 1 0 1 0	+/- -11 4 -2 -4 -9 -9 -9 -2	1 st FG% 3PT% FT% 2 nd FG% 3PT% FT% GM FG% 3PT% FT%	9-22 4-13 4-4 11-26 2-9 11-13 20-48 6-22 15-17	40.9% 30.8% 100% 42.3% 22.2% 84.6% 41.7% 27.3% 88.2%
Virgi 1 21 0 2 4 5 11 13 Tea	nia - 61 Jayden Gardne Kadin Shedrick Kihei Clark Reece Beekma Armaan Frankli Ben Vander Pla Isaac McKneely Ryan Dunn m	F G n G n G s	Min 33:17 28:49 35:18 33:33 24:10 16:59 24:46	Cord: 8- FG M-A 4-8 7-8 2-8 1-5 3-6 0-7 3-6 0-0	1 3P M-A 0-0 1-5 1-3 2-3 0-6 2-5 0-0	FT M-A 5-6 2-2 4-4 1-2 2-2 0-0 1-1 0-0	Re 0R 2 2 0 1 0 0 0 0 1	bou DR 4 1 2 2 6 0 2 1 2	nds TOT 6 3 2 3 6 0 2 1 3	Fo PF 0 3 4 4 1 0 1 0	uls FD 3 2 2 3 5 1 1 0	TP 13 16 9 4 10 0 9 0 0	Te AS 0 1 8 5 0 1 0 0 1 0 0 15	TO 0 1 2 3 1 1 0 0 2 10	ical ST 0 0 1 1 0 0 0 0 0 2	Blo BS 1 1 0 1 0 0 0 0 3	cks BA 0 0 1 1 0 1 0 0	+/- -11 4 -2 -4 -9 -9 -9 -2 -7 -8	1 st FG% 3PT% FT% 2 nd FG% 3PT% FT% GM FG% 3PT% FT%	9-22 4-13 4-4 11-26 2-9 11-13 20-48 6-22 15-17	40.9% 30.8% 100% 42.3% 22.2% 84.6% 41.7% 27.3% 88.2%
/irgi 1 21 2 2 4 5 11 13 Tea	nia - 61 Jayden Gardne Kadin Shedrick Kihei Clark Reece Beekma Armaan Frankli Ben Vander Pla Isaac McKneely Ryan Dunn m	F G n G n G s	Min 33:17 28:49 35:18 33:33 24:10 16:59 24:46	Cord: 8- FG M-A 4-8 7-8 2-8 1-5 3-6 0-7 3-6 0-7 3-6 0-0 20-48	1 3P M-A 0-0 0-0 1-5 1-3 2-3 0-6 2-5 0-0 6-22	FT M-A 5-6 2-2 4-4 1-2 2-2 0-0 1-1 0-0	Re OR 2 2 0 1 0 0 0 1 6	bou DR 4 1 2 2 6 0 2 1 2 20	nds TOT 6 3 2 3 6 0 2 1 3	Fo PF 0 3 4 4 1 0 1 0 1 3 1 3	uls FD 3 2 2 3 5 1 1 0 17	TP 13 16 9 4 10 0 9 0 0 0 61	Te AS 0 1 8 5 0 1 0 0 1 0 0 15	TO 0 1 2 3 1 1 0 0 2 10 echn	ical ST 0 0 1 1 0 0 0 0 0 0 2 ical	Bio BS 1 1 0 1 0 0 0 0 0 5 Foul	cks BA 0 0 1 1 0 1 0 0 3 s ::N	+/- -11 4 -2 -4 -9 -9 -9 -2 -7 -8	1 st FG% 3PT% FT% 2 nd FG% 3PT% FT% GM FG% 3PT% FT%	9-22 4-13 4-4 11-26 2-9 11-13 20-48 6-22 15-17	40.9% 30.8% 100% 42.3% 22.2% 84.6% 41.7% 27.3% 88.2%

Biggest lead	us cond s s om			HOU	UVA	Period	by Pe	eriod S	coring
	11 (2 nd 14:37)	9 (15, 16:27)	Turnovers	9	12		1st	2nd	TOT
Best Scoring Run	9(1 st 8:25)	9(1 st 16:27)	Paint	26	26				
Lead Changes	3		Second Chance	6	9	HOU	30	39	69
Times Tied	1		Fast Breaks	5	2	UVA	26	35	61
Time with Lead	27:24	11:25	Bench	5	9	UVA	20	35	01

	ZAA		_				Vi 12/20/	rgir 22 W	sketbal nia at atsco C -23 Me	t Mi a Sente	ami r, Cor	(FL) al Gal)		c	Officia	ls: Te	d Valent	ine, Bill Cov		Game Du Attend	me: 8:30 PM aration: 2:11 lance: 7,257 y Henderson
Virgii	nia - 64		He	cord: 8- FG	2 (1-1) 3P	FT	Be	bou	inds	Fo	uls					Blo	cks		Sho	otir	ng By Pe	eriod
NO.	Name		Min	M-A	M-A	M-A	-		тот		FD	TP	AS	то	ST	BS	BA	+/-	1 st FG		10-29	34.5%
1	Jayden Gardner	F	20:26	4-6	0-0	0-2	0	2	2	2	2	8	0	0	2	0	0	-19	3PT	%	2-9	22.2%
21	Kadin Shedrick	F	10:43	1-2	0-0	0-0	0	1	1	2	0	2	0	1	0	1	0	-1	FT9	6	4-4	100%
0	Kihei Clark	G	30:00	2-10	1-3	8-9	2	2	4	2	5	13	3	0	3	0	1	-6	2 nd FG	6	12-31	38.7%
2	Reece Beekman	G	34:31	5-9	0-1	0-1	2	7	9	3	2	10	9	4	0	0	2	4	3PT	%	4-14	28.6%
4	Armaan Franklin	G	13:04	0-7	0-3	0-0	0	2	2	0	0	0	0	0	0	1	2	-24	FT9	6	10-15	66.7%
5	Ben Vander Plas		27:18	7-13	4-9	2-3	2	2	4	3	4	20	2	1	0	0	1	11	GM FG	6	22-60	36.7%
11	Isaac McKneely		30:43	1-9	1-7	2-2	0	5	5	1	1	5	3	2	1	0	1	21	3PT	%	6-23	26.1%
10	Taine Murray		08:54	1-1	0-0	0-0	0	1	1	1	1	2	0	1	0	0	0	-3	FT9	6	14-19	73.7%
22	Francisco Caffaro		07:53	1-1	0-0	2-2	1	1	2	2	1	4	0	1	0	0	0	-6	De	ad I	Ball Rebo	ounds: 3, 0
13	Ryan Dunn		16:28	0-2	0-0	0-0	1	1	2	1	1	0	0	0	0	1	0	13				
Ŧ										T	-					-						

3 2

22-60 6-23 14-19 11 26

5 37 1

0

0 17 10 6 3 7 -2

Technical Fouls::NONE

																		0.12				
Miam	i (FL) - 66		Re	cord: 12	2-1 (3-0)													_			
				FG	3P	FT	Re	ebou	Inds	Fo	uls	тп	46	то	ст	Blo	cks			Shooti	ng By Pe	eric
NO.	Name		Min	M-A	M-A	M-A	OR	DR	тот	PF	FD	IP	AS	10	51	BS	BA	+/-	1 st	FG%	13-29	
15	Norchad Omie	er I	F 26:30	3-8	0-1	4-4	5	3	8	5	3	10	0	4	2	4	0	8		3PT%	5-12	
2	Isaiah Wong	C	G 36:57	7-13	2-3	8-9	1	5	6	3	6	24	5	3	0	0	2	5		FT%	5-5	
11	Jordan Miller	C	G 30:24	3-9	1-4	4-4	1	4	5	2	2	11	2	2	0	1	1	4	2 nd	FG%	8-24	
24	Nijel Pack	(G 36:10	4-10	1-4	1-2	0	3	3	0	1	10	1	2	0	0	0	-4		3PT%	2-10	
55	Wooga Poplar		G 18:02	1-5	1-4	0-0	0	6	6	2	1	3	0	0	3	0	0	-2		FT%	12-17	
4	Bensley Jose	ph	27:42	3-3	2-2	0-1	0	3	3	2	3	8	1	0	0	1	0	-7	GN	IFG%	21-53	
1	Anthony Walk	er	06:18	0-2	0-1	0-0	0	0	0	0	0	0	0	0	0	0	0	-2		3PT%	7-22	
5	Harlond Bever	rly	03:52	0-2	0-2	0-0	0	0	0	0	0	0	1	0	0	0	0	8		FT%	17-22	
0	AJ Casey		13:18	0-1	0-1	0-2	0	2	2	2	1	0	1	0	0	1	0	0		Dead	Ball Rebo	oun
12	Favour Aire		00:47	0-0	0-0	0-0	0	0	0	1	0	0	0	0	0	0	0	0				
Tear	n						2	2	4			0		0								
Tota	ls			21-53	7-22	17-22	9	28	37	17	17	66	11	11	5	7	3	2				
													Te	echn	ical	Foul	s::N	ONE				
		UVA	ML	A	Dela		_										_					
Bigg	est lead	2 (1 st 19:37)	15 (2 nd	17.52)	-	ts from	1	U		AIA	P	erio		Peri								
	Cooring Dum	1 1	- (- /	lurn	overs		1	1	3			15	st 2	nd	TC	T					

	UVA	MIA							
	UVA	INIA	Points from	UVA	MIA	Period	by D	ariad C	ooring
Biggest lead	2 (1 st 19:37)	15 (2 nd 17:52)	Turnovers	11	3	Fellou	1st	2nd	TOT
Best Scoring Run	10(2 nd 8:54)	12(1 st 15:31)	Paint	28	18				
Lead Changes		1	Second Chance	11	12	UVA	26	38	64
Times Tied		1	Fast Breaks	0	9	MIA	36	30	66
Time with Lead	00:34	38:48	Bench	31	8	MIA	30	30	00

GAME 11 - NO. 13 VIRGINIA 66, UALBANY 46 Game Time: 6:00 PM Game Duration: 1:53 Attendance: 14,269 Official Basketball Box Score - Fina UAlbany at Virginia NC44 12/28/22 John Paul Jones Arena, Charlottesville No. 13 Virginia vs UAlbany Men's Basketball Offic UAlbany - 4 FG M-A 3P M-A FT Rebounds Fouls M-A OR DR TOT PF FD Blocks g By ΤР AS TO ST NO. Name 9-23 3-12 3-4 No. Name 1 Gerald Drungoole Jr. 3 Trey Hutcheson 15 Jonathan Beagle 13 Sarju Patel 44 Marcus Jackson 4 Malik Edmead 11 Tarini Ketner 2 Da'Kquan Davis 10 Aaron Reddish 13 Japannah Kellogg Team Team Min Image <th BS BA FG% 39.1% 25.0% 3PT% FT% 25.0% 75% 24.1% 20.0% 71.4% 30.8% 22.2% 72.7% + 1% 1d FG% 3PT% FT% A FG% 3PT% FT% 3-4 7-29 3-15 5-7 16-52 6-27 8-11 : 3, 0 Totals Technica ouls::NONE Virginia - 66 FG M-A 3P M-A Rebounds Fouls TP AS TO ST Blocks OR DR TO PF FD PF AS TO ST BS BA Shooting By Pe Shooting By Pk Ist FG% 13-29 3PT% 1-7 FT% 6-9 aprd FG% 12-23 3PT% 4-11 FT% 5-11 SM FG% 25-52 3PT% 5-18 FT% 11-20 Dagge Bull Babb 20-52 NO. Name Min M-A 44.8% 14.3% 66.7% 52.2% 36.4% 45.5% 48.1% 27.8% 55.0% NO. Name 1 Jayden Gardner 5 Ben Vander Plas 0 Kihei Clark 4 Armaan Franklin 11 Isaac McKneely 21 Kadin Shedrick 10 Taine Murray 13 Ryan Dunn 22 Francisco Caffaro 12 Chase Coleman Team Team M-A OR DR TOT 2:3 3 4 7 0:2 1 1 2 1:2 0 4 4 3:3 1 1 2 1:1 0 3 3 2:2 1 5 6 2:2 0 3 3 0:0 0 3 3 0:0 0 2 2 0:0 0 2 2 0:0 0 2 2 0:0 0 2 2 A IO II BS BA 0 0 0 2 1 1 0 0 1 0 10 2 2 0 1 0 1 0 2 0 1 1 0 0 2 0 1 2 1 1 0 1 0 2 1 1 0 1 0 0 0 0 0 0 0 0 1 1 0 0 0 0 0 0 0 0 0 1 0 0 0 0 0 1 0 0 0 0 0 1 0 0 0 0 0 Min F 27:15 F 15:06 G 26:41 G 31:08 G 27:56 22:00 13:15 18:02 13:27 05:10 7-11 1-4 3-4 7-13 2-7 3-6 0-2 1-2 1-1 0-0 1-4 1-1 3-6 0-3 0-0 0-2 0-1 0-0 0-1 0 2 3 1 1 2 0 3 2 1 1 3 0 1 1 0 1 3 0 0 19 5 25 36 9 18 -6 -5 5 16 3 20 5 8 2 2 2 2 0 Dead Ball Re 0-2 05:10 -6 2 4 6 0 1 25-52 5-18 11-20 8 30 38 9 16 66 15 8 4 7 3 20 Total Technical Fouls::NONE

	ALB	UVA							
		-	Points from	ALB	UVA	Period	by P	eriod S	coring
Biggest lead	4 (1 st 7:55)	28 (2 nd 4:30)	Turnovers	2	9		1st	2nd	TOT
Best Scoring Run	8(1 st 7:55)	18(2nd 17:17)	Paint	18	34				
Lead Changes		7	Second Chance	2	9	ALB	24	22	46
Times Tied		3	Fast Breaks	2	14	UVA	33	33	66
Time with Lead	03:32	32:32	Bench	20	14	UVA	33	33	00

Теа

GAME 12 - NO. 13 VIRGINIA 74, GEORGIA TECH 56

~	0							/22 Mc 2022-2								Offic	cials: E	Bert Sm	ith, T	ommy Morr	rissey, Co	urtney Sr
/irgi	nia - 74		Re	cord: 10															_			
				FG	3P	FT		ebou		Fou		ΓP	AS	то	ST		ocks	+/-			ng By Pe	
	Name		Min	M-A	M-A	M-A	-	DR		PF					- -	BS	BA		1 ^s	FG%	13-25	52.09
1	Jayden Gardner	F	22:01	7-12	0-0	0-0	0	2	2	2		14	1	1	1	0	0	13		3PT%	8-15	53.3
21	Kadin Shedrick	F	16:53	3-4	0-0	5-5	2	2	4	4		11	1	1	1	2	0	12		FT%	2-4	50
0	Kihei Clark	G	30:34	6-9	2-3	1-3	1	1	2	1		15	8	3	3	0	1	19	2 ⁿ	d FG%	14-32	43.89
2	Reece Beekman	G	26:45	3-6	2-3	0-0	1	3	4	1		8	4	2	2	0	0	23		3PT%	2-7	28.6
4	Armaan Franklin	G	31:28	3-12	3-9	2-2	2	1	3	1		11	4	0	5	0	0	19		FT%	8-12	66.79
11	Isaac McKneely		24:28	3-5	3-5	0-0	1	3	4	2		9	2	3	0	0	0	2	GI	IFG%	27-57	47.4
5	Ben Vander Plas		21:04	1-3	0-1	1-2	1	5	6	0		3	0	0	2	0	0	11		3PT%	10-22	45.5
22	Francisco Caffaro		05:46	0-1	0-0	0-0	0	0	0	1	0	0	0	0	0	0	0	8		FT%	10-16	62.5
13	Ryan Dunn		11:44	1-1	0-0	0-0	1	2	3	0		2	1	1	0	1	0	-3	_	Dead B	Ball Rebo	unds: 2
10	Taine Murray		04:09	0-1	0-1	0-0	0	0	0	0	0	0	0	0	0	0	0	-4				
12	Chase Coleman		02:34	0-0	0-0	1-2	0	0	0	1	1	1	0	0	0	0	0	-4				
24	Tristan How		02:34	0-3	0-0	0-2	2	1	3	1	1	0	0	0	0	0	0	-6				
Tear							0	0	0			0		0								
Fota	lls			27-57	10-22	10-1	6 11	20	31	14	_	74	21 Te	11 chni	14 cal	3 Foul	1 s::N(18 DNE				
	lls gia Tech - 56		Re	cord: 7-	6 (0-3)						16	74		_	cal	Foul	-		_	Shootir	a Py Pa	ariad
ieor	gia Tech - 56		Re			10-1 FT M-A	Reb	20 ooun	ds I	14 Foul	16		Te	_		Foul	-		15	Shootir FG%	ng By Pe 9-20	
Geor	gia Tech - 56 Name	F	Min	cord: 7- FG M-A	6 (0-3) 3P M-A	FT M-A	Reb	OUN DR T	dis I ot I	Foul	16		Te	то	ical ST	Foul Bloc BS	CKS BA	+/-	15	FG%	9-20	45.0
Geory NO.	gia Tech - 56 Name Jalon Moore	F	Min 21:49	Cord: 7- FG M-A 0-2	6 (0-3) 3P M-A 0-0	FT M-A 2-2	Reb or I	DR T	dis I ot I 1	Foul PFF	16 5 71 2		Te AS	TO :	st 1	Bloc BS 0	Cks BA 0	+/- -23	1 ^s			45.0 42.9
NO. 14 24	gia Tech - 56 Name Jalon Moore Rodney Howard	С	Min 21:49 27:54	Cord: 7- FG M-A 0-2 4-6	6 (0-3) 3P M-A 0-0 0-0	FT M-A 2-2 0-0	Reb or I 0 1	ound DR T 1 4	ds I ot I 1 5	Foul PFF 0 1 1 (16 5 71 2 1 8		Te AS	TO :	ST 1	Bloo BS 0 0	Cks BA 0 0	+/- -23 -18	Ĺ	FG% 3PT% FT%	9-20 3-7 4-5	45.04 42.94 804
NO. 14 24 0	gia Tech - 56 Name Jalon Moore Rodney Howard Lance Terry	C	Min 21:49 27:54 27:38	Cord: 7- FG M-A 0-2 4-6 2-5	6 (0-3) 3P M-A 0-0 0-0 1-2	FT M-A 2-2 0-0 2-2	Reb or I 0 1	ouni or T 1 4 1	ds I ot I 1 5 2	Foul: PF FI 0 1 1 (3 2	16 5 7 10 8 10 8 10 7		Te AS 0 1 1	TO 1 4 2	ST 1 0	Foul Bloc BS 0 0 0	BA 0 0	+/- -23 -18	Ĺ	FG% 3PT% FT% FG%	9-20 3-7 4-5 11-25	45.0 42.9 80 44.0
NO. 14 24 0 1	gia Tech - 56 Name Jalon Moore Rodney Howard Lance Terry Kyle Sturdivant	C G G	Min 21:49 27:54 27:38 29:40	Cord: 7- FG M-A 0-2 4-6 2-5 1-4	6 (0-3) 3P M-A 0-0 0-0 1-2 0-2	FT M-A 2-2 0-0 2-2 0-0	Reb 0R 1 0 1 1 0	000000 000 T 1 4 1 2	dis I ot I 1 5 2 2	Foul: PF FI 0 1 1 (3 2 2 1	16 5 2 1 8 7 2 7 2		Te AS 0 1 1 8	TO 1 4 2 5	ST 1 1 0 1	Bloc BS 0 0 0 0	Cks BA 0 0 0 0	+/- -23 -18 -11 0	Ĺ	FG% 3PT% FT% FG% 3PT%	9-20 3-7 4-5 11-25 4-9	45.0 42.9 80 44.0 44.4
NO. 14 24 0 1 3	gia Tech - 56 Name Jalon Moore Rodney Howard Lance Terry Kyle Sturdivant Dallan "Deebo" Co	C G G	Min 21:49 27:54 27:38 29:40 33:54	Cord: 7- FG M-A 0-2 4-6 2-5 1-4 2-6	6 (0-3) 3P M-A 0-0 0-0 1-2 0-2 1-3	FT M-A 2-2 0-0 2-2 0-0 1-2	Reb 0R 1 1 0 0	000000 000 T 1 4 1 2 4	ds ot 1 5 2 2 4	Foul: 0 1 1 (3 2 2 1 3 2	16 5 7 2 8 7 2 7 2 8 7 2 8 7 2 8		Te AS 0 1 1 8 1	TO 3 1 4 2 5 4	ical ST 1 1 0 1 0	Foul Bloc BS 0 0 0 0 0 0	Cks BA 0 0 0 0 0	+/- -23 -18 -11 0 -18	2 ⁿ	FG% 3PT% FT% FG% 3PT% FT%	9-20 3-7 4-5 11-25 4-9 5-8	45.0 42.9 80 44.0 44.4 62.5
NO. 14 24 0 1 3 4	gia Tech - 56 Name Jalon Moore Rodney Howard Lance Terry Kyle Sturdivant Dallan "Deebo" Co Jalvon Franklin	C G G	Min 21:49 27:54 27:38 29:40 33:54 22:20	Cord: 7- FG M-A 0-2 4-6 2-5 1-4 2-6 5-9	6 (0-3) 3P M-A 0-0 0-0 1-2 0-2 1-3 0-0	FT M-A 2-2 0-0 2-2 0-0 1-2 1-4	Reb 0R 1 0 1 0 0 5	000000 000 T 1 4 1 2 4 4 4 4	ds ot 1 5 2 2 4 9	Foul: 0 1 1 (3 2 2 1 3 2 2 5	16 5 7 2 8 7 2 8 7 2 7 2 1 1		Te 0 1 1 8 1 0	TO : 1 4 2 5 4 1	ST 1 1 0 1 0 1	Bloc BS 0 0 0 0 0 0 0	Cks BA 0 0 0 0 0 0 2	+/- -23 -18 -11 0 -18 3	2 ⁿ	FG% 3PT% FT% GG% 3PT% FT% MFG%	9-20 3-7 4-5 11-25 4-9 5-8 20-45	45.0 42.9 80 44.0 44.4 62.5 44.4
NO. 14 24 0 1 3 4 5	jia Tech - 56 Name Jalon Moore Rodney Howard Lance Terry Kyle Sturdivant Dallan "Deebo" Co Ja'von Franklin Deivon Smith	C G G	Min 21:49 27:54 27:38 29:40 33:54 22:20 08:26	Cord: 7- FG M-A 0-2 4-6 2-5 1-4 2-6 5-9 0-0	6 (0-3) 3P M-A 0-0 0-0 1-2 0-2 1-3 0-0 0-0 0-0 0-0	FT M-A 2-2 0-0 2-2 0-0 1-2 1-4 0-0	Reb 0R 1 0 1 1 0 0 5 0	00000 008 T 1 4 1 2 4 4 4 4 1	dis I ot I 1 5 2 2 4 9 1	Foul: PF FI 0 1 1 () 3 2 2 1 3 2 3 2 3 ()	16 5 7 2 8 7 2 8 7 2 6 11 0 0		Te 1 1 1 0 1 0 0 0	TO 3 1 4 2 5 4 1 3	ST 1 1 0 1 0 1 0	Bloc BS 0 0 0 0 0 0 0 1	Cks BA 0 0 0 0 0 2 0	+/- -23 -18 -11 0 -18 3 -15	2 ⁿ	FG% 3PT% FT% FG% 3PT% FT% MFG% 3PT%	9-20 3-7 4-5 11-25 4-9 5-8 20-45 7-16	45.0' 42.9' 80' 44.0' 44.4' 62.5' 44.4' 43.8'
NO. 14 24 0 1 3 4 5 13	gia Tech - 56 Name Jalon Moore Rodney Howard Lance Terry Kyle Sturdivant Dallan "Deebo" Co Ja'von Franklin Deivon Smith Miles Kelly	C G G	Min 21:49 27:54 27:38 29:40 33:54 22:20	Cord: 7- FG M-A 0-2 4-6 2-5 1-4 2-6 5-9	6 (0-3) 3P M-A 0-0 0-0 1-2 0-2 1-3 0-0	FT M-A 2-2 0-0 2-2 0-0 1-2 1-4	Reb OR 1 0 1 1 0 5 0 0 0	00000000000000000000000000000000000000	ds or 1 5 2 2 4 9 1 1	Foul: 0 1 1 (3 2 2 1 3 2 2 5	16 5 7 2 8 7 2 8 7 2 8 7 2 11 0 11 0 0 11 0 0 11 0 0 11 0 0 11 0 0 0 0 0 0 0 0 0 0 0 0 0		Te 0 1 1 8 1 0	TO : 1 4 2 5 4 1 3 3	ST 1 1 0 1 0 1	Bloc BS 0 0 0 0 0 0 0	Cks BA 0 0 0 0 0 0 2	+/- -23 -18 -11 0 -18 3	2 ⁿ	FG% 3PT% FT% d FG% 3PT% FT% M FG% 3PT% FT%	9-20 3-7 4-5 11-25 4-9 5-8 20-45 7-16 9-13	45.0' 42.9' 80' 44.0' 44.4' 62.5' 44.4' 43.8' 69.2'
NO. 14 24 0 1 3 4 5 13 Tear	pia Tech - 56 Name Jalon Moore Rodney Howard Lance Terry Kyle Sturdivant Dallan "Deebo" Co Ja'von Franklin Deivon Smith Meise Kelly n	C G G	Min 21:49 27:54 27:38 29:40 33:54 22:20 08:26	Cord: 7- FG M-A 0-2 4-6 2-5 1-4 2-6 5-9 0-0 6-13	6 (0-3) 3P M-A 0-0 1-2 0-2 1-3 0-0 0-0 0-0 5-9	FT M-A 2-2 0-0 2-2 0-0 1-2 1-4 0-0 3-3	Reb OR 1 1 1 0 5 0 0 1 1 1 1 1 1 1 1 1 1 1 1 1	00000000000000000000000000000000000000	dis I ot I 1 5 2 2 2 4 9 1 1 5	Foul: 0 1 1 (3 2 2 1 3 2 2 5 3 (2 3	16 5 7 2 6 11 0 2 2 2 2 2 2 11 0 11 0 11 0 0 0 0 0 0 0 0 0 0 0 0 0		Te AS 0 1 1 1 8 1 0 0 0 0 0	TO : 1 4 2 5 4 1 3 3 0	ST 1 1 0 1 0 1 0 2	Bloc BS 0 0 0 0 0 0 0 1	Cks BA 0 0 0 0 0 0 2 0 1	+/- -23 -18 -11 0 -18 3 -15 -8	2 ⁿ	FG% 3PT% FT% d FG% 3PT% FT% M FG% 3PT% FT%	9-20 3-7 4-5 11-25 4-9 5-8 20-45 7-16	45.0° 42.9° 80° 44.0° 44.4° 62.5° 44.4° 43.8° 69.2°
NO. 14 24 0 1 3 4 5 13 Tea	pia Tech - 56 Name Jalon Moore Rodney Howard Lance Terry Kyle Sturdivant Dallan "Deebo" Co Ja'von Franklin Deivon Smith Meise Kelly n	C G G	Min 21:49 27:54 27:38 29:40 33:54 22:20 08:26	Cord: 7- FG M-A 0-2 4-6 2-5 1-4 2-6 5-9 0-0	6 (0-3) 3P M-A 0-0 0-0 1-2 0-2 1-3 0-0 0-0 0-0 0-0	FT M-A 2-2 0-0 2-2 0-0 1-2 1-4 0-0 3-3	Reb OR 1 1 1 0 5 0 0 1 1 1 1 1 1 1 1 1 1 1 1 1	00000000000000000000000000000000000000	dis I ot I 1 5 2 2 4 9 1 1 5	Foul: PF FI 0 1 1 () 3 2 2 1 3 2 3 2 3 ()	16 5 7 2 6 11 0 2 2 2 2 2 2 11 0 11 0 11 0 0 0 0 0 0 0 0 0 0 0 0 0		Te AS 0 1 1 1 8 1 0 0 0 11 1 1 1 1 1 1 1 1 1 1 1 1	TO 3 1 4 2 5 4 1 3 3 0 23	ST 1 1 1 0 1 0 1 0 2 6	Bloc BS 0 0 0 0 0 0 1 0 1 0	Cks BA 0 0 0 0 0 2 0 1 3	+/- -23 -18 -11 0 -18 3 -15 -8 -18	2 ⁿ	FG% 3PT% FT% d FG% 3PT% FT% M FG% 3PT% FT%	9-20 3-7 4-5 11-25 4-9 5-8 20-45 7-16 9-13	45.0' 42.9' 80' 44.0' 44.4' 62.5' 44.4' 43.8' 69.2'
NO. 14 24 0 1 3 4 5 13 Tea	pia Tech - 56 Name Jalon Moore Rodney Howard Lance Terry Kyle Sturdivant Dallan "Deebo" Co Ja'von Franklin Deivon Smith Miles Kelly n Is	C G Ieman G	Min 21:49 27:54 27:38 29:40 33:54 22:20 08:26 28:19	Cord: 7- FG M-A 0-2 4-6 2-5 1-4 2-6 5-9 0-0 6-13 20-45	6 (0-3) 3P M-A 0-0 0-0 1-2 0-2 1-3 0-0 0-0 5-9 7-16	FT M-A 2-2 0-0 2-2 0-0 1-2 1-4 0-0 3-3 9-13	Reb or 1 0 1 1 0 5 0 0 1 8 2	000000 0000000000000000000000000000000	ds 1 or 1 5 2 2 2 4 9 9 1 1 1 5 5 0 1	Foul: PF FI 0 1 1 (3 2 2 5 3 (2 3 16 1	Information Information S TI 2 2 8 7 2 6 11 0 2 6 11 0 12 0 13 20 14 56		Te AS 0 1 1 1 8 1 0 0 0 11 1 1 1 1 1 1 1 1 1 1 1 1	TO 3 1 4 2 5 4 1 3 3 0 23	ST 1 1 1 0 1 0 1 0 2 6	Bloc BS 0 0 0 0 0 0 1 0 1 0	Cks BA 0 0 0 0 0 2 0 1	+/- -23 -18 -11 0 -18 3 -15 -8 -18	2 ⁿ	FG% 3PT% FT% d FG% 3PT% FT% M FG% 3PT% FT%	9-20 3-7 4-5 11-25 4-9 5-8 20-45 7-16 9-13	45.0' 42.9' 80' 44.0' 44.4' 62.5' 44.4' 43.8' 69.2'
NO. 14 24 0 1 3 4 5 13 Teal Tota	jia Tech - 56 Name Jalon Moore Rochey Howard Lance Terry Kyle Sturdivant Dallan "Deebo" Co JaYon Franklin Deivon Smith Miles Kelly n	C G Ieman G	Min 21:49 27:54 27:38 29:40 33:54 22:20 08:26 28:19 GaT	Cord: 7- FG M-A 0-2 4-6 2-5 1-4 2-6 5-9 0-0 6-13 20-45 ech	6 (0-3) 3P M-A 0-0 0-0 1-2 0-2 1-3 0-0 0-0 5-9 7-16 Point	FT M-A 2-2 0-0 2-2 0-0 1-2 1-4 0-0 3-3 9-13 s fror	Reb or 1 0 1 1 0 5 0 0 1 8 2	00000 008 T 1 4 4 1 2 4 4 4 1 1 4 4 4 1 1 4 4 22 22 3	dis 1 or 1 5 2 2 2 4 9 1 1 5 5 5 1 1 5 5 7 80 1 1 80 1 1	Foul: F F 1 (3 2 2 5 3 (2 3 16 1 Tec	Information Information Solution 2 Information 2 Information 2 Information 2 Information 2 Information 2 Information 0 Inform		Te AS 0 1 1 1 8 1 0 0 0 11 1 7 Te	TO : 1 4 2 5 4 1 3 3 0 23 cchni	ST 1 1 1 0 1 0 1 0 2 6 ical	Bloc BS 0 0 0 0 0 0 0 0 1 Foul	Cks BA 0 0 0 0 0 2 0 1 3	+/- -23 -18 -11 0 -18 3 -15 -8 -18 -18	2 ⁿ	FG% 3PT% FT% d FG% 3PT% FT% M FG% 3PT% FT%	9-20 3-7 4-5 11-25 4-9 5-8 20-45 7-16 9-13	45.0° 42.9° 80° 44.0° 44.4° 62.5° 44.4° 43.8° 69.2°
NO. 14 24 0 1 3 4 5 13 Teal Tota Bigg	jia Tech - 56 Name Jalon Moore Rochey Howard Lance Terry Kyle Sturdivant Dallan "Deebo" Co JaYon Franklin Deivon Smith Miles Kelly n	C G G Ileman G UVA 2 nd 14:41)	Min 21:49 27:54 27:38 29:40 33:54 22:20 08:26 28:19 GaT	Cord: 7- FG M-A 0-2 4-6 2-5 1-4 2-6 5-9 0-0 6-13 20-45 20-45	6 (0-3) 3P M-A 0-0 0-0 1-2 0-2 1-3 0-0 0-0 5-9 7-16	FT M-A 2-2 0-0 2-2 0-0 1-2 1-4 0-0 3-3 9-13 9-13	Reb or 1 0 1 1 0 5 0 0 1 8 2	000000 0000000000000000000000000000000	dis 1 or 1 5 2 2 2 4 4 9 1 1 1 5 5 0 1 1 1 5 4 4 9 1 1 1 5 7 8 0 1	Foul: PF FI 0 1 1 (3 2 2 5 3 (2 3 16 1	Information Information Solution 2 Information 2 Information 2 Information 2 Information 2 Information 2 Information 0 Inform		Te AS 0 1 1 1 8 1 0 0 0 11 1 7 Te	TO : 1 4 2 5 4 1 3 3 0 23 cchni	ical ST 1 1 0 1 0 1 0 2 6 ical erio	Foul Bloc BS 0 0 0 0 0 0 0 0 0 0 1 0 0 1 5 0 0 0 0 1 0 0 0 0	Cks BA 0 0 0 0 0 0 2 0 0 1 3 3	+/- -23 -18 -11 0 -18 3 -15 -8 -15 -8 -18 DNE	2 ⁿ	FG% 3PT% FT% d FG% 3PT% FT% M FG% 3PT% FT%	9-20 3-7 4-5 11-25 4-9 5-8 20-45 7-16 9-13	45.0' 42.9' 80' 44.0' 44.4' 62.5' 44.4' 43.8' 69.2'

 14
 15

 15
 31

 GaTech
 25

 31
 56

 1
 Fast Breaks

 39:17
 00:00
 Bench

Times Tied

Time with Lead

2-10 12-17 21-53 7-22 20.0% 70.6% 39.6% 31.8%

17-22 77.3%

prind 44.89 13-29

41.7% 100%

33.3%

GAME 10 - NO. 22 MIAMI 66, NO. 6 VIRGINIA 64

Tean

Totals

GAME 13 - PITTSBURGH 68, NO. 11 VIRGINIA 65

NC	ал					01	V	rgir Peter	sketba nia a rsen E -23 M	t Pit	tsbu Cente	irgh r, Pitte	1	n			01	ficials	: Ted Valentine, I	Game Du Attend	me: 9:00 P uration: 2:0 dance: 6,46
/irgir	nia - 65		Re	cord: 10	-3 (2-2))															
				FG	3P	FT	Ret	our	nds	Fou	ls .	TP	AS	то	ST	Blo	cks	+/-		ng By P	eriod
NO.	Name		Min	M-A	M-A	M-A	OR				FD		~~			BS	BA	T /-	1 st FG%	13-27	48.1%
1	Jayden Gardner	F	23:22	2-7	0-0	0-0	1	2	3	2	1	4	1	0	2	0	0	-4	3PT%	5-14	35.7%
21	Kadin Shedrick	F	26:36	4-5	0-0	2-2	2	2	4	3	3	10	2	3	0	1	1	5	FT%	2-2	100%
0	Kihei Clark	G	34:38	7-12	2-5	1-1	0	4	4	4	1	17	8	5	0	0	0	4	2 nd FG%	13-28	46.4%
2	Reece Beekman	G	35:32	4-9	3-5	1-1	0	6	6	2	2	12	3	1	0	0	1	-6	3PT%	4-7	57.1%
4	Armaan Franklin	G	30:08	6-12	2-3	0-0	1	3	4	1	0	14	3	0	2	0	1	3	FT%	2-2	100%
5	Ben Vander Plas		21:57	1-4	0-3	0-0	1	0	1	2	1	2	0	0	2	0	0	-11	GM FG%	26-55	47.39
11	Isaac McKneely		22:52	2-5	2-5	0-0	0	0	0	2	1	6	0	0	1	0	0	-8	3PT%	9-21	42.99
	Duen Dunn		04.55	0-1	0-0	0-0	1	1	2	2	0	0	0	1	0	0	0	2	FT%	4-4	100.0%
13	nyari Duriri																				
13 Tear	,		01.00				0	4	4			0		1					Dead	Ball Reb	ounds: 0,
	m 0 4 4 0 1 1 Ns 26-55 9-21 4-4 6 22 28 18 9 65 17 11 7 1 3 -3 Technical Fouls: NON															-3	Dead	Ball Reb	ounds: 0,		
Tear Tota	n			cord: 11	-4 (4-0))	6	22	28		- 1	÷		11	'		s::N				
Tear Tota Pittsb	n Is urgh - 68						6	22	· ·		9 ouls	65	Т	11 echn	ical		-	ONE		Ball Reb ng By P	eriod
Tear Tota Pittsb	n Is			cord: 11	-4 (4-0) 3P M-A)	6 :	22 eboi	28	Fo	uls	65 TP		11	ical		s::N				,
Tear Tota Pittsb	n Is urgh - 68	F	Rei	cord: 11 FG	-4 (4-0) 3P) FT	6 :	22 eboi	28 unds	Fo	uls	65	Т	11 echn	ical	Blo	s::N	ONE	Shooti	ng By P	eriod
Tear Tota Pittsb NO. 2	n Is urgh - 68 Name	FC	Re	FG M-A	-4 (4-0) 3P M-A) FT M-A	6 R OF	22 eboi	28 unds	Fo	uls	65 TP	T	11 echn	ical ST	Blo	S::N	ONE	Shooti 1 st FG%	ng By P 8-25	eriod 32.09 27.39
Tear Tota Pittsb NO. 2	n Is urgh - 68 Name Blake Hinson		Re Min 36:57	Cord: 11 FG M-A 6-13	-4 (4-0) 3P M-A 3-7) FT M-A 1-2	6 2 R OF	22 ebou 1 DR 3	28 unds T01 3	FC PF	uls FD 5	65 TP 16	T (11 echn TO 2	ical ST	Blc BS	S::N	ONE +/- 5	Shooti 1 st FG% 3PT%	ng By P 8-25 3-11	eriod 32.0%
Tear Tota Pittsb NO. 2 33	n Is urgh - 68 Name Blake Hinson Federiko Federiko	C	Rev Min 36:57 33:24	FG M-A 6-13 4-6	-4 (4-0) 3P M-A 3-7 0-0	FT M-A 1-2 0-0	6 3 0F	22 eboi DR 3 5	28 unds T01 3 11	FC PF 1 2	uls FD 5 2	65 TP 16 8	T AS 1 2	11 echn 70 2 1	ical ST 0 1	Blc BS 1	IS::N	+/- 5 5	Shootii 1 st FG% 3PT% FT%	ng By P 8-25 3-11 4-5	eriod 32.09 27.39 809 51.79
Tear Tota Pittsb NO. 2 33 0	n Is urgh - 68 Name Blake Hinson Federiko Federiko Nelly Cummings	G	Rev Min 36:57 33:24 33:53	FG M-A 6-13 4-6 2-4	-4 (4-0) 3P M-A 3-7 0-0 0-2	FT M-A 1-2 0-0 2-2	6 8 0F 0 6 0	22 ebou 1 DR 3 5 1	28 unds T01 3 11 1	Fc PF 1 2 1	uls FD 5 2 2	65 16 8 6	To AS 1 2 8	11 echn 2 1 0	iical ST 0 1 2	Blc BS 1 0 0	bcks BA 1 0 0	+/- 5 5 6	Shooti 1 st FG% 3PT% FT% 2 nd FG%	ng By P 8-25 3-11 4-5 15-29	eriod 32.09 27.39 809
NO. 2 33 0 3	n Is urgh - 68 Name Blake Hinson Federiko Federiko Nelly Cummings Greg Elliott	C G G	Rev Min 36:57 33:24 33:53 19:39	FG M-A 6-13 4-6 2-4 1-7	-4 (4-0) 3P M-A 3-7 0-0 0-2 1-7	FT M-A 1-2 0-0 2-2 2-2	6 0F 0 6 0 6 0	22 eboi 1 DR 3 5 1 3	28 unds T01 3 11 1 3	FC PF 1 2 1 2	FD 5 2 2 1	65 16 8 6 5	T AS 1 2 8 2	11 echn 2 1 0 1	iical ST 0 1 2 1	Blc BS 1 0 0 0	IS::N BA 1 0 0 0	+/- 5 5 6 -3	Shooti 1 st FG% 3PT% FT% 2 nd FG% 3PT%	ng By P 8-25 3-11 4-5 15-29 4-11	eriod 32.09 27.39 809 51.79 36.49
Pittsb NO. 2 33 0 3 11	n Is urgh - 68 Name Blake Hinson Federiko Federiko Nelly Cummings Greg Elliott Jamarius Burton	C G G	Ref Min 36:57 33:24 33:53 19:39 38:03	Cord: 11 FG M-A 6-13 4-6 2-4 1-7 5-14	-4 (4-0) 3P M-A 3-7 0-0 0-2 1-7 0-0	FT M-A 1-2 0-0 2-2 2-2 5-5	6 R 0 0 0 0 0 0 0 0 0 0 0	22 eboi 3 5 1 3 4	28 unds T01 3 11 1 3 4	Fo PF 1 2 1 2 2	FD 5 2 1 5	65 16 8 6 5 15	To AS 1 2 8 2 2	11 echn 2 1 0 1 1	0 1 2 0	Blc BS 1 0 0 1	bcks BA 1 0 0 0 0 0	+/- 5 5 6 -3 8	Shooti 1 st FG% 3PT% FT% 2 nd FG% 3PT% FT%	ng By P 8-25 3-11 4-5 15-29 4-11 11-12	eriod 32.09 27.39 809 51.79 36.49 91.79 42.69
Tear Tota Pittsb NO. 2 33 0 3 11 22	n Is wrgh - 68 Name Blake Hinson Federiko Federiko Nelly Cummings Greg Elliott Jamarius Burton Nike Sbande	C G G	Rev 36:57 33:24 33:53 19:39 38:03 26:40	FG M-A 6-13 4-6 2-4 1-7 5-14 5-8	-4 (4-0) 3P M-A 3-7 0-0 0-2 1-7 0-0 3-4	FT M-A 1-2 0-0 2-2 2-2 5-5 3-4	6 0 0 0 0 0 0 0 1	22 ebou 3 5 1 3 4 5	28 11 3 11 3 4 6	Fo PF 1 2 1 2 2 1	FD 5 2 1 5 2	65 16 8 6 5 15 16	AS 1 2 8 2 2 1	11 echn 2 1 0 1 1 2	ical ST 0 1 2 1 0 0	Blc BS 1 0 0 1 1 1	s::N bcks BA 1 0 0 0 0 0 0	+/- 5 5 6 -3 8 7	Shootii 1 st FG% 3PT% FT% 2 nd FG% 3PT% FT% GM FG%	ng By P 8-25 3-11 4-5 15-29 4-11 11-12 23-54	eriod 32.09 27.39 809 51.79 36.49 91.79
Tear Tota Pittsb NO. 2 33 0 3 11 22 31	n Is Warph - 68 Name Blake Hinson Federiko Federiko Nelly Cummings Greg Elliott Jamarius Burton Nike Sbande Jorge Diaz Graham	C G G	Rev 36:57 33:24 33:53 19:39 38:03 26:40 04:10	FG M-A 6-13 4-6 2-4 1-7 5-14 5-8 0-1	-4 (4-0) 3P M-A 3-7 0-0 0-2 1-7 0-0 3-4 0-1	FT M-A 1-2 0-0 2-2 2-2 5-5 3-4 0-0	6 R 0 0 0 0 0 0 1 0	22 eboo DR 3 5 1 3 4 5 1 3 4 5	28 TOT 3 11 1 3 4 6	Fo PF 1 2 1 2 2 1 0	FD 5 2 1 5 2 0	TP 16 8 6 5 15 16 0	AS 1 2 8 2 2 1 0	11 echn 2 1 0 1 1 2 1	ical ST 0 1 2 1 0 0 0	Blc BS 1 0 0 0 1 1 0	CKS BA 1 0 0 0 0 0 0 0	ONE +/- 5 5 6 -3 8 7 -8	Shootii 1 st FG% 3PT% FT% 2 nd FG% 3PT% FT% GM FG% 3PT% FT%	ng By P 8-25 3-11 4-5 15-29 4-11 11-12 23-54 7-22	eriod 32.03 27.33 809 51.79 36.49 91.79 42.69 31.89 88.29
Tear Tota Pittsb NO. 2 33 0 3 11 22 31 5	n Is wrgh - 68 Name Blake Hinson Federiko Federiko Nelly Cummings Greg Elliott Jamarius Burton Nike Sibande Jorge Diaz Graham Nate Santos Guillermo Diaz Graham	C G G	Rev 36:57 33:24 33:53 19:39 38:03 26:40 04:10 01:57	FG M-A 6-13 4-6 2-4 1-7 5-14 5-8 0-1 0-0	-4 (4-0) 3P M-A 3-7 0-0 0-2 1-7 0-0 3-4 0-1 0-0	FT M-A 1-2 0-0 2-2 2-2 5-5 3-4 0-0 0-0	6 6 0 0 0 0 0 0 0 0 0 0 0 0 0	ebou a DR 3 5 1 3 4 5 1 0	28 TOT 3 11 1 3 4 6 1 0	Fo PF 1 2 1 2 1 2 1 0 0	FD 5 2 2 1 5 2 0 0	TP 165 16 5 15 16 0 0	To AS 1 2 8 2 2 1 0 0	11 echn 2 1 0 1 1 2 1 0 1 0	ical ST 0 1 2 1 0 0 0 0	Blc BS 1 0 0 0 1 1 1 0 0	IS::N DCKS BA 1 0 0 0 0 0 0 0 0 0 0 0 0 0	ONE 5 5 6 -3 8 7 -8 -5	Shootii 1 st FG% 3PT% FT% 2 nd FG% 3PT% FT% GM FG% 3PT% FT%	ng By P 8-25 3-11 4-5 15-29 4-11 11-12 23-54 7-22 15-17	eriod 32.09 27.39 809 51.79 36.49 91.79 42.69 31.89 88.29

	UVA	PITT							
			Points from	UVA	PITT	Period	by P	eriod S	Scoring
Biggest lead	13 (1 st 4:39)	6 (2 nd 0:03)	Turnovers	12	21		1st	-	TOT
Best Scoring Run	8(1 st 6:08)	14(2 nd 10:47)	Paint	24	24				
Lead Changes		5	Second Chance	11	11	UVA	33	32	65
Times Tied		6	Fast Breaks	0	7	PITT	23	45	68
Time with Lead	27:57	07:19	Bench	8	18	PIII	23	45	00

C	a.a.						S	iyra John F	sketba CUSE Paul Jor -23 Ma	e at T	Virg	gini , Cha	a	ville			ficial	e- lani	e Luckie, Claren	Game D Attend	ime: 5:00 uration: 2 ance: 14;
Svrad	cuse - 66		R	ecord:	10-6 (3	-2)										Ŭ	monus	a. ourn	o Luono, Garon	00741100	orig, our
				FG	3P	FT	Re	bou	nds	Fou	uls	ΤР	AS	то	ет	Blu	cks	+/-	Shootin	ig By Pe	eriod
NO.	Name		Min	M-A	M-A	M-A	OR	DR	TOT	PF	FD	IP	AS	10	51	BS	BA		1st FG%	10-26	38.5%
0	Chris Bell	F	15:53	3-3	2-2	0-0	0	0	0	5	0	8	0	0	0	0	0	-6	3PT%	2-5	40.0%
2	John Bol Aiak	F	03:35	0-0	0-0	0-0	0	0	0	1	0	0	0	1	0	0	0	-8	FT%	4-4	100%
14	Jesse Edwards	С	26:06	2-5	0-0	0-0	3	7	10	1	2	4	3	4	2	1	0	-13	2 nd FG%	14-28	50.0%
3	Judah Mintz	G	35:22	7-14	1-1	3-4	0	4	4	3	9	18	3	4	1	0	2	-8	3PT%	6-9	66.7%
11	Joseph Girard III	G	27:41	6-17	5-9	2-2	0	3	3	1	1	19	2	1	2	0	2	-8	FT%	6-11	54.5%
1	Malig Brown		36:25	3-6	0-0	4-6	3	5	8	4	3	10	0	3	2	1	2	1	GMFG%	24-54	44.4%
5	Justin Taylor		23:27	3-7	0-2	1-2	1	1	2	1	1	7	2	1	2	1	0	-2	3PT%	8-14	57.1%
10	Symir Torrence		12:28	0-0	0-0	0-0	0	1	1	1	0	0	5	0	0	0	0	8	FT%	10-15	66.7%
24	Quadir Copeland		01:07	0-0	0-0	0-0	0	0	0	0	0	0	0	1	0	0	0	-5	Dead B	all Rebo	unds: 3, I
55	Mounir Hima		13:54	0-2	0-0	0-1	1	5	6	3	1	0	0	1	0	4	0	6			
Tear	n						1	2	3			0		0							
Tota	ls			24-54	8-14	10-15	9	28	37	20	17	66	15	16	9	7	6	-7			
Tota	ls			24-54	8-14	10-15	9	28	37	20	17	66		16 chni			-				
	ıls nia - 73		R	ecord:	11-3 (3	-2)						66				Fou	ls: N				
/irgiı	nia - 73			ecord: FG	11-3 (3 3P	-2) FT	R	ebou	unds	Fo	uls		Те	chni	cal	Fou	Is: N		Shootin		
/irgii	nia - 73 Name		Min	ecord: FG M-A	11-3 (3 3Р м-а	-2) FT M-A	R	ebou R DR	unds TOT	Fo PF	uls FD	ТР	Te AS	chni TO	cal ST	Fou Blo BS	IS: N OCKS BA	ONE	1 st FG%	12-25	48.0%
/irgin NO.	nia - 73 Name Jayden Gardner	F		ecord: FG M-A 4-11	11-3 (3 3P	-2) FT	R	ebou	unds	Fo	uls		Те	chni	cal	Fou	Is: N		1 st FG% 3PT%	12-25 7-13	48.0% 53.8%
/irgin NO. 1 21	nla - 73 Name Jayden Gardner Kadin Shedrick	F	Min 26:54 23:29	ecord: FG M-A	11-3 (3 3Р м-а	-2) FT M-A	R	ebou a DR 2	unds TOT 3 7	Fo PF 2 4	uls FD 4 3	TP 10	Te AS	chni TO 0 1	cal ST 0 3	Fou Blo BS	IS: N OCKS BA	ONE +/- 8 4	1 st FG% 3PT% FT%	12-25 7-13 4-6	48.0% 53.8% 66.7%
/irgin NO. 1 21	nia - 73 Name Jayden Gardner	F	Min 26:54 23:29 32:24	ecord: FG M-A 4-11 4-6 2-5	11-3 (3 ЗР м-а 0-0	-2) FT M-A 2-3	Ri OF	ebou a DR 2	unds TOT 3	Fo PF 2 4 3	uls FD 4	TP 10 11 5	AS 0 11	chni TO 0	cal ST 0	Fou Blo BS 0	Is: N DCks BA 3	ONE +/- 8	1 st FG% 3PT% FT% 2 nd FG%	12-25 7-13 4-6 11-28	48.0% 53.8% 66.7% 39.3%
/irgin NO. 1 21 0 2	hla - 73 Name Jayden Gardner Kadin Shedrick Kihei Clark Reece Beekman	F G G	Min 26:54 23:29 32:24 31:18	ecord: FG M-A 4-11 4-6 2-5 3-5	11-3 (3 3P M-A 0-0 0-0 0-1 2-3	-2) FT M-A 2-3 3-4 1-2 5-6	R 0F 1 3 1 0	ebou 2 4 1	unds TOT 3 7 2 1	Fo PF 2 4 3 3	uls FD 4 3 5 3	TP 10 11 5 13	AS 0 11 7	TO 0 1 3 1	cal ST 0 3 2 2	Foul Blc BS 0 4	BA 3 1 0 0	ONE +/- 8 4 5 11	1 st FG% 3PT% FT% 2 nd FG% 3PT%	12-25 7-13 4-6 11-28 5-13	48.0% 53.8% 66.7% 39.3% 38.5%
/irgin NO. 1 21 0 2 4	hia - 73 Name Jayden Gardner Kadin Shedrick Kihei Clark Reece Beekman Armaan Franklin	F G G	Min 26:54 23:29 32:24 31:18 33:54	ecord: FG M-A 4-11 4-6 2-5 3-5 4-11	11-3 (3 3P M-A 0-0 0-0 0-1 2-3 4-9	-2) FT M-A 2-3 3-4 1-2	R 0F 1 3 1 0 2	2 4 1 4	unds TOT 3 7 2	Fo PF 2 4 3	uls FD 4 3 5	TP 10 11 5 13 16	AS 0 11	chni 0 1 3 1 1	ST 0 3 2 2 2	Foul Blc BS 0 4 0	BA 3 1 0	ONE +/- 8 4 5 11 7	1 st FG% 3PT% FT% 2 nd FG% 3PT% FT%	12-25 7-13 4-6 11-28 5-13 11-16	48.0% 53.8% 66.7% 39.3% 38.5% 68.8%
/irgin NO. 1 21 0 2 4 5	hia - 73 Name Jayden Gardner Kadin Shedrick Kihei Clark Reece Beekman Armaan Franklin Ben Vander Plas	F G G	Min 26:54 23:29 32:24 31:18 33:54 24:45	ecord: FG M-A 4-11 4-6 2-5 3-5	11-3 (3 3P M-A 0-0 0-0 0-1 2-3	-2) FT M-A 2-3 3-4 1-2 5-6	R or 1 3 1 0 2 0	ebou 2 DR 2 4 1 1 4 4 4	unds TOT 3 7 2 1 6 4	Fo PF 2 4 3 1 1	uls FD 4 3 5 3	TP 10 11 5 13 16 6	AS 0 11 7 3 1	TO 0 1 3 1	cal ST 0 3 2 2	Foul Blc BS 0 4 0 0	BA 3 1 0 0	ONE +/- 8 4 5 11 7 -1	1 st FG% 3PT% FT% 2 nd FG% 3PT% FT% GM FG%	12-25 7-13 4-6 11-28 5-13 11-16 23-53	48.0% 53.8% 66.7% 39.3% 38.5% 68.8% 43.4%
/irgin NO. 1 21 0 2 4 5	hia - 73 Name Jayden Gardner Kadin Shedrick Kihei Clark Reece Beekman Armaan Franklin	F G G	Min 26:54 23:29 32:24 31:18 33:54	ecord: FG M-A 4-11 4-6 2-5 3-5 4-11 2-7 4-7	11-3 (3 3P M-A 0-0 0-0 0-1 2-3 4-9 2-6 4-7	-2) FT 2-3 3-4 1-2 5-6 4-7	R 0F 1 3 1 0 2	ebou 2 DR 2 4 1 1 4 4 4	Inds TOT 3 7 2 1 6 4 3	Fo PF 2 4 3 3 1	uls FD 4 3 5 3 5	TP 10 11 5 13 16	AS 0 11 7 3	chni 0 1 3 1 1	ST 0 3 2 2 2	Foul BS 0 4 0 1	BA 3 1 0 2	+/- 8 4 5 11 7 -1 -2	1 st FG% 3PT% FT% 2 nd FG% 3PT% FT% GM FG% 3PT%	12-25 7-13 4-6 11-28 5-13 11-16 23-53 12-26	48.0% 53.8% 66.7% 39.3% 38.5% 68.8% 43.4% 46.2%
/irgin NO. 1 21 0 2 4 5 11	hia - 73 Name Jayden Gardner Kadin Shedrick Kihei Clark Reece Beekman Armaan Franklin Ben Vander Plas	F G G	Min 26:54 23:29 32:24 31:18 33:54 24:45	ecord: FG M-A 4-11 4-6 2-5 3-5 4-11 2-7	11-3 (3 3P M-A 0-0 0-0 0-1 2-3 4-9 2-6	-2) FT 2-3 3-4 1-2 5-6 4-7 0-0	R or 1 3 1 0 2 0	2 2 4 1 1 4 4 3	unds TOT 3 7 2 1 6 4	Fo PF 2 4 3 1 1	uls FD 4 3 5 3 5 0	TP 10 11 5 13 16 6	AS 0 11 7 3 1	TO 0 1 3 1 1 2	cal ST 0 3 2 2 2 1	Foul Bio Bio Bio Bio Bio Bio Bio Bio Bio Bio	BA 3 1 0 2 0	ONE +/- 8 4 5 11 7 -1	1 st FG% 3PT% FT% 2 nd FG% 3PT% FT% 3PT% FT%	12-25 7-13 4-6 11-28 5-13 11-16 23-53 12-26 15-22	48.0% 53.8% 66.7% 39.3% 38.5% 68.8% 43.4% 46.2% 68.2%
Virgin NO. 1 21 0 2 4 5 11	hia - 73 Name Jayden Gardner Kadin Shedrick Kihei Clark Reece Beekman Armaan Franklin Ben Vander Plas Isaac McKneely Francisco Caffaro	F G G	Min 26:54 23:29 32:24 31:18 33:54 24:45 22:24	ecord: FG M-A 4-11 4-6 2-5 3-5 4-11 2-7 4-7 0-1	11-3 (3 3P M-A 0-0 0-0 0-1 2-3 4-9 2-6 4-7 0-0	-2) FT M-A 2-3 3-4 1-2 5-6 4-7 0-0 0-0 0-0 0-0	R 0F 1 3 1 0 2 0 0 0 0 0	2 4 1 1 4 4 3 2 2	Inds TOT 3 7 2 1 6 4 3	Fo PF 2 4 3 3 1 1 2	uls FD 4 3 5 3 5 0 0	TP 10 11 5 13 16 6 12 0 0	AS 0 111 7 3 1 0 0	Chni 0 1 3 1 1 2 1	cal ST 0 3 2 2 2 1 1	Foul Bic BS 0 4 0 1 1 1 0	BA 3 1 0 2 0 0 0	+/- 8 4 5 11 7 -1 -2	1 st FG% 3PT% FT% 2 nd FG% 3PT% FT% 3PT% FT%	12-25 7-13 4-6 11-28 5-13 11-16 23-53 12-26 15-22	48.0% 53.8% 66.7% 39.3% 38.5% 68.8% 43.4% 46.2%
/irgin NO. 1 21 0 2 4 5 11 22	hia - 73 Name Jayden Gardner Kadin Shedrick Kihei Clark Reece Beekman Armaan Franklin Ben Vander Plas Isaac McKneely Francisco Caffaro n	F G G	Min 26:54 23:29 32:24 31:18 33:54 24:45 22:24	ecord: FG M-A 4-11 4-6 2-5 3-5 4-11 2-7 4-7 0-1	11-3 (3 3P M-A 0-0 0-0 0-1 2-3 4-9 2-6 4-7 0-0	-2) FT M-A 2-3 3-4 1-2 5-6 4-7 0-0 0-0	R 0F 1 3 1 0 2 0 0 0 0 0	2 4 1 1 4 4 3 2 2	ands TOT 3 7 2 1 6 4 3 2	Fo PF 2 4 3 1 1 2 1	uls FD 4 3 5 3 5 0 0	TP 10 11 5 13 16 6 12 0	Te AS 0 11 7 3 1 0	TO 0 1 3 1 1 2 1 1	cal ST 0 3 2 2 2 1 1	Foul Bic BS 0 4 0 1 1 1 0	BA 3 1 0 2 0 0 0	+/- 8 4 5 11 7 -1 -2	1 st FG% 3PT% FT% 2 nd FG% 3PT% FT% 3PT% FT%	12-25 7-13 4-6 11-28 5-13 11-16 23-53 12-26 15-22	48.0% 53.8% 66.7% 39.3% 38.5% 68.8% 43.4% 46.2% 68.2%

	UIK	014	Points from	SVR	UVA	Deviced	here D.	ania d C	corina
Biggest lead	a constant and	as is pd is an				Period	Dy P	erioù a	coning
		23 (2 nd 15:24)		17	23		1st	2nd	TOT
Best Scoring Run	13 (2 nd 4:50)	12 (2 nd 16:03)	Paint	20	18				
Lead Changes		0	Second Chance	5	6	SYR	26	40	66
Times Tied		0	Fast Breaks	4	19	UVA	35	38	73
Time with Lead	00:00	39:26	Bench	17	18	UVA	35	38	73

GAME 15 - NO. 13 VIRGINIA 65, NORTH CAROLINA 58 Official Basketball Box Score - Final North Carolina at Virginia Game Time: 9:00 PM Game Duration: 2:01 Attendance: 14,629 NCAA 01/10/23 John Paul Jones Arena, Ch 2022-23 Men's Basketball Becord: 11-6 (3-3) MG FG 3P FT MI MA MA MA F011:9 0.0 0.0 0.0 G 16:06 0.2 0.0 2.2 G 326:3 8.4 5 0.0 G 36:18 4.13 3.9 2.2 G 36:18 4.13 3.0 0.0 214:37 1.3 0.0 0.0 2.2 G 36:18 4.13 3.9 2.2 G 34:53 6.12 35 1.2 14:37 1.3 0.0 0.0 2.2 26:36 5.11 0.2 3.6 214:37 1.0 0.0 0.0 0.0 26:36 6.11 0.2 3.6 1.4 0.0 26:36 6.11 0.2 3.6 0.0 0.0 0.0 0:40.80 0.0 0.0 0.0 0.0 Officiale North Carolina FF Rebounds Fouls 84A 08 08 07 07 97 92 0.0 1 0 1 0 2-2 1 0 1 3 1 0-0 6 6 3 0 2 1 3 1 0-2 1 2 3 3 1 0 0 0 1 3 1 0-0 0 0 0 0 3 3 1 0 0 0 3 0 0 3 0 3 0 3 0 3 0 3 0 3 0 g By AS TO ST Blocks +/-⁴ FG% 3PT% FT% NO. Name 12-30 3-13 2-4 40.0% 23.1% 50% NO. Name 5 Armando Bacot 0 Seth Trimble 1 Leaky Black 2 Caleb Love 4 RJ Davis FT% 2-4 2nd FG% 9-23 3PT% 5-11 FT% 6-8 GM FG% 21-53 3PT% 8-24 FT% 8-12 Dead Roll Roll 50% 39.1% 45.5% 75% 39.6% 33.3% 66.7% 4 RJ Davis 22 Justin McKoy 11 D'Marco Dunn 13 Jalen Washington 14 Puff Johnson 24 Tyler Nickel Team Totals Technica uls::NONE Rebounds Fouls TP 00 01 1 3 2 3 0 1 1 3 2 3 0 2 2 0 2 3 0 2 2 0 2 1 1 0 2 2 2 0 2 1 1 0 2 2 0 2 1 Virginia - 65 FG 3P FG 3P FG 3P 71751 1.2 0.0 6 37.49 3.4 0.1 G 37.49 3.4 0.1 G 36.30 5.12 0.5 26.38 6.10 3.7 21.00 4.5 3.4 0.518 6.00 0.5 3.4 0.5 3.4 ord: 12-3 (4-2 AS TO ST Blocks BS BA FT M-A Shooting By Per iod Shooting By Pe 1st FG% 9-24 3PT% 2-11 FT% 7-11 2nd FG% 15-28 3PT% 4-8 GM FG% 24-52 3PT% 6-19 FT% 11-19 eriod 37.5% 18.2% 63.6% 53.6% 50.0% 46.2% 31.6% 57.9% NO. Name NO. Name 1 Jayden Gardner 21 Kadin Shedrick 0 Kihei Clark 2 Reece Beekman 4 Armaan Franklin 5 Ben Vander Plas 11 Isaac McKneely 22 Francisco Catfaro 13 Ryan Dunn Tearm BS BA 0 0 0 0 1 0 2 0 0 5 1 2 0 3 0 2 3 0 0 0 0 0 0 0 0 1 0 1 2 2 5 2 2 1 1 0 1 0 0 0 0 0 0 0 1-2 0-0 1-3 3-4 4-7 2-3 0-0 0-0 -7 -2 4 9 16 12 9 -1 -5 0-0 ear 1 Totals 24-52 6-19 11-19 6 26 32 12 19 65 11 8 9 8 2 7 ::NONE Technical UNC UVA Points from UNC UVA Period by Period Scoring

Biggest lead	o usto co	to condio on		i onno nom	0.10		Feriou	БУ Ге	silou a	coring
Biggest leau	9 (15 3:55)	10 (2 nd 9:25)		Turnovers	10	19		1st	2nd	TOT
Best Scoring Run	9(1 st 9:37)	11(2 nd 11:07)		Paint	20	32				
Lead Changes		4	t I	Second Chance	4	6	UNC	29	29	58
Times Tied		1	ΤI	Fast Breaks	2	10	UVA	27	38	65
Time with Lead	16:24	21:03	Ι	Bench	20	28	UVA	21	30	65

GAME 16 - NO. 13 VIRGINIA 67. FLORIDA STATE 58

NCAA						Vir	gini Donak	sketba a at l d L. Tur	Flor	rida Cente	Sta r, Tall	te	e							Game Tir Game Du Attend	
/irginia - 67		Re	cord: 13	-3 (5-2)			2022	-23 Me	n's B	askel	ball				Offic	ials: 1	Ted Vale	entine, Tim	Cloup	gherty, Lar	nar Simp
5			FG	3P	FT	Re	bou	nds	Fo	uls					Blo	cks		Sh	ootii	ng By Pe	eriod
NO. Name		Min	M-A	M-A	M-A	OR	DR	тот	PF	FD	TP	AS	то	ST	BS	ва	+/-	1 st FC	3%	13-28	46.4
1 Jayden Gardner	F	18:45	1-4	0-0	1-2	1	2	3	3	1	3	0	1	0	0	1	8	3P	т%	6-13	46.2
5 Ben Vander Plas	F	34:10	6-11	3-6	0-0	0	7	7	2	1	15	3	1	0	0	1	7	FT	%	1-2	50
0 Kihei Clark	G	36:12	4-10	0-2	1-1	0	5	5	1	4	9	6	1	1	0	1	8	2 nd FC	3%	14-32	43.8
2 Reece Beekman	G	36:21	3-10	2-3	0-0	1	2	3	2	1	8	4	1	0	0	1	12	3P	т%	5-9	55.6
4 Armaan Franklin	G	32:56	8-13	4-7	0-0	1	6	7	2	0	20	0	1	1	0	0	8	FT	%	1-1	100
11 Isaac McKneely		19:29	1-5	1-2	0-0	0	0	0	0	0	3	1	0	1	0	1	2	GM FC	\$%	27-60	45.0
21 Kadin Shedrick		05:10	0-0	0-0	0-0	0	1	1	1	1	0	0	0	1	0	0	4	3P	т%	11-22	50.0
13 Ryan Dunn		16:57	4-7	1-2	0-0	3	1	4	2	0	9	0	0	0	3	1	-4	FT	%	2-3	66.7
Team						2	0	2			0		1						Dead	Ball Rebo	unds: 1
Totals			27-60	11-22	2-3	8	24	32	13	8	67	14	6	4	3	6	9				
												Т	echn	ical	Foul	ls::N	ONE				
lorida State - 58		Re	FG	13 (3-4) 3P	FT				5.						DIa	-1		C 1		De De De	
		Min	FG M-A					Inds		uls FD	ΤР	AS	то	ST	Blo	BA	+/-			ng By Pe	
NO. Name	-			M-A	M-A			тот			45		1		BS					10-27	37.0
3 Cameron Corhen	F	32:18	6-8	1-2	2-2	1	3	4	3	2	15	0	1	0	0	0	-3		T%	3-10	30.0
1 Jalen Warley 4 Caleb Mills	G	32:52	2-5	0-0	0-0	2	2	4	1	4	4	4	2	0	0	0	-3	FT		2-4	50'
4 Caleb Mills	G	37:48	4-13	0-3	0-6	12	5		2	4	14	2	2	0	2	0	-3	2 nd FC	i%	11-26	42.3

													T	echn	ical	Fou	Is: N	ONE	
Tota	lls			21-53	5-19	11-14	9	24	33	8	13	58	12	9	1	6	3	-9	
Tear	n						2	1	3			0		0					Dead
24	Naheem McLeod		07:42	1-1	0-0	0-0	1	2	3	0	0	2	0	0	0	0	0	-6	FT%
12	Tom House		02:52	0-1	0-1	0-0	0	0	0	0	0	0	0	0	0	0	0	-3	3PT%
0	Chandler Jackson		08:20	1-2	0-0	2-2	0	0	0	0	1	4	0	0	1	0	0	-12	GM FG%
35	Matthew Cleveland	G	40:00	4-9	1-2	1-4	1	9	10	1	2	10	2	3	0	3	2	-9	FT%
22	Darin Green Jr.	G	38:08	3-14	3-11	0-0	0	2	2	1	0	9	4	2	0	1	1	-9	3PT%
4	Caleb Mills	G	37:48	4-13	0-3	6-6	2	5	7	2	4	14	2	2	0	2	0	-3	2 nd FG%
1	Jalen Warley	G	32:52	2-5	0-0	0-0	2	2	4	1	4	4	4	1	0	0	0	0	FT%

	UVA	FSU	D 1 4 4		5011				
Biggest lead	16 (2 nd 9:38)	4 (4St 47.00)			FSU	Period	by Pe	eriod S	coring
	/	(/	Turnovers	12	2		1st	2nd	TOT
Best Scoring Run	9(1 st 12:51)	8(1 st 6:32)	Paint	26	18				07
Lead Changes	2	2	Second Chance	5	10	UVA	33	34	67
Times Tied	C)	Fast Breaks	2	5	FSU	25	33	58
Time with Lead	37:08	02:00	Bench	12	6	F50	25	33	58

2-9 22.25 9-10 909 21-53 39.69 5-19 26.35 11-14 78.69

GAME 14 - NO. 11 VIRGINIA 73, SYRACUSE 66

GAME 17 - NO. 10 VIRGINIA 78, VIRGINIA TECH 68

N	САА					01/18	Virg	ginia ohn P	ketbal a Tec aul Jor s Virgin	ch a les Ar	t Vi ena,	rgin Chark	ia Ittesvi							Game Du Attenda	ance: 14,
/irai	inia Tech - 68		Re	cord: 11	-7 (1-6)												Offici	als: Be	rt Smith, Brian C	D'Connell, J	John Gaff
				FG	3P	FT	Rel	bour	nds	Fou	ıls					Blog	ks		Shooti	ng By P	eriod
NO	. Name		Min	M-A	M-A	M-A	OR	DR	тот	PF	FD	TP	AS	то	ST	BS	ва	+/-	1 st FG%	12-23	52.2
21	Grant Basile	F	24:44	4-11	2-6	2-2	1	1	2	3	2	12	2	2	1	1	1	2	3PT%	5-9	55.6
25	Justyn Mutts	F	39:05	5-11	0-2	0-0	2	4	6	1	3	10	7	1	0	0	1	-12	FT%	2-2	100
0	Hunter Cattoor	G	34:04	4-8	3-6	0-0	1	5	6	2	1	11	5	1	0	0	2	-7	2nd FG%	15-32	46.9
3	Sean Pedulla	G	40:00	4-9	2-6	0-0	0	1	1	4	3	10	3	2	2	1	0	-10	3PT%	7-18	38.9
13	Darius Maddox	G	25:30	5-9	3-4	0-0	0	4	4	3	0	13	1	0	0	1	0	-9	FT%	0-0	0
2	MJ Collins		19:05	3-5	2-3	0-0	1	3	4	0	0	8	0	0	0	0	1	-6	GM FG%	27-55	49.1
15	Lynn Kidd		14:17	2-2	0-0	0-0	0	4	4	0	0	4	0	1	0	0	0	-9	3PT%	12-27	44.4
34	Mylyjael Poteat		01:54	0-0	0-0	0-0	0	0	0	0	0	0	1	0	0	0	0	-1	FT%	2-2	100.0
11	John Camden		01:21	0-0	0-0	0-0	0	0	0	0	0	0	0	0	0	1	0	2	Dead	Ball Reb	ounds: (
Tea	m						0	0	0			0		1							
Tota	als			27-55	12-27	2-2	5	22	27	13	9	68	19	8	3	4	5	-10			
													Te	echn	ical	Foul	s::N	ONE			
/irgi	nia - 78		Re	cord: 14	-3 (6-2)																
				FG	3P	FT	Re	ebou	inds	Fo	uls	тр			ST	Blo	cks		Shooti	ing By P	eriod
NO	. Name		Min	M-A	M-A	M-A	OR	DR	тот	PF	FD	IP	AS	то	SI	BS	BA	+/-	1 st FG%	17-31	54.8
	Jayden Gardner	F	21:43	5-6	0-0	2-3	1	3	4	3	2	12	1	2	1	0	0	5	3PT%	3-11	27.3
1	Ben Vander Plas																0	1	FT%	3-3	100
1 5		F	29:33	4-11	2-7	0-0	1	6	7	1	2	10	3	1	1	0	U			3-3	
	Kihei Clark	F	29:33 35:48	4-11 7-14	2-7 2-5	0-0 4-4	1	6 2	7	1	2 4	10 20	3 5	1	1	1	2	12	2 nd FG%	12-26	
5						~ ~		-			_					-					46.2
5	Kihei Clark	G	35:48	7-14	2-5	4-4	0	2	2	0	4	20	5	1	1	1	2	12	2 nd FG%	12-26	46.2 41.7
5 0 2	Kihei Clark Reece Beekman	G	35:48 34:41	7-14 4-10	2-5 1-3	4-4 2-2	0	2	2	0	4	20 11	5 7	1 0	1	1	2	12 16	2 nd FG% 3PT%	12-26 5-12	46.2 41.7 90
5 0 2 4	Kihei Clark Reece Beekman Armaan Franklin	G	35:48 34:41 32:44	7-14 4-10 6-9	2-5 1-3 2-3	4-4 2-2 1-1	0 1 0	2 2 5	2 3 5	0 1 1	4 2 1	20 11 15	5 7 1	1 0 0	1 1 0	1 1 0	2 1 1	12 16 8	2 nd FG% 3PT% FT%	12-26 5-12 9-10	46.2 41.7 90 50.9
5 0 2 4 13 11	Kihei Clark Reece Beekman Armaan Franklin Ryan Dunn	G	35:48 34:41 32:44 24:24	7-14 4-10 6-9 1-4	2-5 1-3 2-3 0-3	4-4 2-2 1-1 1-1	0 1 0 1	2 2 5 2	2 3 5 3	0 1 1	4 2 1	20 11 15 3	5 7 1	1 0 0 1	1 1 0 2	1 1 0 3	2 1 1 0	12 16 8 15	2 nd FG% 3PT% FT% GM FG%	12-26 5-12 9-10 29-57	46.2 41.7 90 50.9 34.8
5 0 2 4 13	Kihei Clark Reece Beekman Armaan Franklin Ryan Dunn Isaac McKneely Kadin Shedrick	G	35:48 34:41 32:44 24:24 16:47	7-14 4-10 6-9 1-4 2-3	2-5 1-3 2-3 0-3 1-2	4-4 2-2 1-1 1-1 2-2	0 1 0 1 0	2 2 5 2 1	2 3 5 3 1	0 1 1 1 2	4 2 1 1	20 11 15 3 7	5 7 1 1	1 0 1 1 0	1 1 0 2 0	1 1 0 3 0	2 1 1 0 0	12 16 8 15 -6	2 nd FG% 3PT% FT% GM FG% 3PT% FT%	12-26 5-12 9-10 29-57 8-23	46.2 41.7 90 50.9 34.8 92.3
5 0 2 4 13 11 21	Kihei Clark Reece Beekman Armaan Franklin Ryan Dunn Isaac McKneely Kadin Shedrick m	G	35:48 34:41 32:44 24:24 16:47	7-14 4-10 6-9 1-4 2-3 0-0	2-5 1-3 2-3 0-3 1-2	4-4 2-2 1-1 1-1 2-2	0 1 0 1 0 0	2 2 5 2 1	2 3 5 3 1 1	0 1 1 1 2	4 2 1 1	20 11 15 3 7 0	5 7 1 1	1 0 1 0 0	1 1 0 2 0	1 1 0 3 0	2 1 1 0 0	12 16 8 15 -6	2 nd FG% 3PT% FT% GM FG% 3PT% FT%	12-26 5-12 9-10 29-57 8-23 12-13	46.2 41.7 90 50.9 34.8 92.3

	VAT	UVA							
		-	Points from	VAT	UVA	Period	by Pe	eriod S	coring
		14 (2 nd 3:52)	Turnovers	8	13		1st	2nd	TOT
Best Scoring Run	11(1 st 7:57)	9(1 st 15:46)	Paint	22	36				
Lead Changes		4	Second Chance	6	11	VAT	31	37	68
Times Tied		4	Fast Breaks	5	7	UVA	40	38	78
Time with Lead	01:51	35:00	Bench	12	10	UVA	40	30	/0

GAME 18 - NO. 10 VIRGINIA 76, WAKE FOREST 67

| | | | | | 01 |

 | | M Colis
-23 Mer
 |

 | | | alem | Off | icials
 | : Bill C | ovingt | ion Jr. | , Clarence A | rmstrc | ong, Jeffre | y Anderso |
|--------------------|---|--|--|---|--
--
--|--
--
--
--
---|---|--|---|--
--|--|--|---|---|--|--|--|
| ia - 76 | | Re | cord: 15 | 5-3 (7-2) |) |

 | |
 |

 | | | | |
 | | | | | | | |
| | | | FG | 3P | FT | Re

 | ebou | unds
 | Fo

 | uls | тп | 40 | то | ст
 | Blo | cks | | She | ootin | g By Pe | riod |
| Name | | Min | M-A | M-A | M-A | OR

 | DR | тот
 | PF

 | FD | IP | AS | 10 | 51
 | BS | ΒА | +/- | 1 st FG | % | 16-34 | 47.1% |
| Jayden Gardner | F | 19:37 | 2-7 | 0-0 | 1-2 | 0

 | 2 | 2
 | 0

 | 2 | 5 | 1 | 1 | 0
 | 1 | 0 | -22 | 3P1 | ٢% | 9-20 | 45.0% |
| Ben Vander Plas | F | 28:56 | 3-7 | 2-4 | 0-0 | 2

 | 5 | 7
 | 3

 | 2 | 8 | 2 | 2 | 0
 | 0 | 1 | 11 | FT | % | 1-2 | 50% |
| Kihei Clark | G | 28:29 | 2-7 | 2-4 | 6-7 | 1

 | 2 | 3
 | 4

 | 4 | 12 | 4 | 2 | 0
 | 1 | 1 | 8 | 2 nd FG | % | 8-26 | 30.8% |
| Reece Beekman | G | 24:59 | 2-6 | 2-5 | 2-2 | 1

 | 2 | 3
 | 4

 | 2 | 8 | 6 | 0 | 1
 | 0 | 1 | 13 | 3P1 | ۳% | 6-14 | 42.9% |
| Armaan Franklin | G | 37:24 | 9-21 | 5-13 | 2-4 | 1

 | 9 | 10
 | 2

 | 5 | 25 | 1 | 0 | 0
 | 1 | 1 | 7 | FT | % | 12-15 | 80% |
| Francisco Caffaro | | 04:27 | 1-1 | 0-0 | 0-0 | 1

 | 0 | 1
 | 0

 | 1 | 2 | 0 | 0 | 0
 | 0 | 0 | 1 | GM FG | % | 24-60 | 40.0% |
| Isaac McKneely | | 23:01 | 3-8 | 3-6 | 2-2 | 0

 | 2 | 2
 | 3

 | 1 | 11 | 3 | 0 | 1
 | 1 | 0 | 8 | 3P1 | ٢% | 15-34 | 44.1% |
| Ryan Dunn | | 30:11 | 2-3 | 1-2 | 0-0 | 2

 | 6 | 8
 | 4

 | 1 | 5 | 1 | 2 | 0
 | 1 | 0 | 13 | FT | % | 13-17 | 76.5% |
| Kadin Shedrick | | 02:56 | 0-0 | 0-0 | 0-0 | 0

 | 0 | 0
 | 0

 | 0 | 0 | 1 | 0 | 0
 | 0 | 0 | 6 | D | ead B | all Rebor | unds: 4, (|
| 1 | | | | | | 2

 | 0 | 2
 |

 | | 0 | | 0 |
 | | | | | | | |
| s | | | 24-60 | 15-34 | 13-17 | 10

 | 28 | 38
 | 20

 | 18 | 76 | 19 | 7 | 2
 | 5 | 4 | 9 | | | | |
| | | | | | |

 | |
 |

 | | | Te | chn | ical
 | Fou | Is::N | ONE | | | | |
| Forest - 67 | | Re | cord: 14 | -6 (6-3) |) |

 | |
 |

 | | | | |
 | | | | | | | |
| | | | FG | 3P | FT | Re

 | bou | nds
 | Fo

 | JIS | TD | | TO | о т
 | Blo | cks | , | She | ootin | g By Pe | riod |
| Name | | Min | M-A | M-A | M-A | OR

 | DR | тот
 | PF

 | FD | IP | AS | 10 | 51
 | BS | ва | +/- | 1 st FG | % | 10-23 | 43.5% |
| Andrew Carr | F | 38:41 | 2-6 | 0-1 | 3-4 | 1

 | 9 | 10
 | 2

 | 3 | 7 | 2 | 2 | 0
 | 1 | 1 | -11 | 3P1 | ٢% | 5-12 | 41.7% |
| Matthew Marsh | С | 25:05 | 1-1 | 0-0 | 2-4 | 1

 | 3 | 4
 | 3

 | 2 | 4 | 0 | 1 | 0
 | 1 | 0 | 14 | FT | % | 7-10 | 70% |
| Tyree Appleby | G | 39:53 | 4-16 | 1-8 | 4-4 | 1

 | 1 | 2
 | 3

 | 7 | 13 | 5 | 3 | 1
 | 0 | 2 | -8 | 2 nd FG | % | 10-28 | 35.7% |
| Cameron Hildreth | G | 37:40 | 3-7 | 1-2 | 9-10 | 1

 | 6 | 7
 | 3

 | 7 | 16 | 2 | 3 | 2
 | 0 | 1 | 2 | 3P1 | ٢% | 4-15 | 26.7% |
| Damari Monsanto | G | 34:12 | 9-19 | 7-15 | 0-0 | 0

 | 3 | 3
 | 3

 | 1 | 25 | 0 | 0 | 0
 | 2 | 1 | -3 | FT | % | 11-12 | 91.7% |
| Davion Bradford | | 02:54 | 0-0 | 0-0 | 0-0 | 0

 | 0 | 0
 | 1

 | 0 | 0 | 0 | 0 | 0
 | 0 | 0 | -2 | GM FG | % | 20-51 | 39.2% |
| Daivien Williamson | | 12:16 | 0-1 | 0-1 | 0-0 | 0

 | 0 | 0
 | 2

 | 0 | 0 | 0 | 0 | 0
 | 0 | 0 | -29 | 3P1 | ٢% | 9-27 | 33.3% |
| Bobi Klintman | | 09:19 | 1-1 | 0-0 | 0-0 | 0

 | 0 | 0
 | 1

 | 0 | 2 | 0 | 0 | 0
 | 0 | 0 | -8 | FT | % | 18-22 | 81.8% |
| | Jayden Gardner
Ben Vander Plas
(thei Clark
Reece Beekman
Armaan Franklin
rrandisco Caffaro
saac McKneely
Ayan Dunn
Kadin Shedrick
S
Forest - 67
Wame
Andrew Carr
Vatthew Marsh
Tyree Appleby
Zameron Hildreth
Damari Monsanto
Davien Bradford
Davien Bradford | layden Gardner F
Ben Vander Plas F
Kinei Clark G
Reece Beekman G
Armaan Franklin G
Frankisco Caffaro
saac McKneely
Ayan Dunn
Kadin Shedrick
S
Forest - 67
Wame
Andrew Carr F
Matthew Marsh C
Gameron Hildreth G
Damari Monsanto G
Davien Bradford
Davien Bradford | ayden Gardner F 19:37 Zen Vander Plas F 28:56 Knie Clark G 28:59 Namder Plas F 28:56 Varnaan Franklin G 37:24 Yannour Garland 04:27 Saac McKneely 23:01 3yan Dunn Yayn Dunn 30:11 32:56 Saac McKneely 23:01 3yan Dunn Yayn Dunn 30:11 32:56 Saac McKneely 23:01 32:56 Saac McKneely 23:01 32:56 Saac McKneely 23:01 32:56 Sameon Hidreth 63:742 35:33 Zameron Hidreth G 37:42 Zameron Bradford G 34:12 Davien Bradford 02:54 35:32 | Name Min I-X. Jayden Gardner F 19:37 2-7 Gen Vander Plas F 28:56 3-7 Ghei Clark G 28:55 3-7 Saen Vander Plas F 28:56 3-7 Saece Beekmen G 24:59 2-6 Arman Franklin G 37:24 9-21 Saece Deckmen 04:27 1-1 3-8 Nyan Dunn 30:11 2-3 3-8 Sadin Shedrick 02:56 0-0 -7 s 24-60 -7 -7 Saecest - 67 Record:11 -7 -8 S | Name Min u.x. u.x. Jayden Gardner F 19.37 2-7 0-0 Ben Vander Plas F 19.37 2-7 0-0 Ben Vander Plas F 28.56 3-7 2-4 Gene Vander Plas G 24.59 2-7 2-4 Becce Beekman G 42.59 2-7 2-4 Becce Beekman G 37.24 9-21 5-13 Francisco Caffaro 04.27 1-1 0-0 sach McKneely 23.01 3-8 3-6 admin Shedrick 02.56 0-0 0-0 0 0 s 24-60 15-34 - 5-3 - sect - 57 Record: 14-6 (-3 7-40 - - vantrew Carr F 38.34 1-6 0 Vatthew March C 35.55 1-1 0-0 Jameron Hildren H G 74.04 3-7 1-2 Dameron Hildren H G | Name Nin Name State State State State State State State State Name Name Name Rame Name Rame Name Name State State <t< td=""><td>Name Nin is.a is.a is.a openation Jayden Gardner F 19.37 2-7 0-0 1-2 0 Ben Vander Plas F 28.56 3-7 2-4 0-0 2 Gen Vander Plas F 28.56 3-7 2-4 0-0 2 Gen Vander Plas F 28.59 2-7 2-4 6-7 1 Jaccos Beekman G 24.59 2-7 2-4 6-7 1 Jaccos DestAmen G 24.59 2-7 2-4 6-7 2-4 Jaccos DestAmen G 24.50 1-38 3-6 2-2 0 Again Scherkely 25.01 3-8 3-6 2-2 0 0 0 0 0 Sace McKneely 25.01 1-8-8 1-5.4 1-5.7 2-7 0 0 0 0 0 0 0 0 0 0 0 0 0 0</td><td>Name Min is.a <th< td=""><td>Name Min is-a <th< td=""><td>Name Min ⊌A WA WA OR DR TOP PF Jayden Gardner F 19:37 2.7 0.0 1.2 0 2 2 0 1 2 0 2 2 0 0 2 2 0 0 2 2 0 0 2 2 0 1 0 0 2 2 0 1 0 0 2 2 0 1 0 0 0 2 2 0 1 0 0 0 1 0 0 0 1 0 0 0 1 0</td><td>Name Nin u-A <thu-a< th=""> <thu-a< th=""></thu-a<></thu-a<></td><td>Name Min u.A u.A u.A or bit or FP F0 TP Jayden Gardner F 19.37 2.7 0.0 1.2 0.0 2 2 0 5 5 Ber Vander Plas F 28.37 2.7 0.0 1.2 0.0 2 2 0 2 2 0 2 5 3 4.4 12 Becoe Beekman G 28.59 2.7 2.4 6.7 2.4 6.7 2.4 6.7 2.4 6.7 2.4 6.7 2.4 6.7 2.4 6.7 2.4 6.7 2.4 6.7 2.4 6.7 2.4 6.7 2.4 6.7 2.4 6.7 2.4 6.7 2.4 1.2 3.4 2.8 3.4 2.8 3.4 2.8 3.4 2.8 3.4 1.2 5 2.5 7 7 3.2 8.8 1.1 5 3.6</td><td>Name Min is.a is.a</td><td>Name Min is.a is.a</td><td>Name Min La La La La OR OR TOT FF TP AS TO ST Jayden Gardner F 19.37 2.7 0-0 1.2 0 2 0 2 0 2 5 1 1 0 Gen Vander Plas F 28.56 3.7 2.4 0.7 1 2 3 4 1 2 0 Gence Beekmen G 24.59 2.6 2.2 2 3 4 2 8 6 0 0 5 5 1 1 0 0 7 3 8 8 6 0</td><td>Name Nin u.A <thu.b< th=""> <thu.b< th=""></thu.b<></thu.b<></td><td>Name Nin Na Na</td><td>Name Min is.a is.a Or Dr Form TO AS TO ST is.s s.s +- Jayden Gardner F 19.37 2.7 0-0 1.2 0 2 0 5 1 1 0 1 0 1 0 1 0 1 0 1 0 1 0 1 1 1 0 1 1 1 0 1 11 1 0 1 <</td><td>Name Min is.a is.a</td><td>Name Min is.a is.a</td><td>Name Min M.A M.A M.A M.A M.A OR DATION DFF TO ST BS A +/- Jayden Gardner F 19.37 2.7 0.0 1.2 0 2 2 0 5 1 1 0 1 0 1 0 1 0 1 0 1 0 1 0 1 0 1 0 1 0 1 0 1 0 1 0 1 0 1 0 1 0 1 0 1 0 1 1 0 1 0 1 1 0 1 1 0 1 1 0 1</td></th<></td></th<></td></t<> | Name Nin is.a is.a is.a openation Jayden Gardner F 19.37 2-7 0-0 1-2 0 Ben Vander Plas F 28.56 3-7 2-4 0-0 2 Gen Vander Plas F 28.56 3-7 2-4 0-0 2 Gen Vander Plas F 28.59 2-7 2-4 6-7 1 Jaccos Beekman G 24.59 2-7 2-4 6-7 1 Jaccos DestAmen G 24.59 2-7 2-4 6-7 2-4 Jaccos DestAmen G 24.50 1-38 3-6 2-2 0 Again Scherkely 25.01 3-8 3-6 2-2 0 0 0 0 0 Sace McKneely 25.01 1-8-8 1-5.4 1-5.7 2-7 0 0 0 0 0 0 0 0 0 0 0 0 0 0 | Name Min is.a is.a <th< td=""><td>Name Min is-a <th< td=""><td>Name Min ⊌A WA WA OR DR TOP PF Jayden Gardner F 19:37 2.7 0.0 1.2 0 2 2 0 1 2 0 2 2 0 0 2 2 0 0 2 2 0 0 2 2 0 1 0 0 2 2 0 1 0 0 2 2 0 1 0 0 0 2 2 0 1 0 0 0 1 0 0 0 1 0 0 0 1 0</td><td>Name Nin u-A <thu-a< th=""> <thu-a< th=""></thu-a<></thu-a<></td><td>Name Min u.A u.A u.A or bit or FP F0 TP Jayden Gardner F 19.37 2.7 0.0 1.2 0.0 2 2 0 5 5 Ber Vander Plas F 28.37 2.7 0.0 1.2 0.0 2 2 0 2 2 0 2 5 3 4.4 12 Becoe Beekman G 28.59 2.7 2.4 6.7 2.4 6.7 2.4 6.7 2.4 6.7 2.4 6.7 2.4 6.7 2.4 6.7 2.4 6.7 2.4 6.7 2.4 6.7 2.4 6.7 2.4 6.7 2.4 6.7 2.4 6.7 2.4 1.2 3.4 2.8 3.4 2.8 3.4 2.8 3.4 2.8 3.4 1.2 5 2.5 7 7 3.2 8.8 1.1 5 3.6</td><td>Name Min is.a is.a</td><td>Name Min is.a is.a</td><td>Name Min La La La La OR OR TOT FF TP AS TO ST Jayden Gardner F 19.37 2.7 0-0 1.2 0 2 0 2 0 2 5 1 1 0 Gen Vander Plas F 28.56 3.7 2.4 0.7 1 2 3 4 1 2 0 Gence Beekmen G 24.59 2.6 2.2 2 3 4 2 8 6 0 0 5 5 1 1 0 0 7 3 8 8 6 0</td><td>Name Nin u.A <thu.b< th=""> <thu.b< th=""></thu.b<></thu.b<></td><td>Name Nin Na Na</td><td>Name Min is.a is.a Or Dr Form TO AS TO ST is.s s.s +- Jayden Gardner F 19.37 2.7 0-0 1.2 0 2 0 5 1 1 0 1 0 1 0 1 0 1 0 1 0 1 0 1 1 1 0 1 1 1 0 1 11 1 0 1 <</td><td>Name Min is.a is.a</td><td>Name Min is.a is.a</td><td>Name Min M.A M.A M.A M.A M.A OR DATION DFF TO ST BS A +/- Jayden Gardner F 19.37 2.7 0.0 1.2 0 2 2 0 5 1 1 0 1 0 1 0 1 0 1 0 1 0 1 0 1 0 1 0 1 0 1 0 1 0 1 0 1 0 1 0 1 0 1 0 1 0 1 1 0 1 0 1 1 0 1 1 0 1 1 0 1</td></th<></td></th<> | Name Min is-a is-a <th< td=""><td>Name Min ⊌A WA WA OR DR TOP PF Jayden Gardner F 19:37 2.7 0.0 1.2 0 2 2 0 1 2 0 2 2 0 0 2 2 0 0 2 2 0 0 2 2 0 1 0 0 2 2 0 1 0 0 2 2 0 1 0 0 0 2 2 0 1 0 0 0 1 0 0 0 1 0 0 0 1 0</td><td>Name Nin u-A <thu-a< th=""> <thu-a< th=""></thu-a<></thu-a<></td><td>Name Min u.A u.A u.A or bit or FP F0 TP Jayden Gardner F 19.37 2.7 0.0 1.2 0.0 2 2 0 5 5 Ber Vander Plas F 28.37 2.7 0.0 1.2 0.0 2 2 0 2 2 0 2 5 3 4.4 12 Becoe Beekman G 28.59 2.7 2.4 6.7 2.4 6.7 2.4 6.7 2.4 6.7 2.4 6.7 2.4 6.7 2.4 6.7 2.4 6.7 2.4 6.7 2.4 6.7 2.4 6.7 2.4 6.7 2.4 6.7 2.4 6.7 2.4 1.2 3.4 2.8 3.4 2.8 3.4 2.8 3.4 2.8 3.4 1.2 5 2.5 7 7 3.2 8.8 1.1 5 3.6</td><td>Name Min is.a is.a</td><td>Name Min is.a is.a</td><td>Name Min La La La La OR OR TOT FF TP AS TO ST Jayden Gardner F 19.37 2.7 0-0 1.2 0 2 0 2 0 2 5 1 1 0 Gen Vander Plas F 28.56 3.7 2.4 0.7 1 2 3 4 1 2 0 Gence Beekmen G 24.59 2.6 2.2 2 3 4 2 8 6 0 0 5 5 1 1 0 0 7 3 8 8 6 0</td><td>Name Nin u.A <thu.b< th=""> <thu.b< th=""></thu.b<></thu.b<></td><td>Name Nin Na Na</td><td>Name Min is.a is.a Or Dr Form TO AS TO ST is.s s.s +- Jayden Gardner F 19.37 2.7 0-0 1.2 0 2 0 5 1 1 0 1 0 1 0 1 0 1 0 1 0 1 0 1 1 1 0 1 1 1 0 1 11 1 0 1 <</td><td>Name Min is.a is.a</td><td>Name Min is.a is.a</td><td>Name Min M.A M.A M.A M.A M.A OR DATION DFF TO ST BS A +/- Jayden Gardner F 19.37 2.7 0.0 1.2 0 2 2 0 5 1 1 0 1 0 1 0 1 0 1 0 1 0 1 0 1 0 1 0 1 0 1 0 1 0 1 0 1 0 1 0 1 0 1 0 1 0 1 1 0 1 0 1 1 0 1 1 0 1 1 0 1</td></th<> | Name Min ⊌A WA WA OR DR TOP PF Jayden Gardner F 19:37 2.7 0.0 1.2 0 2 2 0 1 2 0 2 2 0 0 2 2 0 0 2 2 0 0 2 2 0 1 0 0 2 2 0 1 0 0 2 2 0 1 0 0 0 2 2 0 1 0 0 0 1 0 0 0 1 0 0 0 1 0 | Name Nin u-A u-A <thu-a< th=""> <thu-a< th=""></thu-a<></thu-a<> | Name Min u.A u.A u.A or bit or FP F0 TP Jayden Gardner F 19.37 2.7 0.0 1.2 0.0 2 2 0 5 5 Ber Vander Plas F 28.37 2.7 0.0 1.2 0.0 2 2 0 2 2 0 2 5 3 4.4 12 Becoe Beekman G 28.59 2.7 2.4 6.7 2.4 6.7 2.4 6.7 2.4 6.7 2.4 6.7 2.4 6.7 2.4 6.7 2.4 6.7 2.4 6.7 2.4 6.7 2.4 6.7 2.4 6.7 2.4 6.7 2.4 6.7 2.4 1.2 3.4 2.8 3.4 2.8 3.4 2.8 3.4 2.8 3.4 1.2 5 2.5 7 7 3.2 8.8 1.1 5 3.6 | Name Min is.a is.a | Name Min is.a is.a | Name Min La La La La OR OR TOT FF TP AS TO ST Jayden Gardner F 19.37 2.7 0-0 1.2 0 2 0 2 0 2 5 1 1 0 Gen Vander Plas F 28.56 3.7 2.4 0.7 1 2 3 4 1 2 0 Gence Beekmen G 24.59 2.6 2.2 2 3 4 2 8 6 0 0 5 5 1 1 0 0 7 3 8 8 6 0 | Name Nin u.A u.A <thu.b< th=""> <thu.b< th=""></thu.b<></thu.b<> | Name Nin Na Na | Name Min is.a is.a Or Dr Form TO AS TO ST is.s s.s +- Jayden Gardner F 19.37 2.7 0-0 1.2 0 2 0 5 1 1 0 1 0 1 0 1 0 1 0 1 0 1 0 1 1 1 0 1 1 1 0 1 11 1 0 1 < | Name Min is.a is.a | Name Min is.a is.a | Name Min M.A M.A M.A M.A M.A OR DATION DFF TO ST BS A +/- Jayden Gardner F 19.37 2.7 0.0 1.2 0 2 2 0 5 1 1 0 1 0 1 0 1 0 1 0 1 0 1 0 1 0 1 0 1 0 1 0 1 0 1 0 1 0 1 0 1 0 1 0 1 0 1 1 0 1 0 1 1 0 1 1 0 1 1 0 1 |

20-51 9-27 18-22 6 26 32 18 20 67 9 9 3 4 5 -9 Technical Fouls::NONE Dead

0

UVA	WAKE							
	e ust co ees		UVA	WAKE	Period b	y Per	iod Sr	coring
19 (15 5:42)	5 (1" 16:55)	Turnovers	9	5		1st	2nd	TOT
17(1 st 8:00)	7(2 nd 16:43)	Paint	16	18				
3	3	Second Chance	10	10	UVA	42	34	76
2	2	Fast Breaks	0	7	MAKE	~~	05	67
31:36	06:03	Bench	18	2	WAKE	32	35	67
	19 (1 st 5:42) 17(1 st 8:00)	19 (1 st 5:42) 5 (1 st 16:55) 17(1 st 8:00) 7(2 nd 16:43) 3 2	Points from 19 (1 st 5:42) 5 (1 st 16:55) Turnovers 17(1 st 8:00) 2 Paint Second Chance 2 Fast Breaks	Points from UVA 19 (1 st 5:42) 5 (1 st 16:55) Turnovers 9 17(1 st 8:00) 7(2 nd 16:43) Paint 16 3 Second Chance 10 2 Fast Breaks 0	Points from UVA WAKE 19 (1 st 5:42) 5 (1 st 16:55) Turnovers 9 5 17(1 st 8:00) 7(2 nd 16:43) Paint 16 18 3 Second Chance 10 10 2 Fast Breeks 0 7	Points from UVA WAKE Period b 19 (1 st 5.42) 5 (1 st 16.55) Turnovers 9 5 17 (1 st 6.00) 7 (2 rd 16.43) Paint 16 18 3 Second Chance 10 10 UVA 2 Fast Breaks 0 7 WAKE	Points from UVA WAKE Period by Period Period Period	Points from UVA WAKE Period by Period S: 19 (1 st 5.42) 5 (1 st 16.55) Turnovers 9 5 1st 2nd 17 (1 st 6.00) 7(2 rd 16.43) Paint 16 18 2nd 1st 2nd 2 Fast Breaks 0 7 VWAKE 2 3

Total

Game Time: 12:00 PM Game Duration: 1:45 Attendance: 14,629 Official Basketball Box Sc Boston College at Virginia NC44 18/23 John Paul Jones Arena, Cha 7 Virginia vs Boston College Men's Mark Schou Officiale - Bert Smith John Coll Boston Colle AS TO ST Blocks #/ 1 1 0 0 0 19 2 4 0 0 0 19 6 1 1 1 1 14 0 3 1 0 0 0 19 2 1 0 0 0 19 2 1 2 1 2 1 2 1 2 1 2 1 2 1 2 1 2 1 2 1 2 1 2 1 2 1 2 1 2 1 2 1 2 1 2 6 6 6 0 1 2 6 6 6 6 0 0 0 4 0 0 0 4 0 0 0 0 0 4 0 0 0 0 0 0 g By FG M-A 3P M-A FT M-A Rebounds OR DR TOT PF FD 0 1 1 2 0 0 6 6 0 4 NO. Name Min FG% 10-25 40.04 4 24 2 12 3 2 2 2 2 2 0 2 0 2 0 0 0 37.5% 100% 10 Prince Aligbe 12 Quinten Post F 21:06 F 32:01 2-3 8-15 0-1 2-6 3PT% FT% 3-8 4-4 12 Guinten Fost 3 Jaeden Zackery 5 DeMarr Langford Jr. 11 Makai Ashton-Langford FT% 4-4 and FG% 10-24 3PT% 1-6 FT% 9-10 iM FG% 20-49 3PT% 4-14 FT% 13-14 41.7% 16.7% 90% 40.8% 28.6% 92.9% 1-6 1-3 4-8 0-0 0-0 1-1 G 33:56 G 16:30 G 25:52 11 Makai Ashton-Lang 45 Mason Madsen 00 Chas Kelley III 1 T.J. Bickerstaff 21 Devin McGlockton 24 CJ Penha 2 Armani Mighty 23 Andrew Kenny 30 Quinn Pemberton 4 Abe Atiyeh Team 24:14 13:24 1-5 1-2 1-4 0-0 1-2 0-0 0-0 0-0 0-0 1-4 0-1 0-0 0-0 0-1 0-0 0-0 0-0 13:24 12:45 06:09 05:54 02:22 02:22 02:22 01:03 0-1 0-0 1 17 16 5 4 20-49 4-14 13-14 6 19 25 8 14 57 Totals 3 -19 Technica Is::NONE Virginia - 76 3 (8 3P As To ST Blocks BIS BIS BAS 0 0 1 0 0 1 1 1 0 0 1 0 6 0 1 0 0 0 8 4 1 0 0 0 0 0 0 0 0 0 1 0 0 0 0 0 1 1 2 1 1 0 0 0 0 0 0 1 1 2 1 0 0 0 0 0 0 0 0 0 0 0 0 1 0 Shooting By Post st FG% 14-30 3PT% 2-11 FT% 5-5 nd FG% 16-29 FG M-A 8-12 1-4 2-9 4-6 6-13 5-8 0-0 3-3 1-2 0-1 0-1 0-1 0-0 Block TP AS TO ST Min F 24:05 F 17:37 G 27:35 G 30:33 G 30:28 24:29 +/-46.7% 18.2% 100% 55.2% 40.0% 100% 50.8% 28.6% 100.0% NO. Name M-A OR DR TOT PF FD NO. Name 1 Jayden Gardner 5 Ben Vander Plas 0 Kihei Clark 2 Reece Beekman 4 Armaan Franklin 11 Isaac McKneely 00 Franklin Dir For Pr PD 3 6 1 1 3 3 1 0 1 3 2 2 1 1 2 2 1 1 2 2 1 1 2 2 1 1 0 0 3 4 1 0 1 2 4 0 0 0 0 0 0 0 0 0 0 1 0 0 0 1 0 0 0 1 0 0 14 9 11 20 30 8 -7 17 7 -6 -6 -6 -2 0-1 1-3 0-2 3-7 2-4 0-0 0-0 0-1 0-1 0-1 0-0 18 2 7 11 18 12 0 6 2 0 0 0 0 0 3 0 2 0 1 0 0 1 1 0 0 0 0 0 0 3PT% 4-10 FT% 5-5 GM FG% 30-59 3PT% 6-21 FT% 10-10 07:19 15:45 14:42 02:54 02:54 01:39 22 Francisco Caffaro 13 Ryan Dunn 21 Kadin Shedrick 10 Taine Murray 12 Chase Coleman 24 Tristan How

8 76 20 11 8 3 4 19

GAME 19 - NO. 7 VIRGINIA 76, BOSTON COLLEGE 57

Technical Fouls::NONE BCE UVA
 Points from
 BCE
 UVA

 Turnovers
 4
 14

 Paint
 26
 30

 Second Chance
 4
 15
 Period by Period Scoring Biggest lead 4 (1st 11:35) 27 (2nd 3:26) 1st 2nd TOT Best Scoring Run 8(2nd 1:22) 9(1st 8:08) 27 Lead Changes BCE 30 57 Times Tied Fast Breaks 2 9 13 20 35 41 UVA 76 04:59 31:59 Time with Lead

10 9 24 33 14

30-59 6-21 10

GAME 20 - NO. 6 VIRGINIA 67, SYRACUSE 62

NC	CAA					-	Vi 1/30/2	irgir 3 JM/	ketbal nia at Wirek 23 Mer	t Sy	rac	use Syra				c	official	s: Doug	3 Shows, Doug	Game Du Attenda	me: 7:00 P tration: 1:1 ince: 19,2 ipp Kissing
/irgi	nia - 67		Re	cord: 17														_			
				FG	3P	FT			nds		uls	ΤР	AS	то	ST		ocks	+/-		ng By Pe	
NO	Name		Min	M-A	M-A	M-A	OR		TOT		FD			-	-	BS	BA		1 st FG%	13-21	61.9%
1	Jayden Gardner	F	28:28	6-11	0-0	5-7	5	3	8	0	5	17	0	3	2	0	2	11	3PT%	6-10	60.0%
5	Ben Vander Plas	F	32:06	3-7	1-2	0-0	2	5	7	3	1	7	6	0	0	0	0	3	FT%	4-4	100%
0	Kihei Clark	G	35:43	3-7	2-4	4-4	0	2	2	1	2	12	10	5	0	0	1	7	2 nd FG%	10-29	34.5%
2	Reece Beekman	G	32:35	2-4	1-2	2-2	0	1	1	2	1	7	2	2	0	1	0	4	3PT%	3-11	27.3%
4	Armaan Franklin	G	33:50	4-11	3-9	1-2	0	0	0	2	1	12	1	1	1	0	1	6	FT%	8-11	72.7%
11	Isaac McKneely		17:52	2-4	2-4	0-0	0	4	4	0	1	6	0	2	0	0	0	-2	GM FG%	23-50	46.0%
21	Kadin Shedrick		10:58	2-2	0-0	0-0	0	1	1	3	0	4	0	0	1	0	0	-9	3PT%	9-21	42.9%
13	Ryan Dunn		08:28	1-4	0-0	0-0	1	1	2	2	1	2	0	1	0	0	1	5	FT%	12-15	80.0%
Tea	m						3	1	4			0		0					Dead	Ball Rebo	unds: 2,
Tota	als			23-50	9-21	12-15	11	18	29	13	12	67	19	14	4	1	5	5			
													Te	echn	ical	Fou	ls::N	ONE			
yra	cuse - 62		Ree	cord: 13			-			-						-		_	0 1		
NO	Name		Min	FG M-A	3P M-A	FT M·A			nds TOT	Fo PF		ΤР	AS	то	ST	Blo BS	BA	+/-	1 st FG%	ng By Pe 16-25	64.0%
0	Chris Bell	F	08:42	1-3	1-3	3-3	0	1	1	0	1	6	0	1	0	1	0	8	3PT%	2-6	33.3%
1	Malig Brown	E	40:00	4-5	0-0	0-2	2	5	7	2	2	8	2	2	2	1	0	-5	FT%	1-1	100%
14	Jesse Edwards	C C	39:00	5-8	0-0	4-6	4	3	7	5	5	14	2	4	2	2	0	-2	2nd FG%	8-23	34.8%
3	Judah Mintz	G	35:30	8-13	0-3	4-7	1	3	4	2	5	20	1	2	2	0	1	-5	3PT%	0-23 1-9	11.19
11	Joseph Girard III	G	36:28	3-12	1-4	0-0	1	1	2	0	0	7	3	2	3	0	0	-1	SP1%	1-9	58.89
5	Justin Taylor	u	31:18	2-6	1-5	0-0	0	2	2	2	0	5	0	3	1	1	0	-13	GM FG%	24-48	50.09
3	Symir Torrence		08:02	1-1	0-0	0-0	0	1	2	2	0	2	2	0	1	0	0	-4	GM FG% 3PT%	24-48 3-15	20.09
10 55	Mounir Hima		01:00	0-0	0-0	0-0	0	0	0	0	0	0	0	0	0	0	0	-3	FT%	11-18	61.19

Tota	als			24-48	3-15	11-18	8	17	25	12	13	62	11	14	11	5	1	-5	
Tear							0	1	1			0		1					_
55	Mounir Hima		01:00	0-0	0-0	0-0	0	0	0	0	0	0	0	0	0	0	0	-3	
10	Symir Torrence		08:02	1-1	0-0	0-0	0	1	1	1	0	2	2	0	1	0	0	-4	
5	Justin Taylor		31:18	2-6	1-5	0-0	0	2	2	2	0	5	0	3	1	1	0	-13	GM
11	Joseph Girard III	G	36:28	3-12	1-4	0-0	1	1	2	0	0	7	з	1	з	0	0	-1	
3	Judah Mintz	G	35:30	8-13	0-3	4-7	1	3	4	2	5	20	1	2	2	0	1	-5	
14	Jesse Edwards	С	39:00	5-8	0-0	4-6	4	з	7	5	5	14	з	4	2	2	0	-2	2nd I
1	Maliq Brown	F	40:00	4-5	0-0	0-2	2	5	7	2	2	8	2	2	2	1	0	-5	
0	Chris Bell	F	08:42	1-3	1-3	3-3	0	1	1	0	1	ь	0	1	0	1	0	8	

	-				
11	14	11	5	1	-5
Т	achn	leal	Foul	le…Ni	

	UVA	SYR							
-		-	Points from	UVA	SYR	Period	by P	eriod S	coring
Biggest lead	8 (1 st 16:48)	5 (2 nd 12:04)	Turnovers	20	11		1st	2nd	TOT
Best Scoring Run	7(2 nd 5:55)	12(2nd 12:04)	Paint	20	36				07
Lead Changes		4	Second Chance	10	12	UVA	36	31	67
Times Tied		7	Fast Breaks	13	7	SYR	35	27	62
Time with Lead	27:11	06:25	Bench	12	7	514	35	21	62

GAME 21 - VIRGINIA TECH 74, NO. 6 VIRGINIA 68

NCA	uq,						Virg	ginia Cass	ketbal at V el Coli 23 Mei	irg i seum	inia , Blac	Tec	h			Officia	als: Te	ed Vale	ntine, Lamar Sim	Attend	iration: 1: lance: 8,9 in Porterfie
/irginia	- 68		Re	cord: 17																	
				FG	3P	FT		bou		Fo		ΤР	AS	то	ST	Blo		+/-		ng By Pe	
NO. N		-	Min	M-A	M-A	M-A 4-7		DR	-		FD					BS	BA		1 st FG%	11-28	39.3%
	ayden Gardne en Vander Pla		30:36	8-18 0-4	0-0	4-7 0-0	6	4	10 5	4	4	20	1	3	2	1	2	-1	3PT%	3-10	30.0%
	ien vander Pia lihei Clark	as F G	28:38 35:29	0-4 6-13	0-3	2-2	0	5 4	5	1	0	0	2	0	0	0	0	-4 0	FT%	5-7	71.49
	linei Giark leece Beekma	-	36:53	5-13	0-2	5-6	2	2	4	2	4	15	4	2	0	1	0	-4	2 nd FG%	14-33	42.49
	rmaan Frankl		30:38	2-9	1-4	1-3	2	2	4	2	4	6	2	0	2	0	0	-4 -12	3PT% FT%	3-8 7-11	37.5%
	aac McKneel		22.22	3-4	2-2	0-0	0	4	4	1	0	8	0	1	0	0	0	-5	F1% GM FG%	25-61	63.69
	lyan Dunn	y	10:05	1-1	0-0	0-0	0	2	2	0	0	2	0	0	1	2	0	-1	GM FG% 3PT%	20-01	41.09
	rancisco Caff	aro	05:19	0-1	0-0	0-0	1	0	1	1	0	0	0	0	0	0	0	-3	5F1%	12-18	66.7%
	ranoiooo oan	alo	00.10	• •		00	0	1	1		•	0	0	0	v		Ŭ	v		Ball Rebo	
Team Totals				25-61	6-18	12-18	÷		<u> </u>	14	12	-	14	7	6	4	3	-6	Dead	Dall Nebu	Junus. 4,
Team Totals				25-61	6-18	12-18	10	24	34	14	12	68	14	7	6	4 Foul	3	-6	Dead	ball neou	Junus. 4,
Totals			Po				÷		<u> </u>	14	12	-	_	7	-		-	-6 ONE	Dead	ball neoc	Junus. 4,
Totals	Tech - 74		Re	cord: 14	1-9 (4-8)	10	24	34			68	Te	7 echn	ical	Foul	s::N	ONE			,
Totals /irginia	Tech - 74		Re				10 Re		34 nds	Fo	12 uls	-	_	7	ical	Foul	-			ng By Pe	eriod
Totals /irginia NO. Ni	Tech - 74	F		cord: 14 FG	I-9 (4-8 3P) FT	10 Re OR	24	34 nds	Fo	uls	68	Te	7 echn	ical ST	Foul Blo BS	s::N	ONE +/-	Shooti		eriod 46.4%
Totals /irginia NO. Ni 21 Gi	Tech - 74 lame Grant Basile	F	Min 28:54	Cord: 14 FG M-A	I-9 (4-8 3P M-A) FT M-A	10 Re OR 0	24 ebou DR 4	34 nds TOT	Fo PF 2	uls FD	68 TP	Te AS 4	7 echn TO 1	ical ST 0	Foul Blo BS	s::N cks BA	ONE +/- -5	Shooti 1 st FG%	ng By Pe 13-28	eriod 46.4% 27.3%
Totals /irginia NO. Na 21 Gi 25 Ju	Tech - 74		Min	cord: 14 FG M-A 6-10	-9 (4-8 3P M-A 2-3) FT M-A 0-0	10 Re OR	24 ebou	34 nds TOT 4	Fo	uls FD	68 TP 14	Te AS	7 echn TO	ical ST	Foul Blo BS	S::N cks BA	ONE +/-	Shooti 1 st FG% 3PT% FT%	ng By Pe 13-28 3-11	46.4% 27.3% 75%
Totals /irginia NO. Ni 21 Gi 25 Ju 0 Hi	a Tech - 74 lame Grant Basile ustyn Mutts	F	Min 28:54 38:28	cord: 14 FG M-A 6-10 7-11	-9 (4-8 ЗР м-а 2-3 0-1	FT M-A 0-0 3-3	10 Re OR 0 2	24 bou DR 4 2	34 nds TOT 4 4	Fo PF 2 2	uls FD 1 3	68 TP 14 17	AS 4 8	7 echn TO 1 2	ST 0 2	Blo BS 3 0	s::N cks BA 1 0	+/- -5 8	Shooti 1 st FG% 3PT% FT% 2 nd FG%	ng By Pe 13-28 3-11 3-4	46.49 27.39 759 56.09
Virginia NO. Na 21 Gi 25 Ju 0 Hi 2 M	a Tech - 74 lame Grant Basile ustyn Mutts lunter Cattoor	F	Min 28:54 38:28 34:00	cord: 14 FG M-A 6-10 7-11 3-10	-9 (4-8 3P M-A 2-3 0-1 3-7) FT M-A 0-0 3-3 1-3	10 Re OR 0 2 0	24 24 0R 4 2 4	34 nds TOT 4 4 4	Fo PF 2 2 2	uls FD 1 3 3	68 TP 14 17 10	AS 4 8 2	7 echn 1 2 1	ST 0 2 0	Blo BS 3 0 0	s::N cks BA 1 0 2	+/- -5 8 8	Shooti 1 st FG% 3PT% FT%	ng By Pe 13-28 3-11 3-4 14-25	eriod 46.49 27.39 759 56.09 57.19
NO. Ni 21 Gi 25 JL 0 Hi 2 M 3 Se	a Tech - 74 lame Grant Basile ustyn Mutts lunter Cattoor IJ Collins	F G G	Min 28:54 38:28 34:00 34:51	cord: 14 FG M-A 6-10 7-11 3-10 2-5	3P M-A 2-3 0-1 3-7 0-1	FT M-A 0-0 3-3 1-3 1-2	10 Re oR 0 2 0 1	24 24 DR 4 2 4 4	34 nds TOT 4 4 4 5	Fo PF 2 2 2 2	uls FD 1 3 3 1	68 TP 14 17 10 5	AS 4 8 2 0	7 echn 1 2 1 1	ST 0 2 0 0	Blo BS 3 0 0	s::N BA 1 0 2 0	+/- -5 8 -1	Shooti 1 st FG% 3PT% FT% 2 nd FG% 3PT%	ng By Pe 13-28 3-11 3-4 14-25 4-7	eriod 46.49 27.39 759 56.09 57.19 76.99
NO. Ni 21 Gi 25 JL 0 Hi 2 M 3 Se 11 JC	a Tech - 74 lame Grant Basile ustyn Mutts lunter Cattoor IJ Collins Gean Pedulla	F G G	Min 28:54 38:28 34:00 34:51 34:22	cord: 14 FG M-A 6-10 7-11 3-10 2-5 6-13	3P M-A 2-3 0-1 3-7 0-1 2-6	FT M-A 0-0 3-3 1-3 1-2 8-9	10 Re OR 0 2 0 1 0	24 24 0R 4 2 4 4 5	34 nds TOT 4 4 4 5 5	Fo PF 2 2 2 2 4	uls FD 1 3 3 1 6	68 TP 14 17 10 5 22	AS 4 8 2 0 2	7 echn 1 2 1 1 1	ical ST 0 2 0 0 1	Blo BS 3 0 0 0 0	s::N BA 1 0 2 0 0	+/- -5 8 -1 0	Shooti 1 st FG% 3PT% FT% 2 nd FG% 3PT% FT%	ng By Pe 13-28 3-11 3-4 14-25 4-7 10-13	eriod 46.49 27.39 759 56.09 57.19 76.99 50.99
NO. Ni 21 Gi 25 JL 0 Hi 2 M 3 Se 11 Jc 15 Ly	I Tech - 74 Iame Grant Basile ustyn Mutts Iunter Cattoor IJ Collins Gean Pedulla ohn Camden	F G G G	Min 28:54 38:28 34:00 34:51 34:22 16:47	cord: 14 FG M-A 6-10 7-11 3-10 2-5 6-13 0-1	-9 (4-8 3P M-A 2-3 0-1 3-7 0-1 2-6 0-0	FT M-A 0-0 3-3 1-3 1-3 1-2 8-9 0-0	10 Re 0R 0 2 0 1 0 0 0	24 24 2 4 4 5 1	34 nds TOT 4 4 4 5 5 1	Fo PF 2 2 2 2 2 4 0	uls FD 1 3 3 1 6 0	68 TP 14 17 10 5 22 0	AS 4 8 2 0 2 1	7 chn 1 2 1 1 1 1 0	ical ST 0 2 0 0 1 0	Blo BS 3 0 0 0 0 0 0	s::N BA 1 0 2 0 0 1	+/- -5 8 -1 0 11	Shooti 1 st FG% 3PT% FT% 2 nd FG% 3PT% FT% GM FG%	ng By Pe 13-28 3-11 3-4 14-25 4-7 10-13 27-53	eriod 46.49 27.39 759 56.09 57.19 76.99 50.99 38.99
NO. Ni 21 Gi 25 JL 0 Hi 2 M 3 Se 11 Jc 15 Ly	a Tech - 74 lame irrant Basile ustyn Mutts lunter Cattoor IJ Collins iean Pedulla ohn Camden ynn Kidd	F G G G	Min 28:54 38:28 34:00 34:51 34:22 16:47 10:26	Cord: 14 FG M-A 6-10 7-11 3-10 2-5 6-13 0-1 3-3	-9 (4-8 3P M-A 2-3 0-1 3-7 0-1 2-6 0-0 0-0	FT M-A 0-0 3-3 1-3 1-2 8-9 0-0 0-0 0-0	10 10 Re 0 0 2 0 1 0 0 0 0 0 0 0 0 0 0 0 0 0	24 24 2 4 2 4 4 5 1 5	34 nds TOT 4 4 4 5 5 1 5	Fo PF 2 2 2 2 4 0 0	uls FD 1 3 3 1 6 0 0	68 TP 14 17 10 5 22 0 6	AS 4 8 2 0 2 1 2	7 schn 1 2 1 1 1 1 0 1	ST 0 2 0 1 0 1 1	Blo BS 3 0 0 0 0 0 0 0	s::N BA 1 0 2 0 0 1 0	+/- -5 8 -1 0 11 8	Shooti 1 st FG% 3PT% FT% 2 nd FG% 3PT% FT% GM FG% 3PT% FT%	ng By Pe 13-28 3-11 3-4 14-25 4-7 10-13 27-53 7-18	eriod 46.49 27.39 759 56.09 57.19 76.99 50.99 38.99 76.59
No. Ni 21 Gi 25 Ju 0 Hi 2 M 3 Se 11 Jo 15 Ly 34 M	a Tech - 74 lame Grant Basile ustyn Mutts lunter Cattoor NJ Collins iean Pedulla ohn Camden ynn Kidd tylyjael Poteal	F G G G	Min 28:54 38:28 34:00 34:51 34:22 16:47 10:26	Cord: 14 FG M-A 6-10 7-11 3-10 2-5 6-13 0-1 3-3	I-9 (4-8 3P M-A 2-3 0-1 3-7 0-1 2-6 0-0 0-0 0-0 0-0	FT M-A 0-0 3-3 1-3 1-2 8-9 0-0 0-0 0-0	10 10 0R 0 2 0 1 0 0 0 0 0 0 0 0 0	24 24 2 4 4 5 1 5 1	34 nds TOT 4 4 4 5 5 1 5 1 5 1	Fo PF 2 2 2 2 4 0 0 0	uls FD 1 3 3 1 6 0 0	68 14 17 10 5 22 0 6 0	AS 4 8 2 0 2 1 2	7 echn 1 2 1 1 1 1 0 1 0	ST 0 2 0 1 0 1 1	Blo BS 3 0 0 0 0 0 0 0	s::N BA 1 0 2 0 0 1 0	+/- -5 8 -1 0 11 8	Shooti 1 st FG% 3PT% FT% 2 nd FG% 3PT% FT% GM FG% 3PT% FT%	ng By Pe 13-28 3-11 3-4 14-25 4-7 10-13 27-53 7-18 13-17	eriod 46.4% 27.3% 75% 56.0% 57.1% 76.9% 50.9% 38.9% 76.5%
Totals /irginia NO. Ni 21 Gi 25 Ju 0 Hi 2 M 3 Se 11 Jc 15 Ly 34 M Team	a Tech - 74 lame Grant Basile ustyn Mutts lunter Cattoor NJ Collins iean Pedulla ohn Camden ynn Kidd tylyjael Poteal	F G G G	Min 28:54 38:28 34:00 34:51 34:22 16:47 10:26	cord: 14 FG M-A 6-10 7-11 3-10 2-5 6-13 0-1 3-3 0-0	I-9 (4-8 3P M-A 2-3 0-1 3-7 0-1 2-6 0-0 0-0 0-0 0-0	FT M-A 0-0 3-3 1-3 1-2 8-9 0-0 0-0 0-0 0-0	10 Re OR 0 2 0 1 0 0 0 0 0 0 0 0 0 0 0 0 0	24 bou DR 4 2 4 4 5 1 5 1 2	34 nds TOT 4 4 4 4 5 5 1 5 1 5 1 2	Fo PF 2 2 2 2 4 0 0 0	uls FD 1 3 1 6 0 0 0 0	68 14 17 10 5 22 0 6 0 0 0	AS 4 8 2 0 2 1 2 0 1 9	7 echn 1 2 1 1 1 1 0 1 0 1 8	ST 0 2 0 1 0 1 0 1 0 4	Blo BS 3 0 0 0 0 0 0 0 0 0 0 3	Cks BA 1 0 2 0 0 1 0 0 1 0 0 4	+/- -5 8 -1 0 11 8 1	Shooti 1 st FG% 3PT% FT% 2 nd FG% 3PT% FT% GM FG% 3PT% FT%	ng By Pe 13-28 3-11 3-4 14-25 4-7 10-13 27-53 7-18 13-17	eriod 46.49 27.39 759 56.09 57.19 76.99 50.99 38.99 76.59

0443	TIORICS	Pointe from	Cave	Hokies	Deale dila	. D		
o (ast op. op)	(on the billion on				Period by	/ Per	100 2	coring
- (/	- \/	Turnovers	6	10		1st	2nd	TOT
7(2 nd 6:42)	5(1st 15:11)	Paint	36	40	-			
	0	Second Chance	10	2	Cavs	30	38	68
:	3	Fast Breaks	8	7	Helder	~~	10	74
00:00	37:23	Bench	10	6	Hokies	32	42	/4
	0 (1 st 20:00) 7(2 nd 6:42)	0 (1 st 20:00) 10 (2 nd 8:19) 7(2 nd 6:42) 5(1 st 15:11) 0 3	Points from 0 (1st 20:00) 10 (2 nd 8:19) 7(2 nd 6:42) 5(1 st 15:11) 0 3 Points from Turnovers Second Chance 3 Fast Breaks	Points from Caves 0 (1 st 20:00) 10 (2 nd 8:19) Turnovers 6 7(2 nd 6:42) 5(1 st 15:14) Paint 36 0 0 Second Chance 10 3 Fast Breaks 8	Points from Cave Hokies 0 (1 st 20:00) 10 (2 nd 8:19) Turnovers 6 10 7(2 nd 6:42) 5(1 st 15:11) Paint 36 40 0 0 Second Chance 10 2 3 Fast Breaks 8 7	O (1 st 20:00) IO (2 ^{od} 8:19) Points from Cavs Hokies Period by 7(2 nd 6:42) 5(1 st 15:11) Paint 36 40 Cavs 3 Fast Breaks 8 7 Hokies Hokies Hokies	Points from Cases Hokkes Period by Period 0 (1 st 20:00) 10 (2 ^{std} 8:19) Throwers 6 10 7(2 ^{std} 6:42) 5(1 ^{st1} 15:11) Paint 36 40 1st 0 Second Chance 10 Zases 7 Hokkes 2 3 Fast Breaks 8 7 Hokkes 2	Points from Cass Hokes Period by Period Sr 0 (1 st 20:00) 10 (2 ^{std} 8:19) Throwers 6 10 7(2 ^{std} 6:42) 5(1 ^{st1} 15:11) Paint 36 40 1st 2nd 0 Second Chance 10 2 3 8 A 3 Fast Breaks 8 7 Hokes 2 4

GAME 22 - NO. 8 VIRGINIA 63, NO. 22 NC STATE 50 Game Time: 9:00 PM Game Duration: 1:56 Attendance: 14,070 etball Box Score - Final Offic NC State at Virginia 02/07/23 John Paul Jones Arena, Charlottesville No. 8 Virginia vs No. 22 N.C. State Men's Basketball NC44 Officials: Roger Ayers, Jamie Luckie, Jeffrey Clark NC State - 50 19-6 (9-5) FG M-A 3P M-A Shooting By Period
 FG
 3P
 FT
 Rebounds
 Foul M

 MA
 NO
 NO
 NO
 PF
 FD

 0-1
 0.0
 0.0
 1
 8
 9
 3
 0

 0-1
 0.0
 0.3
 3
 6
 4
 0
 2
 1
 6

 2-10
 1.1
 2
 0.2
 0.2
 1
 6
 1
 1

 2-11
 470
 0.2
 2
 6
 1
 1
 1
 0
 2
 6
 1
 1
 1
 0
 2
 3
 3
 1
 1
 1
 1
 0
 2
 3
 3
 1
 1
 1
 1
 0
 0
 3
 3
 1
 1
 1
 1
 1
 1
 2
 3
 3
 1
 1
 1
 1
 1
 1
 1
 1
 1
 1
 1
 1
 1
 1
 1
 1
 1
 1
 <t FI Rebounds Fouls TP AS TO ST Blocks NO. Name Min 0 0 8 1 19 4 5 6 18 1 0 0 0 0 0 0 0 0 0 0 0 0
 Image: Constraint of the second sec 1st FG% 8-31 25.8% 23 Greg Gantt 30 D.J. Burns Jr. F 23:46 F 21:19 3PT% FT% 2-12 2-3 16.7% 66.7% -3 -9 -13 -15 -13 -9 -5 1 0 Terquavion Smith 1 Jarkel Joiner 14 Casey Morsell 24 Ernest Ross G 40:00 d FG% 11-26 42.3% G 38:58 G 37:51 18:34 3PT% 6-15 FT% 2-4 40.0% 50% MFG% 19-57 3PT% 8-27 FT% 4-7 33.3% 29.6% 57.1% GM FG% 21 Ebenezer Dowuona 16:21 10 Breon Pass 4 LJ Thomas 02:20 00:51 Dead Ball Rebounds: 3.0
 2
 0
 0
 0

 19-57
 8-27
 4-7
 13
 24
 37
 19
 10
 50
 12
 12
 4
 8
 3
 -13
 Technical Fouls::NON
 ord: 18-4 (10-3)

 FG
 3P
 FT
 Rebounds
 Fouls

 M-A
 M-A
 OR
 DR
 TOT
 PF
 FD
 Virginia - 63 Fouls TP AS TO ST Blocks Shooting By Period +/-NO. Name Min FG% 13-25 52.0%
 M-A
 OR
 OR
 DOT

 0-0
 6-6
 2
 3
 5

 0-1
 0-0
 1
 2
 3

 0-1
 4-5
 0
 2
 2

 0-0
 3-5
 0
 3
 3

 0-1
 2-2
 0
 2
 2

 0-0
 3-5
 0
 3
 3

 0-1
 2-2
 0
 2
 2

 0-0
 4-6
 0
 6
 6

 2-5
 0-0
 1
 3
 4

 0-0
 -0
 2
 4
 6

 Image: No.
 Image: 6-12 2-3 1-4 1 Jayden Gardner 5 Ben Vander Plas F 32:13 F 19:05 3PT% FT% 1-3 7-9 33.3% 77.8% 0 3 2 1 0 3 3 5 1 1 3 6 1 0 0 0 18 4 6 15 2 10 8 0 15 -3 14 13 1 16 11 0 Kihei Clark G 35:49 d FG% 8-22 36.4% G 33:49 1-4 G 33:04 6-11 G 22:56 0-5 26:30 3-5 28:11 3-7 2 Reece Beekman 4 Armaan Franklin 3PT% FT% 1-5 12-15 20.0% 80%

02:12 0-0 0-0 0-0 0 -2 2 4 6 0 0 21-47 2-8 19-24 6 25 31 10 19 63 14 5 7 3 8 13

	NCS	UVA	Points from	NCC	UVA				
Biggest lead	4 (48147-50)	20 (2 nd 18:37)		NCS	UVA	Period	by Pe	eriod S	Scoring
			Turnovers	4	17		1st	2nd	TOT
Best Scoring Run	6(2 nd 15:01)	8(1 st 0:39)	Paint	12	32				
Lead Changes		2	Second Chance	11	6	NCS	20	30	50
Times Tied		2	Fast Breaks	2	9	UVA	34	29	63
Time with Lead	00:43	37:57	Bench	0	18	UVA	34	29	63

Team

Totals

Team

Totals

21 Kadin Shedrick

11 Isaac McKneely 13 Ryan Dunn

GAME 23 - NO. 8 VIRGINIA 69, DUKE 62

С	aa						N.C	. Ce	ntral Lines	at Vi Arena Deshe	rgini Chart	a	la la		~	F-/1-				Game Atten	Time: 9:001 Duration: 1: dance: 13:2
c	Central - 61		P.	ecord: D											Cr.	nciars	choge	r Alyers		r Hansin,	Scol, Arbog
	. Name		Min	FG M-A	3P M-A	FT M-A	Ret	xoun		F FD	TP	AS	то	ST	Blo	CKS BA	+/-	(8)	Shooti FG%	ng By P 10-29	eriod 34.5%
2	Kris Monroe	F		0-7	0-4	0-0				1 0	0	Û	2	D	0	1	-6	1	3PT%	4.13	30.8%
35	Brendan Medlev-Bacon			2-5	0-4	2-3				3 2	6	1	0	D	1	D	-10		FT%	6-10	60%
5	Justin Wright	G		7-13	3-3	3-4				2 3	90	1	2	2	o i	0	-5	200	FG%	12-24	50.0%
11	Marque Maultaby	G		1-3	1-2	0-0				1 0	3	1	1	D	0	D	-2	~	3PT%	4-6	66.7%
21	Eric Boone	0		7.9	1.1	3-5				* u > 6	18	3	3	3	ŏ	1	-7		FT%	3-4	75%
52	Devin Butts		19:37	2-8	2-5	0-0				1 0	6	0	D	D	0	D	-9	GN	IFG%	ZZ-53	41.5%
44	Dan Oladapo		20:01	0-3	0-0	1-2				2 1	1	Ũ	D	n	õ	1	-7		3PT%	8-19	42.1%
D	Fred Cleveland Jr.		03:13	0-1	0-1	0-0				2 0	0	1	D	D	ŏ	D	-5		FT%	9-14	84.3%
10	Devin Gordon		18:25	2-5	1-3	0-0				2 0	5	0	D	1	3	1	-4		Dead	Ball Reb	ounds: 1,0
23			04:23	1-1	0-0	0-0				2 0	2	1	D	D	0	D.	-1				
1	Ja'Darius Harris		01:49	0-0	0-0	0-0	0	c	D (0 0	0	0	D	D	0	D	-4				
Гса	m		1				1	3	4		0		0								
Tot				22-53	0.10	0.44			27 2	5 12	61	8	ß	6	4		10				
				22-55	0-13	9-14	8	19 .	21 2	5 12	61		-	-	4	4 16: N	-12 ЮNE				
inai	nia • 73		R	cord: 1	-	9-14	8	19 .	21 2	5 12	61		-	-	i Fou						
irgi	nia - 73		R		-	9-14 FT				5 12		T	och	nica	Fou		IONE		Shoot	ng By P	enloci
-	nia • 73 . Name		R	cord: 1	-0		R	ebou			3 70	T	och	nica	Fou	ile; N			Shooti FG%	ng By P 9-22	eriod 40.9%
-		F	Min	FG	-0 3P	FT	R	ebou	inds	Foul	TF	T	och	nica	Bk	ile: N	IONE				
	Name	F	Min 19:41	FG M-A	-0 3P M-A	FT M-A	Re	ebou DR	inds TOT	Foul PF F	3 TF	AS	och TC	sT	Bla	ike; N ocks BA	юле +/-	1 st	FG% 3PT% FT%	9-22	40.9%
	. Name Jayden Gardner		Min 19:41 27:15	FG M-A 0-4	-0 3P M-A 0-0	FT M-A 3-5	Re OR 4	ebou DR 5	inds TOT 9	Foul PFF	3 10	AS	ochi TC	sT 0	Bld BS	uke: N Docks BA	+/-	1 st	FG% 3PT% FT% FG%	9-22 6-12 14-16 11-25	40.9% 50.0% 87.5% 44.0%
1	. Name Jaydon Gardnor Kadin Shodrick	F	Min 19:41 27:15 34:08	Ecord: 1 FG M-A 0-4 3-6	-0 3P M-A 0-0 0-1	FT M-A 3-5 4-4	R (08)	ebou DR 5	nds TOT 9 7	Foul PF F 0 4 3 4	3 10 9	AS	ochi TC 0	ST 0 2	Bld BS 0 2	ile: N Docks BA 1 1	+/- -1 8	1 st	FG% 3PT% FT% FG% 3PT%	9-22 6-12 14-16 11-25 5-13	40.9% 50.0% 87.5% 44.0% 38.5%
1 21 0	. Name Jaydon Gardnor Kadin Shodrick Kihoi Clark	F	Min 19:41 27:15 34:08 26:05	FG M-A 0-4 3-6 3-9	-0 3P M-A 0-0 0-1 2-6	FT M-A 3-5 4-4 1-4	R (08)	ebou DR 5 5 2	inds TOT 9 7 2	Foul PF F 0 4 3 4 1 4	3 10 9	0 2 5	TC 0 0 2	0 2 0	Bla BS 0 2 0	BA 1 1	+/- -1 8 1'	1 st 2 ^{nc}	FG% 3PT% FT% \$PG% 3PT% FT%	9-22 6-12 14-16 11.25 5-13 8-14	40.9% 50.0% 67.5% 44.0% 38.5% 57.1%
1 21 0 2	Name Jaydon Gardnor Kadin Shodrick Kihoi Clark Roboc Booliman	F G G	Min 19:41 27:15 34:08 26:05 34:52 22:42	FG M-A 0-4 3-6 3-9 3-7	3 P M-A 0-0 0-1 2-6 2-3	FT M-A 3-5 4-4 1-4 2-2	Re OR 4 2 0	ebou DR 5 2 3	1005 101 9 7 2 3	Foul PF F 0 4 3 4 1 4 3 2	3 10 9 10 21	0 2 5	TC 0 0 2 4	0 2 0 1	Bla BS 0 2 0 0	BA 1 1 1 0	+/- -1 8 1' 0	1 st 2 ^{nc}	FG% 3PT% FT% FG% 3PT% FT% FT%	9-22 6-12 14-16 11-25 5-13 8-14 20-47	40.9% 50.0% 87.5% 44.0% 38.5% 57.1% 42.6%
1 21 0 2 4	Name Jaydon Gardnor Kadin Shodrick Kihoi Clark Reoce Booleman Armaan Frankin	F G G	Min 19:41 27:15 34:08 26:05 34:52	Cord: 1 FG M-A 0-4 3-6 3-9 3-7 5-9	0 3P M-A 0-0 0-1 2-6 2-3 4-7	FT M-A 3-5 4-4 1-4 2-2 7-8	Re OR 4 2 0 1	5 5 2 3	nds TOT 9 7 2 3 4	Foul PF F 0 4 3 4 1 4 3 2 1 7	3 10 9 10 10	0 2 5 1 5	ochi Cochi CO CO CO CO CO CO CO CO CO CO	0 2 0 1 0	Bla B8 0 2 0 0 0	BA 1 1 1 0 0	+/- -1 8 1' 9 10	1 st 2 ^{nc}	FG% 3PT% FT% 3PT% FT% FG% 3PT%	9-22 6-12 14-16 11-25 5-13 8-14 20-47 11-25	40.9% 50.0% 67.5% 44.0% 38.5% 57.1% 42.6% 41.0%
1 21 0 2 4 11 5	Name Jaydon Gardnor Kadin Shedrick Kihei Clark Rosce Beelvman Armaan Franklin Isaas MaKnooly Ben Vandor Plas	F G G	Min 19:41 27:15 34:08 26:05 34:52 22:42	FG M-A 0-4 3-6 3-9 3-7 5-9 1-4	0 3P M-A 0-0 0-1 2-6 2-3 4-7 1-4	FT M-A 3-5 4-4 1-4 2-2 7-8 0-0	Re 08	5 5 2 3 3	nds TOT 0 7 2 3 4 1	Foul PF F 0 4 3 4 1 4 3 2 1 7 1 0	3 10 10 21 3 7	AS 0 2 5 1 0 2 2 5 1 0 2	ochi 0 0 2 4 0 1	0 2 0 1 0	Bla B8 0 2 0 0 0 1	BA 1 1 1 0 0 0	+/- -1 8 1' 9 10 4	1 st 2 ^{nc}	FG% 3PT% FG% 3PT% FT% FG% 3PT% FT%	9-22 6-12 14-16 11-25 5-13 8-14 20-47 11-25 22-30	40.9% 50.0% 67.5% 44.0% 38.5% 57.1% 42.6% 41.0% 73.3%
1 21 2 2 4 11	Name Jaydon Gardhor Kadin Shotrick Kihei Clark Roose Beelman Armaan Franklin Jease MaKnooly Bon Vander Plas Francisco Caffaro	F G G	Min 19:41 27:15 34:08 26:05 34:52 22:42 22:52	ecard: 1 FG M-A 0-4 3-6 3-9 3-7 5-9 1-4 2-5	0 3P M-A 0-0 0-1 2-6 2-3 4-7 1-4 2-4	FT M-A 3-5 4-4 1-4 2-2 7-8 0-0 1-2	Re 08	5 5 2 3 3 1 2	nds TOT 9 7 2 3 4 1 2	Foul PF F 0 4 3 4 1 4 3 2 1 7 1 7 1 7 1 7	3 10 10 21 3 7 10	AS 0 2 5 1 0 2 2 5 1 0 2	TC 0 2 4 0 1 0	ST 0 2 0 1 0 1 0	Blic BS 0 2 0 0 1 1	BA BA 1 1 1 0 0 0	+/- -1 8 1 ⁻ 9 10 4 10	1 st 2 ^{nc}	FG% 3PT% FG% 3PT% FT% FG% 3PT% FT%	9-22 6-12 14-16 11-25 5-13 8-14 20-47 11-25 22-30	40.9% 50.0% 67.5% 44.0% 38.5% 57.1% 42.6% 41.0% 73.3%
NO 1 21 0 2 4 11 5 22 10	Name Jaydon Gardhon Kadin Shothick Kihoi Clark Resce Beckman Armaan Franklin Jease McKnooly Bon Vandor Plas Francisco Coffaro Taine Murray	F G G	Min 19:41 27:15 34:08 26:05 34:52 22:42 22:52 10:12	FG M-A 0-4 3-6 3-9 3-7 5-9 1-4 2-5 3-3	0-0 0-0 0-1 2-6 2-3 4-7 1-4 2-4 0-0	FT M-A 3-5 4-4 1-4 2-2 7-8 0-0 1-2 4-5	Re 08 4 2 0 1 0 1 0 1	ebou 5 5 2 3 3 1 2 3	100 100 100 100 100 100 100 100 100 100	Foul PF F 0 4 3 4 1 4 3 2 1 7 1 0 1 1 2 3	3 10 10 21 3 7 10	AS 02 5 1 02 1 02 1 02	TC 0 2 4 0 1 0	ST 0 2 0 1 0 1 0 1 0	Blc B8 0 2 0 0 1 1 1 0	BA 1 1 0 0 0 1 0	+/- -1 8 1 ⁻ 9 10 4 10 7	1 st 2 ^{nc}	FG% 3PT% FG% 3PT% FT% FG% 3PT% FT%	9-22 6-12 14-16 11-25 5-13 8-14 20-47 11-25 22-30	40.9% 50.0% 67.5% 44.0% 57.1% 42.6% 41.0% 73.3%
NO 1 21 0 2 4 11 5 22 10 [ea	Name Jayden Gardher Kadin Shedrick Kihel Clark Resse Boolman Arriaan Franklin Isaae McKnooly Bon Vander Plas Francisso Caffaro Taine Murray m	F G G	Min 19:41 27:15 34:08 26:05 34:52 22:42 22:52 10:12	FG M-A 0-4 3-6 3-9 3-7 5-9 1-4 2-5 3-3	0 3P M-A 0-0 0-1 2-6 2-3 4-7 1-4 2-4 0-0 0-0	FT M-A 3-5 4-4 1-4 2-2 7-8 0-0 1-2 4-5 0-0	Re CR 4 2 0 0 1 0 1 0 1 0 2	ebou DR 5 5 2 3 3 1 2 3 1 2 3 1 2 3 1 0	1 1 2 1 2 1 2 1 2 1 2 1 2 1 2 1 2 1 2 1	Foul PF F 0 4 3 4 1 4 3 2 1 7 1 0 1 1 2 3	B TF 3 10 9 11 21 3 7 10 0 0 0	AS	TC och TC 0 0 2 4 0 1 0 0 1 0 1 0 0 1 1	ST 0 2 0 1 0 1 0 1 0	Blc B8 0 2 0 0 1 1 1 0	BA 1 1 0 0 0 1 0	+/- -1 8 1 ⁻ 9 10 4 10 7	1 st 2 ^{nc}	FG% 3PT% FG% 3PT% FT% FG% 3PT% FT%	9-22 6-12 14-16 11-25 5-13 8-14 20-47 11-25 22-30	40.9% 50.0% 67.5% 44.0% 57.1% 42.6% 41.0% 73.3%
NO 1 21 0 2 4 11 5 22	Name Jayden Gardher Kadin Shedrick Kihel Clark Resse Boolman Arriaan Franklin Isaae McKnooly Bon Vander Plas Francisso Caffaro Taine Murray m	F G G	Min 19:41 27:15 34:08 26:05 34:52 22:42 22:52 10:12	FG M-A 0-4 3-6 3-9 3-7 5-9 1-4 2-5 3-3 0-0	0 3P M-A 0-0 0-1 2-6 2-3 4-7 1-4 2-4 0-0 0-0	FT M-A 3-5 4-4 1-4 2-2 7-8 0-0 1-2 4-5 0-0	Re OR 4 2 0 0 1 0 0 1 0 0 1 0 2	ebou DR 5 5 2 3 3 1 2 3 1 2 3 1 2 3 1 0	1 1 2 1 2 1 2 1 2 1 2 1 2 1 2 1 2 1 2 1	Foul PF F 0 4 3 4 1 4 3 2 1 7 1 7 1 7 1 7 1 7 1 7 1 7 1 7	B TF 3 10 9 11 21 3 7 10 0 0 0	As As As As 1 0 2 5 1 0 2 1 0 2 1 0 1 1 0 2 1 1 0 2 1 0 1 0 1 1 1 1 1 1 1 1 1 1 1 1 1	TC o chi o o o o o o o o	ST 0 2 0 1 0 0 1 0 0 1 0 0 1 0 0	Bl/c BS 0 2 0 0 1 1 1 0 0	BA 1 1 1 0 0 0 1 0 4	+/- -1 8 1 ⁻ 9 10 4 10 7 2 12	1 st 2 ^{nc}	FG% 3PT% FG% 3PT% FT% FG% 3PT% FT%	9-22 6-12 14-16 11-25 5-13 8-14 20-47 11-25 22-30	40.9% 50.0% 67.5% 44.0% 57.1% 42.6% 41.0% 73.3%
NO 1 21 0 2 4 11 5 22 10 [ea	Name Jaydon Gardhor Kadin Shodrick Kithol Clark Reose Beckman Armaan Frankin Ibaas MeKnooly Ben Vlander Plas Francisco Caffaro Traine Murray m	F G G	Min 19:41 27:15 34:08 26:05 34:52 22:42 22:52 10:12 02:13	FG M-A 0-4 3-6 3-9 3-7 5-9 1-4 2-5 3-3 0-0 20-47	0 3P M-A 0-0 0-1 2-6 2-3 4-7 1-4 2-4 0-0 0-0 11-25	FT M-A 3-5 4-4 1-4 2-2 7-8 0-0 1-2 4-5 0-0 22-3	Re or	2 DR 5 5 2 3 3 1 4 3 1 0 27	nds TOT 9 7 2 3 2 1 2 2 1 2 2 1 2 2 37	Foul PF F 0 4 3 4 1 4 3 2 1 7 1 (1 1 2 3 0 (12 2	 TF 3 10 9 10 110 9 110 11	T AS 0 1 2 5 1 5 1 0 2 1 1 0 1 1 7 0 1 7 1 7 0 1 7 1 7 0 1 7 1 7	TC 0 0 2 4 0 1 0 0 0 1 8 ech	ST 0 2 0 1 0 0 1 0 0 1 0 0 4 0	Bld BS 0 2 0 0 1 1 0 0 4 Four	BA 1 1 1 1 0 0 0 0 1 0 0 0 1 1 0 0 0 1 1 0 0 0 1 1 0 0 0 1 1 1 0 0 0 0 1	+/- -1 8 1 ⁻ 9 10 4 10 7 2 12 (2)NE	1 st 2 ^{nc}	FG% 3PT% FG% 3PT% FT% FG% 3PT% FT%	9-22 6-12 14-16 11-25 5-13 8-14 20-47 11-25 22-30	40.9% 50.0% 67.5% 44.0% 57.1% 42.6% 41.0% 73.3%
1 21 2 4 11 5 22 10 Tot	Name Jaydon Gardnor Kadin Shoatick Kihol Clark Rosce Boolsman Avrean Franklin Isaac MeKnooly Bon Vander Plas Francisco Caffaro Taine Murray m Als	GGG	Min 19:41 27:15 34:08 26:05 34:52 22:42 22:52 10:12 02:13	200ard: 1 FG M-A 0-4 3-6 3-9 3-7 5-9 1-4 2-5 3-3 0-0 20-47	0 3P M-A 0-0 0-1 2-6 2-3 4-7 1-4 2-4 0-0 0-0 11-25 P	FT M-A 3-6 4-4 1-4 2-2 7-8 0-0 1-2 4-5 0-0 22-30	Re CR CR 4 2 0 1 0 1 0 1 0 1 0 1 0 1 0 1 0 1 0 1 0 1 0 0 1 0 0 1 0 0 0 0 0 0 0 0 0 0	2 DR 5 5 2 3 3 1 4 3 1 0 27	1 1 2 1 2 1 2 1 2 1 2 1 2 1 2 1 2 1 2 1	Foul PF F 0 4 3 4 1 4 3 2 1 7 1 (1 1 2 3 0 (12 2	 TF 3 10 9 10 110 9 110 11	T AS 0 1 2 5 1 5 1 0 2 1 1 0 1 1 7 0 1 7 1 7 0 1 7 1 7 0 1 7 1 7	TC 0 0 2 4 0 1 0 0 0 1 8 ech	ST 0 2 0 1 0 0 1 0 0 1 0 0 4 0	Bla BS 0 2 0 0 1 1 1 0 0 4	BA 1 1 1 1 0 0 0 0 1 0 0 0 1 1 0 0 0 1 1 0 0 0 1 1 0 0 0 1 1 1 0 0 0 0 1	+/- -1 8 1 ⁻ 9 10 4 10 7 2 12 (2)NE	1 st 2 ^{nc}	FG% 3PT% FG% 3PT% FT% FG% 3PT% FT%	9-22 6-12 14-16 11-25 5-13 8-14 20-47 11-25 22-30	40.9% 50.0% 67.5% 44.0% 38.5% 57.1% 42.6% 41.0%
NO 1 21 0 2 4 11 5 22 10 10 10 10 10 10 10 10 10 10 10 10 10	Name Jayden Gardher Kadin Shedriek Kihol Clark Krisan Franklin kease Mek'neely Ben Vander Plas Francisso Caffars Trane Murray m als Sest lead 2 (1 *11	F G G G 9:04)	Min 19:41 27:15 34:08 26:05 34:52 22:42 22:52 10:12 02:13	scard: 1 FG M-A 0-4 3-6 3-9 3-7 5-9 1-4 2-5 3-3 0-0 20-47 UVA ** 7:08	0 3P M-A 0-0 0-1 2-3 4-7 1-4 2-4 0-0 0-0 111-25 P T T	FT M-A 3-55 4-4 1-4 2-2 7-8 0-0 1-2 4-5 0-0 22-3 voints	Re CR CR 4 2 0 1 0 1 0 1 0 1 0 1 0 1 0 1 0 1 0 1 0 1 0 0 1 0 0 1 0 0 0 0 0 0 0 0 0 0	2 DR 5 5 2 3 3 1 4 3 1 0 27	Inds TOT 9 7 2 3 4 1 2 1 2 37 NCC 10	Foul PF F 0 4 3 4 1 4 3 2 1 7 1 7 1 7 1 7 1 7 1 7 1 7 1 7	 TF 3 10 9 10 110 9 110 11	T AS 0 1 2 5 1 5 1 0 2 1 1 0 1 1 7 0 1 7 1 7 0 1 7 1 7 0 1 7 1 7	5 TC 0 0 2 4 0 1 1 0 0 0 1 1 5 6 chi 5 d by	ST 0 2 0 1 0 0 1 0 0 1 0 0 4 0	Bld BS 0 2 0 0 1 1 0 0 4 Four	BA 1 1 1 0 0 0 1 0 0 0 4 8 5 corr 5 5 corr 5 5 corr 5 5 corr 5 5 6 7 1 1 1 1 1 1 1 1 1 1 1 1 1 1 1 1 1 1	+/- -1 8 1 ⁻ 9 10 4 10 7 2 12 12 12 12 12 12 12	1 st 2 ^{nc}	FG% 3PT% FG% 3PT% FT% FG% 3PT% FT%	9-22 6-12 14-16 11-25 5-13 8-14 20-47 11-25 22-30	40.9% 50.0% 67.5% 44.0% 57.1% 42.6% 41.0% 73.3%
10 121 22 4 11 5 22 10 10 10 10 10 10 10 10 10 10	Name Jaydon Gardnor Kadin Shoatick Kihol Clark Rosce Boolsman Avrean Franklin Isaac MeKnooly Bon Vander Plas Francisco Caffaro Taine Murray m Als	F G G G 9:04)	Min 19:41 27:15 34:08 26:05 34:52 22:42 22:52 10:12 02:13	scard: 1 FG M-A 0-4 3-6 3-9 3-7 5-9 1-4 2-5 3-3 0-0 20-47 UVA ** 7:08	0 3P M-A 0-0 0-1 2-6 2-3 4-7 1-4 2-4 0-0 0-0 111-25 P T P T P P P P	FT M-A 3-6 4-4 1-4 2-2 7-8 0-0 1-2 4-5 0-0 22-30	Re on	2 DR 5 5 2 3 3 1 4 3 1 0 27	Inds TOT 9 7 2 3 2 1 2 1 2 37 NCC 10 20	Foul PF F 0 4 3 4 1 4 3 2 1 7 1 7 1 7 1 7 1 7 1 7 1 7 1 7	TF 3 100 9 110 9 100 100 100 100 10	T AS 0 1 2 5 1 5 1 0 2 1 1 0 1 1 7 0 1 7 1 7 0 1 7 1 7 0 1 7 1 7	5 TC 0 0 0 2 4 0 1 0 0 0 1 1 5 Echu od by 1	ST 0 2 0 1 0 0 1 0 0 1 0 0 1 0 0 1 0 0 1 0 0 1 0 0 1 0 0 0 1 0 0 0 1 0	Bld BS 0 2 0 0 0 1 1 0 0 1 1 0 0 1 1 0 0 1 1 1 0 0 1 1 1 0 0 1 1 1 1 1 1 1 1 1 1 1 1 1	BA 1 1 1 0 0 0 1 0 0 0 4 8 5 corr 5 5 corr 5 5 corr 5 5 corr 5 5 6 7 1 1 1 1 1 1 1 1 1 1 1 1 1 1 1 1 1 1	+/- -1 8 1 ⁻ 10 4 10 7 2 12 12 12 12 12 12 12 12 12 12 12 12 1	1 st 2 ^{nc}	FG% 3PT% FG% 3PT% FT% FG% 3PT% FT%	9-22 6-12 14-16 11-25 5-13 8-14 20-47 11-25 22-30	40.9% 50.0% 67.5% 44.0% 38.5% 57.1% 42.6% 41.0% 73.3%

Lead Changes Times Tied Time with Lear
 automages
 3
 Second Chance
 6
 10
 PLL
 61
 37
 51

 so Tiel
 0
 Fast Breaks
 9
 10
 PLL
 61
 37
 51

 with Lead
 01:5%
 37.08
 Bench
 14
 20
 UNA
 38
 35
 73

GAME 24 - NO. 7 VIRGINIA 61, LOUISVILLE 58

	ад ia - 61		Ba	cord: 20			v	irgi 5/23 K	sketba nia a FC Yur -23 Me	t Lo n! Ce	uis						c	Official	s: Bert Smith, Ja		ance: 11
irgii	lia - 61		neo	FG	3P	FT	P.	bou	nde	Fo	uis	-				Blo	cke		Shooti	ng By Pe	oriod
NO	Name		Min	M-A	M-A	M-A	-	DR		PF		ΤР	AS	то	ST	BS	BA	+/-	1 st FG%	11-31	35.5
1	Javden Gardne	er F	27:45	5-10	0-0	0-0	1	2	3	2	1	10	0	0	1	0	2	4	3PT%	3-12	25.0
5	Ben Vander Pla		35:03	4-11	2-8	0-1	3	8	11	2	1	10	0	1	1	0	0	8	FT%	4-6	66.7
0	Kihei Clark	G	30:59	5-11	1-1	3-5	0	4	4	3	4	14	6	1	0	0	õ	-6	2nd FG%	12-21	57.1
2	Reece Beekma		33:39	0-6	0-4	3-4	0	0	0	1	2	3	2	2	4	1	0	6	3PT%	3-6	50.0
4	Armaan Frankli	in G	30:48	5-8	1-2	3-4	1	4	5	2	4	14	3	1	2	0	1	2	FT%	5-10	50
11	Isaac McKneel	v	27:25	3-4	2-3	0-0	0	1	1	2	0	8	2	1	0	0	0	2	GM FG%	23-52	44.2
13	Ryan Dunn		06:04	0-0	0-0	0-2	1	2	3	2	1	0	1	0	0	0	0	4	3PT%	6-18	33.3
21	Kadin Shedrick		08:17	1-2	0-0	0-0	0	2	2	0	1	2	1	0	0	1	0	-5	FT%	9-16	56.3
								_				•		0							
Tean	n						1	0	1			0		0					Dead	Ball Rebo	ounds: :
Tean Tota				23-52	6-18	9-16	1	0 23	1 30	14	14	0 61	15 T	6	8	2 Foul	3 •••Ni	3 DNE	Dead	Ball Rebo	ounds:
Гota			Rec	cord: 3-	23 (1-14	4)	7	23	30			61	Т	6 echn	ical	Foul	s::N	ONE			
Tota .ouis	ls		Rec				7 Re		30 nds	14 Fo	uls	•		6		_	s::N	-		ng By Pe 9-24	eriod
Tota .ouis	ls ville - 58	F		cord: 3-3	23 (1-14 3P	4) FT	7 Re	23 bou	30 nds	Fo	uls	61	Т	6 echn	ical	Foul	s::N	ONE	Shooti	ng By Pe	eriod 37.5
Tota .ouis NO.	ls ville - 58 Name	F	Min	FG M-A	23 (1-14 3P M-A	4) FT M-A	7 Re OR	23 bou	30 nds TOT	Fo	uls	61 TP	T	6 echn TO	ical ST	Foul Blo BS	S::N CkS BA	-/+	Shooti 1 st FG%	ng By Pe 9-24	
Tota ouis NO. 1	ls ville - 58 Name Mike James		Min 37:26	FG M-A 3-6	23 (1-14 3P M-A 3-4	4) FT M-A 1-2	7 Re OR 0	23 bou DR 2	30 nds тот 2	Fo PF 2	uls FD 2	61 TP 10	T(AS 2	6 echn TO 1	ST 0	Foul Blo BS 0	cks BA 0	+/-	Shooti 1 st FG% 3PT%	ng By Pe 9-24 5-11	eriod 37.5 45.5
NO. 1	ls ville - 58 Name Mike James JJ Traynor	F	Min 37:26 31:20	FG M-A 3-6 4-7	23 (1-14 3P M-A 3-4 1-1	4) FT M-A 1-2 0-0	7 Re OR 0 2	23 bou DR 2 7	30 nds TOT 2 9	Fo PF 2 2	uls FD 2 0	61 TP 10 9	AS	6 echn TO 1 1	ST 0 0	Foul Blo BS 0 1	s::No cks BA 0 0	+/- -6 -7	Shooti 1 st FG% 3PT% FT%	ng By Pe 9-24 5-11 3-4	eriod 37.5 45.5 75
NO. 1 22	Is ville - 58 Name Mike James JJ Traynor Kamari Lands	F	Min 37:26 31:20 33:37	FG M-A 3-6 4-7 1-7	23 (1-14 3P M-A 3-4 1-1 0-1	FT M-A 1-2 0-0 0-0	7 Re OR 0 2 0	23 bou DR 2 7 3	30 nds TOT 2 9 3	Fo PF 2 3	uls FD 2 0 2	61 TP 10 9 2	AS 2 0 1	6 echn 1 1 2	ical ST 0 4	Blo BS 0 1 0	s::N0 cks BA 0 0 0	+/- -6 -7 -1	Shooti 1 st FG% 3PT% FT% 2 nd FG%	ng By Pe 9-24 5-11 3-4 12-26	eriod 37.5 45.5 75 46.2
NO. 1 12 22 24	Is ville - 58 Name Mike James JJ Traynor Kamari Lands Jae'Lyn Withers	F S F	Min 37:26 31:20 33:37 31:13 39:05 07:37	FG M-A 3-6 4-7 1-7 4-11 7-14 0-2	23 (1-14 3P M-A 3-4 1-1 0-1 1-7	4) FT M-A 1-2 0-0 0-0 3-4	7 Re 0R 0 2 0 0 0	23 bou DR 2 7 3 8	30 nds ToT 2 9 3 8 4 1	Fo PF 2 3 2	uls FD 2 0 2 5	61 TP 10 9 2 12	AS 2 0 1 0	6 echn 1 1 2 1	ST 0 4 0	Blo BS 0 1 0 2	s::N0 cks BA 0 0 0 0	+/- -6 -7 -1 -2	Shooti 1 st FG% 3PT% FT% 2 nd FG% 3PT%	ng By Pe 9-24 5-11 3-4 12-26 3-9	eriod 37.5 45.5 75 46.2 33.5 83.5
NO. 1 12 22 24 3	Is ville - 58 Mike James JJ Traynor Kamari Lands Jae'Lyn Withers El Ellis Hercy Miller Sydney Curry	F F s F G	Min 37:26 31:20 33:37 31:13 39:05 07:37 13:21	FG M-A 3-6 4-7 1-7 4-11 7-14 0-2 2-3	23 (1-14 3P M-A 3-4 1-1 0-1 1-7 3-6	4) FT M-A 1-2 0-0 0-0 3-4 4-4	7 Re 0 2 0 0 0 0 0	23 bou DR 2 7 3 8 4	30 nds ToT 2 9 3 8 4 1 2	Fo PF 2 2 3 2 1 2 1 2	uls FD 2 0 2 5 3 0 0	61 TP 10 9 2 12 21	AS 2 0 1 0 3 0 1	6 echn 1 1 2 1 3	ST 0 0 4 0 0 0 0	Blo BS 0 1 0 2 0	s::No BA 0 0 0 1 1 1 0	+/- -6 -7 -1 -2 -5 6 3	Shooti 1 st FG% 3PT% FT% 2 nd FG% 3PT% FT%	ng By Pe 9-24 5-11 3-4 12-26 3-9 5-6	eriod 37.5 45.5 46.2 33.3 83.3 42.0
NO. 1 12 22 24 3 15	Is ville - 58 Mame Mike James JJ Traynor Kamari Lands Jae'Lyn Withers El Ellis Hercy Miller	F F s F G	Min 37:26 31:20 33:37 31:13 39:05 07:37	FG M-A 3-6 4-7 1-7 4-11 7-14 0-2	23 (1-14 3P M-A 3-4 1-1 0-1 1-7 3-6 0-1	4) FT M-A 1-2 0-0 0-0 3-4 4-4 0-0	7 Re 0R 0 2 0 0 0 0 0 0 0 0 0 0 0 0 0	23 bou DR 2 7 3 8 4 1	30 nds ToT 2 9 3 8 4 1 2 0	Fo PF 2 3 2 1 2	uls FD 2 0 2 5 3 0	61 TP 10 9 2 12 21 0 4 0	AS 2 0 1 0 3 0	6 echn 1 1 2 1 3 0 1 0	ST 0 4 0 0 0	Bio BS 0 1 0 2 0 0	s::No cks BA 0 0 0 0 1 1	+/- -6 -7 -1 -2 -5 6	Shooti 1 st FG% 3PT% FT% 2nd FG% 3PT% FT% GM FG%	ng By Pe 9-24 5-11 3-4 12-26 3-9 5-6 21-50	eriod 37.5 45.5 75 46.2 33.3
NO. 1 12 22 24 3 15 21 5 Tean	Is ville - 58 Name Mike James JJ Traynor Kamari Lands Jae'Lyn Withers El Ellis Hercy Miller Sydney Curry Sydney Curry Branon Huntle n	F F s F G	Min 37:26 31:20 33:37 31:13 39:05 07:37 13:21	FG M-A 3-6 4-7 1-7 4-11 7-14 0-2 2-3 0-0	23 (1-14 3P M-A 3-4 1-1 0-1 1-7 3-6 0-1 0-0 0-0	4) FT M-A 1-2 0-0 0-0 3-4 4-4 0-0 0-0 0-0 0-0 0-0	7 Re OR 0 2 0 0 0 0 0 2 0 1	23 bou DR 2 7 3 8 4 1 0 0 0	30 nds ToT 2 9 3 8 4 1 2 0 2	F0 PF 2 2 3 2 1 2 1 1 1	uls FD 2 0 2 5 3 0 0 2 2	61 TP 10 9 2 12 21 0 4 0 0 0	AS 2 0 1 0 3 0 1 0	6 echn 1 1 2 1 3 0 1 0 1 0	ST 0 4 0 0 0 0 0 0	Blo BS 0 1 0 2 0 0 0 0 0 0	s::No cks BA 0 0 0 1 1 0 0 0	+/- -6 -7 -1 -2 -5 6 3 -3	Shooti 1 st FG% 3PT% FT% 2 nd FG% 3PT% FT% GM FG% 3PT% FT%	ng By Pe 9-24 5-11 3-4 12-26 3-9 5-6 21-50 8-20	eriod 37.5 45.5 46.2 33.3 83.3 42.0 40.0 80.0
NO. 1 12 22 24 3 15 21 5	Is ville - 58 Name Mike James JJ Traynor Kamari Lands Jae'Lyn Withers El Ellis Hercy Miller Sydney Curry Sydney Curry Branon Huntle n	F F s F G	Min 37:26 31:20 33:37 31:13 39:05 07:37 13:21	FG M-A 3-6 4-7 1-7 4-11 7-14 0-2 2-3	23 (1-14 3P M-A 3-4 1-1 0-1 1-7 3-6 0-1 0-0 0-0	4) FT M-A 1-2 0-0 0-0 3-4 4-4 0-0 0-0 0-0 0-0 0-0	7 Re 0R 0 2 0 0 0 0 0 0 0 0 0 0 0 0 0	23 bou DR 2 7 3 8 4 1 0	30 nds ToT 2 9 3 8 4 1 2 0	Fo PF 2 2 3 2 1 2 1 2	uls FD 2 0 2 5 3 0 0 2 2	61 TP 10 9 2 12 21 0 4 0	AS 2 0 1 0 3 0 1	6 echn 1 1 2 1 3 0 1 0	ST 0 0 4 0 0 0 0	Blo BS 0 1 0 2 0 0 0 0	s::No BA 0 0 0 1 1 1 0	+/- -6 -7 -1 -2 -5 6 3	Shooti 1 st FG% 3PT% FT% 2 nd FG% 3PT% FT% GM FG% 3PT% FT%	ng By Pe 9-24 5-11 3-4 12-26 3-9 5-6 21-50 8-20 8-10	eriod 37.5 45.5 46.2 33.3 83.3 42.0 40.0 80.0

Biggest lead	10 (2 nd 5:16)			UVA	LOU	Period	by Pe	eriod S	coring
		,	Turnovers	13	5		1st	2nd	TOT
Best Scoring Run	14(2 nd 19:42)	7(2 nd 11:47)	Paint	30	20				
Lead Changes	7		Second Chance	4	6	UVA	29	32	61
Times Tied	4		Fast Breaks	2	0	LOU	26	32	58
Time with Lead	24:31	12:44	Bench	10	4	100	20	32	30

PAGE 9

GM FG% 21-47 44.79

Technical Fouls::NONE

3PT% FT% 2-8 19-24 25.0% 79.2%

Dead Ball Rebounds: 1, 0

GAME 25 - NO. 7 VIRGINIA 57, NOTRE DAME 55

	AA.					No.	/23 Jo	t re Da ohn Pau nia vs N	Jon	es Ar	ena,	Charlo	ottesvil				Offici	als: Pi	at Driscoll, Doug		ance: 14,2 Jeb Hartne
lotre	Dame - 55		Re	FG	-17 (2- 3P	14) FT	Del	oounc	1.	For	de.					DI	cks		Oheed	ng By Pe	e ul e al
	Name		Min	FG M-A	M-A	FI M-A		DR TO	-	PF		TP	AS	то	ST	BIO	BA	+/-	1 st FG%	9-23	39.19
2	Ven-Allen Lubin	F	07:06	0-1	0-0	0-0	0		2	1	0	0	0	0	0	0	1	-6	3PT%	5-15	33.35
14	Nate Laszewski	F	36:08	6-14	2-7	4-4	1	7 8	-	0	3	18	2	0	0	1	1	-1	FT%	2-2	1009
1	JJ Starling	G	14:28	0-2	0-0	0-0	0	1	-	2	1	0	0	2	0	0	0	1	2nd FG%	11-28	39.39
5	Cormac Ryan	G	35:17	3-7	2-6	0-0	0		>	1	0	8	2	0	2	0	0	2	2.00 T C 7.0	2-11	18.2
10	Marcus Hammond	G	28:47	4-6	0-1	2-2	0		5	2	4	10	2	2	0	0	0	3	FT%	6-8	759
23	Dane Goodwin		36:26	5-13	2-7	0-0	0	4 4	4	4	1	12	0	1	2	0	0	-3	GM FG%	20-51	39.2
3	Trey Wertz		26:00	1-5	0-2	2-4	1	2 3	3	1	4	4	5	1	0	0	0	-2	3PT%	7-26	26.9
25	Matt Zona		15:48	1-3	1-3	0-0	1	5 (ŝ	1	1	3	0	1	0	0	0	-4	FT%	8-10	80.08
Tear	n						0	1	1			0		1					Dead	Ball Rebo	ounds: 2
Tota	ls			20-51	7.00	8-10	3	27 3	0	12	14	55	11	8	4	1	2	-2			
i Jla	10			20-51	7-26	8-10	3	21 3	iU	12	14	55		-		<u> </u>	_	_			
	nia - 57		Re	cord: 21	-4 (13-	3)						55		-			s::N	_	Obact	0- 0	and a d
'irgir	nia - 57			cord: 21 FG	-4 (13- 3P	3) FT	Re	boun	ds	Fo	uls	тр		echn	ical	Blo	s::N	_		ng By Pe	
'irgir NO.	nia - 57 Name	F	Min	FG M-A	-4 (13- 3P M-A	3) FT M-A	Re	boun DR T	ds ot	Fo	uls FD	тр	Te	TO	ical ST	Blo	s::N ocks BA	0NE +/-	1 st FG%	10-26	38.5
'irgir NO.	nia - 57 Name Jayden Gardner	F	Min 26:41	Cord: 21 FG M-A 3-8	-4 (13- 3P M-A 0-0	3) FT M-A 2-3	Re OR 4	boun DR T 8	ds ют 12	Fo PF 3	uls FD 4	TP 8	Te AS 2	TO 2	ical ST 0	Blc BS	s::N ocks BA 0	ONE +/- 6			38.5
'irgir NO.	nia - 57 Name	F	Min 26:41 28:35	FG M-A	-4 (13- 3P M-A	3) FT M-A	Re or 4	boun DR T 8	ds ot	Fo PF 3 3	uls FD	тр	Te	TO	ical ST	Blo	s::N ocks BA	0NE +/-	1 st FG% 3PT% FT%	10-26 4-15 5-7	38.5 26.7 71.4
^r irgir NO. 1 5	hia - 57 Name Jayden Gardner Ben Vander Plas		Min 26:41	Cord: 21 FG M-A 3-8 3-8	-4 (13- 3P M-A 0-0 2-6	3) FT M-A 2-3 0-0	Re OR 4	boun DR T 8	ds от 12 4	Fo PF 3	uls FD 4 0	TP 8 8	AS	TO 2	ical ST 0 1	Blc BS 1	s::N bcks BA 0 0	ONE +/- 6 -9	1 st FG% 3PT%	10-26 4-15	38.5° 26.7° 71.4° 34.6°
/irgir NO. 1 5 0	nia - 57 Name Jayden Gardner Ben Vander Plas Kihei Clark	F	Min 26:41 28:35 31:58	Cord: 21 FG M-A 3-8 3-8 4-7	-4 (13- 3P M-A 0-0 2-6 1-2	3) FT M-A 2-3 0-0 6-8	Re or 4 0	boun DR T 8 4 1	ds от 12 4	Fo PF 3 3 2	uls FD 4 0 4	TP 8 8 15	AS 2 1 4	TO 2 1 3	ical ST 0 1	Blc BS 1 1 0	ecks BA 0 0 0	+/- 6 -9 -4	1 st FG% 3PT% FT% 2 nd FG%	10-26 4-15 5-7 9-26	38.59 26.79 71.49 34.69 33.39
/irgir NO. 1 5 0 2	Name Jayden Gardner Ben Vander Plas Kihei Clark Reece Beekman	F G G	Min 26:41 28:35 31:58 36:16	Cord: 21 FG M-A 3-8 3-8 4-7 4-12	-4 (13- 3P M-A 0-0 2-6 1-2 2-5	3) FT M-A 2-3 0-0 6-8 1-2	Re or 4 0 1	boun DR T 8 4 1 3 4	ds or 12 4 1 4	Fo PF 3 3 2 1	uls FD 4 0 4 2	TP 8 15 11	AS 2 1 4 5	TO 2 1 3 0	ical ST 0 1 1 1	Blc BS 1 1 0 0	BA 0 0 0 1	+/- 6 -9 -4 2	1 st FG% 3PT% FT% 2 nd FG% 3PT%	10-26 4-15 5-7 9-26 3-9	38.59 26.79 71.49 34.69 33.39 77.89
/irgir NO. 1 5 0 2 4	Name Jayden Gardner Ben Vander Plas Kihei Clark Reece Beekman Armaan Franklin	F G G	Min 26:41 28:35 31:58 36:16 35:54	Cord: 21 FG M-A 3-8 3-8 4-7 4-12 4-11	-4 (13- 3P M-A 0-0 2-6 1-2 2-5 2-7	3) FT M-A 2-3 0-0 6-8 1-2 2-2	Re or 4 0 0 1 0	boun DR T 8 4 1 3 4 2	ds or 12 4 1 4 4	Fo PF 3 2 1 0	uls FD 4 0 4 2 1	TP 8 15 11 12	AS 2 1 4 5 2	TO 2 1 3 0 0	ical ST 0 1 1 1 0	Blc BS 1 1 0 0 0	0 0 0 0 0 1 0	+/- 6 -9 -4 2 -3	1 st FG% 3PT% FT% 2 nd FG% 3PT% FT%	10-26 4-15 5-7 9-26 3-9 7-9	eriod 38.5% 26.7% 71.4% 34.6% 33.3% 77.8% 36.5% 29.2%
NO. 1 5 0 2 4 21	Nane Jayden Gardner Ben Vander Plas Kihei Clark Reece Beekman Armaan Franklin Kadin Shedrick	F G G	Min 26:41 28:35 31:58 36:16 35:54 10:04	FG M-A 3-8 3-8 3-8 4-7 4-12 4-11 0-0	-4 (13- 3P M-A 0-0 2-6 1-2 2-5 2-7 0-0	3) FT M-A 2-3 0-0 6-8 1-2 2-2 2-2 0-0	Re or 4 0 1 0 1	boun DR T 8 4 1 3 4 2	ds or 12 4 1 4 4 3	Fo PF 3 3 2 1 0 3	uls FD 4 0 4 2 1 0	TP 8 15 11 12 0	AS 2 1 4 5 2 0	TO 2 1 3 0 0 0	ical ST 0 1 1 1 0 1 1	Blc BS 1 1 0 0 0 0	BA 0 0 0 1 0 0	+/- 6 -9 -4 2 -3 5	1 st FG% 3PT% FT% 2 nd FG% 3PT% FT% GM FG%	10-26 4-15 5-7 9-26 3-9 7-9 19-52	38.5° 26.7° 71.4° 34.6° 33.3° 77.8° 36.5°
1 1 5 0 2 4 21 11	Name Jayden Gardner Ben Vander Plas Kihei Clark Reece Beekman Armaan Franklin Kadin Shedrick Isaac McKneely Ryan Dunn	F G G	Min 26:41 28:35 31:58 36:16 35:54 10:04 20:29	FG M-A 3-8 3-8 4-7 4-12 4-11 0-0 1-5	-4 (13- 3P M-A 0-0 2-6 1-2 2-5 2-7 0-0 0-3	3) FT M-A 2-3 0-0 6-8 1-2 2-2 0-0 1-1	Re OR 4 0 1 0 1 1 1	boun DR T 8 4 1 3 4 2 3	ds or 12 4 1 4 4 3 4 3 4	Fo PF 3 3 2 1 0 3 1	uls FD 4 0 4 2 1 0 1	TP 8 15 11 12 0 3	AS 2 1 4 5 2 0 0	TO 2 1 3 0 0 0 0	ical ST 0 1 1 1 0 1 0 1 0	Blc BS 1 1 0 0 0 0 0 0	BA 0 0 0 1 0 0 0 0	ONE +/- 6 -9 -4 2 -3 5 6	1 st FG% 3PT% FT% 2 nd FG% 3PT% FT% GM FG% 3PT% FT%	10-26 4-15 5-7 9-26 3-9 7-9 19-52 7-24	38.5° 26.7° 71.4° 34.6° 33.3° 77.8° 36.5° 29.2° 75.0°

Dimment land	-	-	Points from	UND	UVA	Period	by Pe	eriod S	coring
Biggest lead	2 (2 nd 18:09)	9 (1 st 4:24)	Turnovers	4	3		1st	2nd	TOT
Best Scoring Run	8(2 nd 18:09)	7(1 st 4:24)	Paint	22	14				-
Lead Changes	8		Second Chance	4	3	UND	25	30	55
Times Tied	5		Fast Breaks	6	0	UVA	29	28	57
Time with Lead	01:45	33:40	Bench	19	3	UVA	29	28	5/

GAME 26 - BOSTON COLLEGE 63, NO. 6 VIRGINIA 48

VC	ад								a at B . Conte @E		um, Cl			Mass.		Offi	cials: F	Roger A	vers, Lamar	Atter	uration: 1:4 dance: 8,19
irgin	nia - 48		Rec	ord: 21	5 (13-4	4)										0		loger /	, cunta	ampaon, ou	
				FG	3P	FT	Re	bou	nds	Fo	uls	тр	AS	то	ST	Blo	cks	+/-	Sho	oting By F	eriod
١0.	Name		Min	M-A	M-A	M-A	OR	DR	TOT	PF	FD		70	10	0.	BS	BA	T /-	1 st FG%	8-29	27.6%
1	Jayden Gardner	F	29:15	6-12	0-1	4-4	3	2	5	1	2	16	2	2	1	2	0	-6	3PT	6 1-10	10.0%
5	Ben Vander Plas	F	29:57	3-7	1-3	0-1	1	2	3	2	3	7	1	1	0	0	0	-18	FT%	4-4	100%
0	Kihei Clark	G	35:02	3-11	1-4	0-0	0	1	1	1	1	7	3	1	1	0	3	-15	2nd FG?	11-30	36.7%
2	Reece Beekman	G	32:57	2-8	0-2	2-2	1	1	2	1	2	6	2	2	2	1	1	-8	3PT	% 3-11	27.3%
4	Armaan Franklin	G	28:51	2-10	0-4	0-0	0	3	3	1	0	4	1	1	0	0	0	-17	FT9	2-5	40%
11	Isaac McKneely		25:08	2-8	2-7	0-0	1	3	4	2	1	6	0	1	1	0	0	-8	GM FG?	19-59	32.2%
21	Kadin Shedrick		10:40	1-3	0-0	0-0	3	2	5	1	1	2	0	1	0	1	0	0	3PT	% 4-21	19.0%
			08:10	0-0	0-0	0-2	0	4	4	0	1	0	0	0	0	2	0	-3	ET%	6-9	66.7%
13	Ryan Dunn		00.10	00	00													0	F1%	00	
13 ean	,		00.10	00			3	1	4			0		0				.0		ad Ball Reb	ounds: 1, 0
13 Fean Fota	n		00.10	19-59	4-21	6-9	÷	1 19	4 31	9	11	0 48	9	9	5	6	4	-15			ounds: 1, (
Tean Tota	n			19-59	4-21	6-9	12	19	31			÷	-	9		Fou	IIS::N	-15	De	ad Ball Reb	
ean ota	n Is			19-59	4-21	6-9	12		31		11 Duls	48	т	9 echr	nical	Fou		-15 ONE	De		
ean ota	n Is			19-59 cord: 14 FG M-A	4-21	6-9 0)	12 Re	19 19	31		ouls	÷	-	9		Fou	IIS::N	-15	De	ad Ball Reb oting By F	
osto	n Is In College - 63	F	Rec	19-59 cord: 14- FG	4-21 -15 (8-1 3P	6-9 0) FT	12 Re	19 19	31 inds	Fo	ouls	48	т	9 echr	nical	Fou	ils::N	-15 ONE	De	ad Ball Ret oting By F o 12-23	eriod
ean ota	n Is n College - 63 Name	F	Rec	19-59 cord: 14 FG M-A	4-21 15 (8-1 3P M-A	6-9 0) FT M-A	12 Re OR	19 ebou	31 Inds TOT	FC	ouls FD	48 TP	AS	9 echr	nical ST	Fou Blo BS	IIS::N	-15 ONE +/-	De Sho 1 st FG?	ad Ball Ret oting By F 5 12-23 % 2-6	Period 52.2%
ean ota osto 10 12	n Is In College - 63 Name Prince Aligbe Quinten Post Devin McGlockton	F	Rec Min 22:43 33:05 24:26	19-59 cord: 14- FG M-A 2-5 4-14 2-3	4-21 15 (8-1 3P M-A 1-1 0-4 0-0	6-9 FT M-A 0-0 0-0 2-3	12 Re OR 0	19 bou DR 7 5 3	31 Inds TOT 7 6 5	Fc PF 1 1 4	0 1 2	48 TP 5 8 6	AS 1 3 0	9 rechr 3 4 1	ST 0 0 0	Fou BS 0 1 2	DCks BA 2 3 0	-15 ONE +/- 8	De Sho 1 st FG? 3PT	oting By F 12-23 2-6 2-3	Veriod 52.2% 33.3%
ean osto NO. 10 12	n Is In College - 63 Name Prince Aligbe Quinten Post Devin McGlockton Jaeden Zackery	F	Rec Min 22:43 33:05 24:26 26:28	19-59 cord: 14 FG M-A 2-5 4-14	4-21 3P M-A 1-1 0-4 0-0 2-4	6-9 FT M-A 0-0 2-3 0-0	12 Re OR 0 1 2 1	19 bou DR 7 5 3 0	31 Inds TOT 7 6 5 1	Fc PF	ouls FD 0 1	48 TP 5 8	T AS 1 3 0 4	9 fechr TO 3 4	ST 0 0 0 3	Fou Blo BS 0 1	IIS::N DCks BA 2 3	-15 ONE +/- 8 15	De Sho 1 st FG? 3PT FT?	ad Ball Reb bting By F b 12-23 % 2-6 2-3 b 14-27	Period 52.2% 33.3% 66.7%
iota iota NO. 10 12 21 3	n Is n College - 63 Name Prince Aligbe Quinten Post Devin McGlockton Jaeden Zackery Maki Ashton-Langford	F	Rec Min 22:43 33:05 24:26 26:28 30:40	19-59 cord: 14- FG M-A 2-5 4-14 2-3	4-21 15 (8-1 3P M-A 1-1 0-4 0-0	6-9 FT M-A 0-0 2-3 0-0 2-2	12 0R 0 1 2	19 bou DR 7 5 3	31 Inds TOT 7 6 5	Fc PF 1 1 4 2 1	0 1 2	48 TP 5 8 6	T AS 1 3 0 4 4	9 rechr 3 4 1	ST 0 0 0	Fou BS 0 1 2	DCks BA 2 3 0 0 1	-15 ONE +/- 8 15 14	De Sho 1 st FG? 3PT FT? 2 nd FG?	ad Ball Reb ting By F 12-23 2-6 2-3 14-27 % 4-9	Period 52.2% 33.3% 66.7% 51.9%
osto NO. 10 12 21 3 11	n Is In College - 63 Name Prince Aligbe Quinten Post Devin McGlockton Jaeden Zackery	F F G	Rec Min 22:43 33:05 24:26 26:28	19-59 cord: 14- FG M-A 2-5 4-14 2-3 5-8	4-21 3P M-A 1-1 0-4 0-0 2-4	6-9 FT M-A 0-0 2-3 0-0	12 Re OR 0 1 2 1	19 bou DR 7 5 3 0	31 Inds TOT 7 6 5 1	Fc PF 1 1 4 2	0 50 50 50 1 2 2	48 TP 5 8 6 12	T AS 1 3 0 4	9 echr 3 4 1 1	ST 0 0 0 3	Blo BS 0 1 2 1	DCks BA 2 3 0 0	-15 ONE +/- 8 15 14 19	De Sho 1 st FG? 3PT FT? 2 nd FG? 3PT	ad Ball Ret 12-23 2-6 2-3 14-27 % 4-9 - 3-4	Period 52.2% 33.3% 66.7% 51.9% 44.4%
osto NO. 10 12 21 3 11 00 1	n Is n College - 63 Name Prince Aligbe Quinten Post Devin McGlockton Jaeden Zackery Makai Ashton-Langford Chas Kelley III - J. Bickerstaff	F F G	Rec Min 22:43 33:05 24:26 26:28 30:40 18:08 09:32	19-59 FG M-A 2-5 4-14 2-3 5-8 6-9	4-21 3P M-A 1-1 0-4 0-0 2-4 2-3	6-9 FT M-A 0-0 2-3 0-0 2-2 0-0 0-0 0-0 0-0	12 Re OR 0 1 2 1 0	19 DR 7 5 3 0 6 1 2	31 Inds TOT 7 6 5 1 6 1 6 1 2	Fc PF 1 1 4 2 1	0 FD 0 1 2 2 1 0 1	48 TP 5 8 6 12 16 0 2	T AS 1 3 0 4 4 2 0	9 rechr 3 4 1 1	st 0 0 0 3 2 0 0	Bio BS 0 1 2 1 0	DCks BA 2 3 0 0 1	-15 ONE +/- 8 15 14 19 19 4 -2	De Sha 1 st FG? 3PT FT? 2 nd FG? 3PT FT?	ad Ball Ret 12-23 2-6 2-3 14-27 3-14-27 3-4 2-6 2-3 2-3 2-6 2-3 2-3 2-4 2-3 2-4 2-3 2-4 2-3 2-4 2-3 2-4 2-4 2-4 2-4 2-4 2-4 2-4 2-4	Period 52.2% 33.3% 66.7% 51.9% 44.4% 75%
osto NO. 10 12 21 3 11 00 1 5	n Is n College - 63 Name Prince Aligbe Quinten Post Devin McGlockton Jaeden Zackery Makai Ashton-Langford Chas Kelley III	F F G	Rec Min 22:43 33:05 24:26 26:28 30:40 18:08 09:32 20:00	19-59 FG M-A 2-5 4-14 2-3 5-8 6-9 0-1	4-21 3P M-A 1-1 0-4 0-0 2-4 2-3 0-1	6-9 FT 0-0 0-0 2-3 0-0 2-2 0-0 0-0 1-2	12 Re 0R 1 2 1 0 0 0	19 bou DR 7 5 3 0 6 1	31 Inds TOT 7 6 5 1 6 1 2 2	Fc PF 1 1 4 2 1 2	0 FD 0 1 2 2 1 0	48 TP 5 8 6 12 16 0 2 12	T AS 1 3 0 4 4 2 0 0	9 Fechr 3 4 1 1 1 1	0 0 0 3 2 0	Bio Bio Bio 1 2 1 0 0 1 2 1 0 0 1 2 1 0 1 2 1 0 1 0 1 1 0 1 1 0 1 1 1 1 1 1 1 1	DCks BA 2 3 0 0 1 0	-15 ONE +/- 8 15 14 19 19 4	De De Sho 1 st FG? 3PT FT? 2 nd FG? 3PT FT? GM FG?	ad Ball Ret 12-23 2-6 2-3 14-27 3-14-27 3-4 2-6 2-3 2-3 2-6 2-3 2-3 2-4 2-3 2-4 2-3 2-4 2-3 2-4 2-3 2-4 2-4 2-4 2-4 2-4 2-4 2-4 2-4	Period 52.2% 33.3% 66.7% 51.9% 44.4% 75% 52.0%
osto NO. 10 12 21 3 11 00 1 5	n Is n College - 63 Name Prince Aligbe Quinten Post Devin McGlockton Jaeden Zackery Makai Ashton-Langford Chas Kelley III - J. Bickerstaff	F F G	Rec Min 22:43 33:05 24:26 26:28 30:40 18:08 09:32	19-59 cord: 14- FG M-A 2-5 4-14 2-3 5-8 6-9 0-1 1-1	4-21 3P M-A 1-1 0-4 0-0 2-4 2-3 0-1 0-0	6-9 FT M-A 0-0 2-3 0-0 2-2 0-0 0-0 0-0 0-0	12 Re OR 0 1 2 1 0 0 0 0 0 1 1 2 1 0 0 0 1 1 2 1 0 0 1 1 2 1 0 0 1 1 0 0 1 1 0 1 0 1 0 1 0 0 1 0 1 0 0 0 1 0 0 0 1 0 0 0 0 0 0 0 0 0 0 0 0 0	19 2000 200 200 100 200 100 200 100 200 100 200 100 200 100 200 100 200 100 200 100 200 100 1	31 Inds TOT 7 6 5 1 6 1 2 2 2	Fc PF 1 1 4 2 1 2 0	0 FD 0 1 2 2 1 0 1	48 TP 5 8 6 12 16 0 2 12 2	T AS 1 3 0 4 4 2 0	9 9 TO 3 4 1 1 1 1 1 1 1 1 1 1	st 0 0 0 3 2 0 0	Bio BS 0 1 2 1 0 0 0 0	DCKS BA 2 3 0 0 1 0 0	-15 ONE +/- 8 15 14 19 19 4 -2	De Sho 1 st FG? 3PT FT? 2 nd FG? 3PT FT? GM FG? 3PT FT?	oting By F 12-23 2-6 2-3 14-27 14-27 4-9 3-4 26-50 % 6-15	Period 52.2% 33.3% 66.7% 51.9% 44.4% 75% 52.0% 40.0% 71.4%
osto vota	n Is n College - 63 Name Prince Aligbe Quinten Post Devin McGlockton Jaeden Zackery Makai Ashton-Langford Chas Kelley III T.J. Bickerstaff DeMarr Langford Jr. Mason Madsen	F F G	Rec Min 22:43 33:05 24:26 26:28 30:40 18:08 09:32 20:00	19-59 ord: 14- FG M-A 2-5 4-14 2-3 5-8 6-9 0-1 1-1 5-5 1-4	4-21 3P M-A 1-1 0-4 0-0 2-4 2-3 0-1 0-0 1-1 0-1	6-9 FT M-A 0-0 0-0 2-3 0-0 2-2 0-0 0-0 1-2 0-0	12 Re OR 0 1 2 1 0 0 0 0 0 0 0 0 0 0 0 0 0	19 2bou DR 7 5 3 0 6 1 2 2	31 Inds TOT 7 6 5 1 6 1 2 2	Fc PF 1 1 4 2 1 2 0 0	Puls FD 0 1 2 2 1 0 1 2 1 0	48 TP 5 8 6 12 16 0 2 12 2 0	T AS 1 3 0 4 4 2 0 0	9 9 TO 3 4 1 1 1 1 0 1	ST 0 0 0 3 2 0 0 2	Fou Bld BS 0 1 2 1 0 0 0 0 0 0	DCks BA 2 3 0 0 1 0 0 0 0	-15 ONE +/- 8 15 14 19 19 4 -2 2 -4	De Sho 1 st FG? 3PT FT? 2 nd FG? 3PT FT? GM FG? 3PT FT?	ad Ball Ret bting By F b 12-23 b 12-25 b 12-25	Period 52.2% 33.3% 66.7% 51.9% 44.4% 75% 52.0% 40.0% 71.4%
rean rota no. 10 12 21 3 11 00 1	n s n College - 63 Name Prince Aligbe Quinten Post Devin McGlockton Jaeden Zackery Makai Ashton-Langford Chas Kelley III T.J. Bickerstaff DeMarn Langford Jr. Mason Madsen n	F F G	Rec Min 22:43 33:05 24:26 26:28 30:40 18:08 09:32 20:00	19-59 cord: 14 FG M-A 2-5 4-14 2-3 5-8 6-9 0-1 1-1 5-5	4-21 3P M-A 1-1 0-4 0-0 2-4 2-3 0-1 0-0 1-1	6-9 FT M-A 0-0 0-0 2-3 0-0 2-2 0-0 0-0 1-2 0-0	12 Re OR 0 1 2 1 0 0 0 0 0 1 1 2 1 0 0 0 1 1 2 1 0 0 1 1 2 1 0 0 1 1 0 0 1 1 0 1 0 1 0 1 0 0 1 0 1 0 0 0 1 0 0 0 1 0 0 0 0 0 0 0 0 0 0 0 0 0	19 2000 0R 7 5 3 0 6 1 2 2 1	31 Inds TOT 7 6 5 1 6 1 2 2 2	Fc PF 1 1 4 2 1 2 0 0	FD 0 1 2 1 0 1 2 0	48 TP 5 8 6 12 16 0 2 12 2	T AS 1 3 0 4 4 2 0 0	9 9 TO 3 4 1 1 1 1 1 1 1 1 1 1	ST 0 0 0 3 2 0 0 2	Fou Bld BS 0 1 2 1 0 0 0 0 0 0	DCks BA 2 3 0 0 1 0 0 0 0	-15 ONE +/- 8 15 14 19 19 4 -2 2	De Sho 1 st FG? 3PT FT? 2 nd FG? 3PT FT? GM FG? 3PT FT?	ad Ball Ret bting By F b 12-23 b 12-25 b 12-25	Period 52.2% 33.3% 66.7% 51.9% 44.4% 75% 52.0% 40.0% 71.4%

Diseaset load	1 (1st 10 00)	(Triand a ray		UVA	BC	Period	by Pe	eriod S	coring
	/	17 (2 nd 0:16)	Turnovers	13	16		1st	2nd	TOT
Best Scoring Run	7(1st 13:52)	9(1 st 16:04)	Paint	20	34				
Lead Changes		3	Second Chance	8	9	UVA	21	27	48
Times Tied		5	Fast Breaks	6	4	BC	28	35	63
Time with Lead	03:16	31:58	Bench	8	16	BC	28	35	03

GAME 27 - NO. 6 VIRGINIA AT NORTH CAROLINA

GAME 28 - VIRGINIA VS. CLEMSON

PAGE 10

THE LAST TIME

VIRGINIA INDIVIDUALS

Scored 30 points: Kyle Guy vs. Marshall (12/31/18)
Scored 40 points: Sean Singletary (41) at Miami (3/1/08)
Two players with 20 points: Jay Huff (21) and Sam Hauser (21) vs. Syracuse (1/25/21)

 Three players with 20 points: Chris Williams (27), Roger Mason, Jr. (22) and Donald Hand (20) vs. Duke (1/5/00) Four players with 20 points: Chris Williams (23), Donald Hand (22), Adam Hall (21) and Travis Watson (20) vs.Georgetown (3/15/00)

• A player with back-to-back 25-point games: Joe Harris, 26 vs. Virginia Tech (2/12/13), 27 at North Carolina (2/16/13)

• One player scored in double figures: Jayden Gardner (16) at Boston College (2/22/23)

No players scored in double figures: vs. Florida (3/18/17)
 Five players scored in double figures: Kihei Clark (20), Armaan
Franklin (15), Jayden Gardner (12), Reece Beekman (11), Ben Vander
Plas (10) vs. Virginia Tech (1/18/23)

• Six players scored in double figures: Sean Singletary (27), Adrian Joseph (13), Jamil Tucker (13), Mamadi Diane (12), Calvin Baker (11) and Laurynas Mikalauskas (11) vs. Maryland (3/9/08)

Seven players scored in double figures: Cornel Parker (20), Junior
 Burrough (15), Ted Jeffries (14), Cory Alexander (13), Jason Williford
 (12), Yuri Barnes (11) and Doug Smith (11) vs. Clemson (1/13/93)
 Had 15 rebounds: Mike Tobey (16) vs. Tennessee State (11/25/14)
 Had 20 rebounds: Mike Tobey (16) vs. Tennessee State (11/25/14)

Had 20 rebounds: Mike Tobey (20) vs. Louisville (3/5/16)
Had 25 rebounds: Bob Mortell (25) vs. Washington & Lee (2/27/60)

• Two players with 10 rebounds: Francisco Caffaro (12) and Jayden Gardner (10) at Notre Dame (1/29/22)

• Three players with 10 rebounds: Jay Huff (12), Kihei Clark (11) and Braxton Key (10) at Syracuse (11/6/19)

• **Double-Double:** Ben Vander Plas (10 points, 11 rebounds) at Louisville (2/15/23)

• Two players had a double-double: Jayden Gardner (22 points, 10 rebounds) and Francisco Caffaro (11 points and 12 rebounds) at Notre Dame (1/29/22)

• Three players had a double-double: Jason Williford (10 pts, 15 rebs), Ted Jeffries (23 pts, 10 rebs), and Cornel Parker (11 pts, 11 rebs) at William & Mary (1/25/93)

Double-Double with points and assists: Kihei Clark (12 points, 10 assists) at Syracuse (1/30/23)

• **Triple-Double:** Ralph Sampson (15 pts, 22 rebs, 10 blks) vs. Old Dominion (12/29/79)

• Three Double-Doubles in a row: Sam Hauser [3] (13 pts, 10 rebs) at Notre Dame (12/30/20), (16 pts, 11 rebs) vs. Wake Forest (1/6/21), (17 pts, 10 rebs) at Boston College (1/9/21)

• Four Double-Doubles in a row: Mike Scott [5] (27 pts, 15 rebs) vs. Oklahoma (11/23/10), (16 pts, 10 rebs) vs. Wichita State (11/24/10), (17 pts, 12 rebs) at Minnesota (11/29/10), (21 pts, 13 rebs) at Virginia Tech (12/5/10), (10 pts, 13 rebs) vs. Radford (12/7/10)

• 20 points and 20 rebounds: Travis Watson (21 points, 20 rebounds) vs. Wofford (1/2/03)

• **20 points and 10 rebounds:** Armaan Franklin (25 points, 10 rebounds) at Wake Forest (1/21/23)

• 13 assists: Kihei Clark (13) vs. Navy (12/29/19)

- 11 assists: Kihei Clark (11) vs. Syracuse (1/7/23)

t0 assists: Kihei Clark (10) at Syracuse (1/30/23)

• 5 blocked Shots: Kadin Shedrick (6) vs. Clemson (12/22/21)

• 5 steals: Reece Beekman (5) vs. North Carolina (1/10/23)

• Led UVA in points, rebounds and assists: Sam Hauser (15 points, 9 rebounds, 3 assists) vs. Ohio (3/20/21)

• **Hit a last second shot to win a game:** Reece Beekman at Duke (2/7/22) [3-pointer with 1.1 seconds remaining]

• Played more than 40 minutes: Reece Beekman (41) vs. Duke (2/11/23)

• Played all 40 minutes: Kihei Clark (40), vs. St. Bonaventure (3/22/22)

VIRGINIA TEAM

• Won in Overtime: 69-62 vs. Duke (2/11/23)

Lost in Overtime: 63-55 vs. Syracuse (1/11/20)

Played Two Overtimes: at Virginia Tech, 80-78 2 OT (2/12/17)

Played Three Overtimes: vs. Georgetown, L 115-111 (3/15/00)
 Shot 70 percent for a half: 70.4% (19-27) vs. Austin Peay - 1st Half (11/13/17)

Shot 60 percent in a game: 60% (30-50) vs. Miami (2/5/22)
Shot less than 30 percent in a game: 29.5% (13-44) vs. VCU (12/9/18)

• Shot 100 percent from the free throw line: 100% (10-10) vs. Boston College (1/28/23)

• Shot 90 percent from the free throw line: 91.3% (21-23) vs. Georgia Tech (2/12/22)

• Shot 70 percent from 3-point line: 72% (18-25) at Syracuse (3/4/19)

• Shot less than 30 percent in a half: 27.6% (8-29) in 1st Half at Boston College (2/22/23)

• Shot less than 20 percent in a half: 18.5% (5-27) in 1st Half vs. North Carolina (3/10/22)

• Shot 55 percent or better and lost: 58.5% (31-53) at North Carolina (2/16/13)

• Shot 50 percent or better and lost: 52.6% (30-57) vs. lowa (11/29/21)

• Attempted 50 FTs: 52 (made 34) vs. Howard (12/12/94)

Attempted 35 3-pointers: 38 (11-38) vs. Va. Tech (2/10/18)
 Did Not Attempt a FT: 0 vs. Wisconsin (11/27/17)

• Made 30 FTs: 31 (31 of 36) vs. Tennessee (3/18/07)

• Made 15 3-pt FGs: 15 at Wake Forest (1/21/23)

• Failed to make a 3-pt FG: vs. Louisville (0 of 6) (3/9/22) • Had 50 rebounds: 50 vs. JMU (11/10/19)

• Had 25 assists: 26 vs. Iowa State (3/25/16)

• Had 15 steals: 16 vs. NC State (2/24/08)

· Had 10 blocks: 10 vs. JMU (12/6/22)

• Scored 50 pts in a half: 56 vs. Baylor, 2nd half (11/18/22)

• Scored 60 pts in a half: 60 vs. Gonzaga, 1st half (1/3/07)

• Scored 70 pts in a half: 70 vs. Coastal Carolina, 2nd half (11/20/00)

• Scored 100 pts (ACC): 103 vs. Maryland (1/16/07)

• Scored 100 pts (non-conf): 100 vs. Marshall (12/31/18)

· Scored under 20 pts in 1st half: 17 vs. St. Bonaventure (3/22/22)

• Scored under 20 pts in 2nd half: 19 at North Carolina (2/18/17)

Scored under 50 pts in a game: 48 at Boston College (2/22/23)

Defeated top-5 opponent: 86-79 vs. #5 Baylor (11/18/22)

Defeated top-5 opponent on the road: 65-63 at #4 Duke (1/27/18)
Defeated top-5 opponent at neutral site: 86-79 vs. #5 Baylor (11/18/22)

• Defeated top-ranked opponent: 86-73 vs. #1 North Carolina (1/30/86)

• Won when trailing by 16 points: Trailed 32-16 during 63-61 vs. Ohio State (11/30/16)

• Won when trailing by 17 points: Trailed 31-14 during 61-58 overtime win vs. Maryland (3/10/13)

• Consecutive games holding ACC opponents to fewer than 70 points at home: 39 (current)

OPPONENT INDIVIDUALS

• Scored 30 points: Buddy Boeheim (31), Syracuse (3/11/21)

PAGE 11

Scored 35 points: Carsen Edwards (42), Purdue (3/30/19)

• Scored 40 points: Carsen Edwards (42), Purdue (3/30/19)

• Scored 50 points: Len Chappell (50), Wake (2/12/62)

• Two players with 20 points: Jericole Hellems (21) and Tarquavion Smith (20) at NC State (1/22/22)

• Two players with 25 points: Corey Kispert (32) and Drew Timme (29) vs. Gonzaga (12/26/20)

• Three players with 20 points: Jordan McRae (21), Jarnell Stokes (20), Josh Richardson (20), at Tennessee (12/30/13)

• Two players with 30 points: Trevor Powell (31) and Tony Smith (31) at Marquette (2/3/90)

No players scored in double figures: Lehigh (11/26/21)
 Five players scored in double figures: Jarace Walker (17), Marcus Sasser (13), Tramon Mark (13), Jamal Shead (11), J'Wan Roberts (10) vs. Houston (12/17/22)

• Six players scored in double figures: C.J. Harris (15), Ari Stewart (12), Travis McKie (12), J.T. Terrell (11), Ty Walker (11), Gary Clark (10), at Wake Forest (1/29/11)

Seven players scored in double figures: Stanley Burrell (15), Drew Lavender (13), C.J. Anderson (12), B.J. Raymond (12), Josh Duncan (11), Charles Bronson (11) and Jason Love (10), at Xavier (1/3/08)
 Double-Double: Matthew Cleveland (10 points, 10 rebounds), at Florida State (1/14/23)

• Double-Double with points and assists: Keifer Sykes (21 pts, 10 assts), at Green Bay (12/7/13)

• Two players had a double-double: Marvin Bagley III (30 pts, 14 rebs) & Wendell Carter Jr. (14 pts. 15 rebs). Duke (1/27/18)

• Player had 20 points and 20 rebounds: Armando Bacot (29 points, 22 rebounds), North Carolina (1/8/222)

• Had 15 rebounds: Amando Bacot (16), North Carolina (2/20/20)

· Had 20 rebounds: Armando Bacot (22), North Carolina (1/8/22)

• Had 10 assists: Keifer Sykes (10), at Green Bay (12/7/13)

• **5 Blocked Shots:** Moses Wright (5), Georgia Tech (1/23/21)

• 5 Steals: Jordan Miller (7), Miami (2/5/22) & Jose Alvarado (6), Georgia Tech (1/23/21)

• Hit a last second shot to win a game: Matthew Cleveland, Florida State (2/26/22), 3-pointer at the end of regulation

OPPONENT TEAM

• Shot less than 30 percent in a game: 27.3% (15-55), JMU (12/6/22)

 \cdot Shot less than 30 percent in a game (ACC): 27.1% (13-48), Virginia Tech (1/4/20)

• Shot 60 percent in a game: 60% (30-50) at NC State (1/22/22)

• Shot 55 percent or better and lost: 55.3% (26-47), Cleveland State (11/25/09)

• Scored 100 pts: 106, Washington (11/22/10)

• Scored 90 pts in an ACC game: 93, North Carolina (2/16/13)

• Scored 60 pts in a half: 60, at Miami, 2nd half (3/1/08)

· Scored 50 pts in a half: 54, vs. Gonzaga, 2nd half (12/26/21)

- \cdot Scored 45 pts in the first half: 45, at Florida State (2/15/21)
- Scored under 10 pts in 1st half: 7, at Pitt (2/24/18)

• Had 25 assists: 27. at Xavier (1/3/08)

Had 10 blocks: 10 at Maryland (3/5/11)
Failed to make a 3-pt FG: Georgia Tech (1/22/15)

·Had 15 steals: 15. VMI (11/16/08)

- Scored under 20 pts in 1st half: 19, Georgia Tech (2/12/22)
- Scored under 20 pts in 2nd half: 19, vs. Towson (11/25/20)
 Scored under 40 pts in a game: 39, vs. Virginia Tech (1/4/20)



2022-23 Virginia Men's Basketball




0 · KIHEI CLARK Gr. • G • 5-10 • 167 Woodland Hills, Calif.




1 · JAYDEN GARDNER 5th Year · F · 6-6 · 233 Wake Forest, N.C.




2 · REECE BEEKMAN Jr. · G · 6-3 · 190 Milwaukee, Wis.



4 · ARMAAN FRANKLIN Sr. · G · 6-4 · 200 Indianapolis, Ind.



5 · BEN VANDER PLAS Gr. • F • 6-8 • 236 Ripon, Wis.



10 · TAINE MURRAY So. · G · 6-5 · 205 Auckland, N.Z.


22 · FRANCISCO CAFFARO

R-Sr. • C • 7-1 • 254

Sante Fe, Argentina



Fr. · G · 6-4 · 179 Poca, W.Va.



12 · CHASE COLEMAN Sr. · G · 5-10 · 165 Norfolk, Va.



13 · RYAN DUNN Fr. • G • 6-8 • 208 Freeport, N.Y.





TONY BENNETT Head Coach 14th Season

11 · ISAAC MCKNEELY



23 · ISAAC TRAUDT Fr. · F · 6-10 · 229 Grand Island, Neb.



24 · TRISTAN HOW Jr. • F • 6-7 • 202 Virginia Beach, Va.



35 · LEON BOND III Fr. · G/F · 6-5 · 200 Wauwatosa, Wis.



Graduate Student • Guard • 5-10 • 167 Woodland Hills, Calif. • Taft Charter

2022-23 HIGHLIGHTS

Cousy Award Preseason Top-20 Watch List

• Had 9 points, five assists and four rebounds vs. NCCU (11/7/22) • Recorded eight points, seven assists and two steals vs. Monmouth (11/11/22) (11/11/22)
Scored 12 points and had two steals vs. Illinois (11/20/22)
Handed out a game-high eight assists vs. UMES (11/25/22)
Scored 16 points at Michigan (11/29/22)
Recorded game-high 18 points (9 of 10 FT) vs. FSU (12/3/22)
Scored 18 points and dished seven assists vs. JMU (12/6/22)
Registered nine points and eight assists vs. Houston (12/17/22)
Tallied 13 points and three steals at Miami (12/20/22)
Registered eight points and 10 assists, including his 600th career assist, in his school record 139th game vs. UAlbany (12/28/22)
Team-highs in points (15) and assists at Pitt (1/3/23)
Tallied a game-high 11 assists vs. Syracuse (1/7/23)

- Tallied a game-high 11 assists vs. Syracuse (1/7/23)
- Had nine points and game-high six assists at Florida State (1/14/23) Recorded 20 points and five assists vs. Virginia Tech (1/18/23)
- Tallied 12 points and 10 assists for third career double-double at
- Syracuse (1/30/23)

• Scored 17 points at Virginia Tech (2/4/23)

• Registered 16 points, five rebounds and five assists vs. Duke (2/11/23) Tallied 14 points and six assists at Louisville (2/15/23)

 Scored 15 points along with four assists, becoming UVA's all-time assists leader vs. Notre Dame (2/18/23)

CLARK 2022-23 GAME-BY-GAME

CLARK CAREER STATISTICS

				Field Go	bals	3-Poir	nt	F-Thro	ws		Rebo	unds	;						Scor	ring
SEASON	TEAM	GP-GS	MIN/AVG	FG-FGA	FG%	3FG-3FGA	3FG%	FT-FTA	FT%	OFF	DEF	тот	AVG	PF-FO	Α	то	BLK	STL	PTS	AVG
2018-19	UVa	38-20	1020/26.8	55-157	.350	29-85	.341	33-40	.825	16	73	89	2.3	52-0	97	39	0	28	172	4.5
2019-20	UVa	30-30	1112/37.1	105-280	.375	36-96	.375	78-89	.876	11	114	125	4.2	54-0	176	105	3	37	324	10.8
2020-21	UVa	25-23	850/34.0	85-207	.411	20-62	.323	47-64	.734	6	45	51	2.0	30-0	113	53	0	18	237	9.5
2021-22	UVa	35-35	1263/36.1	117-302	.387	54-156	.346	61-78	.782	12	91	103	2.9	40-0	153	77	4	30	349	10.0
2022-23	UVa	26-26	865/33.3	96-222	.432	32-81	.395	78-104	.750	11	58	69	2.7	41-0	149	53	3	29	302	11.6
тоти	AL	154-134	5110/33.2	458-1168	.392	171-480	.356	297-375	.792	56	381	437	2.8	217-0	688	327	10	142	1384	9.0

Single Game Highs

Statistic	Value	
Points	25	vs Duke 02/23/22
Rebounds	11	at Syracuse 11/06/19
Assists	13	vs Navy 12/29/19
Steals	3	13 times
Blocks	1	10 times
FG Made	9	vs Duke 02/23/22
FG Attempts	16	vs Florida St. 02/26/22
3FG Made	6	vs Duke 02/23/22
3FG Attempts	11	vs Duke 02/23/22
FT Made	10	vs Boston College 02/01/22
FT Attempts	12	vs Kent St. 12/04/20, vs James Madison 12/06/22

				Tota	al	3-Point	ers	Free th	rows	F	Rebo	unds	5							
Opponent	Date	GS	MIN	FG-FGA	РСТ	3FG-3FGA	РСТ	FT-FTA	РСТ	OFF	DEF	тот	AVG	PF	Α	то	BLK	STL	PTS	AVG
N.C. Central	11/07/2022	*	34:08	3-9	.333	2-6	.333	1-4	.250	0	2	2	2.0	1	5	2	0	0	9	9.0
Monmouth	11/11/2022	*	20:26	3-4	.750	2-3	.667	0-0	.000	1	0	1	1.5	1	7	0	0	2	8	8.5
vs Baylor	11/18/2022	*	35:23	3-8	.375	1-2	.500	0-0	.000	0	4	4	2.3	0	3	3	0	0	7	8.0
vs Illinois	11/20/2022	*	34:10	4-9	.444	2-4	.500	2-2	1.000	1	2	3	2.5	1	3	2	0	2	12	9.0
UMES	11/25/2022	*	31:01	1-4	.250	0-1	.000	3-3	1.000	0	2	2	2.4	1	8	2	1	2	5	8.2
at Michigan	11/29/2022	*	38:02	4-9	.444	1-2	.500	7-8	.875	0	2	2	2.3	1	4	1	0	1	16	9.5
Florida St.	12/03/2022	*	35:27	4-9	.444	1-3	.333	9-10	.900	1	2	3	2.4	0	3	3	0	1	18	10.7
James Madison	12/06/2022	*	38:56	5-11	.455	2-5	.400	6-12	.500	0	2	2	2.4	1	7	3	0	1	18	11.6
Houston	12/17/2022	*	35:18	2-8	.250	1-5	.200	4-4	1.000	0	2	2	2.3	4	8	2	0	1	9	11.3
at Miami (FL)	12/20/2022	*	30:00	2-10	.200	1-3	.333	8-9	.889	2	2	4	2.5	2	3	0	0	3	13	11.5
UAlbany	12/28/2022	*	26:41	3-4	.750	1-1	1.000	1-2	.500	0	4	4	2.6	1	10	2	0	2	8	11.2
at Georgia Tech	12/31/2022	*	30:34	6-9	.667	2-3	.667	1-3	.333	1	1	2	2.6	1	8	3	0	3	15	11.5
at Pittsburgh	01/03/2023	*	34:38	7-12	.583	2-5	.400	1-1	1.000	0	4	4	2.7	4	8	5	0	0	17	11.9
Syracuse	01/07/2023	*	32:24	2-5	.400	0-1	.000	1-2	.500	1	1	2	2.6	3	11	3	0	2	5	11.4
North Carolina	01/10/2023	*	37:49	3-8	.375	0-1	.000	1-3	.333	0	2	2	2.6	2	2	2	0	2	7	11.1
at Florida St.	01/14/2023	*	36:12	4-10	.400	0-2	.000	1-1	1.000	0	5	5	2.8	1	6	1	0	1	9	11.0
Virginia Tech	01/18/2023	*	35:48	7-14	.500	2-5	.400	4-4	1.000	0	2	2	2.7	0	5	1	1	1	20	11.5
at Wake Forest	01/21/2023	*	28:29	2-7	.286	2-4	.500	6-7	.857	1	2	3	2.7	4	4	2	1	0	12	11.6
Boston College	01/28/2023	*	27:35	2-9	.222	1-3	.333	2-2	1.000	2	1	3	2.7	2	6	0	0	1	7	11.3
at Syracuse	01/30/2023	*	35:43	3-7	.429	2-4	.500	4-4	1.000	0	2	2	2.7	1	10	5	0	0	12	11.4
at Virginia Tech	02/04/2023	*	35:29	6-13	.462	3-7	.429	2-2	1.000	1	4	5	2.8	3	4	2	0	0	17	11.6
NC State	02/07/2023	*	35:49	1-4	.250	0-1	.000	4-5	.800	0	2	2	2.8	0	6	3	0	2	6	11.4
Duke	02/11/2023	*	36:56	7-10	.700	1-3	.333	1-3	.333	0	2	2	2.7	1	5	1	0	0	16	11.6
at Louisville	02/15/2023	*	30:59	5-11	.455	1-1	1.000	3-5	.600	0	4	4	2.8	3	6	1	0	0	14	11.7
Notre Dame	02/18/2023	*	31:58	4-7	.571	1-2	.500	6-8	.750	0	1	1	2.7	2	4	3	0	1	15	11.8
at Boston College	02/22/2023	*	35:02	3-11	.273	1-4	.250	0-0	.000	0	1	1	2.7	1	3	1	0	1	7	11.6
Totals		26	864:57	96-222	.432	32-81	.395	78-104	.750	11	58	69	2.7	41	149	53	3	29	302	11.6

Games Played	Minutes/ game	Points/ game	FG Pct	3FG Pct	FT Pct	Rebounds/ game	Assists/ game	Turnovers/ game	Assist/Turnover ratio	Steals/ game	Blocks/ game
26	33.3	11.6	43.2	39.5	75.0	2.7	5.7	2.0	2.8	1.1	0.1



JAYDEN GARDNER

Fifth Year • Forward • 6-6 • 233 Wake Forest, N.C. • Heritage • East Carolina

2022-23 HIGHLIGHTS

Preseason All-ACC second team

- Malone Award Preseason Top-20 Watch List
- Surpassed 2,000 career points with three points vs. NCCU (11/7/22)
 Recorded 12 points and five rebounds vs. Illinois (11/20/22)
 Scored game-high 26 points (12 of 15 FG) vs. UMES (11/22/22)

- Scored game-nign 26 points (12 of 15 Fc) vs. UMES (11/22/22)
 Registered 12 points and 11 rebounds at Michigan (11/29/22)
 Tallied 14 points and eight rebounds vs. JMU (12/6/22)
 Netted 13 points along with six rebounds vs. Houston (12/17/22)
 Recorded 16 points and seven rebounds vs. UAlbany (12/28/22)
 Scored 44 points and seven rebounds vs. UAlbany (12/28/22)
- Scored 14 points at Georgia Tech (12/31/22)
 Scored 10 points and grabbed 1,000th career rebound vs. Syracuse (1/7/23)
- Tallied 12 points and four rebounds vs. Virginia Tech (1/18/23)
 Recorded 18 points and six rebounds vs. Boston College (1/28/23)
 Team highs in points (17) and rebounds (8) at Syracuse (1/30/23)

- Registered 20 points and 10 rebounds at Virginia Tech (2/4/23)
- Scored 18 points along with five rebounds vs. NC State (2/7/23)
- Tallied eight points and 12 rebounds vs. Notre Dame (2/18/23)
- Scored 16 points along with two blocks at Boston College (2/22/23)

GARDNER CAREER STATISTICS

				Field Go	als	3-Poi	nt	F-Thro	ws		Rebo	ounds							Sco	ring
SEASON	TEAM	GP-GS	MIN/AVG	FG-FGA	FG%	3FG-3FGA	3FG%	FT-FTA	FT%	OFF	DEF	тот	AVG	PF-FO	Α	то	BLK	STL	PTS	AVG
2018-19	ECU	31-31	948/30.6	166-337	.493	2-10	.200	171-228	.750	93	169	262	8.5	88-3	39	75	14	24	505	16.3
2019-20	ECU	31-30	1066/34.4	223-428	.521	4-20	.200	160-218	.734	91	194	285	9.2	91-4	67	83	15	34	610	19.7
2020-21	ECU	19-18	665/35.0	123-257	.479	3-6	.500	98-133	.737	39	119	158	8.3	42-0	27	45	3	11	347	18.3
2021-22	UVa	35-35	1144/32.7	219-437	.501	3-14	.214	96-121	.793	80	143	223	6.4	74-0	50	52	13	18	537	15.3
2022-23	UVa	26-26	644/24.8	117-228	.513	0-2	.000	60-90	.667	52	82	134	5.2	46-0	17	28	12	24	294	11.3
TOTAL FO	R UVa	61-61	1788/29.3	336-665	.505	3-16	.188	156-211	.739	132	225	357	5.9	120-0	67	80	25	42	831	13.6
тоти	AL.	142-140	4467/31.5	848-1687	.503	12-52	.231	585-790	.741	355	707	1062	7.5	341-7	200	283	57	111	2293	16.1

Single Game Highs

Statistic	Value	
Points	35	at UCF 01/13/19
Rebounds	20	at UCF 01/13/19
Assists	4	10 times
Steals	3	4 times
Blocks	3	vs Georgia Tech 02/12/22, at Miami (FL) 02/19/22
FG Made	14	vs Fairleigh Dickinson 12/18/21
FG Attempts	24	vs Temple 02/23/20
3FG Made	2	vs UCF 03/04/21, vs Iowa 11/29/21
3FG Attempts	4	vs SMU 01/11/20, vs Clemson 12/22/21
FT Made	16	vs App State 11/30/18
FT Attempts	19	vs App State 11/30/18

GARDNER 2022-23 GAME-BY-GAME

				Tota	I	3-Pointe	ers	Free t	hrows		Rebo	ounds	5							
Opponent	Date	GS	MIN	FG-FGA	РСТ	3FG-3FGA	РСТ	FT-FTA	РСТ	OFF	DEF	тот	AVG	PF	Α	то	BLK	STL	PTS	AVG
N.C. Central	11/07/2022	*	19:41	0-4	.000	0-0	.000	3-5	.600	4	5	9	9.0	0	0	0	0	0	3	3.0
Monmouth	11/11/2022	*	15:46	3-7	.429	0-0	.000	3-4	.750	3	2	5	7.0	4	1	0	0	0	9	6.0
vs Baylor	11/18/2022	*	17:12	1-4	.250	0-0	.000	5-7	.714	0	3	3	5.7	2	2	2	0	1	7	6.3
vs Illinois	11/20/2022	*	26:46	3-5	.600	0-0	.000	6-9	.667	2	3	5	5.5	1	1	3	0	1	12	7.8
UMES	11/25/2022	*	25:01	12-15	.800	0-0	.000	2-5	.400	0	3	3	5.0	2	0	0	0	0	26	11.4
at Michigan	11/29/2022	*	33:07	6-15	.400	0-0	.000	0-0	.000	3	8	11	6.0	1	2	1	0	3	12	11.5
Florida St.	12/03/2022	*	23:29	5-9	.556	0-0	.000	0-0	.000	5	2	7	6.1	2	0	3	2	2	10	11.3
James Madison	12/06/2022	*	32:22	5-7	.714	0-0	.000	4-8	.500	2	6	8	6.4	2	0	1	2	2	14	11.6
Houston	12/17/2022	*	33:17	4-8	.500	0-0	.000	5-6	.833	2	4	6	6.3	0	0	0	1	0	13	11.8
at Miami (FL)	12/20/2022	*	20:26	4-6	.667	0-0	.000	0-2	.000	0	2	2	5.9	2	0	0	0	2	8	11.4
UAlbany	12/28/2022	*	27:15	7-11	.636	0-0	.000	2-3	.667	3	4	7	6.0	0	0	0	2	0	16	11.8
at Georgia Tech	12/31/2022	*	22:01	7-12	.583	0-0	.000	0-0	.000	0	2	2	5.7	2	1	1	0	1	14	12.0
at Pittsburgh	01/03/2023	*	23:22	2-7	.286	0-0	.000	0-0	.000	1	2	3	5.5	2	1	0	0	2	4	11.4
Syracuse	01/07/2023	*	26:54	4-11	.364	0-0	.000	2-3	.667	1	2	3	5.3	2	0	0	0	0	10	11.3
North Carolina	01/10/2023	*	15:01	1-2	.500	0-0	.000	1-2	.500	0	1	1	5.0	3	0	1	0	0	3	10.7
at Florida St.	01/14/2023	*	18:45	1-4	.250	0-0	.000	1-2	.500	1	2	3	4.9	3	0	1	0	0	3	10.3
Virginia Tech	01/18/2023	*	21:43	5-6	.833	0-0	.000	2-3	.667	1	3	4	4.8	3	1	2	0	1	12	10.4
at Wake Forest	01/21/2023	*	19:37	2-7	.286	0-0	.000	1-2	.500	0	2	2	4.7	0	1	1	1	0	5	10.1
Boston College	01/28/2023	*	24:05	8-12	.667	0-1	.000	2-2	1.000	3	3	6	4.7	1	0	0	0	1	18	10.5
at Syracuse	01/30/2023	*	28:28	6-11	.545	0-0	.000	5-7	.714	5	3	8	4.9	0	0	3	0	2	17	10.8
at Virginia Tech	02/04/2023	*	30:36	8-18	.444	0-0	.000	4-7	.571	6	4	10	5.1	4	1	3	1	2	20	11.2
NC State	02/07/2023	*	32:13	6-12	.500	0-0	.000	6-6	1.000	2	3	5	5.1	0	1	0	0	1	18	11.5
Duke	02/11/2023	*	23:12	3-5	.600	0-0	.000	0-0	.000	0	1	1	5.0	4	1	2	0	1	6	11.3
at Louisville	02/15/2023	*	27:45	5-10	.500	0-0	.000	0-0	.000	1	2	3	4.9	2	0	0	0	1	10	11.3
Notre Dame	02/18/2023	*	26:41	3-8	.375	0-0	.000	2-3	.667	4	8	12	5.2	3	2	2	1	0	8	11.1
at Boston College	02/22/2023	*	29:15	6-12	.500	0-1	.000	4-4	1.000	3	2	5	5.2	1	2	2	2	1	16	11.3
Totals		26	644:00	117-228	.513	0-2	.000	60-90	.667	52	82	134	5.2	46	17	28	12	24	294	11.3

Games Played	Minutes/ game	Points/ game	FG Pct	3FG Pct	FT Pct	Rebounds/ game	Assists/ game	Turnovers/ game	Assist/Turnover ratio	Steals/ game	Blocks/ game
26	24.8	11.3	51.3	0.0	66.7	5.2	0.7	1.1	0.6	0.9	0.5



2 REECE BEEKMAN

Junior • Guard • 6-3 • 190 Baton Rouge, La. • Scotlandville Magnet

2022-23 HIGHLIGHTS

• MVP of Continental Main Event in Las Vegas (11/20/21)

- ACC Player of the Week (11/21/22)
- Netted 10 points with five assists vs. NCCU (11/7/22)
 Had seven points and six assists vs. Monmouth (11/11/22)
 Recorded 10 points and 10 assists vs. Baylor (11/18/22)
- Registered 17 points and three steals vs. Illinois (11/20/22)
 Tallied nine points, five rebounds and four steals vs. UMES (11/25/22)
 Scored team-high 18 points at Michigan (11/29/22)
- Played four minutes before leaving with injury vs. JMU (12/6/22)
- Posted 10 points, nine rebounds and nine assists at Miami (12/20/22)
 Missed the UAlbany (12/28/22) game due to injury
- Tallied 12 points and six rebounds at Pitt (1/3/23)
- Recorded 13 points and seven rebounds vs. Syracuse (1/7/23)

Scored 13 points along with five assists and five steals vs. UNC

(1/10/23) • Scored 11 points along with seven assists vs. Virginia Tech (1/18/23)

• Recorded 11 points and eight assists vs. Boston College (1/28/23)

Collected 15 points and five assists at Virginia Tech (2/4/23)

• Tallied 15 points, four assists and three steals vs. NC State (2/7/23) Scored 11 points along with five assists and four rebounds vs. Notre Dame (2/18/23)

BEEKMAN 2022-23 GAME-BY-GAME

BEEKMAN CAREER STATISTICS

				Field G	oals	3-Poir	nt	F-Thro	ws		Rebo	ounds							Scor	ring
SEASON	TEAM	GP-GS	MIN/AVG	FG-FGA	FG%	3FG-3FGA	3FG%	FT-FTA	FT%	OFF	DEF	тот	AVG	PF-FO	Α	то	BLK	STL	PTS	AVG
2020-21	UVa	25-20	733/29.3	42-110	.382	9-37	.243	25-33	.758	5	66	71	2.8	37-0	75	29	10	30	118	4.7
2021-22	UVa	35-35	1228/35.1	115-256	.449	22-65	.338	35-46	.761	15	121	136	3.9	62-2	181	50	25	73	287	8.2
2022-23	UVa	25-25	789/31.6	79-196	.403	24-63	.381	57-70	.814	15	63	78	3.1	45-0	122	39	13	38	239	9.6
тоти	AL	85-80	2750/32.4	236-562	.420	55-165	.333	117-149	.785	35	250	285	3.4	144-2	378	118	48	141	644	7.6

Single Game Highs

Statistic	Value	
Points	20	vs Clemson 12/22/21
Rebounds	12	at Louisville 03/05/22
Assists	11	vs Louisville 01/24/22
Steals	6	vs Navy 11/09/21
Blocks	2	9 times
FG Made	8	at Pittsburgh 01/19/22
FG Attempts	12	4 times
3FG Made	3	4 times
3FG Attempts	5	5 times
FT Made	6	vs Illinois 11/20/22
FT Attempts	8	vs Illinois 11/20/22

				Tot	al	3-Point	ers	Free t	hrows		Rebo	unds	5							
Opponent	Date	GS	MIN	FG-FGA	РСТ	3FG-3FGA	РСТ	FT-FTA	РСТ	OFF	DEF	тот	AVG	PF	Α	то	BLK	STL	PTS	AVG
N.C. Central	11/07/2022	*	26:05	3-7	.429	2-3	.667	2-2	1.000	0	3	3	3.0	3	5	4	0	1	10	10.0
Monmouth	11/11/2022	*	21:27	2-7	.286	1-4	.250	2-2	1.000	1	1	2	2.5	2	6	1	2	2	7	8.5
vs Baylor	11/18/2022	*	33:32	2-6	.333	2-2	1.000	4-4	1.000	0	1	1	2.0	1	10	3	1	1	10	9.0
vs Illinois	11/20/2022	*	33:35	5-12	.417	1-3	.333	6-8	.750	1	3	4	2.5	2	3	1	0	3	17	11.0
UMES	11/25/2022	*	28:08	3-5	.600	1-1	1.000	2-2	1.000	0	5	5	3.0	0	2	2	1	4	9	10.6
at Michigan	11/29/2022	*	38:06	7-10	.700	1-1	1.000	3-4	.750	1	3	4	3.2	1	5	1	0	1	18	11.8
Florida St.	12/03/2022	*	31:08	1-7	.143	0-3	.000	5-6	.833	0	4	4	3.3	3	5	1	1	0	7	11.1
James Madison	12/06/2022	*	03:47	1-1	1.000	0-0	.000	0-0	.000	0	0	0	2.9	0	1	0	0	0	2	10.0
Houston	12/17/2022	*	33:33	1-5	.200	1-3	.333	1-2	.500	1	2	3	2.9	4	5	3	1	1	4	9.3
at Miami (FL)	12/20/2022	*	34:31	5-9	.556	0-1	.000	0-1	.000	2	7	9	3.5	3	9	4	0	0	10	9.4
at Georgia Tech	12/31/2022	*	26:45	3-6	.500	2-3	.667	0-0	.000	1	3	4	3.5	1	4	2	0	2	8	9.3
at Pittsburgh	01/03/2023	*	35:32	4-9	.444	3-5	.600	1-1	1.000	0	6	6	3.8	2	3	1	0	0	12	9.5
Syracuse	01/07/2023	*	31:18	3-5	.600	2-3	.667	5-6	.833	0	1	1	3.5	3	7	1	0	2	13	9.8
North Carolina	01/10/2023	*	38:30	5-12	.417	0-2	.000	3-4	.750	0	2	2	3.4	0	5	2	1	5	13	10.0
at Florida St.	01/14/2023	*	36:21	3-10	.300	2-3	.667	0-0	.000	1	2	3	3.4	2	4	1	0	0	8	9.9
Virginia Tech	01/18/2023	*	34:41	4-10	.400	1-3	.333	2-2	1.000	1	2	3	3.4	1	7	0	1	1	11	9.9
at Wake Forest	01/21/2023	*	24:59	2-6	.333	2-5	.400	2-2	1.000	1	2	3	3.4	4	6	0	0	1	8	9.8
Boston College	01/28/2023	*	30:33	4-6	.667	0-2	.000	3-3	1.000	0	1	1	3.2	2	8	4	0	1	11	9.9
at Syracuse	01/30/2023	*	32:35	2-4	.500	1-2	.500	2-2	1.000	0	1	1	3.1	2	2	2	1	0	7	9.7
at Virginia Tech	02/04/2023	*	36:53	5-11	.455	0-2	.000	5-6	.833	2	2	4	3.2	2	5	1	1	0	15	10.0
NC State	02/07/2023	*	33:04	6-11	.545	0-0	.000	3-5	.600	0	3	3	3.1	3	4	1	0	3	15	10.2
Duke	02/11/2023	*	40:54	2-11	.182	0-1	.000	0-0	.000	1	5	6	3.3	1	7	0	1	3	4	10.0
at Louisville	02/15/2023	*	33:39	0-6	.000	0-4	.000	3-4	.750	0	0	0	3.1	1	2	2	1	4	3	9.7
Notre Dame	02/18/2023	*	36:16	4-12	.333	2-5	.400	1-2	.500	1	3	4	3.2	1	5	0	0	1	11	9.7
at Boston College	02/22/2023	*	32:57	2-8	.250	0-2	.000	2-2	1.000	1	1	2	3.1	1	2	2	1	2	6	9.6
Totals		25	788:49	79-196	.403	24-63	.381	57-70	.814	15	63	78	3.1	45	122	39	13	38	239	9.6

Games Played	Minutes/ game	Points/ game	FG Pct	3FG Pct	FT Pct	Rebounds/ game	Assists/ game	Turnovers/ game	Assist/Turnover ratio	Steals/ game	Blocks/ game
25	31.6	9.6	40.3	38.1	81.4	3.1	4.9	1.6	3.1	1.5	0.5



4 ARMAAN FRANKLIN

Senior • Guard • 6-4 • 200 Indianapolis, Ind. • Cathedral • Indiana

2022-23 HIGHLIGHTS

• Scored game-high 21 points (4-7 3FGs) vs. NCCU (11/7/22) • Set career highs in points (26), free throws (9) and free throw at-

tempts (10) vs. Baylor (11/18/22)

Scored eight points vs. JMU (12/6/22)

• Scored 10 points vs. Houston (12/17/22)

• Tallied 20 points and career-high two blocked vs. UAlbany (12/28/22) Scored 11 points along with a career-high five steals at Georgia Tech (12/31/22)

Netted 14 points and four rebounds at Pitt (1/3/23)
Scored team-high 16 points (4-9 3FG) vs. Syracuse (1/7/23)
Recorded 12 points and career highs in rebounds (9) and blocks (3) vs. UNC (1/10/23)

Scored game-high 20 points and added team-high seven rebounds at Florida State (1/14/23)

- Tallied 15 points vs. Virginia Tech (1/18/23)
- Scored 25 points and added career-high 10 rebounds for first career
- double-double at Wake Forest (1/21/23)
- Scored 18 points vs. Boston College (1/28/23)
- Netted 12 points at Syracuse (1/30/23)
- Scored a game-high 23 points vs. Duke (2/11/23)
- Scored 14 points along with five rebounds at Louisville (2/15/23)
- Scored 12 points vs. Notre Dame (2/18/23)

FRANKLIN CAREER STATISTICS

				Field G	oals	3-Poir	nt	F-Thro	ws		Rebo	unds							Sco	ring
SEASON	TEAM	GP-GS	MIN/AVG	FG-FGA	FG%	3FG-3FGA	3FG%	FT-FTA	FT%	OFF	DEF	тот	AVG	PF-FO	Α	то	BLK	STL	PTS	AVG
2019-20	IND	32-9	441/13.8	39-112	.348	17-64	.266	24-39	.615	2	50	52	1.6	43-0	41	30	3	8	119	3.7
2020-21	IND	22-20	664/30.2	87-203	.429	36-85	.424	40-54	.741	13	78	91	4.1	61-3	47	48	5	26	250	11.4
2021-22	UVa	35-34	1031/29.5	140-357	.392	53-179	.296	57-75	.760	11	86	97	2.8	71-0	49	43	9	35	390	11.1
2022-23	UVa	26-26	776/29.8	110-263	.418	53-137	.387	49-69	.710	14	95	109	4.2	36-0	34	22	10	24	322	12.4
TOTAL FO	R UVa	61-60	1807/29.6	250-620	.403	106-316	.335	106-144	.736	25	181	206	3.4	107-0	83	65	19	59	712	11.7
TOTA	AL.	115-89	2911/25.3	376-935	.402	159-465	.342	170-237	.717	40	309	349	3.0	211-3	171	143	27	93	1081	9.4

Single Game Highs

Statistic	Value	
Points	26	vs Baylor 11/18/22
Rebounds	10	at Wake Forest 01/21/23
Assists	8	vs Western III. 11/05/19
Steals	5	at Georgia Tech 12/31/22
Blocks	3	vs North Carolina 01/10/23
FG Made	9	at Wake Forest 01/21/23, vs Duke 02/11/23
FG Attempts	21	at Wake Forest 01/21/23
3FG Made	5	7 times
3FG Attempts	13	at Wake Forest 01/21/23
FT Made	9	vs Baylor 11/18/22
FT Attempts	10	vs Baylor 11/18/22

FRANKLIN 2022-23 GAME-BY-GAME

	-			Tota	I	3-Pointe	ers	Free t	hrows		Rebo	ounds	5							
Opponent	Date	GS	MIN	FG-FGA	РСТ	3FG-3FGA	РСТ	FT-FTA	РСТ	OFF	DEF	тот	AVG	PF	Α	то	BLK	STL	PTS	AVG
N.C. Central	11/07/2022	*	34:52	5-9	.556	4-7	.571	7-8	.875	1	3	4	4.0	1	1	0	0	0	21	21.0
Monmouth	11/11/2022	*	18:22	3-6	.500	2-4	.500	0-0	.000	0	3	3	3.5	3	0	2	0	0	8	14.5
vs Baylor	11/18/2022	*	33:26	7-12	.583	3-6	.500	9-10	.900	1	3	4	3.7	2	1	1	0	3	26	18.3
vs Illinois	11/20/2022	*	33:50	4-12	.333	1-5	.200	0-0	.000	0	5	5	4.0	3	0	2	0	2	9	16.0
UMES	11/25/2022	*	27:21	2-6	.333	1-4	.250	0-0	.000	0	4	4	4.0	0	3	0	0	0	5	13.8
at Michigan	11/29/2022	*	25:58	1-6	.167	0-2	.000	0-2	.000	0	4	4	4.0	2	0	1	0	0	2	11.8
Florida St.	12/03/2022	*	21:53	3-7	.429	2-4	.500	1-2	.500	0	2	2	3.7	3	0	3	1	0	9	11.4
James Madison	12/06/2022	*	26:15	3-8	.375	2-5	.400	0-0	.000	0	3	3	3.6	4	2	1	0	1	8	11.0
Houston	12/17/2022	*	24:10	3-6	.500	2-3	.667	2-2	1.000	0	6	6	3.9	1	0	1	0	0	10	10.9
at Miami (FL)	12/20/2022	*	13:04	0-7	.000	0-3	.000	0-0	.000	0	2	2	3.7	0	0	0	1	0	0	9.8
UAlbany	12/28/2022	*	31:08	7-13	.538	3-6	.500	3-3	1.000	1	1	2	3.5	0	0	1	2	0	20	10.7
at Georgia Tech	12/31/2022	*	31:28	3-12	.250	3-9	.333	2-2	1.000	2	1	3	3.5	1	4	0	0	5	11	10.8
at Pittsburgh	01/03/2023	*	30:08	6-12	.500	2-3	.667	0-0	.000	1	3	4	3.5	1	3	0	0	2	14	11.0
Syracuse	01/07/2023	*	33:54	4-11	.364	4-9	.444	4-7	.571	2	4	6	3.7	1	3	1	1	2	16	11.4
North Carolina	01/10/2023	*	36:26	4-13	.308	0-5	.000	4-7	.571	1	8	9	4.1	0	2	1	3	0	12	11.4
at Florida St.	01/14/2023	*	32:56	8-13	.615	4-7	.571	0-0	.000	1	6	7	4.3	2	0	1	0	1	20	11.9
Virginia Tech	01/18/2023	*	32:44	6-9	.667	2-3	.667	1-1	1.000	0	5	5	4.3	1	1	0	0	0	15	12.1
at Wake Forest	01/21/2023	*	37:24	9-21	.429	5-13	.385	2-4	.500	1	9	10	4.6	2	1	0	1	0	25	12.8
Boston College	01/28/2023	*	30:28	6-13	.462	3-7	.429	3-3	1.000	1	6	7	4.7	1	3	3	1	2	18	13.1
at Syracuse	01/30/2023	*	33:50	4-11	.364	3-9	.333	1-2	.500	0	0	0	4.5	2	1	1	0	1	12	13.1
at Virginia Tech	02/04/2023	*	30:38	2-9	.222	1-4	.250	1-3	.333	0	2	2	4.4	2	2	0	0	2	6	12.7
NC State	02/07/2023	*	22:56	0-5	.000	0-1	.000	2-2	1.000	0	2	2	4.3	1	1	0	0	0	2	12.2
Duke	02/11/2023	*	37:16	9-13	.692	3-5	.600	2-5	.400	1	2	3	4.2	0	0	1	0	1	23	12.7
at Louisville	02/15/2023	*	30:48	5-8	.625	1-2	.500	3-4	.750	1	4	5	4.3	2	3	1	0	2	14	12.8
Notre Dame	02/18/2023	*	35:54	4-11	.364	2-7	.286	2-2	1.000	0	4	4	4.2	0	2	0	0	0	12	12.7
at Boston College	02/22/2023	*	28:51	2-10	.200	0-4	.000	0-0	.000	0	3	3	4.2	1	1	1	0	0	4	12.4
Totals		26	775:59	110-263	.418	53-137	.387	49-69	.710	14	95	109	4.2	36	34	22	10	24	322	12.4

Gam Play		Minutes/ game	Points/ game	FG Pct	3FG Pct	FT Pct	Rebounds/ game	Assists/ game	Turnovers/ game	Assist/Turnover ratio	Steals/ game	Blocks/ game
	26	29.8	12.4	41.8	38.7	71.0	4.2	1.3	0.8	1.5	0.9	0.4



BEN VANDER PLAS

Graduate Student • Forward • 6-8 • 236 Ripon, Wis. • Ripon • Ohio University

2022-23 HIGHLIGHTS

 Recorded seven points and four rebounds in UVA debut vs. NCCU (11/7/22)

• Tallied 10 points, three rebounds and three assists vs. Monmouth (11/11/22)

(11/1/22)
 Scored 14 points vs. Baylor (11/18/22)
 Tallied eight points and game-high 10 rebounds vs. Illinois (11/20/22)
 Scored 10 points at Michigan (11/29/22)
 Netted 20 points (4-9 3FG) at Miami (12/20/22)
 Scored 10 is 200th crear rebound at General Tack (12/21/22)

- Registered 17 points, eight rebound at Georgia Tech (12/31/22) Registered 17 points, eight rebounds and career-high three blocks vs. UNC (1/10/23)

• Netted 15 points along with team-high seven rebounds and three assists at Florida State (1/14/23)

• Recorded 10 points, seven rebounds and three assists vs. Virginia Tech (1/18/23)

· Contributed eight points and seven rebounds at Wake Forest (1/21/23)

· Recorded seven points, six rebounds and six assists at Syracuse (1/30/23)

• Scored 13 points and added four steals vs. Duke (2/11/23)

• Recorded 10 points and 11 rebounds at Louisville (2/15/23)

VANDER PLAS CAREER STATISTICS

				Field Go	als	3-Poir	nt	F-Thro	ws		Rebo	unds							Sco	ring
SEASON	TEAM	GP-GS	MIN/AVG	FG-FGA	FG%	3FG-3FGA	3FG%	FT-FTA	FT%	OFF	DEF	тот	AVG	PF-FO	Α	то	BLK	STL	PTS	AVG
2018-19	Ohio	31-1	718/23.2	94-231	.407	50-162	.309	29-41	.707	40	122	162	5.2	55-0	48	33	15	28	267	8.6
2019-20	Ohio	31-31	1022/33.0	183-372	.492	41-137	.299	80-135	.593	39	175	214	6.9	84-2	86	89	21	32	487	15.7
2020-21	Ohio	25-25	845/33.8	114-263	.433	51-146	.349	42-55	.764	19	126	145	5.8	60-1	94	58	15	36	321	12.8
2021-22	Ohio	35-35	1237/35.4	166-362	.459	67-198	.338	98-138	.710	40	197	237	6.8	81-3	107	63	16	62	497	14.2
2022-23	UVa	26-12	654/25.2	69-168	.411	31-101	.307	27-48	.563	22	99	121	4.7	48-0	40	18	10	18	196	7.5
TOTAL FO	R UVa	26-12	654/25.2	69-168	.411	31-101	.307	27-48	.563	22	99	121	4.7	48-0	40	18	10	18	196	7.5
тоти	AL.	148-104	4476/30.2	626-1396	.448	240-744	.323	276-417	.662	160	719	879	5.9	328-6	375	261	77	176	1768	11.9


Single Game Highs

Statistic	Value	
Points	30	vs Miami (OH) 02/15/22
Rebounds	13	at Central Mich. 02/16/19, at Western Mich. 01/04/20
Assists	10	vs Central Mich. 02/22/22
Steals	4	11 times
Blocks	3	vs North Carolina 01/10/23
FG Made	11	at Buffalo 01/14/20, vs Toledo 03/12/21
FG Attempts	20	at Buffalo 01/14/20
3FG Made	6	at Akron 03/02/19, vs Kent St. 01/07/22
3FG Attempts	11	at Bowling Green 03/01/22
FT Made	9	vs Miami (OH) 02/15/22, at NIU 03/04/22
FT Attempts	12	vs Central Mich. 03/09/20

VANDER PLAS 2022-23 GAME-BY-GAME

				Tota	al	3-Point	ers	Free th	rows		Rebo	ounds	5							
Opponent	Date	GS	MIN	FG-FGA	РСТ	3FG-3FGA	РСТ	FT-FTA	РСТ	OFF	DEF	тот	AVG	PF	A	то	BLK	STL	PTS	AVG
N.C. Central	11/07/2022		22:52	2-5	.400	2-4	.500	1-2	.500	0	4	4	4.0	1	2	0	1	1	7	7.0
Monmouth	11/11/2022		19:11	3-4	.750	2-3	.667	2-3	.667	0	3	3	3.5	1	3	0	1	0	10	8.5
vs Baylor	11/18/2022		24:06	4-5	.800	2-3	.667	4-6	.667	0	2	2	3.0	1	1	1	0	1	14	10.3
vs Illinois	11/20/2022		24:10	0-3	.000	0-3	.000	8-9	.889	2	8	10	4.8	2	2	1	0	0	8	9.8
UMES	11/25/2022		19:07	1-3	.333	0-0	.000	0-1	.000	3	4	7	5.2	3	2	0	0	1	2	8.2
at Michigan	11/29/2022		24:23	4-5	.800	1-1	1.000	1-2	.500	0	0	0	4.3	1	1	1	0	0	10	8.5
Florida St.	12/03/2022		26:36	3-11	.273	1-5	.200	0-0	.000	1	3	4	4.3	2	1	0	1	0	7	8.3
James Madison	12/06/2022		25:55	1-4	.250	0-3	.000	1-2	.500	0	5	5	4.4	2	1	2	0	0	3	7.6
Houston	12/17/2022		16:59	0-7	.000	0-6	.000	0-0	.000	0	0	0	3.9	0	1	1	0	0	0	6.8
at Miami (FL)	12/20/2022		27:18	7-13	.538	4-9	.444	2-3	.667	2	2	4	3.9	3	2	1	0	0	20	8.1
UAlbany	12/28/2022	*	15:06	1-4	.250	1-4	.250	0-2	.000	1	1	2	3.7	3	1	0	1	0	3	7.6
at Georgia Tech	12/31/2022		21:04	1-3	.333	0-1	.000	1-2	.500	1	5	6	3.9	0	0	0	0	2	3	7.3
at Pittsburgh	01/03/2023		21:57	1-4	.250	0-3	.000	0-0	.000	1	0	1	3.7	2	0	0	0	2	2	6.8
Syracuse	01/07/2023		24:45	2-7	.286	2-6	.333	0-0	.000	0	4	4	3.7	1	1	2	1	1	6	6.8
North Carolina	01/10/2023		26:38	6-10	.600	3-7	.429	2-3	.667	1	7	8	4.0	2	1	0	3	2	17	7.5
at Florida St.	01/14/2023	*	34:10	6-11	.545	3-6	.500	0-0	.000	0	7	7	4.2	2	3	1	0	0	15	7.9
Virginia Tech	01/18/2023	*	29:33	4-11	.364	2-7	.286	0-0	.000	1	6	7	4.4	1	3	1	0	1	10	8.1
at Wake Forest	01/21/2023	*	28:56	3-7	.429	2-4	.500	0-0	.000	2	5	7	4.5	3	2	2	0	0	8	8.1
Boston College	01/28/2023	*	17:37	1-4	.250	0-1	.000	0-0	.000	0	3	3	4.4	1	1	1	0	0	2	7.7
at Syracuse	01/30/2023	*	32:06	3-7	.429	1-2	.500	0-0	.000	2	5	7	4.6	3	6	0	0	0	7	7.7
at Virginia Tech	02/04/2023	*	28:38	0-4	.000	0-3	.000	0-0	.000	0	5	5	4.6	1	2	0	0	1	0	7.3
NC State	02/07/2023	*	19:05	2-3	.667	0-1	.000	0-0	.000	1	2	3	4.5	2	0	0	0	0	4	7.2
Duke	02/11/2023	*	30:24	4-7	.571	0-2	.000	5-11	.455	0	4	4	4.5	4	2	1	1	4	13	7.4
at Louisville	02/15/2023	*	35:03	4-11	.364	2-8	.250	0-1	.000	3	8	11	4.8	2	0	1	0	1	10	7.5
Notre Dame	02/18/2023	*	28:35	3-8	.375	2-6	.333	0-0	.000	0	4	4	4.7	3	1	1	1	1	8	7.6
at Boston College	02/22/2023	*	29:57	3-7	.429	1-3	.333	0-1	.000	1	2	3	4.7	2	1	1	0	0	7	7.5
Totals		12	654:11	69-168	.411	31-101	.307	27-48	.563	22	99	121	4.7	48	40	18	10	18	196	7.5

Games Played	Minutes/ game	Points/ game	FG Pct	3FG Pct	FT Pct	Rebounds/ game	Assists/ game	Turnovers/ game	Assist/Turnover ratio	Steals/ game	Blocks/ game
26	25.2	7.5	41.1	30.7	56.3	4.7	1.5	0.7	2.2	0.7	0.4



O TAINE MURRAY

Sophomore • Guard • 6-5 • 205 Auckland, N.Z. • Rosmini College

- **2022-23 HIGHLIGHTS** Netted seven points in 16 minutes vs. Monmouth (11/11/22)
- Played 12 minutes vs. UMES (11/25/22)
- Played three minutes vs. JMU (12/6/22)
- Scored two points in nine minutes of action at Miami (12/20/22)
 Played four minutes at Georgia Tech (12/31/22)

MURRAY CAREER STATISTICS

				Field G	ioals	3-Poi	nt	F-Thr	ows	1	Rebo	ound	5						Sco	ring
SEASON	TEAM	GP-GS	MIN/AVG	FG-FGA	FG%	3FG-3FGA	3FG%	FT-FTA	FT%	OFF	DEF	тот	AVG	PF-FO	Α	то	BLK	STL	PTS	AVG
2021-22	UVa	19-0	143/7.5	13-33	.394	8-23	.348	4-8	.500	6	11	17	0.9	14-0	2	4	1	2	38	2.0
2022-23	UVa	8-0	63/7.8	4-14	.286	1-10	.100	3-4	.750	0	9	9	1.1	5-0	3	2	2	0	12	1.5
тоти	AL	27-0	206/7.6	17-47	.362	9-33	.273	7-12	.583	6	20	26	1.0	19-0	5	6	3	2	50	1.9

Single Game Highs

Statistic	Value	
Points	14	vs lowa 11/29/21
Rebounds	4	vs UMES 11/25/22
Assists	1	5 times
Steals	1	vs Radford 11/12/21, at NC State 01/22/22
Blocks	1	vs Pittsburgh 12/03/21, vs Monmouth 11/11/22, vs James Madison 12/06/22
FG Made	5	vs lowa 11/29/21
FG Attempts	7	vs lowa 11/29/21
3FG Made	4	vs lowa 11/29/21
3FG Attempts	6	vs lowa 11/29/21
FT Made	2	at Clemson 01/04/22, vs UAlbany 12/28/22
FT Attempts	2	5 times

MURRAY 2022-23 GAME-BY-GAME

				Tot	al	3-Pointe	ers	Free t	nrows		Rebo	und	5							
Opponent	Date	GS	MIN	FG-FGA	РСТ	3FG-3FGA	РСТ	FT-FTA	РСТ	OFF	DEF	тот	AVG	PF	A	то	BLK	STL	PTS	AVG
N.C. Central	11/07/2022		02:13	0-0	.000	0-0	.000	0-0	.000	0	1	1	1.0	0	0	0	0	0	0	0.0
Monmouth	11/11/2022		16:04	3-6	.500	1-3	.333	0-0	.000	0	0	0	0.5	2	1	0	1	0	7	3.5
UMES	11/25/2022		12:04	0-3	.000	0-3	.000	1-2	.500	0	4	4	1.7	2	1	0	0	0	1	2.7
James Madison	12/06/2022		03:09	0-0	.000	0-0	.000	0-0	.000	0	0	0	1.3	0	1	0	1	0	0	2.0
at Miami (FL)	12/20/2022		08:54	1-1	1.000	0-0	.000	0-0	.000	0	1	1	1.2	1	0	1	0	0	2	2.0
UAlbany	12/28/2022		13:15	0-2	.000	0-2	.000	2-2	1.000	0	3	3	1.5	0	0	0	0	0	2	2.0
at Georgia Tech	12/31/2022		04:09	0-1	.000	0-1	.000	0-0	.000	0	0	0	1.3	0	0	0	0	0	0	1.7
Boston College	01/28/2023		02:54	0-1	.000	0-1	.000	0-0	.000	0	0	0	1.1	0	0	1	0	0	0	1.5
Totals		0	62:42	4-14	.286	1-10	.100	3-4	.750	0	9	9	1.1	5	3	2	2	0	12	1.5

Games Played	Minutes/ game	Points/ game	FG Pct	3FG Pct	FT Pct	Rebounds/ game	Assists/ game	Turnovers/ game	Assist/Turnover ratio	Steals/ game	Blocks/ game
8	7.8	1.5	28.6	10.0	75.0	1.1	0.4	0.3	1.5	0.0	0.3



ISAAC MCKNEELY

Freshman • Guard • 6-4 • 179 Poca, W.Va. • Poca

2022-23 HIGHLIGHTS

- Scored three points in collegiate debut vs. NCCU (11/7/22) Game-high 15 points (4 of 6 3FG) vs. Monmouth (11/11/22)
- Tallied six points and three rebounds vs. UMES (11/25/22)
- Scored four points vs. JMU (12/6/22)
 Netted nine points (2 of 5 3FG) vs. Houston (12/17/22)
- Netted nine points (2 of 5 3FG) vs. Houston (12/17/22)
 Scored nine points (3 of 5 3FG) along with four rebounds at Georgia Tech (12/31/22)
 Drilled a pair of 3-pointers at Pitt (1/3/23)
 Scored 12 points on four 3-pointers vs. Syracuse (1/7/23)
 Scored 11 points (3-4 3FG) vs. UNC (1/10/23)
 Tallied seven points vs. Virginia Tech (1/18/23)
 Scored 11 points (3-6 3FG) at Wake Forest (1/21/23)
 Recorded 12 points and four rebounds vs. Boston College (1/28/23)

- Recorded 12 points and four rebounds vs. Boston College (1/28/23)
 Scored six points along with four rebounds at Syracuse (1/30/23)
- Scored eight points (2-2 3FG) at Virginia Tech (2/4/23)
 Netted eight points (2-5 3FG) vs. NC State (2/7/23)
- Scored six points (2-3 3FG) at Louisville (2/15/23)

MCKNEELY CAREER STATISTICS

				Field G	ioals	3-Poir	nt	F-Thr	ows	F	Rebo	und	5						Sco	ring
SEASON	TEAM	GP-GS	MIN/AVG	FG-FGA	FG%	3FG-3FGA	3FG%	FT-FTA	FT%	OFF	DEF	тот	AVG	PF-FO	Α	то	BLK	STL	PTS	AVG
2022-23	UVa	26-1	564/21.7	57-141	.404	42-103	.408	12-17	.706	7	52	59	2.3	30-0	21	20	4	11	168	6.5
TOTA	۱L	26-1	564/21.7	57-141	.404	42-103	.408	12-17	.706	7	52	59	2.3	30-0	21	20	4	11	168	6.5

Single Game Highs

Statistic	Value	
Points	15	vs Monmouth 11/11/22
Rebounds	5	vs Florida St. 12/03/22, at Miami (FL) 12/20/22
Assists	3	at Miami (FL) 12/20/22, at Wake Forest 01/21/23
Steals	1	11 times
Blocks	2	vs NC State 02/07/23
FG Made	5	vs Monmouth 11/11/22, vs Boston College 01/28/23
FG Attempts	9	at Miami (FL) 12/20/22
3FG Made	4	vs Monmouth 11/11/22, vs Syracuse 01/07/23
3FG Attempts	7	at Miami (FL) 12/20/22, vs Syracuse 01/07/23, at Boston College 02/22/23
FT Made	2	at Miami (FL) 12/20/22, vs Virginia Tech 01/18/23, at Wake Forest 01/21/23
FT Attempts	3	vs Monmouth 11/11/22

MCKNEELY 2022-23 GAME-BY-GAME

				Tota	al 🛛	3-Point	ers	Free t	hrows		Rebo	unds	5							
Opponent	Date	GS	MIN	FG-FGA	РСТ	3FG-3FGA	РСТ	FT-FTA	РСТ	OFF	DEF	тот	AVG	PF	Α	то	BLK	STL	PTS	AVG
N.C. Central	11/07/2022		22:42	1-4	.250	1-4	.250	0-0	.000	0	1	1	1.0	1	0	1	1	0	3	3.0
Monmouth	11/11/2022		27:36	5-8	.625	4-6	.667	1-3	.333	0	2	2	1.5	0	1	0	0	0	15	9.0
vs Baylor	11/18/2022		11:13	0-1	.000	0-0	.000	0-0	.000	0	0	0	1.0	1	2	0	0	0	0	6.0
vs Illinois	11/20/2022		15:03	1-3	.333	1-2	.500	0-0	.000	0	0	0	0.8	1	0	0	0	0	3	5.3
UMES	11/25/2022		11:59	2-6	.333	2-4	.500	0-0	.000	0	3	3	1.2	2	0	1	0	0	6	5.4
at Michigan	11/29/2022		09:39	0-1	.000	0-1	.000	0-0	.000	0	0	0	1.0	1	0	1	0	0	0	4.5
Florida St.	12/03/2022		18:44	1-5	.200	1-4	.250	1-2	.500	2	3	5	1.6	0	0	2	0	1	4	4.4
James Madison	12/06/2022		25:57	1-6	.167	1-5	.200	1-2	.500	1	1	2	1.6	0	1	1	0	1	4	4.4
Houston	12/17/2022		24:46	3-6	.500	2-5	.400	1-1	1.000	0	2	2	1.7	1	0	0	0	0	9	4.9
at Miami (FL)	12/20/2022		30:43	1-9	.111	1-7	.143	2-2	1.000	0	5	5	2.0	1	3	2	0	1	5	4.9
UAlbany	12/28/2022	*	27:56	2-7	.286	0-3	.000	1-1	1.000	0	3	3	2.1	2	2	1	0	1	5	4.9
at Georgia Tech	12/31/2022		24:28	3-5	.600	3-5	.600	0-0	.000	1	3	4	2.3	2	2	3	0	0	9	5.3
at Pittsburgh	01/03/2023		22:52	2-5	.400	2-5	.400	0-0	.000	0	0	0	2.1	2	0	0	0	1	6	5.3
Syracuse	01/07/2023		22:24	4-7	.571	4-7	.571	0-0	.000	0	3	3	2.1	2	0	1	0	1	12	5.8
North Carolina	01/10/2023		21:00	4-5	.800	3-4	.750	0-0	.000	0	1	1	2.1	1	1	0	0	0	11	6.1
at Florida St.	01/14/2023		19:29	1-5	.200	1-2	.500	0-0	.000	0	0	0	1.9	0	1	0	0	1	3	5.9
Virginia Tech	01/18/2023		16:47	2-3	.667	1-2	.500	2-2	1.000	0	1	1	1.9	2	1	0	0	0	7	6.0
at Wake Forest	01/21/2023		23:01	3-8	.375	3-6	.500	2-2	1.000	0	2	2	1.9	3	3	0	1	1	11	6.3
Boston College	01/28/2023		24:29	5-8	.625	2-4	.500	0-0	.000	0	4	4	2.0	1	0	0	0	0	12	6.6
at Syracuse	01/30/2023		17:52	2-4	.500	2-4	.500	0-0	.000	0	4	4	2.1	0	0	2	0	0	6	6.6
at Virginia Tech	02/04/2023		22:22	3-4	.750	2-2	1.000	0-0	.000	0	4	4	2.2	1	0	1	0	0	8	6.6
NC State	02/07/2023		28:11	3-7	.429	2-5	.400	0-0	.000	1	3	4	2.3	1	2	0	2	1	8	6.7
Duke	02/11/2023		22:14	2-7	.286	0-3	.000	0-1	.000	0	0	0	2.2	0	0	2	0	1	4	6.6
at Louisville	02/15/2023		27:25	3-4	.750	2-3	.667	0-0	.000	0	1	1	2.1	2	2	1	0	0	8	6.6
Notre Dame	02/18/2023		20:29	1-5	.200	0-3	.000	1-1	1.000	1	3	4	2.2	1	0	0	0	0	3	6.5
at Boston College	02/22/2023		25:08	2-8	.250	2-7	.286	0-0	.000	1	3	4	2.3	2	0	1	0	1	6	6.5
Totals		1	564:29	57-141	.404	42-103	.408	12-17	.706	7	52	59	2.3	30	21	20	4	11	168	6.5

Games Played	Minutes/ game	Points/ game	FG Pct	3FG Pct	FT Pct	Rebounds/ game	Assists/ game	Turnovers/ game	Assist/Turnover ratio	Steals/ game	Blocks/ game
26	21.7	6.5	40.4	40.8	70.6	2.3	0.8	0.8	1.1	0.4	0.2



2 CHASE COLEMAN

Senior • Guard • 5-10 • 165 Norfolk, Va. • Maury

- **2022-23 HIGHLIGHTS** Dished two assists in nine minutes vs. Monmouth (11/11/22)
- Scored three points in five minutes of action vs. UMES (11/25/22)
- Played five minutes vs. UAlbany (12/28/22)
 Made 1 of 2 free throws in three minutes at Georgia Tech (12/31/22) Saw action vs. Boston College (1/28/23)

COLEMAN CAREER STATISTICS

				Field C	Goals	3-Poir	nt	F-Thr	ows		Rebo	unds	5						Sco	ring
SEASON	TEAM	GP-GS	MIN/AVG	FG-FGA	FG%	3FG-3FGA	3FG%	FT-FTA	FT%	OFF	DEF	тот	AVG	PF-FO	A	то	BLK	STL	PTS	AVG
2019-20	UVa	17-0	87/5.1	5-18	.278	2-8	.250	0-0	.000	0	8	8	0.5	9-0	4	7	0	5	12	0.7
2020-21	UVa	5-0	7/1.4	1-1	1.000	0-0	.000	0-0	.000	0	1	1	0.2	1-0	0	0	0	0	2	0.4
2021-22	UVa	4-0	7/1.8	1-2	.500	0-1	.000	0-0	.000	0	0	0	0.0	0-0	0	2	0	1	2	0.5
2022-23	UVa	5-0	24/4.8	1-6	.167	1-4	.250	1-3	.333	0	0	0	0.0	3-0	4	2	0	0	4	0.8
тоти	۱L	31-0	125/4.0	8-27	.296	3-13	.231	1-3	.333	0	9	9	0.3	13-0	8	11	0	6	20	0.6

Single Game Highs

Statistic	Value	
Points	3	vs Virginia Tech 01/04/20, vs Arizona St. 11/24/19, vs UMES 11/25/22
Rebounds	2	vs Massachusetts 11/23/19
Assists	2	vs Monmouth 11/11/22
Steals	1	6 times
FG Made	1	8 times
FG Attempts	3	vs James Madison 11/10/19, vs Arizona St. 11/24/19
3FG Made	1	vs Virginia Tech 01/04/20, vs Arizona St. 11/24/19, vs UMES 11/25/22
3FG Attempts	2	at Boston College 01/07/20, vs Arizona St. 11/24/19
FT Made	1	at Georgia Tech 12/31/22
FT Attempts	2	at Georgia Tech 12/31/22

COLEMAN 2022-23 GAME-BY-GAME

				Tota	al	3-Point	ers	Free th	rows		Rebo	ound	5							
Opponent	Date	GS	MIN	FG-FGA	РСТ	3FG-3FGA	РСТ	FT-FTA	РСТ	OFF	DEF	тот	AVG	PF	Α.	το ι	BLK	STL F	ртs	AVG
Monmouth	11/11/2022		08:30	0-1	.000	0-1	.000	0-1	.000	0	0	0	0.0	1	2	1	0	0	0	0.0
UMES	11/25/2022		04:42	1-2	.500	1-1	1.000	0-0	.000	0	0	0	0.0	0	1	1	0	0	3	1.5
UAlbany	12/28/2022		05:10	0-2	.000	0-1	.000	0-0	.000	0	0	0	0.0	0	1	0	0	0	0	1.0
at Georgia Tech	12/31/2022		02:34	0-0	.000	0-0	.000	1-2	.500	0	0	0	0.0	1	0	0	0	0	1	1.0
Boston College	01/28/2023		02:54	0-1	.000	0-1	.000	0-0	.000	0	0	0	0.0	1	0	0	0	0	0	0.8
Totals		0	23:50	1-6	.167	1-4	.250	1-3	.333	0	0	0	0.0	3	4	2	0	0	4	0.8

Games Played	Minutes/ game	Points/ game	FG Pct	3FG Pct	FT Pct	Rebounds/ game	Assists/ game	Turnovers/ game	Assist/Turnover ratio	Steals/ game	Blocks/ game
5	4.8	0.8	16.7	25.0	33.3	0.0	0.8	0.4	2.0	0.0	0.0



3 RYAN DUNN

Freshman • Guard • 6-8 • 208 Freeport, N.Y. • Perkiomen School

2022-23 HIGHLIGHTS

• Tallied 13 points, six rebounds, three blocks and two steals in collegiate debut vs. Monmouth (11/11/22)

• Played 12 minutes vs. UMES (11/25/22)

• Scored four points (4 of 4 FT) and had five rebounds in 15 minutes vs. FSU (12/3/22) • Recorded four points, five rebounds and three blocks in 18 minutes

vs. JMU (12/6/22) • Registered two points, three rebounds and one block at Georgia Tech

Registered two points, three rebounds and one blocks at Elorida State (1/23/22)
 Tallied nine points, four rebounds and three blocks at Florida State (1/14/23)
 Recorded three points, three rebounds and three blocks vs. Virginia

Tech (1/18/23)

• Tallied career highs in rebounds (8) and minutes (30) at Wake Forest (1/21/28)

• Chipped in six points, four rebounds, two steals and one block vs. Boston College (1/28/23)

Blocked two shots at Virginia Tech (2/4/23)

• Registered four rebounds and two blocks at Boston College (2/22/23)

DUNN 2022-23 GAME-BY-GAME

DUNN CAREER STATISTICS

				Field G	ioals	3-Poir	nt	F-Thr	ows	- 1	Rebo	unds	5						Sco	ring
SEASON	TEAM	GP-GS	MIN/AVG	FG-FGA	FG%	3FG-3FGA	3FG%	FT-FTA	FT%	OFF	DEF	тот	AVG	PF-FO	A	то	BLK	STL	PTS	AVG
2022-23	UVa	24-0	291/12.1	23-45	.511	4-14	.286	7-14	.500	13	52	65	2.7	27-0	7	12	24	9	57	2.4
TOTA	LL	24-0	291/12.1	23-45	.511	4-14	.286	7-14	.500	13	52	65	2.7	27-0	7	12	24	9	57	2.4

Single Game Highs

Single Game ringits		
Statistic	Value	
Points	13	vs Monmouth 11/11/22
Rebounds	8	at Wake Forest 01/21/23
Assists	2	vs Monmouth 11/11/22
Steals	2	4 times
Blocks	3	4 times
FG Made	5	vs Monmouth 11/11/22
FG Attempts	7	at Florida St. 01/14/23
3FG Made	1	4 times
3FG Attempts	3	vs Virginia Tech 01/18/23
FT Made	4	vs Florida St. 12/03/22
FT Attempts	4	vs Monmouth 11/11/22, vs Florida St. 12/03/22

				Tot	al	3-Point	ers	Free t	hrows		Rebo	unds	5							
Opponent	Date	GS	MIN	FG-FGA	РСТ	3FG-3FGA	РСТ	FT-FTA	РСТ	OFF	DEF	тот	AVG	PF	A	то	BLK	STL	PTS	AVG
Monmouth	11/11/2022		26:42	5-6	.833	1-1	1.000	2-4	.500	1	5	6	6.0	3	2	0	3	2	13	13.0
vs Baylor	11/18/2022		06:34	1-2	.500	1-1	1.000	0-1	.000	0	0	0	3.0	1	0	0	0	0	3	8.0
vs Illinois	11/20/2022		03:22	0-0	.000	0-0	.000	0-0	.000	0	1	1	2.3	0	0	0	0	0	0	5.3
UMES	11/25/2022		11:43	0-2	.000	0-1	.000	0-0	.000	0	0	0	1.8	0	0	1	1	0	0	4.0
at Michigan	11/29/2022		04:34	0-0	.000	0-0	.000	0-0	.000	0	1	1	1.6	0	0	0	0	0	0	3.2
Florida St.	12/03/2022		15:05	0-0	.000	0-0	.000	4-4	1.000	0	5	5	2.2	3	0	0	1	0	4	3.3
James Madison	12/06/2022		18:40	2-5	.400	0-2	.000	0-0	.000	0	5	5	2.6	3	0	0	3	0	4	3.4
Houston	12/17/2022		03:08	0-0	.000	0-0	.000	0-0	.000	0	1	1	2.4	0	0	0	0	0	0	3.0
at Miami (FL)	12/20/2022		16:28	0-2	.000	0-0	.000	0-0	.000	1	1	2	2.3	1	0	0	1	0	0	2.7
UAlbany	12/28/2022		18:02	1-2	.500	0-1	.000	0-0	.000	0	3	3	2.4	1	0	2	1	0	2	2.6
at Georgia Tech	12/31/2022		11:44	1-1	1.000	0-0	.000	0-0	.000	1	2	3	2.5	0	1	1	1	0	2	2.5
at Pittsburgh	01/03/2023		04:55	0-1	.000	0-0	.000	0-0	.000	1	1	2	2.4	2	0	1	0	0	0	2.3
North Carolina	01/10/2023		01:27	0-0	.000	0-0	.000	0-0	.000	0	2	2	2.4	0	0	0	0	0	0	2.2
at Florida St.	01/14/2023		16:57	4-7	.571	1-2	.500	0-0	.000	3	1	4	2.5	2	0	0	3	0	9	2.6
Virginia Tech	01/18/2023		24:24	1-4	.250	0-3	.000	1-1	1.000	1	2	3	2.5	1	1	1	3	2	3	2.7
at Wake Forest	01/21/2023		30:11	2-3	.667	1-2	.500	0-0	.000	2	6	8	2.9	4	1	2	1	0	5	2.8
Boston College	01/28/2023		15:45	3-3	1.000	0-0	.000	0-0	.000	1	3	4	2.9	1	1	1	1	2	6	3.0
at Syracuse	01/30/2023		08:28	1-4	.250	0-0	.000	0-0	.000	1	1	2	2.9	2	0	1	0	0	2	2.9
at Virginia Tech	02/04/2023		10:05	1-1	1.000	0-0	.000	0-0	.000	0	2	2	2.8	0	0	0	2	1	2	2.9
NC State	02/07/2023		02:12	0-0	.000	0-0	.000	0-0	.000	0	0	0	2.7	0	0	1	0	0	0	2.8
Duke	02/11/2023		15:52	1-1	1.000	0-0	.000	0-0	.000	0	3	3	2.7	0	0	1	1	0	2	2.7
at Louisville	02/15/2023		06:04	0-0	.000	0-0	.000	0-2	.000	1	2	3	2.7	2	1	0	0	0	0	2.6
Notre Dame	02/18/2023		10:03	0-1	.000	0-1	.000	0-0	.000	0	1	1	2.7	1	0	0	0	2	0	2.5
at Boston College	02/22/2023		08:10	0-0	.000	0-0	.000	0-2	.000	0	4	4	2.7	0	0	0	2	0	0	2.4
Totals		0	290:36	23-45	.511	4-14	.286	7-14	.500	13	52	65	2.7	27	7	12	24	9	57	2.4

Games Played	Minutes/ game	Points/ game	FG Pct	3FG Pct	FT Pct	Rebounds/ game	Assists/ game	Turnovers/ game	Assist/Turnover ratio	Steals/ game	Blocks/ game
24	12.1	2.4	51.1	28.6	50.0	2.7	0.3	0.5	0.6	0.4	1.0



KADIN SHEDRICK

RS Junior • Forward • 6-11 • 231 Holly Springs, N.C. • Holly Springs

2022-23 HIGHLIGHTS

• Tallied 10 points, seven rebounds, two steals and two blocks vs. NCCU (11/7/22)

· Scored nine points along with a game-high seven rebounds vs. Monmouth (11/11/22)

• Registered 17 points and two blocks vs. Baylor (11/18/22) • Recorded 13 points (4-4 FG, 5-5 FT), three steals and two blocks vs. UMES (11/25/22)

• Tallied 12 points (5-6 FG) and two steals at Michigan (11/29/22)

Blocked four shots vs. FSU (12/3/22) and JMU (12/2/2)
 Scored team-high 16 points vs. Houston (12/17/22)
 Netted eight points and six rebounds vs. UAlbany (12/28/22)

• Had 11 points, four rebounds and two blocks at Georgia Tech

(12/31/22)

• Reached double figures with 10 points at Pitt (1/3/23)

• Posted 10 points, seven rebounds, four blocks and three steals vs.

Syracuse (1/7/23) • Recorded 10 points and six rebounds vs. NC State (2/7/23)

SHEDRICK CAREER STATISTICS

				Field G	oals	3-Poir	nt	F-Thro	ws		Rebo	ounds							Scor	ring
SEASON	TEAM	GP-GS	MIN/AVG	FG-FGA	FG%	3FG-3FGA	3FG%	FT-FTA	FT%	OFF	DEF	тот	AVG	PF-FO	Α	то	BLK	STL	PTS	AVG
2020-21	UVa	11-0	87/7.9	11-21	.524	0-1	.000	6-9	.667	12	12	24	2.2	14-0	3	6	4	2	28	2.5
2021-22	UVa	35-19	727/20.8	91-142	.641	0-1	.000	61-86	.709	55	123	178	5.1	97-2	8	31	67	20	243	6.9
2022-23	UVa	25-14	435/17.4	55-82	.671	1-4	.250	43-54	.796	28	59	87	3.5	61-2	15	17	32	23	154	6.2
тоти	AL.	71-33	1249/17.6	157-245	.641	1-6	.167	110-149	.738	95	194	289	4.1	172-4	26	54	103	45	425	6.0

Single Game Highs

Statistic	Value	
Points	20	at Louisville 03/05/22
Rebounds	13	at Miami (FL) 02/19/22
Assists	2	4 times
Steals	3	4 times
Blocks	6	vs Clemson 12/22/21
FG Made	8	at Duke 02/07/22, at Louisville 03/05/22
FG Attempts	9	at Louisville 03/05/22
3FG Made	1	at Michigan 11/29/22
3FG Attempts	1	6 times
FT Made	10	vs Radford 11/12/21
FT Attempts	10	vs Radford 11/12/21

SHEDRICK 2022-23 GAME-BY-GAME

				Tot	al	3-Point	ers	Free th	nrows		Rebo	unds	5							
Opponent	Date	GS	MIN	FG-FGA	РСТ	3FG-3FGA	РСТ	FT-FTA	РСТ	OFF	DEF	тот	AVG	PF	Α	то	BLK	STL	PTS	AVG
N.C. Central	11/07/2022	*	27:15	3-6	.500	0-1	.000	4-4	1.000	2	5	7	7.0	3	2	0	2	2	10	10.0
Monmouth	11/11/2022	*	20:54	2-4	.500	0-0	.000	5-6	.833	2	5	7	7.0	2	0	1	1	3	9	9.5
vs Baylor	11/18/2022	*	32:16	6-6	1.000	0-0	.000	5-7	.714	0	3	3	5.7	5	1	2	2	2	17	12.0
vs Illinois	11/20/2022	*	19:21	2-3	.667	0-0	.000	3-4	.750	1	5	6	5.8	2	1	2	1	0	7	10.8
UMES	11/25/2022	*	17:01	4-4	1.000	0-0	.000	5-5	1.000	3	0	3	5.2	0	1	1	2	3	13	11.2
at Michigan	11/29/2022	*	22:14	5-6	.833	1-1	1.000	1-3	.333	0	1	1	4.5	5	0	0	0	2	12	11.3
Florida St.	12/03/2022	*	23:50	1-3	.333	0-0	.000	1-2	.500	2	4	6	4.7	4	0	0	4	0	3	10.1
James Madison	12/06/2022	*	24:59	1-3	.333	0-1	.000	0-0	.000	0	5	5	4.8	2	1	1	4	1	2	9.1
Houston	12/17/2022	*	28:49	7-8	.875	0-0	.000	2-2	1.000	2	1	3	4.6	3	1	1	1	0	16	9.9
at Miami (FL)	12/20/2022	*	10:43	1-2	.500	0-0	.000	0-0	.000	0	1	1	4.2	2	0	1	1	0	2	9.1
UAlbany	12/28/2022		22:00	3-6	.500	0-0	.000	2-2	1.000	1	5	6	4.4	1	1	0	1	1	8	9.0
at Georgia Tech	12/31/2022	*	16:53	3-4	.750	0-0	.000	5-5	1.000	2	2	4	4.3	4	1	1	2	1	11	9.2
at Pittsburgh	01/03/2023	*	26:36	4-5	.800	0-0	.000	2-2	1.000	2	2	4	4.3	3	2	3	1	0	10	9.2
Syracuse	01/07/2023	*	23:29	4-6	.667	0-0	.000	3-4	.750	3	4	7	4.5	4	0	1	4	3	11	9.4
North Carolina	01/10/2023	*	17:51	1-2	.500	0-0	.000	0-0	.000	2	0	2	4.3	2	0	1	1	0	2	8.9
at Florida St.	01/14/2023		05:10	0-0	.000	0-0	.000	0-0	.000	0	1	1	4.1	1	0	0	0	1	0	8.3
Virginia Tech	01/18/2023		04:20	0-0	.000	0-0	.000	0-0	.000	0	1	1	3.9	0	0	0	0	1	0	7.8
at Wake Forest	01/21/2023		02:56	0-0	.000	0-0	.000	0-0	.000	0	0	0	3.7	0	1	0	0	0	0	7.4
Boston College	01/28/2023		14:42	1-2	.500	0-1	.000	0-0	.000	1	1	2	3.6	4	1	0	1	1	2	7.1
at Syracuse	01/30/2023		10:58	2-2	1.000	0-0	.000	0-0	.000	0	1	1	3.5	3	0	0	0	1	4	7.0
NC State	02/07/2023		26:30	3-5	.600	0-0	.000	4-6	.667	0	6	6	3.6	3	0	0	1	0	10	7.1
Duke	02/11/2023		07:11	0-0	.000	0-0	.000	1-2	.500	1	0	1	3.5	4	1	1	1	0	1	6.8
at Louisville	02/15/2023		08:17	1-2	.500	0-0	.000	0-0	.000	0	2	2	3.4	0	1	0	1	0	2	6.6
Notre Dame	02/18/2023		10:04	0-0	.000	0-0	.000	0-0	.000	1	2	3	3.4	3	0	0	0	1	0	6.3
at Boston College	02/22/2023		10:40	1-3	.333	0-0	.000	0-0	.000	3	2	5	3.5	1	0	1	1	0	2	6.2
Totals		14	434:59	55-82	.671	1-4	.250	43-54	.796	28	59	87	3.5	61	15	17	32	23	154	6.2

Games Played	Minutes/ game	Points/ game	FG Pct	3FG Pct	FT Pct	Rebounds/ game	Assists/ game	Turnovers/ game	Assist/Turnover ratio	Steals/ game	Blocks/ game
25	17.4	6.2	67.1	25.0	79.6	3.5	0.6	0.7	0.9	0.9	1.3



22 FRANCISCO CAFFARO

RS Senior • Center • 7-1 • 254 Santa Fe, Argentina • NBA Global Academy

2022-23 HIGHLIGHTS

Tallied 10 points and four rebounds vs. NCCU (11/7/22)
Missed Monmouth game due to participation with Argentina National Team at World Cup qualifier in the Dominican Republic on Nov. 10
Scored nine points along with six rebounds for Argentina in a World Cup qualifier vs. the Dominican Republic on Nov. 10
Recorded four points and two rebounds at Miami (12/20/22)
Missed the Pitt game (1/3/23) with a foot injury

CAFFARO CAREER STATISTICS

				Field G	oals	3-Poir	nt	F-Thre	ows		Rebo	unds							Sco	ring
SEASON	TEAM	GP-GS	MIN/AVG	FG-FGA	FG%	3FG-3FGA	3FG%	FT-FTA	FT%	OFF	DEF	тот	AVG	PF-FO	Α	то	BLK	STL	PTS	AVG
2019-20	UVa	20-2	150/7.5	9-17	.529	0-0	.000	10-15	.667	10	14	24	1.2	24-0	0	9	5	2	28	1.4
2020-21	UVa	17-0	117/6.9	6-12	.500	0-0	.000	8-10	.800	9	12	21	1.2	16-0	2	7	1	0	20	1.2
2021-22	UVa	35-16	620/17.7	55-105	.524	0-0	.000	41-68	.603	55	107	162	4.6	79-3	8	32	11	7	151	4.3
2022-23	UVa	15-0	111/7.4	9-13	.692	0-0	.000	6-12	.500	10	15	25	1.7	20-0	1	6	1	0	24	1.6
тот	AL	87-18	998/11.5	79-147	.537	0-0	.000	65-105	.619	84	148	232	2.7	139-3	11	54	18	9	223	2.6

Single Game Highs

Statistic	Value	
Points	16	vs Virginia Tech 01/12/22
Rebounds	12	at Notre Dame 01/29/22
Assists	1	11 times
Steals	2	at Notre Dame 01/29/22
Blocks	2	vs Fairleigh Dickinson 12/18/21, vs Florida St. 02/26/22
FG Made	5	vs Virginia Tech 01/12/22, at Notre Dame 01/29/22
FG Attempts	9	vs Wake Forest 01/15/22, at Notre Dame 01/29/22
FT Made	6	vs Virginia Tech 01/12/22
FT Attempts	10	vs Virginia Tech 01/12/22

CAFFARO 2022-23 GAME-BY-GAME

				Tot	al	3-Pointe	ers	Free t	hrows	I	Rebo	unds	5							
Opponent	Date	GS	MIN	FG-FGA	РСТ	3FG-3FGA	РСТ	FT-FTA	РСТ	OFF	DEF	тот	AVG	PF	Α	то	BLK	STL	PTS	AVG
N.C. Central	11/07/2022		10:12	3-3	1.000	0-0	.000	4-5	.800	1	3	4	4.0	2	1	0	0	0	10	10.0
vs Baylor	11/18/2022		06:18	1-1	1.000	0-0	.000	0-0	.000	2	0	2	3.0	2	0	0	0	0	2	6.0
vs Illinois	11/20/2022		09:43	1-1	1.000	0-0	.000	0-0	.000	1	1	2	2.7	2	0	1	1	0	2	4.7
UMES	11/25/2022		11:53	1-1	1.000	0-0	.000	0-0	.000	1	1	2	2.5	1	0	1	0	0	2	4.0
at Michigan	11/29/2022		03:57	0-1	.000	0-0	.000	0-0	.000	0	0	0	2.0	3	0	1	0	0	0	3.2
Florida St.	12/03/2022		03:48	0-0	.000	0-0	.000	0-0	.000	1	1	2	2.0	0	0	0	0	0	0	2.7
at Miami (FL)	12/20/2022		07:53	1-1	1.000	0-0	.000	2-2	1.000	1	1	2	2.0	2	0	1	0	0	4	2.9
UAlbany	12/28/2022		13:27	1-1	1.000	0-0	.000	0-5	.000	0	2	2	2.0	1	0	1	0	0	2	2.8
at Georgia Tech	12/31/2022		05:46	0-1	.000	0-0	.000	0-0	.000	0	0	0	1.8	1	0	0	0	0	0	2.4
Syracuse	01/07/2023		04:52	0-1	.000	0-0	.000	0-0	.000	0	2	2	1.8	1	0	1	0	0	0	2.2
North Carolina	01/10/2023		05:18	0-0	.000	0-0	.000	0-0	.000	1	2	3	1.9	2	0	0	0	0	0	2.0
at Wake Forest	01/21/2023		04:27	1-1	1.000	0-0	.000	0-0	.000	1	0	1	1.8	0	0	0	0	0	2	2.0
Boston College	01/28/2023		07:19	0-0	.000	0-0	.000	0-0	.000	0	1	1	1.8	0	0	0	0	0	0	1.8
at Virginia Tech	02/04/2023		05:19	0-1	.000	0-0	.000	0-0	.000	1	0	1	1.7	1	0	0	0	0	0	1.7
Duke	02/11/2023		11:01	0-0	.000	0-0	.000	0-0	.000	0	1	1	1.7	2	0	0	0	0	0	1.6
Totals		0	111:13	9-13	.692	0-0	.000	6-12	.500	10	15	25	1.7	20	1	6	1	0	24	1.6

Games Played	Minutes/ game	Points/ game	FG Pct	3FG Pct	FT Pct	Rebounds/ game	Assists/ game	Turnovers/ game	Assist/Turnover ratio	Steals/ game	Blocks/ game
15	7.4	1.6	69.2	0.0	50.0	1.7	0.1	0.4	0.2	0.0	0.1



24 TRISTAN HOW

Junior • Forward • 6-7 • 202 Virginia Beach, Va. • Norfolk Collegiate

2022-23 HIGHLIGHTS

 Scored three points along with three rebounds in collegiate debut vs. Monmouth (11/11/22)

Totaled three rebounds in three minutes at Georgia Tech (12/31/22)
 Saw action vs. Boston College (1/28/23)

HOW CAREER STATISTICS

				Field G	ioals	3-Poir	nt	F-Thr	ows	I	Rebo	unds	5						Sco	oring
SEASON	TEAM	GP-GS	MIN/AVG	FG-FGA	FG%	3FG-3FGA	3FG%	FT-FTA	FT%	OFF	DEF	тот	AVG	PF-FO	A	то	BLK	STL	PTS	AVG
2022-23	UVa	3-0	9/3.1	1-4	.250	0-0	.000	1-4	.250	3	4	7	2.3	2-0	0	0	0	0	3	1.0
TOTA	۱L	3-0	9/3.1	1-4	.250	0-0	.000	1-4	.250	3	4	7	2.3	2-0	0	0	0	0	3	1.0

Single Game Highs

Single Game mgns		
Statistic	Value	
Points	3	vs Monmouth 11/11/22
Rebounds	3	vs Monmouth 11/11/22, at Georgia Tech 12/31/22
FG Made	1	vs Monmouth 11/11/22
FG Attempts	3	at Georgia Tech 12/31/22
FT Made	1	vs Monmouth 11/11/22
FT Attempts	2	vs Monmouth 11/11/22, at Georgia Tech 12/31/22

HOW 2022-23 GAME-BY-GAME

				Tot	al	3-Point	ers	Free th	rows	I	Rebo	unds	5				
Opponent	Date	GS	MIN	FG-FGA	РСТ	3FG-3FGA	РСТ	FT-FTA	РСТ	OFF	DEF	тот	AVG	PF A TO) BLK	STL	PTS AVG
Monmouth	11/11/2022		05:02	1-1	1.000	0-0	.000	1-2	.500	1	2	3	3.0	100) 0	0	3 3.0
at Georgia Tech	12/31/2022		02:34	0-3	.000	0-0	.000	0-2	.000	2	1	3	3.0	10() 0	0	0 1.5
Boston College	01/28/2023		01:39	0-0	.000	0-0	.000	0-0	.000	0	1	1	2.3	000) 0	0	0 1.0
Totals		0	09:15	1-4	.250	0-0	.000	1-4	.250	3	4	7	2.3	200) 0	0	3 1.0

Games Played	Minutes/ game	Points/ game	FG Pct	3FG Pct	FT Pct	Rebounds/ game	Assists/ game	Turnovers/ game	Assist/Turnover ratio	Steals/ game	Blocks/ game
3	3.1	1.0	25.0	0.0	25.0	2.3	0.0	0.0	0.0	0.0	0.0



2022-23 Virginia Men's Basketball **Combined Team Statistics** All games

Att.

13238

13487

8707

7678

13882

12200

14280

14193

14629

7257

14269

5371

6464

14217

14629

9043

14629

12443

14629

19272

8925

14070

14629

11570

14230

8194

Score

73-61

89-42

86-79

70-61

72-45

70-68

62-57

55-50

61-69

64-66

66-46

74-56

65-68

73-66

65-58

67-58

78-68

76-67

76-57

67-62

68-74

63-50

69-62

61-58

57-55

48-63

Game Records					Score by Periods				
Record	Overall	Home	Away	Neutral	Team	1st	2nd	ОТ	тот
ALL GAMES	21-5	13-1	6-4	2-0	Virginia	831	933	11	1775
CONFERENCE	13-4	8-0	5-4	0-0	virginia			11	1//5
NON-CONFERENCE	8-1	5-1	1-0	2-0	Opponents	725	837	4	1566

Team Box Score

Na	Distan				Tota	l	3-Poir	nt	F-Thre	w		Rebo	ounds	6								
NO.	Player	GP-GS	MIN	AVG	FG-FGA	FG%	3FG-3FGA	3FG%	FT-FTA	FT%	OFF	DEF	тот	AVG	PF	DQ	Α	то	BLK	STL	PTS	AVG
4	FRANKLIN, Armaan	26-26	775:59	29.8	110-263	.418	53-137	.387	49-69	.710	14	95	109	4.2	36	0	34	22	10	24	322	12.4
0	CLARK, Kihei	26-26	864:57	33.3	96-222	.432	32-81	.395	78-104	.750	11	58	69	2.7	41	0	149	53	3	29	302	11.6
1	GARDNER, Jayden	26-26	644:00	24.8	117-228	.513	0-2	.000	60-90	.667	52	82	134	5.2	46	0	17	28	12	24	294	11.3
2	BEEKMAN, Reece	25-25	788:49	31.6	79-196	.403	24-63	.381	57-70	.814	15	63	78	3.1	45	0	122	39	13	38	239	9.6
5	VANDER PLAS, Ben	26-12	654:11	25.2	69-168	.411	31-101	.307	27-48	.563	22	99	121	4.7	48	0	40	18	10	18	196	7.5
11	MCKNEELY, Isaac	26-1	564:29	21.7	57-141	.404	42-103	.408	12-17	.706	7	52	59	2.3	30	0	21	20	4	11	168	6.5
21	SHEDRICK, Kadin	25-14	434:59	17.4	55-82	.671	1-4	.250	43-54	.796	28	59	87	3.5	61	2	15	17	32	23	154	6.2
13	DUNN, Ryan	24-0	290:36	12.1	23-45	.511	4-14	.286	7-14	.500	13	52	65	2.7	27	0	7	12	24	9	57	2.4
22	CAFFARO, Francisco	15-0	111:13	7.4	9-13	.692	0-0	.000	6-12	.500	10	15	25	1.7	20	0	1	6	1	0	24	1.6
10	MURRAY, Taine	8-0	62:42	7.8	4-14	.286	1-10	.100	3-4	.750	0	9	9	1.1	5	0	3	2	2	0	12	1.5
24	HOW, Tristan	3-0	09:15	3.1	1-4	.250	0-0	.000	1-4	.250	3	4	7	2.3	2	0	0	0	0	0	3	1.0
12	COLEMAN, Chase	5-0	23:50	4.8	1-6	.167	1-4	.250	1-3	.333	0	0	0	0.0	3	0	4	2	0	0	4	0.8
Теа	im										38	33	71					12				
Tot	al	26	5225		621-1382	.449	189-519	.364	344-489	.703	213	621	834	32.1	364	2	413	231	111	176	1775	68.3
Op	ponents	26	5225		568-1362	.417	184-537	.343	246-330	.745	209	619	828	31.8	429	11	303	325	96	127	1566	60.2

	UVA	OPP	Date	Opponent	
Scoring	1775	1566	11/07/2022	N.C. Central	W
Points per game	68.3	60.2	11/11/2022	Monmouth	W
Scoring margin	+8.0	-	11/18/2022	vs Baylor	w
Field goals-att	621-1382	568-1362	11/20/2022	vs Illinois	w
Field goal pct	.449	.417	11/25/2022	UMES	w
3 point fg-att	189-519	184-537	11/29/2022	at Michigan	w
3-point FG pct	.364	.343	12/03/2022	Florida St.	w
3-pt FG made per game	7.3	7.1	12/06/2022	James Madison	W
Free throws-att	344-489	246-330	12/17/2022	Houston	L
Free throw pct	.703	.745	12/20/2022	at Miami (FL)	L
F-Throws made per game	13.2	9.5	12/28/2022	UAlbany	W
Rebounds	834	828	12/31/2022	at Georgia Tech	w
Rebounds per game	32.1	31.8	01/03/2023	at Pittsburgh	L
Rebounding margin	+0.2		01/07/2023	Syracuse	w
Assists	413	303	01/10/2023	North Carolina	W
Assists per game	15.9	11.7	01/14/2023	at Florida St.	W
Turnovers	231	325	01/18/2023	Virginia Tech	W
Turnovers per game	8.9	12.5	01/21/2023	at Wake Forest	W
Turnover margin	+3.6		01/28/2023	Boston College	W
Assist/turnover ratio	1.8	0.9	01/30/2023	at Syracuse	W
Steals	176	127	02/04/2023	at Virginia Tech	L
Steals per game	6.8	4.9	02/07/2023	NC State	W
Blocks	111	96	02/11/2023	Duke	Wot
Blocks per game	4.3	3.7	02/15/2023	at Louisville	W
Winning streak		5.7	02/18/2023	Notre Dame	W
Home win streak	0	-	02/22/2023	at Boston College	L
Attendance	199011	100739			
Home games-Avg/Game	14-14215	10-10074			
Neutral site-Avg/Game	14-14215	2-8193			
Neutral Site-Avy/GdIlle		2-0195			





2022-23 Virginia Men's Basketball **Combined Team Statistics** In Conference games

Game Records					Score by Periods				
Record	Overall	Home	Away	Neutral	Team	1st	2nd	ОТ	тот
ALL GAMES	13-4	8-0	5-4	0-0	Virginia	532	590	11	1133
CONFERENCE	13-4	8-0	5-4	0-0				11	
NON-CONFERENCE	0-0	0-0	0-0	0-0	Opponents	469	572	4	1045

Team Box Score

Na	Diawar				Tota	l –	3-Poir	nt	F-Thr	ow		Rebo	ounds									
NO.	Player	GP-GS	MIN	AVG	FG-FGA	FG%	3FG-3FGA	3FG%	FT-FTA	FT%	OFF	DEF	тот	AVG	PF	DQ	Α	то	BLK	STL	PTS	AVG
4	FRANKLIN, Armaan	17-17	520:38	30.6	75-185	.405	35-95	.368	28-44	.636	11	63	74	4.4	20	0	27	13	8	18	213	12.5
0	CLARK, Kihei	17-17	570:52	33.6	68-156	.436	20-52	.385	54-69	.783	9	38	47	2.8	30	0	94	36	2	18	210	12.4
1	GARDNER, Jayden	17-17	413:33	24.3	76-152	.500	0-2	.000	30-43	.698	33	44	77	4.5	34	0	11	21	7	17	182	10.7
2	BEEKMAN, Reece	17-17	570:36	33.6	55-143	.385	15-46	.326	37-46	.804	11	45	56	3.3	32	0	85	24	8	25	162	9.5
5	VANDER PLAS, Ben	17-11	462:22	27.2	53-128	.414	23-74	.311	10-21	.476	16	72	88	5.2	34	0	26	12	7	15	139	8.2
11	MCKNEELY, Isaac	17-0	387:38	22.8	42-99	.424	31-73	.425	8-10	.800	6	40	46	2.7	21	0	15	15	3	9	123	7.2
21	SHEDRICK, Kadin	16-6	220:10	13.8	22-36	.611	0-1	.000	16-21	.762	17	29	46	2.9	38	0	7	9	18	9	60	3.8
13	DUNN, Ryan	16-0	197:51	12.4	14-28	.500	2-8	.250	5-9	.556	12	36	48	3.0	19	0	5	9	16	7	35	2.2
22	CAFFARO, Francisco	9-0	55:43	6.2	2-5	.400	0-0	.000	2-2	1.000	5	8	13	1.4	9	0	0	2	0	0	6	0.7
10	MURRAY, Taine	3-0	15:57	5.3	1-3	.333	0-2	.000	0-0	.000	0	1	1	0.3	1	0	0	2	0	0	2	0.7
12	COLEMAN, Chase	2-0	05:28	2.7	0-1	.000	0-1	.000	1-2	.500	0	0	0	0.0	2	0	0	0	0	0	1	0.5
24	HOW, Tristan	2-0	04:13	2.1	0-3	.000	0-0	.000	0-2	.000	2	2	4	2.0	1	0	0	0	0	0	0	0.0
Теа	m										23	20	43					4				
Tot	al	17	3425		408-939	.435	126-354	.356	191-269	.710	145	398	543	31.9	241	0	270	147	69	118	1133	66.6
Op	ponents	17	3425		377-889	.424	121-347	.349	170-221	.769	133	425	558	32.8	251	6	216	213	68	83	1045	61.5

Team Statistics

	UVA	OPP	D
Scoring	1133	1045	1
Points per game	66.6	61.5	1
Scoring margin	+5.2	-	1
Field goals-att	408-939	377-889	0
Field goal pct	.435	.424	0
3 point fg-att	126-354	121-347	0
3-point FG pct	.356	.349	0
3-pt FG made per game	7.4	7.1	0
Free throws-att	191-269	170-221	0
Free throw pct	.710	.769	0
F-Throws made per game	11.2	10.0	0
Rebounds	543	558	0
Rebounds per game	31.9	32.8	0
Rebounding margin	-0.9	-	0
Assists	270	216	0
Assists per game	15.9	12.7	0
Turnovers	147	213	0
Turnovers per game	8.6	12.5	
Turnover margin	+3.9	-	
Assist/turnover ratio	1.8	1.0	
Steals	118	83	
Steals per game	6.9	4.9	
Blocks	69	68	
Blocks per game	4.1	4.0	
Winning streak	0	-	
Home win streak	8	-	
Attendance	115313	88539	
Home games-Avg/Game	8-14414	9-9838	
Neutral site-Avg/Game	-	0-0	

Team Results				
Date	Opponent		Score	Att.
12/03/2022	Florida St.	W	62-57	14280
12/20/2022	at Miami (FL)	L	64-66	7257
12/31/2022	at Georgia Tech	w	74-56	5371
01/03/2023	at Pittsburgh	L	65-68	6464
01/07/2023	Syracuse	w	73-66	14217
01/10/2023	North Carolina	w	65-58	14629
01/14/2023	at Florida St.	w	67-58	9043
01/18/2023	Virginia Tech	w	78-68	14629
01/21/2023	at Wake Forest	w	76-67	12443
01/28/2023	Boston College	w	76-57	14629
01/30/2023	at Syracuse	w	67-62	19272
02/04/2023	at Virginia Tech	L	68-74	8925
02/07/2023	NC State	w	63-50	14070
02/11/2023	Duke	Wot	69-62	14629
02/15/2023	at Louisville	W	61-58	11570
02/18/2023	Notre Dame	W	57-55	14230
02/22/2023	at Boston College	L	48-63	8194





2022-23 Virginia Men's Basketball Points-rebounds-assists All games

0	D -+-	c		0	1	2	4	5	10	11	12	13	21	22
Opponent	Date	Score		CLARK, KIHE	GARDNER,JA	BEEKMAN,RE	FRANKLIN,A	VANDER PLA	MURRAY, TAI	MCKNEELY,I	COLEMAN,CH	DUNN,RYAN	SHEDRICK,K	CAFFARO,FR
N.C. Central	11/07/2022	73-61	W	9-2-5	3-9-0	10-3-5	21-4-1	7-4-2	0-1-0	3-1-0	DNP	DNP	10-7-2	10-4-1
Monmouth	11/11/2022	89-42	W	8-1-7	9-5-1	7-2-6	8-3-0	10-3-3	7-0-1	15-2-1	0-0-2	13-6-2	9-7-0	DNP
vs Baylor	11/18/2022	86-79	W	7-4-3	7-3-2	10-1-10	26-4-1	14-2-1	DNP	0-0-2	DNP	3-0-0	17-3-1	2-2-0
vs Illinois	11/20/2022	70-61	W	12-3-3	12-5-1	17-4-3	9-5-0	8-10-2	DNP	3-0-0	DNP	0-1-0	7-6-1	2-2-0
UMES	11/25/2022	72-45	W	5-2-8	26-3-0	9-5-2	5-4-3	2-7-2	1-4-1	6-3-0	3-0-1	0-0-0	13-3-1	2-2-0
at Michigan	11/29/2022	70-68	W	16-2-4	12-11-2	18-4-5	2-4-0	10-0-1	DNP	0-0-0	DNP	0-1-0	12-1-0	0-0-0
Florida St.	12/03/2022	62-57	W	18-3-3	10-7-0	7-4-5	9-2-0	7-4-1	DNP	4-5-0	DNP	4-5-0	3-6-0	0-2-0
James Madison	12/06/2022	55-50	W	18-2-7	14-8-0	2-0-1	8-3-2	3-5-1	0-0-1	4-2-1	DNP	4-5-0	2-5-1	DNP
Houston	12/17/2022	61-69	L	9-2-8	13-6-0	4-3-5	10-6-0	0-0-1	DNP	9-2-0	DNP	0-1-0	16-3-1	DNP
at Miami (FL)	12/20/2022	64-66	L	13-4-3	8-2-0	10-9-9	0-2-0	20-4-2	2-1-0	5-5-3	DNP	0-2-0	2-1-0	4-2-0
UAlbany	12/28/2022	66-46	W	8-4-10	16-7-0	DNP	20-2-0	3-2-1	2-3-0	5-3-2	0-0-1	2-3-0	8-6-1	2-2-0
at Georgia Tech	12/31/2022	74-56	W	15-2-8	14-2-1	8-4-4	11-3-4	3-6-0	0-0-0	9-4-2	1-0-0	2-3-1	11-4-1	0-0-0
at Pittsburgh	01/03/2023	65-68	L	17-4-8	4-3-1	12-6-3	14-4-3	2-1-0	DNP	6-0-0	DNP	0-2-0	10-4-2	DNP
Syracuse	01/07/2023	73-66	W	5-2-11	10-3-0	13-1-7	16-6-3	6-4-1	DNP	12-3-0	DNP	DNP	11-7-0	0-2-0
North Carolina	01/10/2023	65-58	W	7-2-2	3-1-0	13-2-5	12-9-2	17-8-1	DNP	11-1-1	DNP	0-2-0	2-2-0	0-3-0
at Florida St.	01/14/2023	67-58	W	9-5-6	3-3-0	8-3-4	20-7-0	15-7-3	DNP	3-0-1	DNP	9-4-0	0-1-0	DNP
Virginia Tech	01/18/2023	78-68	W	20-2-5	12-4-1	11-3-7	15-5-1	10-7-3	DNP	7-1-1	DNP	3-3-1	0-1-0	DNP
at Wake Forest	01/21/2023	76-67	W	12-3-4	5-2-1	8-3-6	25-10-1	8-7-2	DNP	11-2-3	DNP	5-8-1	0-0-1	2-1-0
Boston College	01/28/2023	76-57	W	7-3-6	18-6-0	11-1-8	18-7-3	2-3-1	0-0-0	12-4-0	0-0-0	6-4-1	2-2-1	0-1-0
at Syracuse	01/30/2023	67-62	W	12-2-10	17-8-0	7-1-2	12-0-1	7-7-6	DNP	6-4-0	DNP	2-2-0	4-1-0	DNP
at Virginia Tech	02/04/2023	68-74	L	17-5-4	20-10-1	15-4-5	6-2-2	0-5-2	DNP	8-4-0	DNP	2-2-0	DNP	0-1-0
NC State	02/07/2023	63-50	W	6-2-6	18-5-1	15-3-4	2-2-1	4-3-0	DNP	8-4-2	DNP	0-0-0	10-6-0	DNP
Duke	02/11/2023	69-62	Wot	16-2-5	6-1-1	4-6-7	23-3-0	13-4-2	DNP	4-0-0	DNP	2-3-0	1-1-1	0-1-0
at Louisville	02/15/2023	61-58	W	14-4-6	10-3-0	3-0-2	14-5-3	10-11-0	DNP	8-1-2	DNP	0-3-1	2-2-1	DNP
Notre Dame	02/18/2023	57-55	W	15-1-4	8-12-2	11-4-5	12-4-2	8-4-1	DNP	3-4-0	DNP	0-1-0	0-3-0	DNP
at Boston College	02/22/2023	48-63	L	7-1-3	16-5-2	6-2-2	4-3-1	7-3-1	DNP	6-4-0	DNP	0-4-0	2-5-0	DNP





Opponent	Date	Score		24
opponent	Date	Score		HOW,TRISTA
N.C. Central	11/07/2022	73-61	W	DNP
Monmouth	11/11/2022	89-42	W	3-3-0
vs Baylor	11/18/2022	86-79	W	DNP
vs Illinois	11/20/2022	70-61	W	DNP
UMES	11/25/2022	72-45	W	DNP
at Michigan	11/29/2022	70-68	W	DNP
Florida St.	12/03/2022	62-57	W	DNP
James Madison	12/06/2022	55-50	W	DNP
Houston	12/17/2022	61-69	L	DNP
at Miami (FL)	12/20/2022	64-66	L	DNP
UAlbany	12/28/2022	66-46	W	DNP
at Georgia Tech	12/31/2022	74-56	W	0-3-0
at Pittsburgh	01/03/2023	65-68	L	DNP
Syracuse	01/07/2023	73-66	W	DNP
North Carolina	01/10/2023	65-58	W	DNP
at Florida St.	01/14/2023	67-58	W	DNP
Virginia Tech	01/18/2023	78-68	W	DNP
at Wake Forest	01/21/2023	76-67	W	DNP
Boston College	01/28/2023	76-57	W	0-1-0
at Syracuse	01/30/2023	67-62	W	DNP
at Virginia Tech	02/04/2023	68-74	L	DNP
NC State	02/07/2023	63-50	W	DNP
Duke	02/11/2023	69-62	Wot	DNP
at Louisville	02/15/2023	61-58	W	DNP
Notre Dame	02/18/2023	57-55	W	DNP
at Boston College	02/22/2023	48-63	L	DNP





2022-23 Virginia Men's Basketball Team Game-by-Game All games

				Total		3-Point	ers	Free th	rows		Rebo	ounds								
Opponent	Date	Score		FG-FGA	РСТ	3FG-3FGA	РСТ	FT-FTA	РСТ	OFF	DEF	тот	AVG	PF	Α	то	BLK	STL	PTS	AVG
N.C. Central	11/07/2022	73-61	W	20-47	.426	11-25	.440	22-30	.733	10	27	37	37.0	12	16	8	4	4	73	73.0
Monmouth	11/11/2022	89-42	W	30-54	.556	13-25	.520	16-25	.640	11	24	35	36.0	20	23	6	8	9	89	81.0
vs Baylor	11/18/2022	86-79	W	25-45	.556	9-14	.643	27-35	.771	8	19	27	33.0	15	20	14	3	8	86	82.7
vs Illinois	11/20/2022	70-61	W	20-48	.417	5-17	.294	25-32	.781	9	28	37	34.0	14	10	12	2	8	70	79.5
UMES	11/25/2022	72-45	W	27-51	.529	5-15	.333	13-18	.722	7	26	33	33.8	11	18	10	5	10	72	78.0
at Michigan	11/29/2022	70-68	W	27-53	.509	4-8	.500	12-19	.632	6	19	25	32.3	15	12	7	0	7	70	76.7
Florida St.	12/03/2022	62-57	W	18-51	.353	5-19	.263	21-26	.808	12	26	38	33.1	17	9	12	10	4	62	74.6
James Madison	12/06/2022	55-50	W	19-45	.422	5-21	.238	12-24	.500	3	30	33	33.1	14	14	9	10	6	55	72.1
Houston	12/17/2022	61-69	L	20-48	.417	6-22	.273	15-17	.882	6	20	26	32.3	13	15	10	3	2	61	70.9
at Miami (FL)	12/20/2022	64-66	L	22-60	.367	6-23	.261	14-19	.737	11	26	37	32.8	17	17	10	3	6	64	70.2
UAlbany	12/28/2022	66-46	W	25-52	.481	5-18	.278	11-20	.550	8	30	38	33.3	9	15	8	7	4	66	69.8
at Georgia Tech	12/31/2022	74-56	W	27-57	.474	10-22	.455	10-16	.625	11	20	31	33.1	14	21	11	3	14	74	70.2
at Pittsburgh	01/03/2023	65-68	L	26-55	.473	9-21	.429	4-4	1.000	6	22	28	32.7	18	17	11	1	7	65	69.8
Syracuse	01/07/2023	73-66	W	23-53	.434	12-26	.462	15-22	.682	7	23	30	32.5	17	22	10	6	11	73	70.0
North Carolina	01/10/2023	65-58	W	24-52	.462	6-19	.316	11-19	.579	6	26	32	32.5	12	11	8	8	9	65	69.7
at Florida St.	01/14/2023	67-58	W	27-60	.450	11-22	.500	2-3	.667	8	24	32	32.4	13	14	6	3	4	67	69.5
Virginia Tech	01/18/2023	78-68	W	29-57	.509	8-23	.348	12-13	.923	7	23	30	32.3	9	19	5	5	7	78	70.0
at Wake Forest	01/21/2023	76-67	W	24-60	.400	15-34	.441	13-17	.765	10	28	38	32.6	20	19	7	5	2	76	70.3
Boston College	01/28/2023	76-57	W	30-59	.508	6-21	.286	10-10	1.000	9	24	33	32.6	14	20	11	3	8	76	70.6
at Syracuse	01/30/2023	67-62	W	23-50	.460	9-21	.429	12-15	.800	11	18	29	32.5	13	19	14	1	4	67	70.5
at Virginia Tech	02/04/2023	68-74	L	25-61	.410	6-18	.333	12-18	.667	10	24	34	32.5	14	14	7	4	6	68	70.3
NC State	02/07/2023	63-50	W	21-47	.447	2-8	.250	19-24	.792	6	25	31	32.5	10	14	5	3	7	63	70.0
Duke	02/11/2023	69-62	Wot	28-54	.519	4-14	.286	9-22	.409	5	19	24	32.1	16	16	9	4	10	69	70.0
at Louisville	02/15/2023	61-58	W	23-52	.442	6-18	.333	9-16	.563	7	23	30	32.0	14	15	6	2	8	61	69.6
Notre Dame	02/18/2023	57-55	W	19-52	.365	7-24	.292	12-16	.750	7	28	35	32.1	14	14	6	2	6	57	69.1
at Boston College	02/22/2023	48-63	L	19-59	.322	4-21	.190	6-9	.667	12	19	31	32.1	9	9	9	6	5	48	68.3
Total		1775		621-1382	.449	189-519	.364	344-489	.703	213	621	834	32.1	364	413	231	111	176	1775	68.3
Opponents		1566		568-1362	.417	184-537	.343	246-330	.745	209	619	828	31.8	429	303	325	96	127	1566	60.2

Virginia Averages

Games Played	Points/ game	FG Pct	3FG Pct	FT Pct	Rebounds/ game	Assists/ game	Turnovers/ game	Assist/Turnover ratio	Steals/ game	Blocks/ game
26	68.3	44.9	36.4	70.3	32.1	15.9	8.9	1.8	6.8	4.3





2022-23 Virginia Men's Basketball Opponents Game-by-Game All games

				Total		3-Pointe	ers	Free th	rows		Rebo	ounds	;							
Opponent	Date	Score		FG-FGA	РСТ	3FG-3FGA	РСТ	FT-FTA	РСТ	OFF	DEF	тот	AVG	PF	Α	то	BLK	STL	PTS	AVG
N.C. Central	11/07/2022	73-61	W	22-53	.415	8-19	.421	9-14	.643	8	19	27	27.0	25	8	8	4	6	61	61.0
Monmouth	11/11/2022	89-42	W	16-41	.390	3-11	.273	7-15	.467	6	15	21	24.0	21	5	21	0	3	42	51.5
vs Baylor	11/18/2022	86-79	W	28-58	.483	11-26	.423	12-14	.857	12	17	29	25.7	24	15	13	2	7	79	60.7
vs Illinois	11/20/2022	70-61	W	24-59	.407	9-26	.346	4-9	.444	11	23	34	27.8	22	11	13	4	5	61	60.8
UMES	11/25/2022	72-45	W	19-55	.345	3-18	.167	4-5	.800	8	21	29	28.0	16	7	15	2	5	45	57.6
at Michigan	11/29/2022	70-68	W	26-49	.531	8-19	.421	8-10	.800	5	24	29	28.2	16	10	12	9	3	68	59.3
Florida St.	12/03/2022	62-57	W	21-64	.328	6-18	.333	9-9	1.000	16	24	40	29.9	19	12	13	4	4	57	59.0
James Madison	12/06/2022	55-50	W	15-55	.273	7-23	.304	13-18	.722	13	28	41	31.3	21	5	12	1	8	50	57.9
Houston	12/17/2022	61-69	L	25-51	.490	8-21	.381	11-13	.846	7	23	30	31.1	17	17	8	3	4	69	59.1
at Miami (FL)	12/20/2022	64-66	L	21-53	.396	7-22	.318	17-22	.773	9	28	37	31.7	17	11	11	7	5	66	59.8
UAlbany	12/28/2022	66-46	W	16-52	.308	6-27	.222	8-11	.727	6	24	30	31.5	16	9	10	3	3	46	58.5
at Georgia Tech	12/31/2022	74-56	W	20-45	.444	7-16	.438	9-13	.692	8	22	30	31.4	16	11	23	1	6	56	58.3
at Pittsburgh	01/03/2023	65-68	L	23-54	.426	7-22	.318	15-17	.882	9	23	32	31.5	9	16	8	3	5	68	59.1
Syracuse	01/07/2023	73-66	W	24-54	.444	8-14	.571	10-15	.667	9	28	37	31.9	20	15	16	7	9	66	59.6
North Carolina	01/10/2023	65-58	W	21-53	.396	8-24	.333	8-12	.667	8	28	36	32.1	19	9	13	2	5	58	59.5
at Florida St.	01/14/2023	67-58	W	21-53	.396	5-19	.263	11-14	.786	9	24	33	32.2	8	12	9	6	1	58	59.4
Virginia Tech	01/18/2023	78-68	W	27-55	.491	12-27	.444	2-2	1.000	5	22	27	31.9	13	19	8	4	3	68	59.9
at Wake Forest	01/21/2023	76-67	W	20-51	.392	9-27	.333	18-22	.818	6	26	32	31.9	18	9	9	4	3	67	60.3
Boston College	01/28/2023	76-57	W	20-49	.408	4-14	.286	13-14	.929	6	19	25	31.5	8	17	16	4	5	57	60.1
at Syracuse	01/30/2023	67-62	W	24-48	.500	3-15	.200	11-18	.611	8	17	25	31.2	12	11	14	5	11	62	60.2
at Virginia Tech	02/04/2023	68-74	L	27-53	.509	7-18	.389	13-17	.765	3	28	31	31.2	12	19	8	3	4	74	60.9
NC State	02/07/2023	63-50	W	19-57	.333	8-27	.296	4-7	.571	13	24	37	31.5	19	12	12	8	4	50	60.4
Duke	02/11/2023	69-62	Wot	22-49	.449	9-23	.391	9-12	.750	9	30	39	31.8	24	11	22	2	3	62	60.4
at Louisville	02/15/2023	61-58	W	21-50	.420	8-20	.400	8-10	.800	5	26	31	31.8	14	7	10	3	4	58	60.3
Notre Dame	02/18/2023	57-55	W	20-51	.392	7-26	.269	8-10	.800	3	27	30	31.7	12	11	8	1	4	55	60.1
at Boston College	02/22/2023	48-63	L	26-50	.520	6-15	.400	5-7	.714	7	29	36	31.8	11	14	13	4	7	63	60.2
Total		1566		568-1362	.417	184-537	.343	246-330	.745	209	619	828	31.8	429	303	325	96	127	1566	60.2
Virginia		1775		621-1382	.449	189-519	.364	344-489	.703	213	621	834	32.1	364	413	231	111	176	1775	68.3

Opponents Averages

Games Played	Points/ game	FG Pct	3FG Pct	FT Pct	Rebounds/ game	Assists/ game	Turnovers/ game	Assist/Turnover ratio	Steals/ game	Blocks/ game
26	60.2	41.7	34.3	74.5	31.8	11.7	12.5	0.9	4.9	3.7

