2020-21 VIRGINIA MEN'S BASKETBALL · GAME 20 AT DUKE · DURHAM, N.C. (CAMERON INDOOR STADIUM)

RGIN

VIRGINIA ATHLETICS MEDIA RELATIONS 295 Massie Road, Room 154 Charlottesville, VA 22904 Men's Basketball Contact: Erich Bacher 0: (434) 982-5530 C: (720) 318-5538 E-mail: bacher@virginia.edu Web: VirginiaSports.com Twitter: @UVAMensHoops, @ErichJBacher

23 NCAA TOURNAMENT APPEARANCES · 2019 NCAA CHAMPIONS · 3 NCAA FINAL FOURS · 11 ALL-AMERICANS · 26 ALL-ACC FIRST TEAM SELECTIONS

GAME INFORMATION

Date / Time: Saturday, Feb. 20, 2021 / 8 p.m. Site: Durham, N.C. / Cameron Indoor Stadium (9,314) TV: ESPN: Online: WatchESPN.com Dan Shulman & Jay Bilas Westwood One Radio: Ryan Radtke & Dan Dickau Radio: Virginia Sports Radio Network Dave Koehn & Jimmy Miller Satellite Radio: Sirius (135), XM (193), Internet (955) Live Stats: VirginiaSports.com Twitter: @UVAMensHoops Virginia vs. Duke: 52-121 Charlottesville: 35-40 (3-6 at John Paul Jones Arena) Durham: 11-58 (9-53 at Cameron Indoor) Neutral: 6-23 First: Feb. 23, 1911 (W, 24-18 in Durham) Last: Feb. 29, 2020 (W, 52-50 in Charlottesville) Winning Streak: Virginia, 1 game

2020-21 SCHEDULE/RESULTS - 15-4, 11-2 ACC				
Date	Opponent	TV	Time/Result	
Nov. 25	[4] vs. Towson ^	TBA	W, 89-54	
Nov. 27	[4] vs. San Francisco ^	ESPN	L, 61-60	
Dec. 1	[15] St. Francis (Pa.)	ACCN	W, 76-51	
Dec. 4	[15] Kent State	ACCN	W, 71-64 ot	
Dec. 9	[18] Michigan St. (4) %	ESPN	Postponed	
Dec. 16	[17] at Wake Forest *	ACCN	Postponed	
Dec. 19	[17] vs. Villanova (7) #	FOX	Canceled	
Dec. 22	[16] William & Mary	ACCN	W, 76-40	
Dec. 26	[16] vs. Gonzaga (1) &	CBS	L, 98-75	
Dec. 30	[23] at Notre Dame *	ACCN	W, 66-57	
Jan. 2	[23] Virginia Tech (24) *	ACCN	Postponed	
Jan. 6	[22] Wake Forest *	RSN	W, 70-61	
Jan. 9	[22] at Boston College *	ACCN	W, 61-49	
Jan. 13	[18] Notre Dame *	ACCN	W, 80-68	
Jan. 16	[18] at Clemson (12) *	ESPN	W, 85-50	
Jan. 23	[13] Georgia Tech *	ACCN	W, 64-62	
Jan. 25	[8] Syracuse *	ESPN	W, 81-58	
Jan. 30	[8] at Virginia Tech (20) *	ACCN	L, 65-51	
Feb. 3	[14] at NC State *	ACCN	W, 64-57	
Feb. 6	[14] Pitt *	ESPN	W, 73-66	
Feb. 10	[9] at Georgia Tech *	RSN	W, 57-49	
Feb. 13	[9] No. Carolina (RV) *	ESPN	W, 60-48	
Feb. 15	[9] at Florida St. (17) *	ESPN	L, 81-60	
Feb. 20	[7] at Duke *	ESPN	8 p.m.	
Feb. 24	NC State *	ACCN	6:30 p.m.	
Mar. 1	Miami *	ESPN/	<i>,</i> .	
Mar. 6	at Louisville *	ESPN/		
Mar. 10-1	4 ACC Tournament	TBA	TBA	

Home Games in Bold

^ - Bubbleville, Uncasville, Conn.

- # Madison Square Garden, New York, N.Y.
- % ACC/B1G Challenge
- * ACC game
- All Times Eastern

PRONUNCIATION GUIDE

Jabri Abdur-Rahim	Juh-Bree Ab-der Ruh-heem
Kihei Clark	Key-Hey
Francisco Caffaro	Cuh-FAR-oh
Sam Hauser	How-Zer
Casey Morsell	More-SELL
Tomas Woldetensae	Thomas Wool-duh-TEN-sigh



[7/8] VIRGINIA CAVALIERS (15-4, 11-2 ACC)

Head Coach: Tony Bennett (Green Bay, 1992)

Virginia: 292-100 (12th season), Career: 361-133 (15th season)

AT

DUKE BLUE DEVILS (9-8, 7-6 ACC)

Head Coach: Mike Krzyzewski (Army, 1969)

Duke: 1,093-299 (41st season), Career: 1,166-358 (46th season)

FOR OPENERS

No. 7 Virginia (15-4, 11-2 ACC) travels to Duke (9-8, 7-6 ACC) for an ACC contest on Saturday, Feb. 20.

UVA is first in the ACC at 11-2, while Duke is eighth at 7-6. · UVA meets Duke as an unranked opponent for the first time since Feb. 13, 2016.

- As of Feb. 18, Virginia ranks second nationally in personal fouls per game (12.8), fourth in turnovers per game (9.5), sixth in scoring defense (59.9) and 3-point field goal percentage (39.8), 10th in free throw percentage (78.8%) and assist/turnover ratio (1.5) and 20th in field goal percentage (48.9%).

· UVA is 5-2 in true road games (all in league play). · Jay Huff and Trey Murphy III are natives of Durham, N.C.

HOO ARE THESE CAVALIERS?

· Kihei Clark, Sam Hauser and Jay Huff lead the Cavaliers into action at Duke.

· Clark, who has handed out six or more assists in six contests, has averaged 9.9 points and team-high 4.6 assists. · Hauser leads the team in scoring (14.9 ppg) and rebounding

(6.9 rpg), and is shooting 50.7 percent from the field, 43.7 percent from 3-point range and 84.4 percent from the foul line.

· Huff leads the team in blocked shots (2.4 bpg) and is second in scoring (12.9 ppg) and rebounding (6.5 rpg).

• Trey Murphy III (11.6 ppg) leads UVA in free throw shooting (90.3%) and 3-point shooting (48.3%), and is second with 42 3-pointers.

· Reece Beekman has a team-high 25 steals.

·Tomas Woldetensae (44.4 3FG%) provides bench scoring, while Casey Morsell (5.0 ppg) is UVA's top perimeter defender.

· Justin McKoy (3.5 ppg and 2.8 rpg) and Kadin Shedrick (2.5

ppg & 2.2 rpg) have added depth, while Kody Stattmann (4.7 ppg, 2.3 rpg) returned to action at FSU after missing 15 games with a non-COVID-19 related cardiac issue.

LAST TIME VS. THE BLUE DEVILS

· Jay Huff scored 15 points and blocked a career-high 10 shots to lead Virginia past Duke, 52-50, on Feb. 29, 2020 at John Paul Jones Arena.

· Braxton Key and Mamadi Diakite added 14 points each as the Cavaliers (21-7, 13-5 ACC) moved into a third-place tie with the Blue Devils (23-5, 13-5 ACC).

· Huff shot 7 of 9 and added nine rebounds, and blocked Vernon Carey's shot with 3.7 seconds left to seal the win.

· UVA outrebounded Duke 38-33 and held the Blue Devils to

their lowest point total in the series since scoring 47 on Jan. 31, 1981.

The Cavaliers shot 42 percent from the field (21 of 50) and 70 percent from the charity stripe (7 of 10).

· Carey and Tre Jones led Duke with 17 points apiece.

VIRGINIA'S STARTING LINEUP AT FLORIDA STATE (2/15/21) Pos. No. Player (Hometown) Yr. Ht. Wt. Kihei Clark (Woodland Hills, Calif.) G 0 Jr. 5-9 160 Reece Beekman (Baton Rouge, La.) 6-3 G 2 Fr 174

6-9

3.5 2.8

Jr.

R-Sr 6-8

R-Sr. 7-1 240

- 25 Trey Murphy III (Durham, N.C.) G F 10 Sam Hauser (Stevens Point, Wis.) F 30 Jay Huff (Durham, N.C.)
- OFF THE BENCH

G

G

С

53 Tomas Woldetensae (Bologna, Italy) 6-5 197 Sr. 13 Casey Morsell (Fort Washington, Md.) So. 6-3 196 22 Francisco Caffaro (Sante Fe, Argentina) R-So. 7-0 250 21 Kadin Shedrick (Raleigh, N.C.) R-Fr. 6-11 216 6-8 215 So.

Justin McKoy (Cary, N.C.) 4

GETTING OFFENSIVE IN 2020

·Virginia has scored 70 or more points in 10 games (9-1) and is averaging 69.9 points per game.

· UVA is shooting 48.9 percent from the field, best since 49.1 percent in 2015-16.

UVA's 89 points against Towson were its most since scoring 100 against Marshall during the 2018-19 season.

· UVA ranks sixth nationally in 3-point field goal percentage (39.8%), 10th in free throw percentage (78.8%) and 20th in

field goal percentage (48.9%).

· UVA's 78.8 percent free throw shooting is its best in school history, while its 39.8 percent 3-point shooting ranks second.

A WIN VS. DUKE WOULD GIVE UVA:

Twelve or more ACC wins for the fourth straight year.

- · A two-game winning streak vs. the Blue Devils.
- · Its 10th win at Cameron Indoor Stadium, 12th win in Durham and 53rd win in the series.
- · Head coach Tony Bennett's fifth win vs. Duke.
- ·A 6-2 road record (all in ACC play).

ALL-TIME VS. DUKE

· UVA meets Duke for the 174th meeting overall and 70th tilt in Durham in a series that dates back to 1910-11.

· UVA is 52-121 all-time vs. Duke, including an 11-58 record in Durham.

· Virginia ended Duke's two-game winning streak and three-game winning streak at John Paul Jones Arena with its 52-50 win over the Blue Devils last season.

· UVA is 2-3 in its last five games vs. Duke and 4-6 in its last 10. · Four of the last six meetings have been decided by two points or less

· Head coach Tony Bennett is 4-11 all-time against Duke at UVA. · UVA's road win at Cameron Indoor Stadium in 2017-18 gave Bennett a road win at every Pac-10 (now Pac-12) and ACC school.

LAST TIME OUT

· M.J. Walker scored 17 points and RaiQuan Gray added 15 as No. 16 Florida State defeated No. 7 Virginia 81-60 in ACC action on Feb. 15 in Tallahassee.

The Seminoles jumped to a 45-25 halftime lead before Kihei Clark led Virginia's 16-3 run to start the second half.

- · Clark scored all 12 of his points in the second stanza, joining Trey Murphy III (13), Tomas Woldetensae (12) and Sam Hauser
- (11) in double figures.
- · FSU outrebounded UVA 31-25 and drilled 13 of 24 3-pointers.
- · FSU's 81 points were its most against Virginia since scoring 87 in an overtime win against the Cavaliers on Jan. 11, 2006.
- UVA shot 46.8 percent and 9 of 23 from 3-point range.

	Wt.	PPG	RPG	NOTES
	160	9.9	4.6(a)	14 points & career-high 4 3's at GT; 360 career assists
	174	5.1	3.2	Team-high 25 steals; 8 rebounds & 7 assists vs. UNC
	206	11.6	3.3	10+ points in 13 games; 48.3 3FG%; 18 pts at NC State/GT
	218	14.8	6.9	15.8 ppg & 7.5 rpg in ACC; 20+ pts in 3 gms; 1,564 career pts
	240	12.9	6.5	61.4% FGs; 44.8% 3FGs; 13.8 ppg in ACC; 18p, 12r, 4b vs. UNC
	197	4.5	1.3	14 pts (4-5 3's) vs. Pitt; 14 pts (4-6 3's) at CLEM; 12 pts at FSU
	196	5.0	1.5	Started 3 games; Season-high 15 points vs. Notre Dame
	250	1.1	1.2	Played 13 games; Season-high 4 pts & 3 rebs vs. Georgia Tech
L	216	2.5	2.2	Career-best 12p & 8r vs. SFU; Missed 8 games with illness

Tallied 11 points and 6 rebounds vs. San Francisco; 4 starts

VIRGINIA HEAD COACH TONY BENNETT

· Dean and Markel Families Head Men's Basketball Coach Tony Bennett has a 292-100 (.745) mark in 12 seasons at Virginia and 361-133 (.731) career mark in 15 seasons.

·With the Feb. 13 win over North Carolina, Bennett became just the third coach in ACC men's basketball history to lead his program to 10-straight winning conference seasons, joining Dean Smith and Mike Krzyzewski.

· In 2018-19, Bennett led the Cavaliers to their first NCAA national championship, a share of their ninth ACC regular-season title and school-record 35 wins.

The three-time National and four-time ACC Coach of the Year led the Cavaliers to their eighth straight season with 23 or more wins in 2019-20.

· Bennett became the 80th active Division I head coach to win his 300th career game against Marshall on Dec. 31, 2018. · Bennett was named the USBWA Henry Iba National Coach of the Year for the third time in 2018 to rank second all-time behind legendary John Wooden, who captured the award six times. · He has led UVA to outright ACC regular-season and tournament championships in the same season two times (2014 and 2018). · Bennett guided UVA to six straight NCAA Tournament appearances from 2014-19 for the first time in school history and has led UVA to 29 or more wins in five of the past seven seasons. · Bennett is the sixth coach in ACC history to win at least three outright ACC regular-season titles (Frank McGuire, Vic Bubas, Dean Smith, Mike Krzyzewski and Roy Williams).

· Bennett has led UVA to a school-best 16 or more ACC wins in four of the last six seasons and a school-record nine straight seasons with 11 or more ACC wins.

· He has led UVA to a school-best nine straight 20-win seasons. · Bennett guided UVA to a school-record 89 wins over three

seasons two times (2014-16, 2017-19 & 2018-20). · Bennett led UVA to nine consecutive postseason appearances (2012-19) and six consecutive NCAA tournaments (2014-19). · Bennett led the Cavaliers to 30 wins in back-to-back seasons two times (2014-2015 and 2018-19).

· UVA is 147-60 (.710) in ACC play (83-20 at home & 64-40 away), 163-29 (.849) at home and 145-40 (.784) in nonconference action (82-7 at JPJ) under Bennett.

· Bennett ranks third all-time in winning percentage (.710) among ACC head coaches with 100 or more ACC regular-season wins.

TRANSFERS MAKING IMMEDIATE IMPACT

Transfers Sam Hauser and Trey Murphy III have made immediate impacts for the Cavaliers in 2020-21.

· Hauser, who played three seasons at Marquette, leads UVA in scoring (14.8 ppg), rebounding (7.0 rpg) and 3-pointers (45). · Hauser has reached double figures in 17 games, including a season-high 23 points vs. Pitt, 22 points vs. Georgia Tech, 21 vs. Syracuse, 19 points against Towson and 18 at NC State.

· Hauser registered three straight double-doubles (13 points & 10 rebounds at Notre Dame, 16 points & 11 rebounds vs. Wake Forest and 17 points and 10 rebounds at Boston College).

· Hauser has made 28 of his last 52 3-point attempts, including a career-high tying seven against the Orange.

· Murphy III transferred to Virginia from Rice after the 2019-20 season and received his NCAA waiver on Nov. 24.

• Murphy III had a game-high 21 points in his UVA debut, recording his eighth career 20-point effort and tying a career-high with six 3-pointers off the bench.

· Murphy III, who has reached double figures in 13 games, led the Cavaliers with 18 points at Georgia Tech and tied for team high with 18 at NC State.

• Murphy leads UVA in free throw shooting (90.3%) and 3-point shooting (48.3%), and is second with 42 3-pointers.

OUR DEFENSE NEVER RESTS

· UVA has limited 14 opponents to 64 or fewer points and four foes to fewer than 50.

. The Cavaliers are limiting their opponents to 59.9 points per game, which ranks sixth nationally.

· UVA has forced 15 shot clock violations.

· UVA has limited 11 opponents to 40 percent or less field goal shooting and outrebounded 11 opponents.

 \cdot Bennett-coached teams have led the nation in scoring defense seven times and finished in the top-five nationally in 11 of 14 seasons.

UVA RANKED NO. 7 IN LATEST AP POLL

·Virginia is ranked No. 7 in the latest Associated Press poll. · UVA has been ranked in the top 25 of the AP poll for 15 straight weeks over the past two seasons.

· UVA was ranked No. 4 in both preseason polls, marking its third AP preseason top-5 ranking in school history (No. 1 in 1982-83 and No. 5 in 2018-19).

NATIONAL DEFENSIVE POINTS PER GAME **RANKINGS UNDER TONY BENNETT**

Year	School	Pts/Gm	Rank
2006-07	Washington State	59.5	17th
2007-08	Washington State	56.4	3rd
2008-09	Washington State	55.4	1st
2009-10	Virginia	63.6	54th
2010-11	Virginia	62.4	36th
2011-12	Virginia	54.2	2nd
2012-13	Virginia	55.6	5th
2013-14	Virginia	55.7	1st
2014-15	Virginia	51.5	1st
2015-16	Virginia	60.1	2nd
2016-17	Virginia	56.4	1st
2017-18	Virginia	54.0	1st
2018-19	Virginia	56.1	1st
2019-20	Virginia	52.4	1st
2020-21	Virginia	59.9	6th

· UVA has been ranked in the top 25 in the preseason rankings in nine of the past 10 seasons.

FIVE CAVALIERS AMONG ACC LEADERS

As of Feb. 16, Jay Huff ranks second in the ACC in field goal percentage (.614) and blocked shots (2.4)

Sam Hauser ranks second in made 3-pointers (2.4), ninth in field goal percentage (.507), 11th in scoring (14.8) and 12th in rebounding (6.9).

· Kihei Clark ranks fourth in assists (4.6) and assist/turnover ratio (2.1).

Trey Murphy III ranks seventh in made 3-pointers (2.2).

RECORDS WATCH

· Jay Huff ranks fourth at UVA with 146 career blocked shots. · Huff needs three blocked shots to pass Chris Alexander (148 blocked shots from 1993-96) for third on the list.

· Huff leads the Cavaliers with 46 blocked shots and his 61 blocked shots in 2019-20 led the team and rank seventh on UVA's all-time single-season list.

· Huff has 41 career multi-block games, including 16 last season and 14 this season.

No.	Name	Career Blocks
1.	Ralph Sampson (1980-83)	
2.	Mamadi Diakite (2017-20)	
3.	Chris Alexander (1993-96)	
4.	Jay Huff (2017-present)	146
5.	Isaiah Wilkins (2015-18)	
6.	Travis Watson (2000-03)	
7.	Kris Hunter (1997-99)	126
8.	Jason Clark (2002-05)	112
0	Accord Sana (2000 12)	109

Assane Sene (2009-12)..... 108 10. Steve Castellan (1976-79)..... 108

THERE'S NO PLACE LIKE HOME

· Virginia is 204-45 (.819), including a 9-0 mark in 2020-21, in 15 seasons at John Paul Jones Arena.

• The Cavaliers have a 15-game winning streak at JPJ with its last loss vs. NC State (53-51) on Jan. 20, 2020.

· UVA was 14-3 at JPJ in 2019-20 and is 163-29 (.849), including a 129-14 (.902) mark the past nine seasons, under Bennett. · Virginia is an ACC-leading 72-8 (.900) in league home games over the past nine seasons. Duke is second at 67-11 (.859). UVA has won 11 or more home games for 11 straight seasons.

UVA VS. RANKED OPPONENTS

· UVA is 1-3 vs. ranked opponents, dropping a 98-75 decision to top-ranked Gonzaga, defeating then-No. 12 Clemson, losing at then-No. 20 Virginia Tech and then-No. 16 Florida State. •The Cavaliers were 4-2 against ranked opponents in 2019-20.

· UVA is 47-38 against ranked opponents in the Tony Bennett era.

- · UVA's 11 ranked wins in 2018-19 marked a school record.
- · UVA is 160-333 vs. ranked opponents since 1953-54.

· UVA is 1-31 all-time vs. No. 1-ranked opponents (86-73 win vs.

No. 1 North Carolina on Jan. 30, 1986).

HOLDING FOES UNDER 50

· UVA is 4-0 when limiting opponents to fewer than 50 points (William & Mary, Boston College, Georgia Tech and UNC). · UVA is 103-2 when achieving the mark in the Tony Bennett era. · Bennett-coached teams are 127-3 when holding opponents to fewer than 50 points (25-1 in three years at Washington State). · UVA is 27-0 when limiting opponents to fewer than 40 points under Bennett.

In 2019-20, UVA had four wins when scoring fewer than 50 points for the first time since accomplishing the feat seven times in 1944-45.





Birthdate: June 1, 1969 Birthplace: Clintonville, Wis.

Family: wife, Laurel; daughter, Anna; son, Eli

EDUCATION

College: Green Bay, 1992

COACHING EXPERIENCE

1999-00	Wisconsin (staff volunteer)
2000-01	Wisconsin (assistant coach)
2003-04	Washington State (assistant coach)
2004-06	Washington State (associate head coach)
2006-09	Washington State (head coach)
2009-	Virginia (head coach)

THE BENNETT RECORD

Year	School	Record (Conf)	Postseason
		. ,	
2006-07	Washington St.	26-8 (13-5)	NCAA 2nd Round
2007-08	Washington St.	26-9 (11-7)	NCAA Sweet 16
2008-09	Washington St.	17-16 (8-10)	NIT 1st Round
2009-10	Virginia	15-16 (5-11)	
2010-11	Virginia	16-15 (7-9)	
2011-12	Virginia	22-10 (9-7)	NCAA 2nd Round
2012-13	Virginia	23-12 (11-7)	NIT Quarterfinals
2013-14	Virginia	30-7 (16-2)	NCAA Sweet 16
2014-15	Virginia	30-4 (16-2)	NCAA Third Round
2015-16	Virginia	29-8 (13-5)	NCAA Elite Eight
2016-17	Virginia	23-11 (11-7)	NCAA 2nd Round
2017-18	Virginia	31-3 (17-1)	NCAA 1st Round
2018-19	Virginia	35-3 (16-2)	NCAA Champions
2019-20	Virginia	23-7 (15-5)	N/A
2020-21	Virginia	15-4 (11-2)	
Total	15 seasons	361-133	
Virginia	12 seasons	292-100	

BENNETT VS. 2020-21 OPPONENTS

Opponent	Career	Virginia
Boston College	9-4	9-4
Clemson	13-3	13-3
Duke	4-11	4-11
Florida State	9-10	9-10
Georgia Tech	15-2	15-2
Gonzaga	2-2	0-1
Kent State	1-0	1-0
Louisville	11-2	11-2
Miami	9-6	9-6
Michigan State	0-2	0-2
North Carolina	12-8	12-7
NC State	14-3	14-3
Notre Dame	12-1	11-1
Pitt	10-2	10-1
Saint Francis (Pa.)	1-0	1-0
San Francisco	0-1	0-1
Syracuse	8-3	8-3
Towson	3-0	3-0
Villanova	1-1	1-1
Virginia Tech	16-7	16-7
Wake Forest	10-4	10-4
William & Mary	4-0	4-0

NATIONAL RANKINGS

ACCOCINTED DEECS DOLL (Enh 1E)

ASSOCIATED PRESS POLL (Feb. 15)					
1	Gonzaga (59)	20-0	1595		
2	Baylor (5)	17-0	1541		
3	Michigan	14-1	1469		
4	Ohio State	17-4	1402		
5	Illinois	14-5	1290		
6	Houston	17-2	1171		
7	Virginia	15-3	1130		
8	Alabama	17-5	1086		
9	Oklahoma	13-5	1072		
10	Villanova	13-3	1061		
11	lowa	15-6	911		
12	Texas	13-5	886		
13	West Virginia	14-6	837		
14	Creighton	16-5	794		
15	Texas Tech	14-6	792		
16	Florida State	11-3	625		
17	USC	17-3	587		
18	Virginia Tech	14-4	514		
19	Tennessee	14-5	453		
20	Missouri	13-5	413		
21	Wisconsin	15-7	274		
22	Loyola Chicago	18-4	167		
23	Kansas	15-7	141		
24	Arkansas	16-5	111		
25	San Diego State	15-4	75		
Others receiving votes: Oklahoma State 71, Rutgers 49,					

Others receiving votes: Oklahoma State 71, Rutgers 49, Belmont 47, Louisville 40, Colorado 31, Oregon 30,

Drake 22, Purdue 20, Clemson 17, Florida 17, LSU 16, UCLA 11, VCU 10, Saint Louis 5, Xavier 4, Toledo 3, UC Santa Barbara 2, North Carolina 2, Western Kentucky 2, Wright State 1, Wichita State 1, Utah State 1, BYU 1

EEDDIS MOWERS COACHES DOLL (Eab. 15)

FERRIS MOWERS COACHES POLL (Feb. 15)					
1	Gonzaga (28)	20-0	796		
2	Baylor (4)	17-0	772		
3	Michigan	14-1	734		
4	Ohio State	17-4	680		
5	Illinois	14-5	600		
	Houston	17-2	600		
7	Villanova	13-3	573		
8	Virginia	15-3	559		
9	Alabama	17-5	521		
10	Oklahoma	13-5	493		
11	Texas Tech	14-6	412		
12	Creighton	16-5	407		
13	Texas	13-5	400		
14	Iowa	15-6	388		
15	West Virginia	14-6	360		
16	Florida State	11-3	342		
17	Virginia Tech	14-4	316		
18	USC	17-3	284		
19	Missouri	13-5	246		
20	Tennessee	14-5	191		
21	Wisconsin	15-7	123		
22	Oklahoma State	13-6	109		
23	Loyola Chicago	18-4	77		
24	Kansas	15-7	54		
25	Oregon	12-4	52		

Others receiving votes: San Diego State 45, Louisville 41, Arkansas 32, Belmont 28, Rutgers 28, Purdue 23, Drake 19, Clemson 16, Florida 15, Colorado 13, UCLA 13, LSU 12, Utah State 7, Seton Hall 5, Winthrop 4, Colorado State 3, St. John's 2, Saint Louis 2, Boise State 2, Xavier 1

2020-21 Opponents in Bold

ABOUT THE 2020-21 SCHEDULE

• Three of Virginia's opponents are ranked in the latest AP Top-25 poll (Gonzaga, Florida State and Virginia Tech), while Louisville, Clemson and North Carolina received votes.

WATCH ME NOW

Sam Hauser was one of 25 players named to the Wooden Award midseason watch list on Jan. 5.

· Hauser was named a top-10 finalist for the Julius Erving Award, honoring college basketball's top small forward.

· Kiheil Clark was named to the watch list for the 2021 Naismith Men's Defensive Player of the Year on Jan. 28.

· Kihei Clark (Bob Cousy Award) and Jay Huff (Kareem Abdul-

Jabbar Award) were named to Naismith Memorial Basketball Hall of Fame preseason award top-20 watch lists.

·The Cousy Award honors the nation's top point guard, while the Abdul-Jabbar honors the top center.

· Clark was named to the Cousy top-20 watch list last year. · Hauser named to the preseason watch list for the 2021 Jersey

Mike's Naismith Trophy Watch List for Men's Player of the Year and one of 20 players for the 2021 NABC Division I Player of the Year watch list.

THE ELECTRIC 70s AND AWESOME 80s

·Virginia is 9-1 when scoring 70 or more points in 2020-21.

· UVA is 135-10 when scoring at least 70 under Tony Bennett.

The Cavaliers are 4-0 when scoring 80 or more points under Bennett and 39-1 all-time with their lone loss a 93-81 decision at North Carolina in 2012-13.

· UVA was 1-1 when scoring 70 or more points in 2019-20 after scoring 80 or more in nine games in 2018-19.

· Bennett was 4-0 when scoring 80+ points at Washington State. UVA scored 100 points against Marshall (2018-19) for the first time under Tony Bennett and added 97 points against Coppin State.

· UVA is 4-0 all-time when scoring 90 or more under Bennett.

MURRAY SIGNS WITH CAVALIERS

Kihei Clark **

Jabri Abdur-Rahim

Reece Beekman

Chase Coleman *

Casey Morsell *

Kadin Shedrick

Francisco Caffaro *

Kody Stattmann ** Austin Katstra ***

Trey Murphy III %

Tomas Woldetensae *

Jay Huff *** Carson McCorkle

Justin McKoy * Jayden Nixon **

Sam Hauser Malachi Poindexter

0

1 2

4

5 10

11 12

13

21

22

23

24 25

30

33 53

• Virginia signed guard Taine Murray (Auckland, New Zealand/ Rosmini College) to a National Letter of Intent on Nov. 11. The 6-5, 200-pound Murray helped Rosmini College High School to an 82-14 record from 2017-19.

Murray competed for Auckland of the New Zealand NBL in 2019-20, averaging 18 points, 4.0 rebounds and 3.0 assists.

HAUSER AND CLARK EARN PRESEASON ALL-ACC HONORS Sam Hauser was named to the preseason All-ACC first team.

while Kihei Clark was named to the second team. · Hauser was joined on the first team by preseason ACC Player of the Year Garrison Brooks (North Carolina), Scottie Barnes (Florida State), Jalen Johnson (Duke), Aamir Simms (Clemson)

and Chris Lykes (Miami). · Clark was joined on the preseason All-ACC second team by David Johnson (Louisville), Jose Alvarado (Georgia Tech), M.J. Walker (Florida State) and Wendell Moore Jr. (Duke).

VIRGINIA PICKED FIRST IN THE ACC

· Virginia was selected first in the ACC Operation Basketball 2020-21 Preseason Poll.

The Cavaliers were named the Preseason ACC favorite for the first time since 1982-83 and second time in the 52-year history of the league poll.

· Virginia was followed Duke, Florida State, North Carolina and Louisville in the top five.

· ACC preseason voters selected Svracuse sixth, followed by Miami, NC State, Georgia Tech and Clemson. Virginia Tech was picked 11th, while Notre Dame, Pitt, Boston College and Wake Forest rounded out the voting.

• The Cavaliers have finished at or higher than their predicted finish in 11 of the last 12 seasons.

CAVALIERS IN THE NBA

- Malcolm Brogdon (Indiana), Joe Harris (Brooklyn), De'Andre Hunter (Atlanta), Ty Jerome (Oklahoma City), Mike Scott (Philadelphia), Kyle Guy (Sacramento), Anthony Gill (Washington) and Mamadi Diakite (Milwaukee) are former Virginia standouts on NBA rosters in 2020-21.

· In addition, Dallas head coach Rick Carlisle is a Virginia alum who helped the Cavaliers to an NCAA Final Four in 1984.

ON THE HORIZON

No. 7 Virginia hosts NC State on Wednesday, Feb. 24. Tipoff at John Paul Jones Arena is set for 6:30 p.m. on ACC Network and Virginia Sports Radio Network.

ia cavali	ERS			
Yr.	Pos.	Ht.	Wt.	Hometown/High School [Previous College]
Jr	G	5-9	160	Woodland Hills, Calif./Taft Charter
Fr.	G	6-7	214	South Orange, N.J./Blair Academy
Fr.	G	6-3	174	Baton Rouge, La./Scotlandville Magnet
So.	F	6-8	215	Cary, N.C./Panther Creek
Jr.	G	6-3	187	Charlottesville, Va./Choate Rosemary Hall (Conn.)
R-S	Sr. F	6-8	218	Stevens Point, Wis./SPASH/Marquette
Fr.	G	6-2	193	Mineral, Va./St. Anne's-Belfield School
So.	G	5-9	157	Norfolk, Va./Maury
So.	G	6-3	196	Fort Washington, Md./St. John's College
R-F	r. F	6-11	216	Raleigh, N.C./Holly Springs
R-S	io. C	7-0	250	Sante Fe, Argentina/NBA Global Academy
Jr.	G	6-7	204	Cairns, Australia/St. Augustine's College
Sr.	F	6-6	237	Charlottesville, Va./Albemarle
Jr.	G	6-9	206	Durham, N.C./Cary Academy/Rice
R-S	Sr. F	7-1	240	Durham, N.C./Voyager Academy
Fr.	G	6-3	184	Greensboro, N.C./Greensboro Day School
Sr.	G	6-5	196	Bologna, Italy/Indian Hills CC (Iowa)

Head Coach: Tony Bennett (Green Bay '92/12th season)

Associate Head Coach: Jason Williford (Virginia '95/12th season) Assistant Coach: Orlando Vandross (American International College '92/sixth season) Assistant Coach: Brad Soderberg (UW-Stevens Point '85/sixth season) Director of Recruiting/Player Development: Kyle Getter (Hanover College '01/third season) Director of Scouting/Recruiting: Larry Mangino (Montclair State '83/fifth season) Director of Player Personnel: Johnny Carpenter (Virginia '13/sixth season) Associate AD for Basketball Administration/Operations: Ronnie Wideman (Washington State '06/12th season) Strength and Conditioning Coach: Mike Curtis (Virginia '98/12th season) Associate AD / Head Athletic Trainer: Ethan Saliba (Kansas '79/37th season) Assistant AD for Public Relations: Erich Bacher (UW-Stevens Point '92/ninth season)

2020-21 UNIVERSITY OF VIRGINIA CAVALIERS Name No.



MEDIA INFORMATION

Credential Requests

Requests for credentials may be directed via email to Erich Bacher (bacher@virginia.edu) .

 \cdot No season credentials will be issued for the 2020-21 season.

 Photo/video credentials will be issued to only the pool photographer and videographer, and each teams' designated two social media members.

All credentials will be distributed on a game-by-game basis.
 To the extent possible with severe space limitations, priority will be given to media outlets based upon those which have regularly participated in UVA news conferences, the reach of the entity and the history of coverage.

Media Parking

• Media parking for the 2020-21 season will be in the John Paul Jones Arena garage.

·There is no tailgating in University parking lots on game day.

Health and Safety Protocols

 Acceptance of a credential acknowledges and assumes risks associated with the COVID-19 pandemic and the bearer agrees not to use the credential in the event that he or she is sick or symptomatic.

•Temperature checks will be administered upon entry at the Media Will Call (second level of John Paul Jones Arena garage) on site and individuals must affirm that they do not feel ill or have been in contact with an individual who has the COVID-19 virus before they can receive a credential.

• A mask must be worn at all times at John Paul Jones Arena. Media representatives must bring their own mask that fully covers their nose and mouth, plus any other personal protective equipment they wish to use.

Media Entry/Will Call

• Game credentials will be distributed at Media Will Call (second level of John Paul Jones Arena garage).

• Media Will Call opens 60 minutes prior to tipoff.

• Credentials allow access to the press seating in section 107 only and do not provide access to the court, JPJ press room, stands, suites or other arena areas.

• If you have been approved for a credential and cannot attend, you must alert Erich Bacher so the space may be reassigned.

Press Seating

 Individuals must sit in their assigned seat in section 107.
 Seats will be properly distanced and place cards may not be moved.

• Statistics will be available online at VirginiaSports.com. • To the greatest extent practicable, everyone must adhere to physical distancing guidelines (at least six feet apart) while moving within the press box and must wear a mask.

Press Seating Hours

 \cdot Press seating operations will open 60 minutes prior to the start of the game and close one hour after its conclusion.

Digital Notes

• Virginia will not provide printed game notes or media guides for the 2020-21 season.

• There will be no printed game notes or in-game statistics provided to the media.

• Copies of final game books will be available post-game and distributed in section 107.

Photographers/Videographers

• ACC operations permit one designated pool photographer & videographer with access to shoot the game from the baseline area.

• UVA will staff the pool positions for home basketball events. Bacher will provide media outlets access to a Box Folder that will include shared photos and video clips from the event. • There will be no baseline access for any additional photographers/videographers per ACC protocols with the exception of the team's two social media team members.

Food & Drinks

 \cdot Box lunches and bottled water will be available at each assigned media seat.

 \cdot Please eat at your assigned seat.

Postgame Press Conferences

 \cdot Both teams will hold virtual post-game press conferences, possibly at the same time.

· UVA's post-game press conference will be by Zoom and media will have the opportunity to ask questions.
· Please mute yourself at the start and use the "raise hand" option if you have a question. The moderator will call on media for their questions.

· Access to post-game press conferences will be distributed pre-game.

 On-site media in the press seating in section 107 are encouraged to bring and use headphones for postgame availability to help ensure quality audio and avoid potential echoes.

UVA Game-by-Game Box Folders

 \cdot Links to game-by-game Box folders will be provided to the media prior to the game.

• The Box folders will contain postgame statistics, quotes and video from head coach/student-athletes' Zoom press conferences

StatBroadcast

 \cdot UVA live stats are available on StatBroadcast. Links are available at VirginiaSports.com

 \cdot No password is required to access UVA's live stats.

Radio Seating

• Home and visiting radio seating will be in section 107. • Radio seats will be limited to three individuals for both home and visiting radio.

 \cdot Radio seating will include a stats monitor and television monitor feed.

UVA'S RECORD UNDER TONY BENNETT WHEN..

	All	2020-21
Leading at the half	231-27	12-2
Trailing at the half	52-68	3-2
Tied at the half	9-5	0-0
Playing Overtime	10-10	1-0
Shooting 50% or better	114-9	7-0
Shooting between 40-49.9%	138-37	7-3
Shooting less than 40%	40-54	1-1
Opponents shoot 50% or better	21-29	1-3
Opponents shoot less than 50%	271-71	14-1
UVA outrebounds its opponent	208-32	10-1
Opponent outrebounds UVA	76-65	4-3
Teams are tied in rebounds	8-3	1-0
UVA has 10 or more steals	23-3	1-0
UVA shoots 70% FT or better	180-53	13-3
UVA shoots less than 70% FT	112-48	2-1
Scoring less than 50 points	10-16	0-0
Scoring 50-59 points	42-40	1-1
Scoring 60-69 points	105-33	5-2
Scoring 70-79 points	96-9	5-1
Scoring 80-89 points	35-1	4-0
Scoring more than 90 points	4-0	0-0
Allowing fewer than 50 points	103-2	4-0
Allowing fewer than 40 points	27-0	0-0
Playing in John Paul Jones Arena	166-29	9-0
Playing on the road	77-50	5-2
Playing on a neutral court	48-21	1-2
Game decided by 1-4 points	40-39	1-1
Game decided by 5-10 points	67-26	6-0
Game decided by 11+ points	183-35	8-3
Playing at night	198-68	9-2
Playing in the afternoon	94-32	6-2
Playing on Monday	27-13	1-1
Playing on Tuesday	48-8	2-0
Playing on Wednesday	50-13	6-0
Playing on Thursday	20-9	0-0
Playing on Friday	29-11	1-1
Playing on Saturday	82-36	5-2
Playing on Sunday	36-10	0-0
Playing in November	67-12	1-1
Playing in December	52-13	4-1
Playing in January	71-24	6-1
Playing in February	59-29	4-1
Playing in March	41-22	0-0
Playing in April	2-0	0-0

VIRGINIA IN THE POLLS

Date	AP	USA Today	Date	AP	USA Today
Preseason	4	4	Feb. 1	14	15
Nov. 30	15	N/A	Feb. 8	9	9
Dec. 7	18	18	Feb. 15	7	8
Dec. 14	17	16			
Dec. 21	16	15			
Dec. 28	23	24			
Jan. 4	22	21			
Jan. 11	18	22			
Jan. 18	13	12			
Jan. 25	8	8			

THE LAST TIME

VIRGINIA INDIVIDUALS

Scored 30 points: Kyle Guy vs. Marshall (12/31/18)
Scored 40 points: Sean Singletary (41) at Miami (3/1/08)
Two players with 20 points: Jay Huff (21) and Sam Hauser (21) vs. Syracuse (1/25/21)

• Three players with 20 points: Chris Williams (27), Roger Mason, Jr. (22) and Donald Hand (20) vs. Duke (1/5/00) • Four players with 20 points: Chris Williams (23), Donald Hand (22), Adam Hall (21) and Travis Watson (20) vs.Georgetown (3/15/00)

• A player with back-to-back 25-point games: Joe Harris, 26 vs. Virginia Tech (2/12/13), 27 at North Carolina (2/16/13)

• One player scored in double figures: Mamadi Diakite (20) vs. Notre Dame (2/11/20)

No players scored in double figures: vs. Florida (3/18/17)
 Five players scored in double figures: Sam Hauser (14), Tomas
Woldetensae (14), Trey Murphy III (13), Kihei Clark (12), Jay Huff (12)
at Clemson (1/16/21)

• Six players scored in double figures: Sean Singletary (27), Adrian Joseph (13), Jamil Tucker (13), Mamadi Diane (12), Calvin Baker (11) and Laurynas Mikalauskas (11) vs. Maryland (3/9/08)

Seven players scored in double figures: Cornel Parker (20), Junior
 Burrough (15), Ted Jeffries (14), Cory Alexander (13), Jason Williford (12), Yuri Barnes (11) and Doug Smith (11) vs. Clemson (1/13/93)
 Had 15 rebounds: Mike Tobey (16) vs. Tennessee State (11/25/14)
 Had 20 rebounds: Mike Tobey (20) vs. Louisville (3/5/16)

• Had 25 rebounds: Bob Mortell (25) vs. Washington & Lee (2/27/60) • Two players with 10 rebounds: Mamadi Diakite (10) and Braxton Key (10) vs. Virginia Tech (1/4/20)

• Three players with 10 rebounds: Jay Huff (12), Kihei Clark (11) and Braxton Key (10) at Syracuse (11/6/19)

• Double-Double: Jay Huff (18 points, 12 rebounds) vs. North Carolina (2/13/21).

• Two players had a double-double: Mamadi Diakite (19 pts, 13 rebs) and Braxton Key (14 pts, 10 rebs) vs. JMU (11/10/19)

• Three players had a double-double: Jason Williford (10 pts, 15 rebs), Ted Jeffries (23 pts, 10 rebs), and Cornel Parker (11 pts, 11 rebs) at William & Mary (1/25/93)

• Double-Double with points and assists: Ty Jerome (15 points, 11 assists) at North Carolina (2/11/19)

• **Triple-Double:** Ralph Sampson (15 pts, 22 rebs, 10 blks) vs. Old Dominion (12/29/79)

• Three Double-Doubles in a row: Sam Hauser [3] (13 pts, 10 rebs) at Notre Dame (12/30/20), (16 pts, 11 rebs) vs. Wake Forest (1/6/21), (17 pts, 10 rebs) at Boston College (1/9/21)

Four Double-Doubles in a row: Mike Scott [5] (27 pts, 15 rebs)
 vs. Oklahoma (11/23/10), (16 pts, 10 rebs) vs. Wichita State
 (11/24/10), (17 pts, 12 rebs) at Minnesota (11/29/10), (21 pts, 13 rebs) at Virginia Tech (12/5/10), (10 pts, 13 rebs) vs. Radford
 (12/7/10)

• 20 points and 20 rebounds: Travis Watson (21 points, 20 rebounds) vs. Wofford (1/2/03)

• 20 points and 10 rebounds: Kyle Guy (25 points, 10 rebounds) vs. Purdue (3/30/19)

• 10 assists: Kihei Clark (13) vs. Navy (12/29/19)

• 5 blocked Shots: Jay Huff (5) vs. Georgia Tech (1/23/21)

• 5 steals: Reece Beekman (5) vs. Wake Forest (1/6/21)

• Led UVA in points, rebounds and assists: Sam Hauser (16 points, 11 rebounds, 3 assists) vs. Wake Forest (1/6/21)

· Hit a last second shot to win a game: Kihei Clark at

Virginia Tech (2/26/20) [3-pointer with 2.6 seconds left] • Played more than 40 minutes: Kihei Clark (45) vs. Notre Dame

(2/11/20)

· Played 40 minutes: Kihei Clark (40), vs. Notre Dame (1/9/21)

VIRGINIA TEAM

• Won in Overtime: 71-64 vs. Kent State (12/4/20)

Lost in Overtime: 63-55 vs. Syracuse (1/11/20)

Played Two Overtimes: at Virginia Tech, 80-78 2 OT (2/12/17)

Played Three Overtimes: vs. Georgetown, L 115-111 (3/15/00)
 Shot 70 percent for a half: 70.4% (19-27) vs. Austin Peay - 1st Half (11/13/17)

Shot 60 percent in a game: 60.7% (34-56) at Clemson (1/16/21)
 Shot less than 30 percent in a game: 29.5% (13-44) vs. VCU (12/9/18)

• Shot 100 percent from the free throw line: 100% (2-2) at Georgia Tech (2/10/21)

• Shot 90 percent from the free throw line: 90.9% (20-22) at NC State (2/3/21)

• Shot 70 percent from 3-point line: 72% (18-25) at Syracuse (3/4/19)

• Shot less than 30 percent in a half: 28% (7-25) in 1st Half vs. San Francisco (11/27/20)

• Shot less than 20 percent in a half: 18.2% (4-22) in 1st Half vs. California (12/22/15)

• Shot 55 percent or better and lost: 58.5% (31-53) at North Carolina (2/16/13)

• Shot 50 percent or better and lost: 52.8% (28-53) at Duke (1/19/19)

• Attempted 50 FTs: 52 (made 34) vs. Howard (12/12/94) • Attempted 35 3-pointers: 38 (11-38) vs. Va. Tech (2/10/18)

• Did Not Attempt a FT: 0 vs. Wisconsin (11/27/17)

• Made 30 FTs: 31 (31 of 36) vs. Tennessee (3/18/07)

• Made 15 3-pt FGs: 15 at Clemson (1/16/21)

• Failed to make a 3-pt FG: vs. St. Francis Brooklyn (11/15/16) • Had 50 rebounds: 50 vs. JMU (11/10/19)

· Had 25 assists: 26 vs. Iowa State (3/25/16)

· Had 15 steals: 16 vs. NC State (2/24/08)

· Had 10 blocks: 11 vs. Norfolk State (11/16/14)

• Scored 50 pts in a half: 52 at Clemson, 2nd half (1/16/21)

• Scored 60 pts in a half: 60 vs. Gonzaga, 1st half (1/3/07) • Scored 70 pts in a half: 70 vs. Coastal Carolina, 2nd half

(11/20/00)

· Scored 100 pts (ACC): 103 vs. Maryland (1/16/07)

• Scored 100 pts (non-conf): 100 vs. Marshall (12/31/18)

Scored under 20 pts in 1st half: 17 at Purdue (12/4/19)

Scored under 20 pts in 2nd half: 19 at No. Carolina (2/18/17)

Scored under 50 pts in a game: 40 at Purdue (12/4/20)

Defeated top-5 opponent: 61-56 vs. #5 Florida State (1/28/20)

• Defeated top-5 opponent on the road: 65-63 at #4 Duke (1/27/18)

• Defeated top-ranked opponent: 86-73 vs. #1 North Carolina (1/30/86)

• Won when trailing by 16 points: Trailed 32-16 during 63-61 vs. Ohio State (11/30/16)

• Won when trailing by 17 points: Trailed 31-14 during 61-58 overtime win vs. Maryland (3/10/13)

OPPONENT INDIVIDUALS

 \cdot Scored 30 points: Corey Kispert (32), Gonzaga (12/26/20)

Scored 35 points: Carsen Edwards (42), Purdue (3/30/19)

Scored 40 points: Carsen Edwards (42), Purdue (3/30/19)

• Scored 50 points: Len Chappell (50), Wake (2/12/62)

• Two players with 20 points: Corey Kispert (32) and Drew Timme (29) vs. Gonzaga (12/26/20)

PAGE 5

• Two players with 25 points: Corey Kispert (32) and Drew Timme (29) vs. Gonzaga (12/26/20)

• Three players with 20 points: Jordan McRae (21), Jarnell Stokes (20), Josh Richardson (20), at Tennessee (12/30/13)

• Two players with 30 points: Trevor Powell (31) and Tony Smith (31), at Marquette (2/3/90)

• No players scored in double figures: Clemson (1/16/21)

• Five players scored in double figures: Brandone Francis (17), Davide Moretti (15), Jarrett Culver (15), Kyler Edwards (12) and Matt Mooney (10) vs. Texas Tech (4/8/19)

• Six players scored in double figures: C.J. Harris (15), Ari Stewart (12), Travis McKie (12), J.T. Terrell (11), Ty Walker (11), Gary Clark (10), at Wake Forest (1/29/11)

Seven players scored in double figures: Stanley Burrell (15), Drew Lavender (13), C.J. Anderson (12), B.J. Raymond (12), Josh Duncan (11), Charles Bronson (11) and Jason Love (10), at Xavier (1/3/08)
 Double-Double: Justin Champagnie (18 points, 10 rebounds), Pitt (2/6/21)

• Double-Double with points and assists: Keifer Sykes (21 pts, 10 assts), at Green Bay (12/7/13)

• Two players had a double-double: Marvin Bagley III (30 pts, 14 rebs) & Wendell Carter Jr. (14 pts, 15 rebs), Duke (1/27/18)

• Had 15 rebounds: Amando Bacot (16), No. Carolina (2/20/20)

• Had 20 rebounds: Tim Duncan (23), Wake Forest (2/22/97)

• Had 10 assists: Keifer Sykes (10), at Green Bay (12/7/13)

• 5 Blocked Shots: Moses Wright (5), Georgia Tech (1/23/21)

• 5 Steals: Jose Alvarado (6), Georgia Tech (1/23/21)

• Hit a last second shot to win a game: Donte DiVincenzo, Villanova (12/31/16), tip-in at the end of regulation

OPPONENT TEAM

• Shot less than 30 percent in a game: 28% (14-50), William & Mary (12/22/20)

• Shot less than 30 percent in a game (ACC): 27.1% (13-48), Virginia Tech (1/4/20)

• Shot 60 percent in a game: 60.3% (35-58), vs. Gonzaga (12/26/20)

• Shot 55 percent or better and lost: 55.3% (26-47), Cleveland State (11/25/09)

• Scored 100 pts: 106, Washington (11/22/10)

• Scored 90 pts in an ACC game: 93, North Carolina (2/16/13)

• Scored 60 pts in a half: 60, at Miami, 2nd half (3/1/08)

• Scored 50 pts in a half: 54, vs. Gonzaga, 2nd half (12/26/21)

• Scored 45 pts in the first half: 45, at Florida State (2/15/21)

• Scored under 10 pts in 1st half: 7, at Pitt (2/24/18)

 \cdot Scored under 20 pts in 1st half: 17, at Clemson (1/16/21)

• Scored under 20 pts in 2nd half: 19, vs. Towson (11/25/20)

 \cdot Scored under 40 pts in a game: 39, vs. Virginia Tech (1/4/20)

• Had 25 assists: 27, at Xavier (1/3/08)

• Failed to make a 3-pt FG: Georgia Tech (1/22/15)

• Had 15 steals: 15, VMI (11/16/08)

• Had 10 blocks: 10 at Maryland (3/5/11)

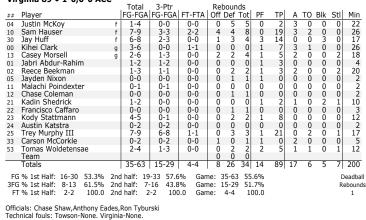


Official Basketball Box Score -- Game Totals -- Final Statistics Towson vs Virginia 11/25/20 1:30 pm at Montville, CT

Towson 54 • 0-1,0-0 CAA

		•													
			Total	3-Ptr			ooun	ds .							
##	Player		FG-FGA	FG-FGA	FT-FTA	Off	Def	Tot	PF	TP	Α	TO	Blk	Stl	Min
22	Solomon Uyaelunmo	f	0-3	0-0	0-0	1	0	1	0	0	1	0	0	0	16
32	Charles Thompson	f	1-2	0-0	0-0	0	0	0	2	2	0	0	0	0	20
02	Zane Martin	g	3-9	0-4	0-0	0	2	2	0	6	3	3	0	0	24
11	Jason Gibson	g	3-4	1-2	2-2	0	2	2	2	9	1	1	0	0	18
25	Nicolas Timberlake	g	6-12	5-7	2-2	1	1	2	0	19	1	0	0	0	26
01	Demetrius Mims		0-1	0-0	3-4	0	1	1	0	3	1	0	0	0	14
03	Cam Allen		1-4	1-2	0-0	1	3	4	2		1	2	0	0	21
05	Jakigh Dottin		1-1	0-0	2-2	0	3	3	0	4	0	2	0	0	14
12	Juwan Gray		1-4	0-1	1-2	0	2		1	3	0	1	0	1	22
15	Chris Caliguiran		0-1	0-0	0-0	0	0	0	0	0	0	0	0	0	2
23	Derrick Jones Jr.		0-0	0-0	1-2	0	0	0	0	1	0	0	0	0	2
24	Greg Cross		0-0	0-0	0-0	0	0	0	0	0	0	0	0	0	1
34	Victor Uyaelunmo		1-7	0-0	0-0	3	3	6	2	2	1	0	0	0	17
35	Chris Biekeu		1-1	0-0	0-0	0	1	1	0	2	0	0	0	0	3
	Team					1	1	2				1			
	Totals		18-49	7-16	11-14	7	19	26	9	54	9	10	0	1	200
FG	6 % 1st Half: 7-24 29.2%	2nd	d half: 11	-25 44.0)% Gan	ne: 1	8-49	36	.7%					D	eadball
	5 % 1st Half: 3-8 37.5%			-8 50.0		ne:	7-16		.8%					R	ebounds
FT	5 % 1st Half: 2-2 100.0	2nc	d half: 9-	12 75.0)% Gan	ne: 1	1-14	78	.6%						1

Virginia 89 • 1-0,0-0 ACC



Attendance: 2020-21 Men's Basketball Round: 0 Toy ve Virginia, Played at Mohegan Sun

2020-21 Mell S Daskeludii	. Kounu. u.	1005	JII VS VII GI	inia. Flayeu at Monegan Su
Score by periods	1st	2nd	Total]
Towson	19	35	54	
Virginia	42	47	89	

19 35 **54** 42 47 **89** Official Basketball Box Score -- Game Totals -- Final Statistics Saint Francis (PA) vs Virginia 12/01/20 4:00 pm at Charlottesville, VA

4CC

Saint Francis (PA) 51 • 1-2,0-0 NEC

 \mathbb{V}

			Total	3-Ptr		Reb	oun	ds							
##	Player		FG-FGA	FG-FGA	FT-FTA	Off I	Def	Tot	PF	TP	Α	то	Blk	Stl	Min
05	Myles Thompson		f 3-8	2-6	1-2	0	3	3	2	9	0	3	0	0	24
42	Mark Flagg		f 5-8	0-0	1-2	0	4	4	0	11	0	0	0	1	23
01	Zahree Harrison		g 0-2	0-1	3-4	0	3	3	1	3	5	2	0	0	31
11	Maxwell Land		g 1-4	1-2	0-0	2	3	5	2	3	0	1	0	1	26
24	Bryce Laskey		g 5-12	2-6	0-0	0	0	0	0	12	0	1	0	1	24
03	Luke Ruggery		0-1	0-1	0-0	0	0	0	1	0	0	0	0	0	12
04	Ronell Giles, Jr.		0-4	0-1	0-0	0	1	1	0	0	3	0	0	0	21
22	Tyler Stewart		2-7	1-6	2-2	1	0	1	2	7	2	2	0	1	19
23	A.J. Labriola		0-0	0-0	0-0	0	1	1	0	0	0	0	0	0	2
31	Brad McCabe		1-1	1-1	0-0	0	0	0	0	3	0	0	0	0	2
32	Jeriah Coleman		0-2	0-0	1-2	0	2	2	3	1	0	0	0	1	9
33	Josh Cohen		1-1	0-0	0-1	0	1	1	1	2	0	0	0	0	7
	Team					2	2	4				1			
	Totals		18-50	7-24	8-13	5	20	25	12	51	10	10	0	5	200
3FC	% 1st Half: 4-23 % 1st Half: 2-14 % 1st Half: 3-6	14.3% 2	nd half: 5	4-27 51.9 -10 50.0 5-7 71.4	0% Gan	ne: 7	8-50 7-24 3-13	29	.0% .2% .5%						Deadball ebounds 3

Virginia 76 • 2-1,0-0 ACC

			Total	3-Ptr		Reb	ooun	ds							
##	Player		FG-FGA	FG-FGA	FT-FTA	Off	Def	Tot	PF	TP	Α	то	Blk	Stl	Min
04	Justin McKoy	f	2-3	0-0	3-3	1	1	2	1	7	1	2	0	2	19
10	Sam Hauser	f	5-7	1-3	0-0	0	6	6	1	11	0	0	0	0	18
30	Jay Huff	f	6-7	0-1	1-2	2	3	5	1	13	0	0	3	0	14
02	Reece Beekman	g	1-3	0-1	0-0	0	2	2	0	2 8	4	0	0	3	22
53	Tomas Woldetensae	g	2-5	2-4	2-2	0	3	3	0	8	4	1	0	0	23
00	Kihei Clark		0-2	0-1	0-0	0	0	0	2	0	3	3	0	0	15
01	Jabri Abdur-Rahim		0-3	0-2	0-0	0	1	1	1	0	1	0	0	0	11
11	Malachi Poindexter		0-1	0-1	0-0	0	0	0	0	0	0	0	0	0	1
12	Chase Coleman		0-0	0-0	0-0	0	0	0	0	0	0	0	0	0	1
13	Casey Morsell		3-6	1-3	0-0	0	0	0	1	7	2	1	0	0	15
21	Kadin Shedrick		5-6	0-0	2-2	4	4	8	3	12	0	2	0	0	18
22	Francisco Caffaro		0-1	0-0	0-0	0	0	0	2	0	0	0	0	0	6
23	Kody Stattmann		2-4	0-1	0-0	0	4	4	0	4	2	0	0	0	14
24	Austin Katstra		0-1	0-0	0-0	1	0	1	0	0	0	0	0	0	1
25	Trey Murphy III		3-7	1-4	3-3	1	3	4	3	10	1	0	0	0	17
33	Carson McCorkle		1-2	0-1	0-0	0	2	2	0	2	0	0	0	0	5
	Team					0	0	0							
	Totals		30-58	5-22	11-12	9	29	38	15	76	18	9	3	5	200
3FC	6 % 1st Half: 18-27 66.7% 6 % 1st Half: 3-10 30.0% 7 % 1st Half: 6-7 85.7%	2nc		-31 38.7 -12 16.7 -5 100	% Gan	ne: 3 ne: 1 ne: 1	5-22	22	.7% .7% .7%						eadball ebounds 0

Officials: Sean Hull,Ramie Styons,Bill Covington, Jr. Technical fouls: Saint Francis (PA)-None. Virginia-None. Attendance: 250 220-21 Men's Basketball. Round: 0. Saint Francis (PA) vs Virginia. Played at

Score by periods	1st	2nd	Total
Saint Francis (PA)	13	38	51
Virginia	45	31	76



1CC

Official Basketball Box Score -- Game Totals -- Final Statistics Virginia vs San Francisco 11/27/20 11:30 am at Montville, CT

Virginia 60 • 1-1,0-0 ACC

			Total	3-Ptr		Reb	oun	ds							
##	Player		FG-FGA	FG-FGA	FT-FTA	Off	Def	Tot	PF	TP	Α	TO	Blk	Stl	Min
04	Justin McKoy	f	4-8	1-2	2-2	0	6	6	1	11	1	1	0	0	18
10	Sam Hauser	f	5-11	0-3	0-0	0	6	6	1	10	0	3	1	0	34
30	Jay Huff	f	1-2	0-1	2-2	0	7	7	1	4	1	0	2	0	26
00	Kihei Clark	g	1-5	0-2	7-10	0	2	2	2	9	2	3	0	1	32
13	Casey Morsell	g	2-5	0-0	0-0	1	0	1	0	4	0	1	1	0	13
02	Reece Beekman		5-6	1-1	0-0	0	4	4	4	11	0	0	1	0	27
21	Kadin Shedrick		0-3	0-1	0-0	1	2	3	1	0	0	0	1	0	8
23	Kody Stattmann		1-3	0-0	0-0	0	1	1	0	2	0	0	0	1	7
25	Trey Murphy III		0-6	0-1	4-4	0	1	1	1	4	0	0	0	1	25
53	Tomas Woldetensae		2-2	1-1	0-0	0	0	0	1	5	1	0	0	0	10
	Team					3	2	5							
	Totals		21-51	3-12	15-18	5	31	36	12	60	5	8	6	3	200
3FC	5 % 1st Half: 7-25 28.0% 5 % 1st Half: 2-8 25.0% 5 % 1st Half: 8-10 80.0%	2nd		-26 53.8 -4 25.0 -8 87.5	% Gan	ne: 2 ne: 3 ne: 1	3-12	25	.0%						Deadball ebounds 2

San Francisco 61 • 2-1,0-0 WCC

			Total	3-Ptr		Ret	oun	ds							
##	Player		FG-FGA	FG-FGA	FT-FTA	Off	Def	Tot	PF	TP	Α	TO	Blk	Stl	Min
34	Taavi Jurkatamm	f	3-9	2-4	0-0	2	3	5	4	8	1	3	0	1	31
43	Samba Kane	с	0-1	0-0	0-0	1	1	2	1	0	0	0	1	0	9
00	Khalil Shabazz	g	5-11	3-4	1-1	1	4	5	1	14	1	1	0	0	27
01	Jamaree Bouyea	g	8-15	3-6	0-0	0	3	3	2	19	6	0	0	2	35
11	Damari Milstead	g	0-5	0-1	0-0	1	2	3	1	0	4	1	0	1	23
03	Isaiah Hawthorne		0-1	0-1	0-0	1	0	1	1	0	0	1	0	0	2
10	Josh Kunen		3-5	2-2	0-1	0	7	7	3	8	0	1	1	1	29
22	Dzmitry Ryuny		3-10	3-10	1-2	0	4	4	3	10	2	0	1	1	34
31	Jonas Visser		1-1	0-0	0-0	0	1	1	0	2	0	0	0	0	10
	Team					0	1	1				1			
	Totals		23-58	13-28	2-4	6	26	32	16	61	14	8	3	6	200
3FC	6 % 1st Half: 4-13 30.8%	2nc	half: 9	-29 51.7 -15 60.0 -2 50.0	% Gan	ne: 2 ne: 1 ne: 1		3 46	.7% .4% .0%						Deadball ebounds 0

Officials: Todd Austin,Lee Cassell,DJ Carstensen

Technical fouls: Virginia-None. San Francisco-None Attendance:

2020-21 Men's Basketball. Round: 0. San Francisco vs Virginia. Played at Moheg

Score by periods	1st	2nd	Total
Virginia	24	36	60
San Francisco	21	40	61

Official Basketball Box Score -- Game Totals -- Final Statistics Kent St. vs Virginia 12/04/20 6:00 pm at Charlottesville, VA

Kent St. 64 • 1-1,0-0 MAC

			Total	3-Ptr		Rel	ooun	ds							
##	Player		FG-FGA	FG-FGA	FT-FTA	Off	Def	Tot	PF	TP	Α	TO	Blk	Stl	Min
05	Danny Pippen	f	5-16	3-10	0-0	1	4	5	5	13	2	4	0	0	37
21	Justyn Hamilton	f	6-11	0-1	0-0	3	2	5	5	12	2	1	0	0	38
01	Michael Nuga	g	8-18	4-13	0-0	1	5	6	2	20	2	1	0	2	44
02	Malique Jacobs	g	2-6	0-1	3-4	2	3	5	5	7	3	2	0	4	30
11	Giovanni Santiago	g	3-7	2-4	0-0	0	5	5	5	8	0	1	0	0	38
23	Evan Bainbridge		0-1	0-1	2-2	0	0	0	0	2	1	0	0	0	4
32	Gabe O'Neal		0-0	0-0	0-0	1	0	1	2	0	0	1	0	1	11
33	Jeremiah Hernandez		0-2	0-1	0-0	0	0	0	1	0	2	1	0	1	19
55	James Jordan		1-2	0-1	0-0	1	1	2	0	2	0	0	0	0	4
	Team					1	0	1				1			
	Totals		25-63	9-32	5-6	10	20	30	25	64	12	12	0	8	225
									_						

 FG % 1st Half:
 9-25
 36.0%
 2nd half:
 15-27
 55.6%
 OT:
 1-11

 3FG % 1st Half:
 2-12
 16.7%
 2nd half:
 7-14
 50.0%
 OT:
 0-6

 FT % 1st Half:
 2-2
 100.0
 2nd half:
 3-4
 75.0%
 OT:
 0-0
 OT: 1-11 9.1% Game: 25-63 39.7% Deadball 0.0% Game: 9-32 28.1% Rebounds 2 0.0% Game. 5-6 83.3%

Virginia 71 • 3-1,0-0 ACC

			Total	3-Ptr		Rel	ooun	ds							
##	Player		FG-FGA	FG-FGA	FT-FTA	Off	Def	Tot	PF	TP	Α	то	Blk	Stl	Min
04	Justin McKoy	f	0-1	0-0	0-0	0	2	2	2	0	1	1	0	0	11
10	Sam Hauser	f	7-14	3-7	1-2	2	5	7	1	18	4	2	1	0	41
30	Jay Huff	f	5-9	1-2	7-8	0	11	11	0	18	1	1	2	0	37
02	Reece Beekman	g	2-4	0-2	0-0	0	3	3	2	4	0	2	0	2	31
53	Tomas Woldetensae	g	2-6	1-4	0-0	0	1	1	4	5	2	3	0	2	31
00	Kihei Clark		2-4	1-1	9-12	0	1	1	1	14	3	1	0	0	38
13	Casey Morsell		1-2	0-0	2-2	0	0	0	1	4	1	0	0	0	11
21	Kadin Shedrick		0-0	0-0	0-2	0	0	0	1	0	0	1	0	0	6
25	Trey Murphy III		2-4	1-2	3-4	2	2	4	1	8	2	0	1	2	19
	Team					1	2	3				1			
	Totals		21-44	7-18	22-30	5	27	32	13	71	14	12	4	6	225
	6 % 1st Half: 11-24 45.8%			-15 53.3		2-5		0.0%		ame:			47.79		Deadball ebounds

FT % 1st Half: 2-4 50.0% 2nd half: 1-5 35.3% OT: 1-2 50.0% Game: 2-30 73.3% Officials: Justin Porterfield, Lee Cassell, Ron Groover

Technical fouls: Kent St.-None. Virginia-None.

Attendance: 250 2020-21 Men's Basketball. Round: 0. Kent St. vs Virginia. Played at John Paul

Score by periods	1st	2nd	ОТ	Total
Kent St.	22	40	2	64
Virginia	29	33	9	71



4C[

6



Official Basketball Box Score -- Game Totals -- Final Statistics William & Mary vs Virginia 12/22/20 2:00 pm at Charlottesville, VA

WI	lliam & Ma	1ry 40	J • 2-3	,0-0	Total	3-Ptr		Ret	boun	ds							
##	Player					FG-FGA	FT-FTA	1	Def		PF	TP	А	то	Blk	Stl	Min
21	Quinn Blair			f	1-5	0-2	4-4	3	1	4	3	6	0	1	0	0	23
30	Mehkel Har	vey		с	2-4	0-0	0-0	0	0	0	0	4	0	0	0	0	11
05	Yuri Coving	gton		g	3-7	2-3	4-4	1	3	4	4	12	2	7	0	0	24
12	Luke Loewe	5		g	2-10	0-4	1-1	0	1	1	3	5	4	3	0	1	35
23	Connor Koo	chera		g	4-13	0-5	0-1	3	3	6	0	8	0	0	0	1	32
01	Jake Milker	eit			1-7	1-3	0-0	0	1	1	0	3	0	0	0	0	21
10	Rainers Her	rmano	vskis		0-0	0-0	0-0	0	0	0	0	0	0	0	0	0	9
11	Thornton S	cott			0-0	0-0	0-0	0	0	0	1	0	0	1	0	1	13
15	Miguel Ayes	sa			0-0	0-0	0-0	0	0	0	0	0	0	0	0	0	3
24	Austin Was	hburn			0-0	0-0	0-0	0	0	0	0	0	0	1	0	0	3
35	Ben Wight				1-4	0-0	0-0	4	3	7	5	2	0	1	0	0	26
	Team							3	3	6				3			
	Totals				14-50	3-17	9-10	14	15	29	16	40	6	17	0	3	200
3FG	% 1st Half: % 1st Half: % 1st Half:	5-27 1-11 3-4	18.5% 9.1% 75.0%	2nc	half:	-23 39.1 2-6 33.3 5-6 100	3% Gan		L4-50 3-17 9-10	17	.0% .6% .0%						Deadball ebounds 1

Virginia 76 • 4-1.0-0 ACC

	gina / 0 v + 1,0 v Acc		Total	3-Ptr		Reb	ooun	ds							
##	Player		FG-FGA	FG-FGA	FT-FTA	Off	Def	Tot	PF	TP	Α	то	Blk	Stl	Min
10	Sam Hauser	f	3-7	3-7	0-0	1	2	3	0	9	2	1	0	0	35
30	Jay Huff	f	4-7	1-2	0-0	2	2	4	1	9	1	1	3	1	17
00	Kihei Clark	g	3-6	0-1	0-0	0	2	2	1	6	4	1	0	2	34
25	Trey Murphy III	g	6-9	3-6	0-1	1	3	4	1	15	3	0	0	0	32
53	Tomas Woldetensae	g	1-4	1-4	2-2	0	2	2	2	5	0	0	0	1	16
01	Jabri Abdur-Rahim		0-0	0-0	2-2	0	1	1	1	2	0	0	0	1	5
02	Reece Beekman		3-6	0-1	0-0	0	2	2	0	6	4	0	0	1	11
04	Justin McKoy		1-3	0-2	1-2	0	1	1	1	3	1	0	0	0	7
05	Jayden Nixon		0-0	0-0	0-0	0	0	0	0	0	0	0	0	0	2
12	Chase Coleman		0-0	0-0	0-0	0	0	0	0	0	0	0	0	0	2
13	Casey Morsell		3-6	0-2	0-0	0	2	2	0	6	0	1	1	1	14
21	Kadin Shedrick		3-6	0-0	4-5	5	2	7	1	10	0	2	1	0	16
22	Francisco Caffaro		0-0	0-0	2-2	1	1	2	1	2	0	0	0	0	4
24	Austin Katstra		1-1	1-1	0-0	0	0	0	0	3	0	0	0	0	2
33	Carson McCorkle		0-0	0-0	0-0	0	0	0	0	0	1	0	0	1	3
	Team					3	2	5				1			
	Totals		28-55	9-26	11-14	13	22	35	9	76	16	7	5	8	200
3FC FT	% 1st Half: 4-13 30.8% % 1st Half: 2-3 66.7%	2nd 2nd	d half: 9-	13 38.5 11 81.8	i% Gan I% Gan	ne: 2 ne: 9 ne: 1	9-26	34	.9% .6% .6%						Deadball ebounds 2
	ials: Brent Hampton, Tim Cloug Inical fouls: William & Mary-No				ı										

Attendance: 250

2020-21 Men's Basketball. Round: 0. Virginia vs William & Mary. Played at John

Score by periods	1st	2nd	Total
William & Mary	14	26	40
Virginia	36	40	76

Official Basketball Box Score -- Game Totals -- Final Statistics Virginia vs Notre Dame 12/30/20 6:00 pm at Notre Dame, IN


Virginia 66 • 5-2,1-0 ACC

			Total	3-Ptr		Reb	oun	ds							
##	Player		FG-FGA	FG-FGA	FT-FTA	Off	Def	Tot	PF	TP	А	TO	Blk	Stl	Min
10	Sam Hauser	f	5-13	3-8	0-0	2	8	10	1	13	4	1	0	0	38
30	Jay Huff	f	7-9	1-3	0-0	0	5	5	4	15	1	2	1	0	24
00	Kihei Clark	g	7-12	2-4	3-6	0	3	3	0	19	5	0	0	0	38
13	Casey Morsell	g	2-9	1-3	1-2	0	2	2	3	6	1	0	1	2	27
25	Trey Murphy III	g	2-5	1-4	0-0	1	3	4	1	5	1	0	1	0	31
02	Reece Beekman		0-2	0-1	0-0	0	1	1	1	0	0	1	0	1	13
04	Justin McKoy		3-5	0-1	0-0	3	3	6	4	6	1	0	0	0	10
21	Kadin Shedrick		1-1	0-0	0-0	0	1	1	0	2	0	1	0	0	4
53	Tomas Woldetensae		0-2	0-2	0-0	0	1	1	1	0	1	0	0	0	15
	Team					1	1	2							
	Totals		27-58	8-26	4-8	7	28	35	15	66	14	5	3	3	200
3FC	6 % 1st Half: 3-12 25.0%	2nc		-29 48.3 -14 35.7 -6 50.0	'% Gan		7-58 3-26 4-8	30	.6% .8% .0%						Deadball lebounds 0

Notre Dame 57 • 3-5,0-2 ACC

	the bullle by v	, 0 Z A													
			Total	3-Ptr		Reb	oun	ds .							
##	Player		FG-FGA	FG-FGA	FT-FTA	Off	Def	Tot	PF	TP	Α	TO	Blk	Stl	Min
14	Nate Laszewski	f	8-11	4-7	8-10	1	5	6	2	28	1	0	0	1	37
02	Trey Wertz	g	0-2	0-0	1-2	0	2	2	0	1	1	0	0	0	10
03	Prentiss Hubb	g	1-8	0-6	2-2	0	2	2	2	4	8	3	0	1	39
05	Cormac Ryan	g	0-4	0-3	0-0	2	2	4	3	0	0	2	0	1	29
23	Dane Goodwin	g	2-8	1-3	0-0	0	7	7	0	5	1	0	0	0	34
11	Juwan Durham		7-11	0-0	5-7	0	5	5	3	19	1	2	1	0	30
13	Nikola Djogo		0-1	0-1	0-0	0	4	4	1	0	1	0	0	0	21
	Team					0	1	1							
	Totals		18-45	5-20	16-21	3	28	31	11	57	13	7	1	3	200
3FC	5 % 1st Half: 7-22 5 % 1st Half: 2-9 7 % 1st Half: 8-11	22.2% 2n		-23 47.8 -11 27.3 -10 80.0	% Gan	ne: 1 ne: ! ne: 1	5-20	25	.0%						Deadball Lebounds 1

Officials: Tommy Morrissey, Brian Dorsey, Bill Covington, Jr. Attendance: 86 2020-21 Men's Basketball. Round: 0. Notre Dame vs Virginia. Played at Purcell





4CC

4CC

Official Basketball Box Score -- Game Totals -- Final Statistics Virginia vs Gonzaga

Virginia 75 • 4-2,0-0 ACC

	ginia 75 • 4-2,0-0 ACC													
		Total	3-Ptr		Rel	ooun	ds							
##	Player	FG-FGA	FG-FGA	FT-FTA	Off	Def	Tot	PF	TP	Α	TO	Blk	Stl	Min
10	Sam Hauser	3-11	0-4	4-4	1	4	5	1	10	1	1	0	1	33
30	Jay Huff	4-5	1-1	0-0	4	2	6	4	9	0	2	3	0	13
00	Kihei Clark	7-14	1-3	4-4	0	2	2	1	19	4	6	0	0	33
02	Reece Beekman	1-2	1-1	0-2	0	2	2	2	3	4	3	0	0	29
53	Tomas Woldetensae	2-5	2-4	0-0	0	0	0	3	6	0	0	0	1	16
01	Jabri Abdur-Rahim	0-1	0-1	0-0	0	0	0	4	0	0	0	1	0	8
04	Justin McKoy	1-2	1-2	2-2	0	2	2	0	5	0	0	0	0	8
13	Casey Morsell	3-6	0-3	2-2	0	1	1	2	8	0	2	0	0	18
21	Kadin Shedrick	0-1	0-0	0-0	2	2	4	2	0	2	0	0	1	10
22	Francisco Caffaro	0-0	0-0	0-0	0	0	0	0	0	1	0	0	0	5
25	Trey Murphy III	5-7	4-6	1-2	0	3	3	1	15	2	1	0	1	27
	Team				0	0	0							
	Totals	26-54	10-25	13-16	7	18	25	20	75	14	15	4	4	200
		d half: 6 d half: 10			ne: 1 ne: 1								R	ebounds 1,1
Go	nzaga 98 • 7-0,0-0 WCC		3-Ptr		Rel	ooun	ds							
Go ##	nzaga 98 ● 7-0,0-0 WCC Player	Total	3-Ptr FG-FGA	FT-FTA	1	ooun Def	· · ·	PF	TP	A	то	Blk	Stl	Min
	2	Total FG-FGA		FT-FTA 11-13	1		· · ·	PF 2	TP 29	<u>A</u>	<u>то</u> 1	Blk 1	Stl	Min 28
##	Player Drew Timme	Total FG-FGA	FG-FGA		Off	Def	Tot							
## 02	Player Drew Timme	Total FG-FGA 9-15 3-4	FG-FGA 0-1	11-13	Off 3	Def 5	Tot 8	2	29	3	1	1	1	28
## 02 22	Player Drew Timme Anton Watson	Total FG-FGA 9-15 3-4 11-15	FG-FGA 0-1 0-0	11-13 0-1	Off 3 1	Def 5 1	Tot 8 2	2 2	29 6	3 3	1 0	1 1	1 0	28 16
## 02 22 24	Player Drew Timme Anton Watson Corey Kispert	Total FG-FGA 9-15 3-4 11-15 3-7	FG-FGA 0-1 0-0 9-13	11-13 0-1 1-2	Off 3 1 0	Def 5 1	Tot 8 2 1	2 2 3	29 6 32	3 3 3	1 0 1	1 1 0	1 0 0	28 16 30
## 02 22 24 01	Player Drew Timme Anton Watson Corey Kispert Jalen Suggs	Total FG-FGA 9-15 3-4 11-15 3-7	FG-FGA 0-1 0-0 9-13 0-1	11-13 0-1 1-2 2-2	Off 3 1 0 2	Def 5 1 1 5	Tot 8 2 1 7	2 2 3 2	29 6 32 8	3 3 3 6	1 0 1	1 1 0 0	1 0 0 4	28 16 30 29
## 02 22 24 01 11	Player Drew Timme Anton Watson Corey Kispert Jalen Suggs Joel Ayayi	Total FG-FGA 9-15 3-4 11-15 3-7 3-6	FG-FGA 0-1 0-0 9-13 0-1 1-4	11-13 0-1 1-2 2-2 1-2	Off 3 1 0 2 0	Def 5 1 1 5 4	Tot 8 2 1 7 4 0 4	2 2 3 2 2	29 6 32 8 8 0 7	3 3 6 2	1 0 1 1 0	1 1 0 0	1 0 4 0	28 16 30 29 35
## 02 22 24 01 11 00	Player Drew Timme Anton Watson Corey Kispert Jalen Suggs Joel Ayayi Julian Strawther	Total FG-FGA 9-15 3-4 11-15 3-7 3-6 0-1	FG-FGA 0-1 0-0 9-13 0-1 1-4 0-1	11-13 0-1 1-2 2-2 1-2 0-0	Off 3 1 0 2 0 0	Def 5 1 1 5 4 0	Tot 8 2 1 7 4 0	2 2 3 2 2 0	29 6 32 8 8 0	3 3 6 2 0	1 0 1 1 0 0	1 1 0 0 0 0	1 0 4 0	28 16 30 29 35 5
## 02 22 24 01 11 00 03	Player Drew Timme Anton Watson Corey Kispert Jalen Suggs Joel Ayayi Julian Strawther Andrew Nembhard	Total FG-FGA 9-15 3-4 11-15 3-7 3-6 0-1 3-3	FG-FGA 0-1 0-0 9-13 0-1 1-4 0-1 0-0	11-13 0-1 1-2 2-2 1-2 0-0 1-1	Off 3 1 0 2 0 0 0 0	Def 5 1 5 4 0 4	Tot 8 2 1 7 4 0 4	2 2 3 2 2 0 1	29 6 32 8 8 0 7 6 0	3 3 6 2 0 8	1 0 1 1 0 0 2	1 0 0 0 0 0	1 0 4 0 0	28 16 30 29 35 5 30
## 02 22 24 01 11 00 03 04	Player Drew Timme Anton Watson Corey Kispert Jalen Suggs Joel Ayayi Julian Strawther Andrew Nembhard Aaron Cook	Total FG-FGA 9-15 3-4 11-15 3-7 3-6 0-1 3-3 2-3	FG-FGA 0-1 0-0 9-13 0-1 1-4 0-1 0-0 0-0	11-13 0-1 1-2 2-2 1-2 0-0 1-1 2-2	Off 3 1 0 2 0 0 0 0 1	Def 5 1 5 4 0 4 0 4 1	Tot 8 2 1 7 4 0 4 2	2 2 3 2 2 0 1 4	29 6 32 8 8 0 7 6	3 3 6 2 0 8 1	1 0 1 1 0 0 2 1	1 1 0 0 0 0 0 0	1 0 4 0 1 1	28 16 30 29 35 5 30 13
## 02 24 01 11 00 03 04 10	Player Drew Timme Anton Watson Corey Kispert Jalen Suggs Joel Ayayi Julian Strawther Andrew Nembhard Aaron Cook Pavel Zakharov	Total FG-FGA 9-15 3-4 11-15 3-7 3-6 0-1 3-3 2-3 0-1	FG-FGA 0-1 0-0 9-13 0-1 1-4 0-1 0-0 0-0 0-0	11-13 0-1 1-2 2-2 1-2 0-0 1-1 2-2 0-0	Off 3 1 0 2 0 0 0 0 1 0	Def 5 1 5 4 0 4 1 0	Tot 8 2 1 7 4 0 4 2 0	2 2 3 2 2 0 1 4 1	29 6 32 8 8 0 7 6 0	3 3 6 2 0 8 1 0	1 0 1 0 0 2 1 0	1 1 0 0 0 0 0 0 0 0	1 0 4 0 1 1 0	28 16 30 29 35 5 30 13 2
## 02 24 01 11 00 03 04 10 21	Player Drew Timme Anton Watson Corey Kispert Jalen Suggs Joel Ayayi Julian Strawther Andrew Nembhard Aaron Cook Pavel Zakharov Oumar Ballo	Total FG-FGA 9-15 3-4 11-15 3-7 3-6 0-1 3-3 2-3 0-1 1-3	FG-FGA 0-1 0-0 9-13 0-1 1-4 0-1 0-0 0-0 0-0 0-0 0-0	11-13 0-1 1-2 2-2 1-2 0-0 1-1 2-2 0-0 0-0	Off 3 1 0 2 0 0 0 0 1 0 0 0	Def 5 1 5 4 0 4 1 0 0 0	Tot 8 2 1 7 4 0 4 2 0 4 2 0 0	2 2 3 2 0 1 4 1 0	29 6 32 8 8 0 7 6 0 2	3 3 6 2 0 8 1 0 0	1 0 1 0 0 2 1 0 1	1 1 0 0 0 0 0 0 0 0 0 0	1 0 4 0 1 1 0 0	28 16 30 29 35 5 30 13 2 6
## 02 24 01 11 00 03 04 10 21	Player Drew Timme Anton Watson Corey Kispert Jalen Suggs Joel Ayayi Julian Strawther Andrew Nembhard Aaron Cook Pavel Zakharov Oumar Ballo Dominick Harris	Total FG-FGA 9-15 3-4 11-15 3-7 3-6 0-1 3-3 2-3 0-1 1-3	FG-FGA 0-1 0-0 9-13 0-1 1-4 0-1 0-0 0-0 0-0 0-0 0-0 0-0	11-13 0-1 1-2 2-2 1-2 0-0 1-1 2-2 0-0 0-0 0-0 0-0	Off 3 1 0 2 0 0 0 0 1 0 0 1 0 0 1	Def 5 1 5 4 0 4 1 0 0 1	Tot 8 2 1 7 4 0 4 2 0 0 0 2	2 2 3 2 0 1 4 1 0	29 6 32 8 8 0 7 6 0 2 0	3 3 6 2 0 8 1 0 0	1 0 1 0 0 2 1 0 1	1 1 0 0 0 0 0 0 0 0 0 0	1 0 4 0 1 1 0 0	28 16 30 29 35 5 30 13 2 6 6

Officials: Terry Oglesby, Kipp Kissinger, Bert Smith Technical fouls: Virginia-None. Gonzaga-None. Attendance: 2795 2020-21 Men's Basketball. Round: 0. Gonzaga vs Virginia. Played at Dickies Are

Score by periods	1st	2nd	Total
Virginia	31	44	75
Gonzaga	44	54	98

Official Basketball Box Score -- Game Totals -- Final Statistics Wake Forest vs Virginia 01/06/21 9:00 pm at Charlottesville, VA

Wake Forest 61 • 3-2,0-2 ACC

			Total	3-Ptr		Reb	oun	ds							
##	Player		FG-FGA	FG-FGA	FT-FTA	Off	Def	Tot	PF	TP	Α	TO	Blk	Stl	Min
01	Isaiah Mucius	f	5-12	1-3	3-3	2	5	7	0	14	0	3	1	0	35
33	Ody Oguama	f	4-7	0-0	0-2	1	3	4	3	8	1	0	0	0	24
20	Jonah Antonio	g	5-8	4-7	0-0	0	4	4	2	14	0	2	0	2	31
23	Isaiah Wilkins	g	1-1	1-1	0-0	0	3	3	1	3	3	1	0	1	15
35	Carter Whitt	g	0-2	0-1	1-2	0	2	2	2	1	2	2	0	0	22
00	Jahcobi Neath		0-0	0-0	0-0	0	0	0	1	0	1	2	0	0	13
02	Jalen Johnson		0-0	0-0	0-0	0	0	0	0	0	0	0	0	0	9
04	Daivien Williamson		4-8	0-1	0-0	0	1	1	2	8	4	1	0	1	32
25	Ismael Massoud		4-7	4-6	1-4	0	3	3	1	13	1	2	0	0	19
	Team					1	1	2							
	Totals		23-45	10-19	5-11	4	22	26	12	61	12	13	1	4	200
3FC	G % 1st Half: 6-10 60.0%	2nc	half: 4	-21 38.1 -9 44.4 -6 33.3	% Gan		3-45 0-19 5-11	52	.1% .6% .5%						Deadball ebounds 2

Virginia 70 • 6-2.2-0 ACC

• • •	giina / 0 0 0 2/2 0 AC	-													
			Total	3-Ptr		Rel	ooun	nds .							
##	Player		FG-FGA	FG-FGA	FT-FTA	Off	Def	Tot	PF	TP	Α	TO	Blk	Stl	Min
10	Sam Hauser	f	7-13	1-6	1-2	1	10	11	0	16	3	0	0	1	35
30	Jay Huff	f	4-7	1-3	2-2	1	2	3	2	11	0	1	1	1	25
00	Kihei Clark	g	5-8	0-1	0-0	0	1	1	2	10	3	3	0	2	40
02	Reece Beekman	g	4-8	1-3	3-4	0	1	1	0	12	3	2	0	5	37
25	Trey Murphy III	g	4-8	3-6	2-2	0	1	1	2	13	2	0	0	1	38
04	Justin McKoy		3-4	0-0	0-0	2	3	5	2	6	0	0	0	0	14
21	Kadin Shedrick		1-2	0-0	0-0	0	0	0	0	2	0	0	0	0	3
53	Tomas Woldetensae		0-2	0-1	0-0	0	2	2	0	0	0	0	0	0	8
	Team					0	2	2							
	Totals		28-52	6-20	8-10	4	22	26	8	70	11	6	1	10	200
3FG	6 % 1st Half: 14-27 51.9% 6 % 1st Half: 5-12 41.7% 7 % 1st Half: 1-2 50.0%	2nd		-25 56.0 -8 12.5 -8 87.5	5% Gan		28-52 6-20 8-10	30	.8% .0% .0%						Deadball ebounds 0

Score by periods	1st	2nd	Total
Wake Forest	39	22	61
Virginia	34	36	70



4CC

12/26/20 3:00 pm at Fort Worth, TX

Officials: Justin Porterfield,A.J. Desai,Ron Groover Technical fouls: Wake Forest-None. Virginia-None. Attendance: 250

2020-21 Men's Basketball. Round: 0. Virginia vs Wake Forest. Played at John Pa



Official Basketball Box Score -- Game Totals -- Final Statistics Virginia vs Boston College 01/09/21 2:00 pm at Boston, MA



Virginia 61 • 7-2,3-0 ACC

			Total	3-Ptr		Ret	our	ids							
##	Player		FG-FGA	FG-FGA	FT-FTA	Off	Def	Tot	PF	TP	Α	TO	Blk	Stl	Min
10	Sam Hauser	f	7-16	2-6	1-2	2	8	10	2	17	1	2	0	2	36
30	Jay Huff	f	7-11	0-1	4-4	2	6	8	4	18	0	2	5	1	29
00	Kihei Clark	g	6-8	0-0	0-0	0	3	3	0	12	3	1	0	0	40
02	Reece Beekman	g	0-4	0-2	4-4	0	3	3	1	4	3	0	0	0	37
25	Trey Murphy III	g	3-9	2-6	0-0	0	4	4	3	8	0	1	1	0	38
04	Justin McKoy		1-5	0-0	0-0	1	3	4	2	2	0	0	0	0	9 3
22	Francisco Caffaro		0-0	0-0	0-0	0	0	0	1	0	0	0	0	0	3
33	Carson McCorkle		0-0	0-0	0-0	0	0	0	0	0	0	0	0	0	2
53	Tomas Woldetensae		0-0	0-0	0-0	0	0	0	2	0	0	0	0	0	6
	Team					1	0	1				1			
	Totals		24-53	4-15	9-10	6	27	33	15	61	7	7	6	3	200
3FC	6 % 1st Half: 3-8 37.5%	2nc		-29 48.3 -7 14.3 -4 75.0	3% Gan		4-53 4-15 9-10	26	.3% .7% .0%						Deadball ebounds 0

Boston College 49 • 2-9,0-5 ACC

			Total	3-Ptr		Reb	ooun	ds							
##	Player		FG-FGA	FG-FGA	FT-FTA	Off	Def	Tot	PF	TP	Α	TO	Blk	Stl	Min
01	CJ Felder	f	3-7	1-4	2-4	1	8	9	2	9	0	0	3	0	32
33	James Karnik	с	2-12	1-4	2-3	4	5	9	3	7	0	1	1	1	32
05	Jay Heath	g	2-10	1-3	1-2	2	4	6	1	6	3	1	0	0	33
15	DeMarr Langford	g	5-7	1-2	3-5	2	2	4	0	14	2	2	0	1	34
22	Rich Kelly	g	4-8	1-2	1-1	1	4	5	1	10	1	6	0	1	32
10	Wynston Tabbs		0-9	0-4	0-0	1	0	1	2	0	2	0	0	0	21
14	Kamari Williams		1-1	1-1	0-0	0	0	0	0	3	1	0	0	0	8
32	Justin Vander Baan		0-1	0-1	0-0	0	0	0	1	0	0	1	2	0	8
	Team					2	1	3							
	Totals		17-55	6-21	9-15	13	24	37	10	49	9	11	6	3	200
3FC	6 % 1st Half: 4-13 30.8%	2nc	d half: 2	-23 30.4 -8 25.0 -10 70.0	% Gan		.7-55 6-21 9-15	28	.9% .6% .0%						Deadball ebounds 4

Officials: Raymie Styons, Tony Henderson, John Gaffney Technical fouls: Virginia-None. Boston College-None.

Attendance: 2020-21 Men's Basketball. Round: 0. Boston College vs Virginia. Played at Silv

Score by periods	1st	2nd	Total
Virginia	29	32	61
Boston College	26	23	49

Official Basketball Box Score -- Game Totals -- Final Statistics Virginia vs Clemson 01/16/21 6:00 pm at Clemson, SC

Virginia 85 • 9-2,5-0 ACC

Vir	Virginia 85 • 9-2,5-0 ACC Total 3-Ptr Rebounds														
			Total	3-Ptr		Reb	ooun	ds							
##	Player		FG-FGA	FG-FGA	FT-FTA	Off	Def	Tot	PF	TP	Α	то	Blk	Stl	Min
10	Sam Hauser	f	5-7	4-5	0-0	0	8	8	0	14	2	2	1	1	29
30	Jay Huff	f	5-12	2-6	0-0	1	6	7	3	12	5	0	0	0	25
00	Kihei Clark	g	5-7	0-2	2-2	0	0	0	0	12	5	0	0	1	27
02	Reece Beekman	g	4-7	0-1	0-0	1	4	5	0	8	6	1	0	2	29
25	Trey Murphy III	g	5-5	3-3	0-0	0	3	3	1	13	1	0	0	0	20
01	Jabri Abdur-Rahim		1-2	0-0	0-0	0	0	0	0	2	1	0	0	0	4
04	Justin McKoy		0-2	0-0	0-0	1	0	1	0	0	0	0	0	0	5
12	Chase Coleman		0-0	0-0	0-0	0	0	0	0	0	0	0	0	0	1
13	Casey Morsell		2-5	1-3	0-0	1	0	1	0	5	0	0	0	0	22
22	Francisco Caffaro		1-1	0-0	0-0	2	0	2	4	2	0	3	0	0	13
24	Austin Katstra		0-0	0-0	0-0	0	0	0	0	0	0	0	0	0	1
33	Carson McCorkle		1-1	1-1	0-0	0	1	1	0	3	1	0	0	0	4
53	Tomas Woldetensae		5-7	4-6	0-0	0	5	5	0	14	1	1	0	2	20
	Team					0	0	0							
	Totals		34-56	15-27	2-2	6	27	33	8	85	22	7	1	6	200
FG % 1st Half: 13-25 52.0% 2nd half: 21-31 67.7% Game: 34-56 60.7% Deatball 3FG % 1st Half: 5-13 38.5% 2nd half: 10-14 71.4% Game: 15-27 55.6% Rebounds FT % 1st Half: 100.0 2nd half: 0.0% Game: 2-2 0 0															

Clemson 50 • 9-2,3-2 ACC

Cle	Clemson 50 • 9-2,3-2 ACC Total 3-Ptr Rebounds														
			Total												
##	Player		FG-FGA	FG-FGA	FT-FTA	Off	Def	Tot	PF	TP	Α	то	Blk	Stl	Min
01	Jonathan Baehre	f	0-1	0-1	0-0	0	0	0	1	0	0	0	0	0	11
25	Aamir Simms	f	1-9	0-4	0-0	2	3	5	1	2	2	0	2	0	25
00	Clyde Trapp	g	2-4	1-2	1-2	0	5	5	1	6	1	0	0	0	27
02	Al-Amir Dawes	g	0-4	0-1	0-0	0	0	0	1	0	1	1	0	0	20
12	Alex Hemenway	g	2-5	2-5	0-0	0	1	1	1	6	0	1	0	1	16
03	Chase Hunter		2-3	0-0	0-0	0	1	1	0	4	0	1	0	0	16
04	Nick Honor		3-7	0-3	0-0	1	0	1	0	6	2	1	0	0	24
05	Hunter Tyson		3-5	1-3	0-0	0	2	2	2	7	1	2	0	0	18
10	Olivier-Maxence Pros		1-2	0-0	2-2	0	1	1	0	4	0	1	0	0	12
11	Parker Fox		0-0	0-0	0-0	0	0	0	0	0	0	0	0	0	1
15	John Newman III		3-5	1-2	0-0	0	1	1	0	7	0	1	0	0	10
20	O'Neil McBride		0-0	0-0	0-0	0	0	0	0	0	0	0	0	0	1
21	Wells Hoag		0-0	0-0	0-0	0	0	0	0	0	0	0	0	0	1
22	Lynn Kidd		0-0	0-0	0-0	0	0	0	0	0	0	0	0	0	4
24	PJ Hall		4-7	0-2	0-0	1	2	3	1	8	0	0	0	1	14
_	Team					1	0	1				1			
	Totals		21-52	5-23	3-4	5	16	21	8	50	7	9	2	2	200
3FC	FG % 1st Half: 7-24 29.2% 2nd half: 14-28 50.0% Game: 21-52 40.4% Deadball 3FG % 1st Half: 2-12 16.7% 2nd half: 3-11 27.3% Game: 5-23 21.7% Rebounds FT % 1st Half: 1-2 50.0% 2nd half: 2-10.00 Game: 3-67 5.5% 0														

Officials: Mark Schnur,Kipp Kissinger,Ted Valentine Technical fouls: Virginia-None. Clemson-None. Attendance: 1876 2020-21 Mers Basketball. Round: 0. Clemson vs Virginia. Played at Littlejohn

Score by periods	1st	2nd	Total
Virginia	33	52	85
Clemson	17	33	50



Official Basketball Box Score -- Game Totals -- Final Statistics Notre Dame vs Virginia 01/13/21 4:30 pm at Charlottesville, VA

Notre Dame 68 • 3-8,0-5 ACC

			Total	3-Ptr											
##	Player		FG-FGA	FG-FGA	FT-FTA	Off I	Def	Tot	PF	TP	А	TO	Blk	Stl	Min
11	Juwan Durham	f	4-6	0-0	2-2	2	2	4	2	10	0	2	0	2	28
14	Nate Laszewski	f	4-8	1-4	3-4	2	6	8	0	12	2	1	0	0	33
03	Prentiss Hubb	g	4-9	0-2	1-1	0	1	1	2	9	3	2	0	0	33
05	Cormac Ryan	g	4-8	1-3	7-7	0	4	4	0	16	0	0	0	1	28
23	Dane Goodwin	g	1-8	0-6	0-0	0	3	3	0	2	1	0	0	1	32
02	Trey Wertz		4-9	3-5	2-2	0	3	3	1	13	4	2	0	0	24
12	Tony Sanders Jr.		0-0	0-0	0-0	0	0	0	0	0	0	0	0	0	1
13	Nikola Djogo		1-3	0-2	4-4	0	1	1	3	6	0	0	2	0	19
25	Matt Zona		0-0	0-0	0-0	0	0	0	0	0	0	0	0	0	1
31	Elijah Morgan		0-0	0-0	0-0	0	0	0	0	0	0	0	0	0	1
	Team					1	2	3							
	Totals		22-51	5-22	19-20	5	22	27	8	68	10	7	2	4	200
FG % 1st Half: 10-30 33.3% 2nd half: 12-21 57.1% Game: 22-51 43.1% Deadba 3FG % 1st Half: 1-13 7.7% 2nd half: 4-9 44.4% Game: 5-22 22.7% Rebound FT % 1st Half: 4-4 100.0 2nd half: 15-16 93.8% Game: 19-20 95.0% 0															
Vir	ginia 80 • 8-2,4-0 AC	2													

rg

•••	giilla 00 + 0 ±/1 0 A00	•													
			Total	3-Ptr		Reb	oun	ds							
##	Player		FG-FGA	FG-FGA	FT-FTA	Off	Def	Tot	PF	TP	Α	TO	Blk	Stl	Min
10	Sam Hauser	f	6-13	1-4	2-2	0	9	9	2	15	1	0	0	0	36
30	Jay Huff	f	7-13	4-8	0-1	0	5	5	4	18	1	1	2	0	24
00	Kihei Clark	g	5-11	1-3	1-1	0	1	1	2	12	6	1	0	0	37
02	Reece Beekman	g	2-5	1-2	2-2	1	3	4	4	7	3	2	0	3	36
25	Trey Murphy III	g	4-6	2-4	0-0	0	0	0	3	10	4	1	1	0	31
13	Casey Morsell		6-7	3-3	0-0	0	4	4	2	15	0	0	0	0	24
22	Francisco Caffaro		1-2	0-0	1-1	1	0	1	0	3	1	0	0	0	12
	Team					2	3	5				3			
	Totals		31-57	12-24	6-7	4	25	29	17	80	16	8	3	3	200
FG % 1st Half: 14-27 51.9% 2nd half: 17-30 56.7% Game: 31-57 54.4% Decadball 3FG % 1st Half: 7-14 50.0% 2nd half: 50.0% Game: 12-75 50.0% Rebounds FT % 1st Half: 2-2 100.0 2nd half: 4-5 80.0% Game: 6-7 85.7% 1															

Officials: Earl Walton, Clarence Armstrong, Jeffrey Anderson

Technical fouls: Notre Dame-None. Virginia-None. Attendance: 250

2020-21 Men's Basketball. Round: 0. Notre Dame vs Virginia. Played at John Pau

Score by periods	1st	2nd	Total
Notre Dame	25	43	68
Virginia	37	43	80

ACC

Official Basketball Box Score -- Game Totals -- Final Statistics Georgia Tech vs Virginia 01/23/21 8:00 pm at Charlottesville, VA

Georgia Tech 62 • 7-4,3-2 ACC

				Total	3-Ptr		Rel	ooun	ds							
##	Player			FG-FGA	FG-FGA	FT-FTA	Off	Def	Tot	PF	TP	Α	TO	Blk	Stl	Min
04	Jordan Usher		f	7-11	2-4	3-4	0	6	6	1	19	1	0	3	1	38
05	Moses Wright		f	6-17	1-2	0-0	1	3	4	2	13	2	1	5	0	37
00	Michael Devoe		g	1-8	1-3	0-0	0	2	2	1	3	1	1	0	0	26
03	Bubba Parham		g	1-2	1-1	0-0	0	5	5	2	3	0	0	0	1	40
10	Jose Alvarado		g	7-12	4-5	2-2	0	1	1	4	20	8	2	0	6	39
01	Kyle Sturdivant			0-1	0-0	0-0	0	1	1	1	0	0	1	0	0	8
12	Khalid Moore			2-2	0-0	0-0	0	2	2	0	4	0	1	0	0	12
	Team						2	2	4							
	Totals			24-53	9-15	5-6	3	22	25	11	62	12	6	8	8	200
3FC	5 % 1st Half: 14-28 5 % 1st Half: 5-8 7 % 1st Half: 3-4	62.5%	2nc		-25 40.0 -7 57.1 -2 100	% Gan		24-53 9-15 5-6	60	.3% .0% .3%						Deadball ebounds 0

Virginia 64 • 10-2,6-0 ACC

			Total 3-Ptr Rebounds												
##	Player		FG-FGA	FG-FGA	FT-FTA	Off	Def	Tot	PF	TP	А	TO	Blk	Stl	Min
10	Sam Hauser	f	9-12	4-5	0-1	0	6	6	1	22	0	2	1	1	35
30	Jay Huff	f	7-11	2-3	2-2	1	4	5	1	18	2	2	5	0	30
00	Kihei Clark	g	1-10	0-3	0-0	1	2	3	1	2	8	3	0	0	33
02	Reece Beekman	g	2-5	0-0	2-2	0	5	5	2	6	3	1	1	1	39
25	Trey Murphy III	g	1-4	1-3	0-0	0	1	1	1	3	0	0	0	0	25
13	Casey Morsell		4-8	1-3	0-0	0	4	4	2	9	1	0	0	0	28
22	Francisco Caffaro		1-1	0-0	2-2	2	1	3	0	4	0	0	0	0	9
53	Tomas Woldetensae		0-1	0-1	0-0	0	0	0	0	0	0	1	0	0	1
	Team					2	3	5							
	Totals		25-52	8-18	6-7	6	26	32	8	64	14	9	7	2	200
3FG % 1st Half: 4-9 44.4% 2nd half: 4-9 44.4% Game: 8-18 44.4% Rebot										Deadball ebounds 0,1					

Officials: Tommy Morrissey,Brian Dorsey,Lee Cassell Technical fouls: Georgia Tech-None. Virginia-None. Attendance: 250

2020-21 Men's Basketball. Round: 0. Georgia Tech vs Virginia. Played at John P

Score by periods	15	t	2nd	Total
Georgia Tech	30	5	26	62
Virginia	32	2	32	64



ACC



Official Basketball Box Score -- Game Totals -- Final Statistics Syracuse vs Virginia 01/25/21 7:00 pm at Charlottesville, VA

Syracuse 58 • 9-5,3-4 ACC

Syracuse 58 • 9-5,3-4 ACC															
			Total	3-Ptr		Ret	ooun	ds							
##	Player		FG-FGA	FG-FGA	FT-FTA	Off	Def	Tot	PF	TP	Α	T0	Blk	Stl	Min
01	Quincy Guerrier	f	6-16	0-2	3-3	2	5	7	1	15	0	1	0	3	37
21	Marek Dolezaj	f	3-6	0-0	2-2	0	6	6	1	8	3	1	0	3	40
00	Alan Griffin	g	4-11	1-5	4-5	1	7	8	2	13	2	0	0	1	36
11	Joseph Girard III	g	3-7	2-6	0-0	0	1	1	0	8	2	2	0	0	26
35	Buddy Boeheim	g	4-13	1-8	0-0	0	1	1	1	9	2	5	0	2	34
03	Kadary Richmond		1-3	0-0	0-0	0	2	2	3	2	1	3	2	0	20
20	Robert Braswell		1-3	1-3	0-0	0	1	1	2	3	0	0	0	0	7
	Team					1	1	2							
	Totals		22-59	5-24	9-10	4	24	28	10	58	10	12	2	9	200
3FC	FG % 1st Half: 12-30 40.0% 2nd half: 10-29 34.5% Game: 22-59 37.3% Deadball 3FG % 1st Half: 2-11 18.2% 2nd half: 3-13 23.1% Game: 5-24 20.8% Rebounds FT % 1st Half: 0-1 0.0% 2nd half: 9-9 100.0 Game: 9-10 90.0% 0														

Virginia 81 • 11-2,7-0 ACC

	j	-	Total	3-Ptr		Rel	bour	ıds							
##	Player		FG-FGA	FG-FGA	FT-FTA	Off	Def	Tot	PF	TP	Α	то	Blk	Stl	Min
10	Sam Hauser	f	7-16	7-13	0-0	1	6	7	3	21	3	1	1	1	38
30	Jay Huff	f	8-11	1-1	4-4	2	10	12	2	21	2	3	2	1	32
00	Kihei Clark	g	2-6	0-1	0-0	1	3	4	0	4	9	2	0	2	36
02	Reece Beekman	g	2-3	1-1	5-6	1	4	5	1	10	5	2	0	2	34
25	Trey Murphy III	g	6-14	4-10	0-0	0	7	7	2	16	2	2	2	1	31
01	Jabri Abdur-Rahim		0-1	0-1	0-0	0	0	0	0	0	0	0	0	0	2
04	Justin McKoy		0-0	0-0	0-0	0	0	0	0	0	0	0	0	0	2
13	Casey Morsell		3-5	1-3	0-0	0	2	2	0	7	0	1	0	0	7
22	Francisco Caffaro		1-2	0-0	0-1	1	1	2	0	2	0	0	0	0	8
33	Carson McCorkle		0-0	0-0	0-0	0	0	0	0	0	0	0	0	0	1
53	Tomas Woldetensae		0-1	0-1	0-0	0	1	1	0	0	2	2	0	0	9
	Team					1	0	1							
	Totals		29-59	14-31	9-11	7	34	41	8	81	23	13	5	7	200
3FC	FG % 1st Half: 14-31 45.2% 2nd half: 15-28 53.6% Game: 29-59 49.2% Deadball 3FG % 1st Half: 7-17 41.2% 2nd half: 7-14 50.0% Game: 14-31 45.2% Rebounds FT % 1st Half: 0-1 0.0% 2nd half: 9-10 90.0% Game: 9-11 81.8% 1														
Offic	cials: Kipp Kissinger, Keith Kimbl	e,C	oug Sho	ws											

Technical fouls: Syracuse-None. Virginia-None.

Attendance: 250

2020-21 Men's Basketball. Round: 0. Syracuse vs Virginia. Played at John Paul

Score by periods	1st	2nd	Total
Syracuse	26	32	58
Virginia	35	46	81

Official Basketball Box Score -- Game Totals -- Final Statistics Virginia vs NC State 02/03/21 9:00 pm at Raleigh, NC

Virginia 64 • 12-3,8-1 ACC

			Total	3-Ptr		Reb	ooun	ds .							
##	≠ Player		FG-FGA	FG-FGA	FT-FTA	Off	Def	Tot	PF	TP	Α	TO	Blk	Stl	Min
10	Sam Hauser	f	5-11	2-6	6-6	2	3	5	2	18	1	1	0	0	38
30) Jay Huff	f	5-12	1-6	1-1	0	6	6	3	12	3	1	1	2	33
00	Kihei Clark	g	2-3	1-2	3-4	0	2	2	3	8	6	3	0	2	36
02	Reece Beekman	g	2-3	0-0	4-5	0	5	5	0	8	1	3	2	0	37
25	5 Trey Murphy III	g	5-8	2-3	6-6	1	4	5	3	18	0	1	0	0	34
04	Justin McKoy		0-0	0-0	0-0	0	1	1	0	0	0	0	0	0	2
13	Casey Morsell		0-3	0-0	0-0	0	0	0	1	0	1	2	0	1	12
22	Francisco Caffaro		0-0	0-0	0-0	0	0	0	0	0	0	0	0	0	5
53	Tomas Woldetensae		0-1	0-0	0-0	0	0	0	1	0	0	0	0	0	3
	Team					0	0	0							
_	Totals		19-41	6-17	20-22	3	21	24	13	64	12	11	3	5	200
31	G % 1st Half: 4-8 50.0%	2nc	half: 2	-22 40.9 -9 22.2 -18 88.9	9% Gan	ne: 1 ne: 1 ne: 2	6-17	35	.3% .3% .9%						Deadball ebounds 1

NC State 57 • 7-7.3-6 ACC

			-													
				Total	3-Ptr		Rel	boun	ds							
##	Player			FG-FGA	FG-FGA	FT-FTA	Off	Def	Tot	PF	TP	Α	TO	Blk	Stl	Min
04	Jericole Hellems		f	9-15	3-6	2-2	1	4	5	5	23	0	1	0	1	37
15	Manny Bates		f	4-8	0-0	1-2	4	0	4	3	9	1	1	0	0	25
01	Dereon Seabron		g	1-6	0-1	0-0	2	1	3	0	2	0	1	0	1	17
05	Thomas Allen		g	1-6	1-3	0-0	0	3	3	1	3	3	1	0	1	25
10	Braxton Beverly		g	2-5	0-3	1-3	0	4	4	3	5	2	1	0	1	36
00	DJ Funderburk			3-8	0-0	3-5	2	3	5	3	9	0	2	0	1	17
02	Shakeel Moore			1-2	0-1	0-0	0	2	2	1	2	0	2	0	1	19
03	Cam Hayes			2-3	0-0	0-0	0	2	2	0	4	3	2	0	0	24
	Team						2	1	3				1			
	Totals			23-53	4-14	7-12	11	20	31	16	57	9	12	0	6	200
3FG	5 % 1st Half: 10-28 5 % 1st Half: 2-6 7 % 1st Half: 2-3	35.7% 33.3% 66.7%	2nc		-25 52.0 -8 25.0 -9 55.6)% Gan		23-53 4-14 7-12	28	.4% .6% .3%						Deadball ebounds 3

Officials: Jeffery Clark, Bert Smith, Ted Valentine Technical fouls: Virginia-None. NC State-None. Attendance: 25

2020-21 Men's Basketball. Round: 0. NC State vs Virginia. Played at PNC Arena.

Score by periods	1st	2nd	Total
Virginia	28	36	64
NC State	24	33	57



1CC

4CC

Official Basketball Box Score -- Game Totals -- Final Statistics Virginia vs Virginia Tech 01/30/21 6:00 pm at Blacksburg, VA

Virginia 51 • 11-3,7-1 ACC

			Total	3-Ptr		Ret	oun	ıds							
##	Player		FG-FGA	FG-FGA	FT-FTA	Off	Def	Tot	PF	TP	Α	TO	Blk	Stl	Min
10	Sam Hauser	f	4-10	2-7	0-0	2	3	5	3	10	1	0	0	1	34
30	Jay Huff	f	5-7	3-3	0-0	1	3	4	4	13	1	2	1	1	23
00	Kihei Clark	g	4-13	3-6	0-0	1	1	2	0	11	0	2	0	1	34
02	Reece Beekman	g	0-5	0-3	1-2	0	1	1	1	1	3	1	0	0	33
25	Trey Murphy III	g	3-7	2-5	2-2	1	5	6	3	10	1	1	0	1	34
04	Justin McKoy		1-1	0-0	0-0	0	2	2	1	2	0	0	0	0	4
13	Casey Morsell		2-7	0-4	0-0	0	1	1	1	4	2	0	0	1	25
22	Francisco Caffaro		0-0	0-0	0-0	0	2	2	3	0	0	2	0	0	5
53	Tomas Woldetensae		0-2	0-0	0-0	0	0	0	0	0	1	0	0	1	8
	Team					0	1	1				1			
	Totals		19-52	10-28	3-4	5	19	24	16	51	9	9	1	6	200
3FC	6 % 1st Half: 7-15 46.7%	2nc	I half: 3-	-27 29.6 -13 23.1 -4 75.0	% Gan	ne: 1 ne: 1 ne:		3 35	.5% .7% .0%						Deadball ebounds 1

Virginia Tech 65 • 13-3,7-2 ACC

			Total	3-Ptr		Reb	oun	ds							
##	Player		FG-FGA	FG-FGA	FT-FTA	Off	Def	Tot	PF	TP	Α	TO	Blk	Stl	Min
22	Keve Aluma	f	10-15	2-3	7-8	2	8	10	0	29	4	0	1	0	36
25	Justyn Mutts	f	2-7	0-2	0-0	1	7	8	2	4	2	2	0	0	34
03	Wabissa Bede	g	2-3	1-1	2-2	0	4	4	4	7	5	3	1	1	35
04	Nahiem Alleyne	g	1-4	1-1	0-0	0	4	4	1	3	1	3	0	0	29
15	Jalen Cone	g	2-6	2-6	0-0	0	2	2	1	6	0	2	0	0	26
00	Hunter Cattoor		5-7	3-5	2-2	0	1	1	0	15	1	0	2	1	31
05	David N'Guessan		0-1	0-0	1-2	1	0	1	0	1	0	1	0	0	7
21	John Ojiako		0-1	0-0	0-0	0	0	0	0	0	0	0	0	0	2
	Team					0	0	0				1			
	Totals		22-44	9-18	12-14	4	26	30	8	65	13	12	4	2	200
3F0	G % 1st Half: 2-8 25.0%	2nd		-23 60.9 -10 70.0 -10 90.0)% Gan	ne: 2 ne: 9 ne: 1	9-18	50	.0% .0% .7%						Deadball ebounds 1,2

Officials: Jerry Heater, Clarence Armstrong, Jamie Luckie

Technical fouls: Virginia-None. Virginia Tech-None.

Attendance: 250 2020-21 Men's Basketball. Round: 0. Virginia vs Virginia Tech. Played at Casse

Score by periods	1st	2nd	Total
Virginia	29	22	51
Virginia Tech	21	44	65

Official Basketball Box Score -- Game Totals -- Final Statistics Pittsburgh vs Virginia 02/06/21 4:00 pm at Charlottesville, VA

Pittsburgh 66 • 9-6,5-5 ACC

			Total	3-Ptr		Reb	oun	nds							
##	Player		FG-FGA	FG-FGA	FT-FTA	Off	Def	Tot	PF	TP	Α	TO	Blk	Stl	Min
11	Justin Champagnie	f	8-18	0-1	2-2	4	6	10	1	18	1	2	0	1	36
12	Abdoul Karim Couliba	f	4-9	0-0	1-2	4	2	6	2	9	2	0	0	0	32
00	Ithiel Horton	g	5-13	3-8	2-2	1	3	4	2	15	1	0	0	0	34
01	Xavier Johnson	g	3-12	0-3	4-6	1	3	4	1	10	7	1	1	1	36
05	Au'Diese Toney	g	4-6	0-1	0-1	1	2	3	4	8	0	2	0	2	38
02	Femi Odukale		2-2	1-1	1-2	0	2	2	1	6	0	1	0	0	21
21	Terrell Brown		0-0	0-0	0-0	0	0	0	0	0	0	1	0	0	3
	Team					3	1	4				2			
	Totals		26-60	4-14	10-15	14	19	33	11	66	11	9	1	4	200
3FC	6 % 1st Half: 12-26 46.2% 6 % 1st Half: 2-9 22.2% 7 % 1st Half: 1-2 50.0%	2nc		-34 41.2 -5 40.0 -13 69.2	% Gan	ne: 2 ne: 4 ne: 1	4-14	28	.3% .6% .7%						Deadball ebounds 2

Virginia 73 • 13-3,9-1 ACC

			Total	3-Ptr		Rel	ooun	ds							
##	Player		FG-FGA	FG-FGA	FT-FTA	Off	Def	Tot	PF	TP	Α	то	Blk	Stl	Min
10	Sam Hauser	f	8-9	3-4	4-4	0	6	6	2	23	1	1	0	0	38
30	Jay Huff	f	5-6	3-4	0-2	1	7	8	5	13	0	2	2	1	25
00	Kihei Clark	g	4-12	1-6	2-2	0	1	1	3	11	8	4	0	0	37
02	Reece Beekman	g	1-4	1-2	1-2	0	0	0	3	4	2	0	0	2	27
25	Trey Murphy III	g	3-8	0-2	2-2	2	2	4	0	8	0	1	0	2	36
13	Casey Morsell		0-2	0-1	0-0	0	0	0	0	0	0	1	0	0	10
22	Francisco Caffaro		0-0	0-0	0-0	0	1	1	2	0	0	1	0	0	7
53	Tomas Woldetensae		4-6	4-5	2-2	0	2	2	0	14	2	0	0	0	20
	Team					1	4	5				2			
	Totals		25-47	12-24	11-14	4	23	27	15	73	13	12	2	5	200
3FC	6 % 1st Half: 12-27 44.4% 6 % 1st Half: 6-15 40.0% Γ % 1st Half: 0-1 0.0%	2nc	l half: 13 I half: 6 I half: 11	-9 66.7	% Gan	ne: 2 ne: 1 ne: 1	2-24	1 50	.0%						Deadball lebounds 2

Officials: Brent Hampton, Brian O'Connell, Ron Groover

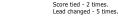
Technical fouls: Pittsburgh-None. Virginia-None. Attendance:

2020-21 Men's Basketball. Round: 0. Pittsburgh vs Virginia. Played at John Pau

ore by periods	1st	2nd	Total		In	Off	2nd	Fast
ittsburgh	27	39	66	Points	Paint	T/0	Chance	Break
Virginia	30	43	73	UP VA	42 18	1/	10 6	16 4

Last FG - UP Largest lead - UP by 7 1st-16:35, VA by 17 2nd-07:22. UP led for 14:27. VA led for 23:57. Game was tied for 01:36.

4CC







Official Basketball Box Score -- Game Totals -- Final Statistics Virginia vs Georgia Tech 02/10/21 7:00 pm at Atlanta, GA

Vir	ginia 57 • 14-3,10	D-1 ACC	2											
	2		Total	3-Ptr		Reboun	1		TO		то		ارم	
#	Player		4-7		FT-FTA			PF	TP	A 5	T0 1		Stl	Min
0	Sam Hauser Jay Huff	f	3-5	0-1 0-2	0-0	0 10	10 9	1 3	8 6	5	1	0 4	1	40 38
30 00	Kihei Clark	f	5-13	4-8	0-0	1 2	3	1	14	6	2	4	0	38
)0)2	Reece Beekman	g	3-7	1-3	0-0	0 5	5	1	7	2	4	2	0	24
	Trey Murphy III	g g	7-11	2-4	2-2	1 4	5	3	18	1	3	1	0	38
	Casey Morsell	9	0-1	0-1	0-0	0 0	0	0	0	0	1	0	0	2
21	Kadin Shedrick		0-0	0-0	0-0	0 0	0	0	0	0	0	0	0	2
	Tomas Woldetensa	e	2-5	0-1	0-0	0 1	1	Ő	4	1	0	0	0	18
	Team	-				2 0	2	-		-	5	-	-	
	Totals		24-49	7-20	2-2	5 30	35	9	57	16	17	7	2	200
50	0/ 1-+ 11-16: 0.24 22	20/ 2-			,)// C		. 40	00/						
BFG	% 1st Half: 2-10 20			-25 64.0 -10 50.0 -0 0.0)% Gar		35.	.0% .0%)0.0						eadbal ebound 2
Geo	orgia Tech 49 • 9-	7,5-5/	ACC											
	Diaman		Total	3-Ptr		Reboun	1	DE	TD		то	ы.	<u></u>	M:
#	Player				FT-FTA			PF	TP	A	TO		Stl	Min
)4	Jordan Usher	f	4-9	0-3	4-5	0 3	3	1	12	4	0	1	0	35
)5	Moses Wright	f	4-11	0-2	0-0	2 4	6	2	8	1	2	0	1	31
00	Michael Devoe	g	1-10	0-5	0-0	03	3	0 2	2 5	3	2	1	0	34
	Bubba Parham	g	1-4	1-3	2-2		3			0	0	0	3	35
	Jose Alvarado	g	7-12	2-5	2-2	0 3	3	1	18	2	4	0	1	40
1	Kyle Sturdivant		0-0	0-0	1-2	0 0	0	1	1	1	0	0	0	11
2	Khalid Moore		1-4	1-3	0-0	0 0	0	2	3	0	0	0	1	14
	Team Totals		19 50	1 21	0.11		3	0	10	11	0	n	¢	200
	Totals		18-50	4-21	9-11	3 18	21	9	49	11	8	2	6	200
				22 40.9		ne: 18-50								eadbal
				-11 9.1 -6 66.7				.0%					R	ebound 1
	% 1st Half: 5-5 10	00.0 2nd	a null. 4	-6 66.7	vu Gdf	ne: 9-11	01.	.8%						-
				57		Point VA	ts	Paint 22	T/0 4		hanc 4			Bench 4
Geor	rgia Tech	26	23 4	19		Point VA GT	ts	22 26	4		4 3	e Dre	2	4 4
ast f	-G - VA 2nd-00:49, GT 2nd	d-01:07.		19		VA	ts	22 26 S	4 17 core ti	7 ed - 2	4 3 2 time	2 25.	2	4
ast I arge		d-01:07. L5, GT by	6 1st-09:16	19		VA	ts	22 26 S	4 17	7 ed - 2	4 3 2 time	2 25.	2	4
ast I arge	-G - VA 2nd-00:49, GT 2nd st lead - VA by 8 2nd-03:1	d-01:07. L5, GT by 51. Game	6 1st-09:16 was tied f Basketball	19 5. or 02:37. Box Scor		VA GT Totals Fi		22 26 Si Le	4 17 core ti ead ch	7 ed - 2	4 3 2 time	es. times	2 1	4
ast f arge	-G - VA 2nd-00:49, GT 2nd st lead - VA by 8 2nd-03:1	d-01:07. L5, GT by 51. Game Official	6 1st-09:16 was tied f Basketball Vi	b. or 02:37. Box Scor	vs Flori	VA GT Totals Fi	nal St	22 26 Si Le	4 17 core ti ead ch	7 ed - 2	4 3 2 time	es. times	2 1	4 4
ast f arge A le	-G - VA 2nd-00:49, GT 2nd st lead - VA by 8 2nd-03:1	d-01:07. 15, GT by 1 51. Game Official 02	6 1st-09:16 was tied f Basketball Vi /15/21	b. or 02:37. Box Scor	vs Flori	VA GT Totals Fi da St. allahass	nal Si :ee,	22 26 Si Le	4 17 core ti ead ch	7 ed - 2	4 3 2 time	es. times	2 1	4 4
ast f arge A le	FG - VA 2nd-00:49, GT 2nd st lead - VA by 8 2nd-03: d for 13:32. GT led for 23:	d-01:07. 15, GT by 1 51. Game Official 02	6 1st-09:16 was tied f Basketball Vi /15/21	19 5. or 02:37. Box Scor rginia 7:00 p 3-Ptr	vs Flori om at Ta	VA GT Totals Fi da St. allahass	nal Si see,	22 26 Si Le	4 17 core ti ead ch	7 ed - 2 angeo	4 3 2 time d - 4	es. times	2 4 7	4 4
ast f arge A le	FG - VA 2nd-00:49, GT 2nd st lead - VA by 8 2nd-03: d for 13:32. GT led for 23:	d-01:07. 15, GT by 1 51. Game Official 02	6 1st-09:16 was tied f Basketball Vi /15/21 Total FG-FGA 3-7	19 5. or 02:37. Box Scor rginia v 7:00 p 3-Ptr FG-FGA 2-5	vs Flori om at Ta	VA GT Totals Fi da St. allahass Reboun Off Def 0 5	nal Si iee, ds Tot 5	22 26 La tatistic FL <u>PF</u> 3	4 17 core ti ead ch cs TP 11	7 ed - 2	4 3 2 time d - 4 <u>TO</u> 2	es. times	2 1	4 4 Min 30
ast f arge A le	FG - VA 2nd-00:49, GT 2nd st lead - VA by 8 2nd-03: d for 13:32. GT led for 23:	d-01:07. 15, GT by 1 51. Game Official 02 L-2 ACC	6 1st-09:16 was tied f Basketball Vi /15/21 Total FG-FGA 3-7 2-6	Box Scor rginia 7:00 p 3-Ptr <u>FG-FGA</u> 2-5 0-3	FT-FTA 3-3 0-0	VA GT Totals Fi da St. allahass Reboun Off Def 0 5 0 2	nal Si see, ds <u>Tot</u> 5 2	22 26 Le tatistic FL PF 3 3	4 17 core ti ead ch cs TP 11 4	7 ed - 2 anged <u>A</u> 0 1	4 3 2 time d - 4 TO 2 3	Blk 0 2	2 4	4 4 Min 30 31
A le	FG - VA 2nd-00:49, GT 2nd st lead - VA by 8 2nd-03:1 d for 13:32. GT led for 23: ginia 60 • 15-4,11 Player Sam Hauser	d-01:07. L5, GT by 1 51. Game Official 02 L-2 ACC	6 1st-09:16 was tied f Basketball Vi /15/21 Total FG-FGA 3-7	19 5. or 02:37. Box Scor rginia v 7:00 p 3-Ptr FG-FGA 2-5	FT-FTA 3-3	VA GT Totals Fi da St. allahass Reboun Off Def 0 5 0 2 0 3 0 2	nal Si see, ds Tot 5 2 3 2 2	22 26 La tatistic FL <u>PF</u> 3	4 17 core ti ead ch cs TP 11	7 ed - 2 anged <u>A</u> 0	4 3 2 time d - 4 <u>TO</u> 2	es. times	2 4	4 4 Min 30
A le	G - VA 2nd-00:49, GT 2nd st lead - VA by 8 2nd-03: d for 13:32. GT led for 23: ginia 60 • 15-4,11 Player Sam Hauser Jay Huff Kihei Clark Reece Beekman Trey Murphy III	d-01:07. L5, GT by (51. Game Official 02 L-2 ACC	6 1st-09:16 was tied f Basketball Vi /15/21 Total FG-FGA 3-7 2-6 5-7 0-4 5-10	b b c r r r r r r r r	FT-FTA 3-3 0-0 2-5 0-0 0-0	VA GT Totals Fi da St. allahass Off Def 0 5 0 2 0 3 0 2 1 4	nal Si see, ds Tot 5 2 3 2 5	22 26 Statistic FL PF 3 0 1	4 12 core ti ead ch 25 7 7 7 7 7 7 7 7 7 7 7 7 7 7 7 7 7 7	7 ed - 2 angeo A 0 1 4 3 3	4 3 2 time d - 4 TO 2 3 3 0 1	Blk 0 2 0 1 0	2 4	4 4 4 30 31 30 31 37 30 32
A le	FG - VA 2nd-00:49, GT 2nd st lead - VA by 8 2nd-03:1 d for 13:32. GT led for 23:	d-01:07. 15, GT by 151. Game Official 02 L-2 ACC	5 1st-09:16 was tied f Basketball Vi /15/21 Total FG-FGA 3-7 2-6 5-7 0-4	19 5. or 02:37. Box Scor rginia v 7:00 p 3-Ptr FG-FGA 2-5 0-3 0-0 0-1 3-7 0-1	FT-FTA 3-3 0-0 2-5 0-0 0-0 0-0 0-0	VA GT Totals Fi da St. allahass Reboun Off Def 0 5 0 2 0 3 0 2 1 4 0 0	nal Si see, ds Tot 5 2 3 2 2	22 26 Saturatistic FL PF 3 3 0 1 1 0	4 12 core ti ead ch 25 TP 11 4 12 0	7 ed - 2 angeo A 0 1 4 3 3 0	4 3 2 time d - 4 TO 2 3 3 0 1 1	Blk 0 2 0 1	2 4	4 4 4
ast f arge A le /irg 	G - VA 2nd-00:49, GT 2nd st lead - VA by 8 2nd-03:1 d for 13:32. GT led for 23:	d-01:07. 15, GT by 151. Game Official 02 L-2 ACC	6 1st-09:16 was tied f Basketball Vi /15/21 Total FG-FGA 3-7 2-6 5-7 0-4 5-7 0-1 2-1 2-1 3-7	3-Ptr FG-FGA 0-0 0-1 0-1	FT-FTA 3-3 0-0 2-5 0-0 0-0 0-0 0-0 1-2	VA GT Totals Fi da St. allahass Reboun Off Def 0 5 0 2 0 3 0 2 0 3 1 4 0 0 2 0 1 1 1	nal Si ee, Tot 5 2 3 2 5 0 2 2 2	22 26 Site statistic FL PF 3 3 0 1 1 1 0 0 3	4 17 core ti ead ch 25 TP 11 4 12 0 13 3 0 5 3	7 ed - 2 anged A 0 1 4 3 3 0 0 2	4 3 2 time d - 4 TO 2 3 3 0 1 1 0 0 1	Blk 0 2 0 1 0 0 0 0 0 0	2 4	4 4 4 4 1 1 1 1 1 1 1 1 1 2 2 1 2 1 2
ast f arge A le /irg	G - VA 2nd-00:49, GT 2nd st lead - VA by 8 2nd-03: d for 13:32. GT led for 23:	d-01:07. 15, GT by 151. Game Official 02 L-2 ACC	6 1st-09:16 was tied f Basketball Vi /15/21 FG-FGA FG-FGA 3-7 2-6 5-7 0-4 5-7 0-4 5-7 0-4 1-3 0-0	Box Scor rginia v 7:00 p FG-FGA 2-5 0-3 0-0 0-1 3-7 0-1 3-7 1-1 0-1 0-0	FT-FTA 3-3 0-0 2-5 0-0 0-0 0-0 0-0 0-0 0-0 1-2 0-0	VA GT Totals Fi da St. allahass Off Def 0 5 0 2 0 3 0 2 2 1 4 0 2 0 1 1 0 1 1 1	nal Si iee, ds Tot 5 2 3 2 5 0 2 2 1	22 26 Si tatistic FL PF 3 3 0 1 1 0 0 3 2	4 12 core ti ead ch 25 7 7 11 4 12 0 13 0 5 3 0 0 5 3 0 0	A A A A A A A A A A A A A A A A A A A	4 3 2 time d - 4 TO 2 3 3 0 1 1 1 0 1 0	Blk 0 2 0 1 0 0 0 0 0 0	2 4	4 4 4 4 30 31 37 30 32 22 6 6 12 5
# 0 0 0 2 5 1 4 3 1 3	G - VA 2nd-00:49, GT 2nd st lead - VA by 8 2nd-03:1 d for 13:32. GT led for 23:	d-01:07. 15, GT by 151. Game Official 02 L-2 ACC	6 1st-09:16 was tied f Basketball Vi /15/21 Total FG-FGA 3-7 2-6 5-7 0-4 5-7 0-1 2-1 2-1 3-7	3-Ptr FG-FGA 0-0 0-1 0-1	FT-FTA 3-3 0-0 2-5 0-0 0-0 0-0 0-0 1-2	VA GT Totals Fi da St. allahass Reboun Off Def 0 5 0 2 0 3 0 2 0 3 1 4 0 0 2 0 1 1 1	nal Si ee, Tot 5 2 3 2 5 0 2 2 2	22 26 Site statistic FL PF 3 3 0 1 1 1 0 0 3	4 17 core ti ead ch 25 TP 11 4 12 0 13 3 0 5 3	7 ed - 2 anged A 0 1 4 3 3 0 0 2	4 3 2 time d - 4 TO 2 3 3 0 1 1 0 0 1	Blk 0 2 0 1 0 0 0 0 0 0	2 4	4 4 4 4 1 1 1 1 1 1 1 1 1 2 2 1 2 1 2
ast f arge A le //irg	G - VA 2nd-00:49, GT 2nd st lead - VA by 8 2nd-03:1 d for 13:32. GT led for 23:	d-01:07. 15, GT by 151. Game Official 02 L-2 ACC	6 1st-09:16 was tied f Basketball Vi /15/21 Total FG-FGA 3-7 2-6 5-7 0-4 5-10 0-1 2-4 1-3 0-0	Box Scor rginia v 7:00 p 3-Ptr FG-FGA 2-5 0-3 0-0 0-1 3-7 0-1 0-1 0-0	FT-FTA 3-3 0-0 2-5 0-0 0-0 0-0 0-0 1-2 0-0 0-0	VA GT Totals Fi da St. allahass Off Def 0 55 0 2 0 3 0 2 1 4 0 0 2 0 3 0 2 1 4 0 0 2 0 1 1 0 1 0 0 0 0 1 0 1 0 0 0 0 0 0 0 0	nal Si ee, ds Tot 5 2 3 2 5 0 2 2 2 1 0 0 0 1	22 26 satistic FL PF 3 3 0 1 1 0 0 3 2 0	4 12 core ti core ti coret	A A A A A A A A A A A A C A A C A A C A A C A	4 3 2 time d - 4 TO 2 3 3 0 1 1 1 0 0 0	Blk 0 2 0 1 0 0 0 0 1	2 4	4 4 4
ast f arge A le //irg	G - VA 2nd-00:49, GT 2nd st lead - VA by 8 2nd-03: d for 13:32. GT led for 23:	d-01:07. 15, GT by 151. Game Official 02 L-2 ACC	6 1st-09:16 was tied f Basketball Vi /15/21 Total FG-FGA 3-7 2-6 5-7 0-4 5-10 0-1 2-4 1-3 0-0 0-0 0-0 0-0 4-5	Ig is, or 02:37. Box Scorr rginia v 7:00 p 3-Ptr FG-FGA 2-5 0-3 0-1 3-7 0-1 1-1 0-0 0-0 0-1 3-7 0-0 0-1 3-4	VS Flori m at Ta 3-3 0-0 2-5 0-0 0-0 0-0 0-0 1-2 0-0 0-0 0-0 1-2	VA GT Totals Fi da St. allahass 0 5 0 2 0 3 0 2 0 3 0 2 0 3 0 2 0 1 1 0 1 0 0 0 0 0 1 0 0 2 0	nal Si see, Tot 5 2 3 2 5 0 2 2 1 0 0 0 1 2 2	22 26 satistic FL PF 3 3 0 1 1 0 0 0 3 2 0 0 2	4 12 core ti ead ch 25 TP 11 4 12 0 13 0 5 3 0 0 0 0 0 12	A anged A 0 1 4 3 3 0 0 0 0 0 0 1	4 3 2 time d - 4 TO 2 3 3 0 1 1 1 0 0 0 0 2	Blk 0 0 0 0 0 0 0 0 0 0 0 0 0 0 0 0 0 0 0	24 5 5 1 1 0 0 0 0 0 0 0 0 0 0 0 0 0 0 0 0	4 4 4 30 30 31 37 30 32 2 6 12 5 1 1 13
A le	G - VA 2nd-00:49, GT 2nd st lead - VA by 8 2nd-03: d for 13:32. GT led for 23:	1-01:07. 15, GT by 551. Game Official 02 L-2 ACC f f g g g g g g g g g g g g g	5 1st-09:16 was tied f Basketball Yi /15/21 Total FG-FGA 5-7 0-4 5-7 0-4 5-7 0-4 5-7 0-4 5-7 0-4 5-7 0-4 5-7 2-4 1-3 0-0 0-0 0-0 4-5 22-47 1 half: 12 1 half: 12	Ig b. or 02:37. Box Scor rginia y 7:00 p 3-Ptr FG-FGA 2-5 0-3 0-1 1-1 0-1 0-1 0-1 0-1 0-1 0-1 0-1 0-1 0-1 0-1 0-1 0-1 0-1 0-2 3-7 0-1 0-1 0-1 0-2 0-1 1-1 0-1 0-1 0-1 0-2 0-1 1-1 0-1 0-2 0-3-4 9-23 0-12 12	VS Flori m at Ta 3-3 0-0 2-5 0-0 0-0 0-0 0-0 1-2 0-0 0-0 1-2 7-12 7-12 0% Gar 3% Gar	VA GT Totals Fi da St. allahass Off Def 0 5 0 2 0 3 0 2 1 4 2 0 0 1 1 1 0 0 0 0 2 0 1 1 1 0 0 0 0 2 0 1 1 1 0 0 0 2 0 1 1 1 0 0 0 2 0 1 1 1 0 0 1 0 1 0 1 1 0 1 0 1 1 0 1 0	nal St iee, ds Tot 5 2 2 5 0 0 2 2 2 1 0 0 0 1 2 2 5 0 0 1 2 2 3 3 2 2 3 2 2 3 3 2 2 3 3 2 2 3 3 2 2 5 0 0 1 9 0 1 9 0 1 9 0 1 9 0 1 9 0 1 9 0 1 9 0 1 9 0 1 9 0 1 9 0 1 9 1 9	22 26 Statistic FL PF 3 3 0 1 1 0 0 3 2 0 0 0 2 15 8% 1%	4 17 core ti eaad ch 75 11 4 12 0 13 0 5 3 0 0 0 0 0 0 0	A anged A 0 1 4 3 3 0 0 0 0 0 0 1	4 3 2 time d - 4 TO 2 3 3 0 1 1 1 0 0 1 0 0 0 0 0	Blk 0 2 0 1 0 0 0 0 0 0 0 0 0 0	2 4	4 4 4 4 30 30 31 30 32 2 6 12 5 1 1 30 32 2 6 12 5 1 1 30 32 2 0 0 0 2 0 0 0 2 0 2 0 0 2 2 2 0 0 2 1 1 1 2 2 2 2
A le A le FG FG FG FG FT	G - VA 2nd-00:49, GT 2nd st lead - VA by 8 2nd-03:1 d for 13:32. GT led for 23:	1-01:07. 15, GT by 1 51. Game Official 02 1-2 ACC f f g g g g g .5% 2nn .5% 2nn .0% 2nn	5 1st-09:16 was tied f Basketball Yi /15/21 Total FG-FGA 5-7 0-4 5-7 0-4 5-7 0-4 5-7 0-4 5-7 0-4 5-7 0-4 5-7 0-4 5-7 0-4 5-7 0-4 5-7 2-4 1-3 0-0 0-0 4-5 22-47 1 half: 12 1 half: 12 1 half: 17 1 half	Ig b. or 02:37. Box Scor rginia y 7:00 p 3-Ptr FG-FGA 2-5 0-3 0-1 1-1 0-1 0-1 0-1 0-1 0-1 0-1 0-1 0-1 0-1 0-1 0-1 0-1 0-1 0-2 3-7 0-1 0-1 0-1 0-2 0-1 1-1 0-1 0-1 0-1 0-2 0-1 1-1 0-1 0-2 0-3-4 9-23 0-12 12	VS Flori m at Ta 3-3 0-0 2-5 0-0 0-0 0-0 0-0 1-2 0-0 0-0 1-2 7-12 7-12 0% Gar 3% Gar	VA GT Totals Fi da St. allahass Reboun Off Def 0 5 5 0 2 0 3 0 2 1 4 0 0 2 0 1 1 0 1 0 0 1 0 0 1 0 0 1 0 0 2 1 4 21 0 1 0 0 2 1 1 4 0 0 2 1 1 4 0 0 2 1 1 4 0 0 2 1 1 4 0 0 2 1 1 1 4 0 2 0 1 1 0 1 1 1 1 1 1 1 1 1 1 1 1 1 1 1 1	nal St iee, ds Tot 5 2 2 5 0 0 2 2 2 1 0 0 0 1 2 2 5 0 0 1 2 2 3 3 2 2 3 2 2 3 3 2 2 3 3 2 2 3 3 2 2 5 0 0 1 9 0 1 9 0 1 9 0 1 9 0 1 9 0 1 9 0 1 9 0 1 9 0 1 9 0 1 9 0 1 9 1 9	22 26 Saturatistic FL PF 3 3 0 1 1 0 0 0 2 0 0 2 15 8%	4 12 core ti ead ch 25 TP 11 4 12 0 13 0 5 3 0 0 0 0 0 12	A anged A 0 1 4 3 3 0 0 0 0 0 0 1	4 3 2 time d - 4 TO 2 3 3 0 1 1 1 0 0 0 0 2	Blk 0 0 0 0 0 0 0 0 0 0 0 0 0 0 0 0 0 0 0	2 4	4 4 4 4 30 30 31 37 30 32 22 5 1 1 13 200 0eadbal
A le	G - VA 2nd-00:49, GT 2nd st lead - VA by 8 2nd-03: d for 13:32. GT led for 23:	1-01:07. 15, GT by 1 51. Game Official 02 1-2 ACC f f g g g g g .5% 2nn .5% 2nn .0% 2nn	5 1st-09:16 was tied f Basketball Yi /15/21 C Total FG-FGA 5-7 0-4 5-7 0-4 5-7 0-4 5-7 0-4 5-7 0-1 2-4 1-3 0-0 0-1 2-4 1-3 0-0 0-1 2-4 2 4 1-3 1-3 0-0 0-1 2-4 2 4 1-3 1-3 0-0 0-1 2-4 2 4 1-3 1-3 0-0 0-1 2-4 2 5-7 0-4 1-3 1-3 0-1 2-4 1-3 1-3 1-3 1-3 1-3 1-3 1-3 1-3 1-3 1-3	Ig 5. or 02:37. Box Scor rginia 7:00 p 3-Ptr FG-FGA 2-5 0-3 0-1 3-7 0-1 0-1 0-1 0-1 0-1 0-1 0-1 0-1 0-1 0-1 0-1 0-23 -24 9-23 -24 58.3	VS Flori m at Ta 3-3 0-0 2-5 0-0 0-0 0-0 0-0 1-2 0-0 0-0 1-2 7-12 7-12 0% Gar 3% Gar	VA GT Totals Fi da St. allahass Reboun Off Def 0 55 0 2 0 3 0 2 1 4 2 1 0 1 0 0 0 2 1 1 0 0 0 2 1 1 0 0 0 2 1 4 21 0 0 2 1 0 1 0 2 0 2 1 4 21 nes 2 2 4 2 2 nes 2 2 4 2 1 0 5 2 1 0 1 2 1 0 1 2 1 0 1 2 1 0 2 1 1 1 0 1 2 1 0 2 1 1 1 0 2 1 1 1 0 1 0 1 0 1 0 1 0 1 0 1 0 1 0 1	nal Si ee, Tot 5 2 3 2 5 0 2 2 5 0 2 2 1 0 0 0 1 2 2 5 , 46, 39, 58,	22 26 Statistic FL PF 3 3 0 1 1 0 0 3 2 0 0 0 2 15 8% 1%	4 12 core ti ead ch 25 TP 11 4 12 0 13 0 5 3 0 0 0 0 0 12	A anged A 0 1 4 3 3 0 0 0 0 0 0 1	4 3 2 time d - 4 TO 2 3 3 0 1 1 1 0 0 0 0 2	Blk 0 0 0 0 0 0 0 0 0 0 0 0 0 0 0 0 0 0 0	2 4	4 4 4 4 30 30 31 30 32 2 6 12 5 1 1 30 32 2 6 12 5 1 1 30 32 2 0 0 0 2 0 0 0 2 0 2 0 0 2 2 2 0 0 2 1 1 1 2 2 2 2
A le	G - VA 2nd-00:49, GT 2nd st lead - VA by 8 2nd-03: d for 13:32. GT led for 23:	1-01:07. 15, GT by 1 51. Game Official 02 1-2 ACC f f g g g g g .5% 2nn .5% 2nn .0% 2nn	6 1st-09:16 was tied f Basketball Yi /15/21 Total FG-FGA 5-7 0-1 2-4 5-10 0-1 2-4 5-7 0-1 2-4 1-3 0-0 0-0 4-5 22-47 1-417 1-417 2-4 1-417 2-4 1-417 2-4 2-47 2-5 2-7 0-0 0-1 2-4 2-7 2-7 2-6 5-7 0-1 2-4 2-7 2-7 2-7 0-1 2-4 2-7 2-7 0-1 2-7 2-7 0-1 2-7 2-7 0-1 2-7 2-7 0-1 2-7 2-7 0-1 2-7 2-7 0-1 2-7 2-7 0-1 2-7 2-7 0-1 2-7 2-7 0-1 2-7 2-7 0-1 2-7 2-7 0-1 2-7 2-7 0-1 2-4 2-7 2-7 0-1 2-4 2-7 2-7 0-1 2-4 2-7 2-7 0-1 2-4 2-7 2-7 0-1 2-4 2-7 2-7 0-1 2-4 2-7 2-7 0-1 2-4 2-7 2-7 0-1 2-4 2-7 2-7 0-1 2-4 2-7 2-7 0-1 2-4 2-7 2-7 0-1 2-4 2-7 2-7 0-1 2-4 2-7 2-7 0-1 2-4 2-7 2-7 0-0 2-4 2-7 2-7 0-0 2-4 2-7 2-7 0-0 2-4 2-7 2-7 0-0 2-4 2-7 2-7 0-0 2-4 2-7 2-7 0-0 2-4 2-7 2-7 0-0 2-4 2-7 2-7 0-0 2-4 2-7 2-7 2-7 0-0 2-4 2-7 2-7 2-7 2-7 2-7 2-7 2-7 2-7 2-7 2-7	Ig 5. or 02:37. Box Scor rginia y 7:00 p 3-Ptr FG-FGA 2-5 0-1 0-1 0-1 0-1 0-1 0-1 0-1 0-24 9-24 12 3-Ptr	vs Flori m at Ta 3-3 0-0 2-5 0-0 0-0 0-0 0-0 0-0 1-2 7-12 7-12 7-12 0% Gar 3% Gar	VA GT Totals Fi da St. allahass 0 5 0 2 0 3 0 2 1 4 0 0 2 0 2 1 4 0 0 1 1 1 0 0 0 0 1 0 1 0 2 0 1 1 4 2 20 7 1 4 21 ne: 9-23 ne: 7-12 Reboun	nal S ee, 5 2 3 2 5 0 0 2 2 1 0 0 1 2 2 5 8 , 46. 3 9 9 5 8. 3 9 5 8. 3 3 2 3 2 5 0 0 1 1 2 3 3 2 5 5 3 2 5 5 3 2 5 5 3 3 2 5 5 5 5	22 26 Statistic FL PF 3 3 0 1 1 0 0 3 2 0 0 0 2 15 8% 1%	4 12 core ti ead ch 25 7P 11 4 12 0 0 5 3 3 0 0 0 12 60	A 0 1 4 3 0 0 0 0 1 1 4 4 3 0 0 0 1 1 4 4 3 0 0 1 1 4 4 3 0 0 1 1 4 4 3 0 0 1 1 4 1 1 1 1 1 1 1 1 1 1 1 1 1	4 3 2 time d - 4 TO 2 3 3 0 1 1 1 0 0 0 1 1 1 3 3 0 1 1 1 3	Blk 0 2 0 1 0 0 0 0 1 0 0 0 4	24 4	4 4 4 4
A le A le A le A le A le FIG BFG FT FIO FT	G - VA 2nd-00:49, GT 2nd st lead - VA by 8 2nd-03:1 d for 13:32. GT led for 23:	1-01:07. 15, GT by 1 51. Game Official 02 1-2 ACC f f g g g g g .5% 2nn .5% 2nn .0% 2nn	6 1st-09:16 was tied f Basketball Yi /15/21 Total FG-FGA 5-7 0-1 2-4 5-10 0-1 2-4 5-7 0-1 2-4 1-3 0-0 0-0 4-5 22-47 1-417 1-417 2-4 1-417 2-4 1-417 2-4 2-417 2-4 2-417	Ig 5. or 02:37. Box Scor rginia y 7:00 p 3-Ptr FG-FGA 2-5 0-1 0-1 0-1 0-1 0-1 0-1 0-1 0-24 9-24 12 3-Ptr	VS Flori mat Ta 3-3 0-0 2-5 0-0 0-0 0-0 0-0 0-0 0-0 1-2 0-0 0-0 0-0 1-2 7-12 7-12 7-12 7-12 7-12 7-12 7-12	VA GT Totals Fi da St. allahass 0 5 0 2 0 3 0 2 1 4 0 0 2 0 2 1 4 0 0 1 1 1 0 0 0 0 1 0 1 0 2 0 1 1 4 2 20 7 1 4 21 ne: 9-23 ne: 7-12 Reboun	nal S ee, 5 2 3 2 5 0 0 2 2 1 0 0 1 2 2 5 8 , 46. 3 9 9 5 8. 3 9 5 8. 3 3 2 3 2 5 0 0 1 1 2 3 3 2 5 5 3 2 5 5 3 2 5 5 3 3 2 5 5 5 5	22 26 Since the second	4 12 core ti ead ch 25 TP 11 4 12 0 13 0 5 3 0 0 0 0 0 12	A anged A 0 1 4 3 3 0 0 0 0 0 0 1	4 3 2 time d - 4 TO 2 3 3 0 1 1 1 0 0 0 0 2	Blk 0 2 0 1 0 0 0 0 1 0 0 0 4	2 4	4 4 4 4 30 30 31 30 32 2 6 12 5 1 1 30 32 2 6 6 12 5 1 1 30 32 2 6 0 0 20 0 0 20 20 0 20 20 20 20 20 20 20
A le FG BFG FT FG BFG FT FI 0 0 0 0 0 0 0 0 0 0 0 0 0 0 0 0 0 0 0	G - VA 2nd-00:49, GT 2nd st lead - VA by 8 2nd-03: d for 13:32. GT led for 23:	1-01:07. 5, GT by 10 51. Game Official 02 1-2 ACC f f g g g g g g g g g g g g g	5 1st-09:16 was tied f Basketball Yi/15/21 Total FG-FGA 5-7 0-4 5-7 0-4 5-7 0-4 5-7 0-4 5-7 0-4 5-7 0-4 5-7 0-4 5-7 0-1 2-4 1-3 0-0 0-0 0-0 4-5 22-47 thalf: 12 thalf: 13 thalf:	Ig b. or 02:37. Box Scor rginia 7:00 p 3-Ptr FG-FGA 2-5 0-3 0-1 3-7 0-1 3-7 0-1 3-7 0-1 3-7 0-1 0-23 -24 50.2 9-23 -12 58.3 3-Ptr FG-FGA 1-2 3-Ptr	VS Flori mat Ta 3-3 0-0 2-5 0-0 0-0 0-0 1-2 7-12 7-12 7-12 9% Gar 3% Gar FT-FTA 2-2 0-0	VA GT Totals Fi da St. allahass Reboun Off Def 0 5 0 2 0 3 0 2 1 4 0 0 2 0 1 1 0 0 0 2 1 4 2 1 0 1 0 1 0 2 0 3 1 4 2 1 0 1 0 1 0 2 0 3 1 4 2 1 0 1 0 1 0 5 0 2 0 3 1 4 0 1 0 1 0 1 0 1 0 2 0 3 1 4 0 0 0 2 0 3 1 4 0 0 0 2 0 3 1 4 0 0 0 2 0 1 0 1 0 0 0 1 0 0 0 2 0 3 1 4 0 0 0 2 0 3 1 4 0 0 0 2 0 3 1 4 0 0 0 2 0 3 1 4 2 11 0 0 0 0 0 1 0 - 2 - 4 21 Reboun 0 0 0 1 0 - 2 - 4 21 Reboun 0 0 0 3 0 0 0 1 0 - 2 - 4 21 Reboun 0 0 0 0 0 0 0 0 0 0 0 0 0 0 0	nal Si ace, ds Tot 5 2 3 2 2 5 0 2 2 5 0 2 2 2 1 0 0 0 1 2 2 5 0 2 2 5 0 2 2 5 0 2 2 5 0 0 1 2 5 5 0 2 3 2 5 5 0 0 1 0 1 0 1 0 1 0 1 0 1 0 1 0 1 0	22 26 satistic FL PF 3 3 0 1 1 1 0 0 3 2 0 0 2 1 5 8% 1% 3% PF 2 1	4 12 core ti ead ch 11 4 12 0 3 3 0 0 5 3 3 0 0 12 60 12 60	A angeo A 0 1 1 4 3 3 0 0 0 0 0 1 1 4 3 3 0 0 0 1 1 4 3 3 0 0	4 3 2 time d - 4 TO 2 3 3 0 1 1 0 0 0 2 1 3 1 0 1 0 0 2 1 3	Blk 0 0 0 0 1 0 0 0 0 0 0 0 0 0 0 0 0 0 0	2 4	4 4 4 4 1 2 2 2 3 1 1 3 7 300 32 2 2 6 5 1 1 3 7 200 200 200 200 200 200 200 200 200 2
FG 511	G - VA 2nd-00:49, GT 2nd st lead - VA by 8 2nd-03:1 d for 13:32. GT led for 23:	1-01:07. 15, GT by 15, GT	5 1st-09:16 was tied f Basketball Yi /15/21 C Total FG-FGA 3-7 2-6 5-7 0-4 5-7 0-4 5-7 0-4 1-3 0-0 0-1 2-4 1-3 0-0 0-1 2-4 1-3 0-0 0-1 2-4 1-3 0-0 0-1 2-4 1-3 0-0 0-1 2-4 1-3 0-0 0-1 2-4 5-7 2-6 5-7 2-6 5-7 0-4 5-7 2-6 5-7 0-4 5-7 2-6 5-7 0-4 5-7 2-6 5-7 0-4 5-7 2-6 5-7 0-4 5-7 2-6 5-7 0-4 5-7 2-6 5-7 2-6 5-7 0-4 5-7 2-6 5-7 2-6 5-7 0-4 5-7 2-6 5-7 0-4 5-7 2-6 5-7 2-7 2-6 5-7 2-7 2-6 5-7 2-7 2-6 5-7 2-7 2-6 5-7 2-7 2-6 5-7 2-7 2-6 5-7 2-7 2-6 5-7 2-7 2-6 5-7 2-7 5-7 5-7 5-7 5-7 5-7 5-7 5-7 5-7 5-7 5	Ig br or 02:37. Box Scor rginia 7:00 p 3-Ptr FG-FGA 2-5 0-3 0-1 1-1 0-0 0-1 1-1 0-0 0-0 0-1 3-7 0-1 1-1 0-0 0-0 0-1 3-7 0-1 3-7 0-1 1-1 0-0 0-0 3-24 50.0 12 3-Ptr FG-FGA 1-2 1-3	VS Flori mat Ta 3-3 0-0 2-5 0-0 0-0 0-0 0-0 0-0 0-0 0-0 0-0 0-0 0	VA GT Totals Fi da St. allahass Reboun Off Def 0 5 0 2 0 2 0 2 1 4 2 1 0 1 0 0 2 1 4 2 1 0 1 0 2 1 0 1 0 2 0 0 2 1 4 2 1 0 1 0 2 2 4 2 1 1 0 1 0 0 2 1 4 2 1 ne: 22-47 ne: 9-23 ne: 7-12 Reboun Off Def 0 5 1 1 0 1 0 5 1 1 0 5 1 1 0 1 0 1 0 1 0 1 0 1 0 1 0 1 0 1 0 1	nal S acce, ds Tot 5 2 3 2 5 0 0 0 1 2 2 5 0 0 0 1 2 2 5 3 2 5 0 0 0 0 1 2 5 2 3 2 5 0 0 0 0 0 0 1 0 1 0 0 0 0 0 0 0 0 0 0 0 0 0	22 26 satistic FL PF 3 3 0 0 1 1 1 0 0 0 2 1 5 8% 1% 3% PF 2 1 0	4 11 core ti ead ch 25 7 11 12 0 0 12 0 0 0 0 0 12 60 12 60	A A 0 1 4 3 0 0 0 0 1 1 4 3 0 0 0 1 1 4 3 0 0 0 0 0 0 0 0 0 0 0 0 0	4 3 2 time d - 4 TO 2 2 3 3 0 0 1 1 0 0 0 1 1 0 0 0 2 1 3 1 0 0 0 1 1 0 0 0 0 0 0 0 0 0 0 0 0	Blk 0 0 0 0 0 0 0 0 0 0 0 0 0 0 0 0 0 0 0	2 4	4 4 4 4 4 1 30 30 31 37 30 32 26 6 12 51 1 1 3 200 0 22 6 6 12 51 1 1 3 200 0 22 6 6 12 51 1 1 3 200 22 6 6 12 11 1 3 20 20 20 20 20 20 20 20 20 20 20 20 20
A le FG 30 00 2 5 01 144 3 3 3 3 FG FG FT FI 0 0 10 0 1 0 0 0 1 0	G - VA 2nd-00:49, GT 2nd st lead - VA by 8 2nd-03: d for 13:32. GT led for 23: ginia 60 • 15-4,11 Player Sam Hauser Jay Huff Kihei Clark Reece Beekman Trey Murphy III Jabri Abdur-Rahim Justin McKoy Casey Morsell Kadin Shedrick Kody Stattmann Carson McCorkle Tomas Woldetensae Totals % 1st Half: 5-11 45 % 1st Half: 10-23 43 % 1st Half: 0-0 0 rida St. 81 • 12-3 Player RajQuan Gray Malik Osborne Wyatt Wilkes RayQuan Evans	1-01:07. 5, GT by 10 51. Game Official 02 1-2 ACC f f g g g g g g g g g g g g g	5 1st-09:16 was tied f Basketball Yi /15/21 Total FG-FGA 5-7 0-4 5-7 0-4 5-7 0-4 5-7 0-1 2-4 1-3 0-0 0-0 0-1 2-4 1-3 0-0 0-1 2-4 1-3 0-0 0-1 2-4 1-3 0-0 0-0 0-1 2-4 7 5-7 0-4 5-7 0-4 1-3 0-0 0-0 0-0 0-1 2-4 7 5-7 0-4 1-3 0-0 0-0 0-0 0-1 2-4 7 5-7 0-4 1-3 0-0 0-0 0-0 0-1 2-4 7 2-6 6-10 1-3 0-0 0-0 0-1 2-7 2-7 0-4 1-3 0-0 0-1 2-7 2-7 0-4 1-3 0-0 0-1 2-7 2-7 0-4 1-3 0-0 0-1 2-7 2-7 0-4 1-3 0-0 0-1 2-7 2-7 0-4 1-3 0-0 0-1 2-7 2-7 0-4 1-3 0-0 0-1 2-7 2-7 0-4 1-3 0-0 0-1 2-7 2-7 0-4 1-3 0-0 0-0 0-1 2-7 2-7 0-4 1-3 0-0 0-0 0-1 2-7 2-7 0-4 1-3 0-0 0-1 2-7 7 2-7 0-4 1-3 0-0 0-1 2-7 7 2-7 0-4 1-3 0-0 0-1 2-7 7 2-7 0-4 1-3 0-0 0-1 2-7 7 2-7 0-4 1-3 0-0 0-0 0-0 0-1 2-7 7 2-7 7 2-7 7 7 2-7 7 2-7 7 2-7 7 7 2-7 7 7 2-7 7 7 2-7 7 7 2-7 7 7 7	Ig 5. or 02:37. Box Scor rginia 7:00 p 3-Ptr FG-FGA 2-5 0-3 0-1 3-7 0-1 0-1 0-1 0-1 1-1 0-1 1-2 3.4 9-23 -24 3-4 9-23 -24 12 3-7 12 3-Ptr FG-FGA 1-2 1-3 0-2 5-6	VS Flori mat Ta 3-3 0-0 2-5 0-0 0-0 0-0 0-0 1-2 7-12 7-12 9% Gar 3% Gar FT-FTA 2-2 0-0 2-3 0-0 0-0	VA GT Totals Fi da St. allahass Reboun Off Def 0 5 0 2 0 3 0 2 1 4 2 0 0 0 2 1 4 21 0 0 0 1 0 0 2 0 1 1 0 0 0 2 1 4 21 0 0 0 2 1 4 21 0 0 0 2 1 4 21 0 0 0 1 0 2 0 3 1 1 0 0 0 2 1 4 21 0 0 0 5 1 1 0 0 0 0 0 0 0 0 0 0 0 0 0 0 0 0 0 0	nal S acce, ds Tot 5 2 2 3 2 5 0 0 1 2 2 5 3 2 2 2 2 2 2 3 2 5 0 0 1 2 2 5 3 2 5 0 2 2 2 1 0 0 1 2 5 3 2 5 0 0 1 2 2 2 5 5 2 2 2 2 5 5 2 2 2 5 5 2 2 2 2 5 5 3 2 5 5 2 2 2 2 5 5 3 2 5 5 3 2 5 5 5 2 2 2 2 5 5 5 6 6 6 7 1 1 2 5 5 8 8 8 5 8 8 8 8 8 8 8 8 8 8 8 8 8	22 26 S. Le PF 3 3 0 1 1 1 0 0 3 2 0 0 1 1 1 0 0 3 2 0 0 2 1 5 8% 1% 3% 9 PF 2 1 0 0 2	4 12 core ti ti ead ch 11 14 12 0 13 0 0 5 3 3 0 0 0 12 60 17	A 0 1 4 3 0 0 0 0 1 14 A 3 0 0 0 0 1 14 A 3 0 0 0 0 0 0 0 0 0 0 0 0 0	4 3 2 time d - 4 TO 2 3 3 0 1 1 1 0 0 0 2 13 TO 1 0 0 0 1 0 0	Blk 0 0 0 0 0 0 0 0 0 0 0 0 0 0 0 0 0 0 0	2 4	4 4 4 4 4 1 2 2 2 2 2 2 2 2 2 2 2 2 2 2
A le A le A le Filo Control Co	G - VA 2nd-00:49, GT 2nd st lead - VA by 8 2nd-03: d for 13:32. GT led for 23:	1-01:07. 5, GT by 10 51. Game Official 02 1-2 ACC f f f g 9 9 9 9 9 9 9 9 9 9 9 9 9	5 1st-09:16 was tied f Basketball Yi /15/21 Total FG-FGA 5-7 0-4 5-7 0-1 2-4 5-7 0-1 2-4 5-7 0-1 2-4 1-3 0-0 0-0 0-0 0-0 4-5 22-47 5-10 0-1 2-4 1-3 0-0 0-0 0-0 4-5 2-47 5-10 5-7 0-1 2-4 7 5-7 0-1 2-4 5-7 0-1 2-4 5-7 0-1 2-4 5-7 0-1 2-4 5-7 0-1 2-4 5-7 0-1 2-4 5-7 0-1 2-4 5-7 0-1 2-4 5-7 0-1 2-4 5-7 0-1 2-4 5-7 0-1 2-4 5-7 0-1 2-4 5-7 0-1 2-4 5-7 0-1 2-4 5-7 0-0 1 2-4 5-7 0-1 2-4 5-7 0-1 2-4 5-7 0-1 2-4 5-7 0-0 1 2-4 5-7 0-0 0-0 0-0 0-0 2-4 5-7 5-7 0-1 2-4 5-7 10 5-7 5-7 5 5-7 5 5-7 5 5-7 5 5-7 5 5-7 5 5-7 5 5 5-7 5 5 5 5	Ig 5. or 02:37. Box Scor rginia 7:00 p 3-Ptr FG-FGA 2-5 0-3 0-1 0-1 0-1 0-1 0-1 0-24 9-23 12 3-Ptr FG-FGA 1-2 3-Ptr FG-FGA 1-2	VS Flori mat Ta 3-3 0-0 2-5 0-0 0-0 0-0 1-2 7-12 7-12 7-12 7-12 7-12 7-12 7-12	VA GT Totals Fi da St. allahass Reboun Off Def 0 5 0 2 0 3 0 2 1 4 0 0 2 0 1 1 0 0 0 2 1 4 0 0 2 0 1 1 0 0 0 1 0 2 4 21 ne: 9-23 ne: 7-12 Reboun Off Def 0 5 0 2 0 3 0 2 1 4 0 0 0 1 0 5 0 2 0 3 0 2 1 4 0 0 0 1 0 1 0 5 0 2 0 3 0 2 1 4 0 0 0 2 0 3 0 2 1 4 0 0 0 2 0 3 1 4 0 0 0 2 0 3 1 4 0 0 0 1 0 0 0 2 0 3 1 4 0 0 0 2 0 3 1 4 0 0 0 2 0 3 1 4 0 0 0 2 0 3 1 4 0 0 0 1 0 0 0 0	nal Si ds Tot 5 2 3 3 2 2 5 0 0 2 2 5 0 0 2 2 5 0 0 1 2 2 5 0 0 1 2 2 2 1 0 0 0 1 1 2 5 5 0 0 1 1 0 0 0 0	22 26 S. La eatistic FL PF 3 3 0 1 1 0 0 2 15 8% 0 2 15 8% 9% PF 2 1 0 0 2 1 0 0 2 1 0 0 2 1 0 0 1 1 0 0 0 1 1 0 0 1 0 0 1 1 0 0 0 1 1 0 0 1 1 0 0 1 1 0 0 0 1 1 0 0 0 1 1 0 0 0 1 0 0 0 1 0 0 0 1 0 0 0 0 1 0 0 0 0 0 0 0 0 0 0 0 0 0	4 12 core ti ead ch 13 13 14 12 13 0 0 0 12 60 17 15 7 5 0 17 7 8	A anged A 0 1 4 3 3 0 0 0 0 1 1 4 3 3 0 0 0 1 1 4 3 3 0 0 0 1 1 4 3 3 0 0 0 0 1 1 4 3 3 0 0 0 0 0 0 0 0 0 0 0 0 0	4 3 2 time d - 4 TO 2 3 3 0 1 1 0 0 0 1 1 0 0 0 1 1 0 0 0 1 1 0 0 0 1 0 1 0 0 1 0	Blk 0 0 0 1 0 0 0 0 1 0 0 0 0 0 1 0 0 0 0 0	2 4 - - - - - - - - - - - - - - - - - -	4 4 4 4 4 1 1 1 1 1 1 1 2 1 1 1 1 3 2 0 0 2 9 2 9 1 5
A le A le Fin arge A le Fin arge Fin arge F	G - VA 2nd-00:49, GT 2nd st lead - VA by 8 2nd-03: d for 13:32. GT led for 23:	1-01:07. 5, GT by 10 51. Game Official 02 1-2 ACC f f f g 9 9 9 9 9 9 9 9 9 9 9 9 9	5 1st-09:16 was tied f Basketball Yi /15/21 Total FG-FGA 5-7 0-4 5-7 0-4 5-7 0-4 5-7 0-1 2-4 1-3 0-0 0-0 0-1 2-4 1-3 0-0 0-1 2-4 1-3 0-0 0-1 2-4 1-3 0-0 0-0 0-1 2-4 7 5-7 0-4 5-7 0-4 1-3 0-0 0-0 0-0 0-1 2-4 7 5-7 0-4 1-3 0-0 0-0 0-0 0-1 2-4 7 5-7 0-4 1-3 0-0 0-0 0-0 0-1 2-4 7 2-6 6-10 1-3 0-0 0-0 0-1 2-7 2-7 0-4 1-3 0-0 0-1 2-7 2-7 0-4 1-3 0-0 0-1 2-7 2-7 0-4 1-3 0-0 0-1 2-7 2-7 0-4 1-3 0-0 0-1 2-7 2-7 0-4 1-3 0-0 0-1 2-7 2-7 0-4 1-3 0-0 0-1 2-7 2-7 0-4 1-3 0-0 0-1 2-7 2-7 0-4 1-3 0-0 0-0 0-1 2-7 2-7 0-4 1-3 0-0 0-0 0-1 2-7 2-7 0-4 1-3 0-0 0-1 2-7 7 2-7 0-4 1-3 0-0 0-1 2-7 7 2-7 0-4 1-3 0-0 0-1 2-7 7 2-7 0-4 1-3 0-0 0-1 2-7 7 2-7 0-4 1-3 0-0 0-0 0-0 0-1 2-7 7 2-7 7 2-7 7 7 2-7 7 2-7 7 2-7 7 7 2-7 7 7 2-7 7 7 2-7 7 7 2-7 7 7 7	Ig b. or 02:37. Box Scor rginia 7:00 p 3-Ptr FG-FGA 2-5 0-3 0-1 1-1 0-1 0-1 0-1 0-1 0-24 9-23 -24 50.0 12 12 12 12 1-2 1-2 1-2 1-2 1-2 1-3 0-2 1-4 1-3 0-2 1-3 0-2	VS Flori mat Ta 3-3 0-0 2-5 0-0 0-0 0-0 1-2 7-12 7-12 7-12 7-12 7-12 7-12 7-12	VA GT Totals Fi da St. allahass Reboun Off Def 0 5 0 2 0 3 0 2 1 4 2 0 0 0 2 1 4 21 0 0 0 1 0 0 2 0 1 1 0 0 0 2 1 4 21 0 0 0 2 1 4 21 0 0 0 2 1 4 21 0 0 0 1 0 2 0 3 1 1 0 0 0 2 1 4 21 0 0 0 5 1 1 0 0 0 0 0 0 0 0 0 0 0 0 0 0 0 0 0 0	nal Si see, ds Tot 5 2 3 2 5 0 0 2 2 5 0 0 2 2 1 0 0 1 2 2 5 8 3 2 2 1 0 0 1 2 2 5 3 2 2 1 0 0 0 1 2 5 3 2 2 1 0 0 0 2 2 1 0 0 0 1 0 1 0 0 0 0 0	22 26 S. La statistic FL PF 3 3 0 1 1 1 0 0 3 2 0 0 1 1 5 8% 1% 3% PF 2 1 0 0 2 2 1 5 8% 1%	4 12 core ti ti ead ch 13 11 4 12 0 0 5 3 0 0 0 12 60 12 60 17 8 7 7 5 0 17 8 7 7 7 7 7 7 7 7 7 7	A 0 1 4 3 0 0 0 1 14 A 3 0 0 0 0 1 14 A 3 0 0 0 0 0 0 0 0 0 0 0 0 0	4 3 2 time d - 4 TO 2 3 3 0 1 1 1 0 0 0 2 13 TO 1 0 0 0 1 0 0	Blk 0 0 0 0 0 0 0 0 0 0 0 0 0 0 0 0 0 0 0	2 4	4 4 4 4 4 1 2 2 2 2 2 2 2 2 2 2 2 2 2 2
ast f arge A le A le Fi Control A le Control A le	G - VA 2nd-00:49, GT 2nd st lead - VA by 8 2nd-03: d for 13:32. GT led for 23:	1-01:07. 5, GT by 10 51. Game Official 02 1-2 ACC f f f g 9 9 9 9 9 9 9 9 9 9 9 9 9	5 1st-09:16 was tied f Basketball Vi/15/21 Total FG-FGA 3-7 2-6 5-7 0-1 2-4 1-3 0-0 0-1 2-4 1-3 0-0 0-1 2-4 1-3 0-0 0-1 2-4 1-3 0-0 0-1 2-4 1-3 0-0 0-1 2-4 1-3 0-1 2-4 1-3 0-1 2-4 1-3 0-0 0-1 2-4 1-3 1-3 1-1 3-7 2-6 5-7 2-6 5-7 0-1 2-4 1-3 0-1 2-4 1-3 0-0 0-1 2-4 1-3 1-3 0-0 0-0 1-3 2-4 1-3 0-0 0-0 1-3 2-4 1-3 0-0 0-0 1-3 2-4 1-3 1-3 0-0 0-0 1-3 2-4 1-3 1-3 0-0 0-0 1-3 2-4 1-3 1-3 1-3 1-3 1-3 1-3 1-3 1-3 1-3 1-3	Ig b. or 02:37. Box Scor rginia 7:00 p 3-Ptr FG-FGA 2-5 0-3 0-0 0-1 1-1 0-1 0-1 0-24 9-23 -24 50.0 12 33.3 12 58.3 3-Ptr FG-FGA 1-2 1-3 0-2 5-6 1-2 1-3 0-2 5-6 1-2 1-1	VS Flori mat Ta 3-3 0-0 2-5 0-0 0-0 1-2 7-12 7-12 7-12 7-12 7-12 7-12 7-12	VA GT Totals Fi da St. allahass Reboun Off Def 0 5 0 2 0 3 0 2 1 4 0 0 2 0 1 1 0 1 0 2 0 0 1 1 0 2 0 0 1 1 0 2 0 0 0 1 1 1 0 2 0 0 0 1 1 1 0 2 0 0 0 1 1 1 0 5 1 1 1 2 0 6 0 1 1 1 0 2 0 0 0 1 1 1 0 5 1 1 1 2 0 6 0 1 1 1 0 2 0 0 0 1 1 1 0 2 0 0 0 2 0 3 0 2 1 4 4 0 0 0 0 2 0 3 0 2 1 4 4 0 0 0 0 2 0 3 0 2 1 4 4 0 0 0 0 2 0 3 0 2 0 3 0 2 1 4 4 0 0 0 0 1 0 1 0 5 1 1 0 5 1 1 0 5 1 1 0 5 1 1 0 5 1 1 0 5 1 1 0 1 0 5 1 1 0 1 0 5 1 1 1 2 0 3 0 0 0 1 0 1 0 0 0 0 0 0 0 1 0 1	nal S ds Tot 5 2 3 2 2 5 0 0 2 2 2 1 0 0 0 1 2 5 8 , 46, 399, 2 2 1 0 0 0 1 2 5 , 3 5 8 , 3 5 8 , 3 5 , 3 2 2 2 3 2 2 5 5 , 10 10 10 10 10 10 10 10 10 10 10 10 10	22 26 Statistic FL PF 3 3 0 1 1 0 0 0 2 15 8% 1% 3% PF 2 1 0 0 2 1 1 0 0 0 2 1 1 0 0 0 0 0 0 0 0 0 0 0 0 0	4 4 11 corret ti cead ch iscard ch i	A 0 1 4 3 0 0 1 4 3 0 0 0 0 1 1 4 3 0 0 0 1 1 4 3 0 0 0 1 1 4 3 0 0 0 0 1 4 4 5 6 6 6 6 6 6 6 6 6 6 6 6 6	4 3 2 time d - 4 7 7 2 3 3 0 0 1 1 0 0 0 1 1 0 0 0 2 1 3 7 0 0 1 1 0 0 0 0 1 1 0 0 0 0 0 0 1 0	Blk 0 0 0 0 0 0 0 0 0 0 0 0 0 0 0 0 0 0 0	2 4 1 1 0 0 0 0 0 0 0 0 0 0 0 0 0 0 0 0 0	4 4 4 4 4 4 4 4 4 4 7 7 7 7 7 7 7 7 7 7
A le FGG FT 	G - VA 2nd-00:49, GT 2nd st lead - VA by 8 2nd-03: d for 13:32. GT led for 23:	1-01:07. 5, GT by 10 51. Game Official 02 1-2 ACC f f f g 9 9 9 9 9 9 9 9 9 9 9 9 9	6 1st-09:16 was tied f Basketball FG-FGA G-FGA G-F10 0-1 2-4 1-3 0-0 0-0 0-0 4-5 22-47 1 half: 12 1 half: 13 1 half: 14 1 half: 14 1 half: 15 1 half: 14 1 half: 15 1 half: 15 1 half: 14 1	Ig 5. or 02:37. Box Scor rginia 7:00 p 3-Ptr FG-FGA 2-5 0-0 0-1 0-1 0-1 0-1 0-1 0-1 0-1 0-1 0-1 0-1 0-1 1-1 0-1 1-1 0-1 1-1 0-1 1-1 0-1 1-1 0-2 3Ptr FG-FGA 1-2 1-4 1-3 0-2 5-6 1-2 0-0	FT-FTA 3-3 0-0 2-5 0-0 0-0 0-0 1-2 7-12 7-12 7-12 7-12 7-12 0-0 0-0 1-2 7-12 0-0 0-0 1-2 7-12 0-0 0-0 0-0 1-2 7-12 0-0 0-0 0-0 1-2 7-12 0-0 0-0 0-0 1-2 7-12 0-0 0-0 0-0 0-0 1-2 7-12 0-0 0-0 0-0 0-0 0-0 0-0 0-0 0-	VA GT Totals Fi da St. allahass Reboun Off Def 0 5 0 2 0 3 0 2 1 4 0 0 2 0 1 1 1 0 0 0 0 2 1 1 4 0 0 0 2 1 4 2 0 0 1 1 0 0 0 0 1 0 2 0 1 1 1 0 0 0 5 1 1 1 0 0 0 0 1 0 2 0 1 1 1 0 0 0 5 1 1 1 1 0 0 0 5 1 1 1 1 0 0 0 0 1 1 1 0 0 0 0 1 1 0 1 0	nal Si ace, ds Tot 5 2 2 3 2 2 5 0 0 2 2 1 0 0 1 2 5 8 3 9 5 8 ds Tot 5 2 1 0 0 1 2 2 5 0 0 1 2 2 1 0 0 0 1 2 2 1 0 0 0 1 2 2 1 0 0 0 1 2 2 1 0 0 0 0 1 2 2 1 0 0 0 0 1 2 2 1 0 0 0 0 1 2 2 1 0 0 0 0 1 2 2 5 0 0 0 0 1 1 0 0 0 0 0 1 0 0 0 0 0 0 0 0 0 0 0 0 0	22 26 Statistic FL PF 3 3 0 1 1 0 0 0 2 1 5 8% 1% 3% PF 2 1 0 0 2 1 1 0 0 2 0 0 0 2 0 0 0 2 0 0 0 0 0 0 0 0 0 0 0 0 0	4 11 core ti ti core ti ti	A A 0 1 4 3 3 0 0 2 0 0 1 1 4 3 3 0 0 2 0 0 0 1 1 4 3 3 0 0 2 0 0 0 1 1 4 3 3 0 0 0 0 1 1 4 3 3 0 0 0 0 0 0 0 0 0 0 0 0 0	4 3 2 timm d - 4 7 7 2 2 3 3 0 1 1 1 0 0 2 2 3 3 0 1 1 1 0 0 0 2 1 3 1 3 1 0 0 1 0 0 1 0 0 0 0 0 0 0 0 0	Blk Blk 0 0 0 0 0 0 0 0 0 0 0 0 0 0 0 0 0 0 0	2 4	4 4 4 4 4 1 1 1 1 1 1 1 1 1 1 1 1 1 1 1
A le A le F # 100 225 11 233 FG BFG FT 0 100 235 11 233 33 FG BFG FT 0 24 25 11 20 20 25 11 20 25 11 20 25 11 25 11 25 11 25 11 25 11 25 11 25 11 25 11 25 11 25 15 15 15 15 15 15 15 15 15 1	G - VA 2nd-00:49, GT 2nd st lead - VA by 8 2nd-03: d for 13:32. GT led for 23:	1-01:07. 5, GT by 10 51. Game Official 02 1-2 ACC f f f g 9 9 9 9 9 9 9 9 9 9 9 9 9	5 1st-09:16 was tied f Basketball VI/15/21 Total FG-FGA 3-7 2-6 5-7 0-1 2-4 5-7 0-1 2-4 1-3 0-1 2-4 1-3 0-1 2-4 1-3 0-1 2-4 1-3 0-1 2-4 1-3 0-1 2-4 1-3 0-1 2-4 1-3 0-1 2-4 5-7 2-6 5-7 0-1 2-4 1-3 0-1 2-4 1-3 0-1 2-4 1-3 0-1 2-4 1-3 0-1 2-4 1-3 0-1 2-4 1-3 0-1 2-4 1-3 0-1 2-4 1-3 0-1 2-4 1-3 0-1 2-4 1-3 0-1 2-4 1-3 0-1 2-4 1-3 0-1 2-4 1-3 0-1 2-4 1-3 0-1 2-4 1-3 0-1 2-4 1-3 0-1 2-4 1-3 0-1 2-4 1-3 0-1 2-4 1-3 0-0 0-0 1-3 1-3 1-3 0-0 0-0 1-3 1-3 1-3 1-3 1-3 1-3 1-3 1-3 1-3 1-3	Ig b. or 02:37. Box Scor rginia 7:00 p 3-Ptr FG-FGA 2-5 0-3 0-1 3-7 0-1 3-7 0-1 1-1 1-1 1-1 1-1 0-1 0-0 3-4 9-23 -24 50.0 12 33.3 12 58.3 3-Ptr FG-FGAA 1-2 0-0 1-4 1-3 0-2 0-1 1-4 1-3 0-1 1-1 0-0	VS Flori mat Ta 3-3 0-0 2-5 0-0 0-0 1-2 7-12 7-12 7-12 7-12 7-12 7-12 7-12	VA GT Totals Fi da St. allahass Reboun Off Def 0 5 0 2 0 3 0 2 1 4 0 0 2 0 0 1 1 1 0 0 0 0 1 1 0 0 0 0 1 4 2 -0 0 1 0 1 1 2 0 5 0 1 1 1 0 5 0 2 0 3 0 2 0 3 0 2 1 4 4 0 0 0 0 2 0 3 0 2 2 1 4 4 0 0 0 2 0 3 0 1 0 0 0 0 0 1 0 0 0 1 0 5 1 1 1 0 0 0 0 5 1 1 1 1 0 2 0 3 5 1 1 1 2 2 -47 1 1 1 1 2 0 5 1 1 1 1 2 0 3 1 1 2 2 -47 1 1 1 2 0 0 1 1 1 2 0 5 1 1 1 1 2 2 -47 1 1 1 2 - 0 5 1 1 1 1 2 0 0 0 0 1 1 1 2 - 0 5 1 1 1 2 - 0 0 0 1 1 1 2 - 0 0 0 0 0 1 1 1 2 0 0 0 0 0 0 0 0 0 0 0 0 0	nal S ds Tot 5 2 2 3 2 2 5 5 0 0 0 1 2 2 5 8 , 46. 3 0 0 1 2 2 5 8 , 46. 5 5 8 , 46. 5 5 8 , 46. 5 5 2 2 1 1 0 0 0 1 2 2 5 5 1 2 2 5 5 1 2 2 2 5 5 1 2 2 2 5 5 5 2 2 2 5 5 5 1 2 2 5 5 5 5	22 26 Statistic FL PF 3 3 0 1 1 0 0 0 2 15 8% 1% 3% PF 2 1 0 0 0 2 1 5 8% 1% 3% 0 1 1 0 0 0 0 0 0 0 0 0 0 0 0 0	4 17 core ti core	A anged A 0 1 4 3 3 0 0 2 0 0 0 1 1 4 3 0 0 2 0 0 0 1 1 4 3 0 0 2 0 0 0 1 1 4 3 0 0 0 0 1 1 4 3 3 0 0 0 0 0 1 1 4 3 3 0 0 0 0 1 1 4 3 3 0 0 0 0 1 1 1 4 3 3 0 0 0 0 1 1 1 1 1 1 1 1 1 1 1 1 1	4 3 2 timmed - 4 7 0 2 3 3 0 0 1 1 0 0 0 2 3 3 0 0 1 1 0 0 0 0 1 0 0 0 0 0 0 0 0 0	Blk 0 0 0 0 0 0 0 0 0 0 0 0 0 0 0 0 0 0 0	2 4 3 5 5 5 1 0 0 0 0 0 0 0 0 0 0 0 0 0	4 4 4 4 4 4 4 4 4 4 7 7 7 7 7 8 7 8 7 8
A le A le F # 100 225 11 233 FG BFG FT 0 100 235 11 233 33 FG BFG FT 0 24 25 11 20 20 25 11 20 25 11 20 25 11 25 11 25 11 25 11 25 11 25 11 25 11 25 11 25 11 25 15 15 15 15 15 15 15 15 15 1	G - VA 2nd-00:49, GT 2nd st lead - VA by 8 2nd-03: d for 13:32. GT led for 23:	1-01:07. 5, GT by 10 51. Game Official 02 1-2 ACC f f f g 9 9 9 9 9 9 9 9 9 9 9 9 9	5 1st-09:16 was tied f Basketball Yi/15/21 Total FG-FGA 3-7 2-6 5-7 0-4 5-10 0-1 2-4 5-7 0-4 5-7 0-4 5-7 0-4 5-7 0-4 5-7 0-1 2-4 1-3 0-1 2-4 1-3 0-1 2-4 5-7 0-4 5-7 2-6 5-7 0-4 5-7 0-4 0-1 2-4 1-3 0-1 2-4 5-7 2-6 5-7 0-4 0-1 2-4 1-3 0-1 2-4 5-7 2-6 5-7 0-4 0-1 2-4 1-3 0-1 2-4 5-7 2-6 5-7 2-6 5-7 0-4 0-1 2-4 1-3 0-1 2-4 5-7 2-6 5-7 0-4 0-1 2-4 1-3 0-0 0-0 0-0 0-0 0-0 0-0 0-1 2-4 5-7 2-6 5-7 2-6 5-7 2-6 5-7 2-6 5-7 2-6 5-7 0-4 0-1 2-4 1-3 0-0 0-0 0-0 0-0 0-0 0-0 0-0 0-0 0-0 0	Ig 5. or 02:37. Box Scor rginia 7:00 p 3-Ptr FG-FGA 2-5 0-0 0-1 0-1 0-1 0-1 0-1 0-1 0-1 0-1 0-1 0-1 0-1 1-1 0-1 1-1 0-1 1-1 0-1 1-1 0-1 1-1 0-2 3Ptr FG-FGA 1-2 1-4 1-3 0-2 5-6 1-2 0-0	FT-FTA 3-3 0-0 2-5 0-0 0-0 0-0 1-2 7-12 7-12 7-12 7-12 7-12 0-0 0-0 1-2 7-12 0-0 0-0 1-2 7-12 0-0 0-0 0-0 1-2 7-12 0-0 0-0 0-0 1-2 7-12 0-0 0-0 0-0 1-2 7-12 0-0 0-0 0-0 0-0 1-2 7-12 0-0 0-0 0-0 0-0 0-0 0-0 0-0 0-	VA GT Totals Fi da St. allahass Reboun Off Def 0 5 0 2 0 3 0 2 1 4 0 0 2 0 1 1 1 0 0 0 0 2 1 1 4 0 0 0 2 1 4 2 0 0 1 1 0 0 0 0 1 0 2 0 1 1 1 0 0 0 5 1 1 1 0 0 0 0 1 0 2 0 1 1 1 0 0 0 5 1 1 1 1 0 0 0 5 0 1 1 1 0 0 0 1 1 1 0 1 1 1 0 1 1 1 0 1 1 1 0 1 1 1 0 1 0	nal Si ace, ds Tot 5 2 2 3 2 2 5 0 0 2 2 1 0 0 1 2 5 8 3 9 5 8 ds Tot 5 2 1 0 0 1 2 2 5 0 0 1 2 2 1 0 0 0 1 2 2 1 0 0 0 1 2 2 1 0 0 0 1 2 2 1 0 0 0 0 1 2 2 1 0 0 0 0 1 2 2 1 0 0 0 0 1 2 2 1 0 0 0 0 1 2 2 5 0 0 0 0 1 1 0 0 0 0 0 1 0 0 0 0 0 0 0 0 0 0 0 0 0	22 26 Statistic FL PF 3 3 0 1 1 0 0 0 2 1 5 8% 1% 3% PF 2 1 0 0 2 1 1 0 0 2 0 0 0 2 0 0 0 0 0 0 0 0 0 0 0 0 0	4 11 core ti ti core ti ti	A A 0 1 4 3 3 0 0 2 0 0 1 1 4 3 3 0 0 2 0 0 0 1 1 4 3 3 0 0 2 0 0 0 1 1 4 3 3 0 0 0 0 1 1 4 3 3 0 0 0 0 0 0 0 0 0 0 0 0 0	4 3 2 timm d - 4 7 7 2 2 3 3 0 1 1 1 0 0 2 2 3 3 0 1 1 1 0 0 0 2 1 3 1 3 1 0 0 1 0 0 1 0 0 0 0 0 0 0 0 0	Blk Blk 0 0 0 0 0 0 0 0 0 0 0 0 0 0 0 0 0 0 0	2 4	4 4 4 4 4 1 1 1 1 1 1 1 1 1 1 1 1 1 1 1
A le 4.00 FGG FFT = 10 4.3 FGG FFT = 10 4.3 4.3 5.4 5.4 5.4 5.4 5.4 5.4 5.4 5.4 5.4 5.4 5.4 5.4	G - VA 2nd-00:49, GT 2nd st lead - VA by 8 2nd-03: d for 13:32. GT led for 23:	1-01:07. 5, GT by 10 51. Game Official 02 1-2 ACC f f f g 9 9 9 9 9 9 9 9 9 9 9 9 9	6 1st-09:16 was tied f Was tied f Total FG-FGA 3-7 2-6 3-7 2-6 5-7 0-1 2-4 5-10 0-1 2-4 1-3 0-0 0-1 2-4 1-3 0-0 0-0 4-5 22-7 0-1 2-4 1-3 1-3 0-0 0-0 4-5 22-7 1-3 1-3 1-3 1-3 1-3 1-3 1-3 1-3 1-3 1-3	Ig b. or 02:37. Box Scor rginia 7:00 p 3-Ptr FG-FGA 2-5 0-1 1-1 0-0 0-1 1-1 0-0 0-3-4 9-24 3-24 3-24 56.3 1-2 58.3 3-Ptr FG-FGA 1-2 0-1 1-3 0-2 0-1 1-3 0-2 0-1 1-3 0-2 0-2 0-2 0-2 0-1 1-1 0-2 0-2 0-0 0-0 0-0 0-0 0-0 0-0 0-0	VS Flori m at T: 3-3 3-3 0-2-5 0-0 0-0 0-0 1-2 7-12 7-12 7-13 3% Gar FT-FTA FT-FTA 2-2 0-0 1-3 1-2 0-0 0-0 1-3 2-2 0-0 0-0 0-0 0-0 0-0 0-0 0-0	VA GT Totals Fi da St. allahass Reboun Off Def 0 5 0 2 0 3 0 2 1 4 0 0 2 0 1 1 0 0 0 0 1 1 0 0 0 0 1 1 0 0 0 0 1 1 1 2 0 0 0 1 1 1 0 0 0 0 0 1 1 1 1 0 0 0 0 1 1 1 1	nal S ds Tot 5 2 2 5 0 2 2 5 0 2 2 5 0 2 2 5 0 0 1 2 5 8 39 5 8 ds Tot 0 0 1 2 5 3 9 5 8 ds 7 0 2 2 1 0 0 1 2 5 5 0 2 2 1 0 0 1 0 1 0 1 0 1 0 1 0 1 0 1 0	22 26 Since statistic FL PF 3 3 0 1 1 5 8% 0 0 0 0 0 0 0 2 1 5 8% 1 1 0 0 1 1 5 8% 1 0 0 1 1 1 0 0 1 1 1 0 0 1 1 1 0 0 1 1 1 0 0 1 1 1 0 0 1 1 1 0 0 1 1 1 0 0 1 1 1 0 0 0 0 0 0 0 0 0 0 0 0 0	4 4 17 correct in the sead of	A A 0 1 4 3 3 0 0 0 0 1 1 4 3 3 0 0 0 0 1 1 4 3 3 0 0 0 0 1 1 4 3 3 0 0 0 0 1 1 4 4 3 0 0 0 0 0 0 0 0 0 0 0 0 0	4 3 2 timm d - 4 4 3 3 3 0 1 1 1 0 0 0 2 3 3 3 0 1 1 1 0 0 0 1 1 0 0 1 0 0 1 0 0 1 0 0 1 0	Blk 0 0 0 0 0 0 0 0 0 0 0 0 0 0 0 0 0 0 0	2 3 5 5 5 5 5 5 5 5 5 5 5 5 5	4 4 4 4 4 4 4 7 7 7 7 7 7 7 7 7 7 7 7 7
ast f arge A le <i>t</i> <i>t</i> <i>t</i> <i>t</i> <i>t</i> <i>t</i> <i>t</i> <i>t</i>	G - VA 2nd-00:49, GT 2nd st lead - VA by 8 2nd-03:1 d for 13:32. GT led for 23:	1-01:07. 5, GT by 10 51. Game Official 02 1-2 ACC f f f g 9 9 9 9 9 9 9 9 9 9 9 9 9	5 1st-09:16 was tied f Basketball Yi/15/21 Total FG-FGA 3-7 2-6 5-7 0-4 5-10 0-1 2-4 5-7 0-4 5-7 0-4 5-7 0-4 5-7 0-1 2-4 1-3 0-1 2-4 1-3 0-1 2-4 1-3 0-1 2-4 5-7 2-6 5-7 0-4 0-1 2-4 1-3 0-1 2-4 1-3 0-1 2-4 5-7 2-6 5-7 2-6 5-7 0-4 0-1 2-4 1-3 0-1 2-4 1-3 0-1 2-4 5-7 2-6 5-7 2-4 5-10 2-4 1-3 0-0 0-0 0-0 0-0 0-0 0-0 1-1 2-4 5-7 2-6 5-7 5-7 5-7 5-7 5-7 5-7 5-7 5-7 5-7 5-7	Ig b. or 02:37. Box Scor rginia 7:00 p 3-Ptr FG-FGA 2-5 0-3 0-1 3-7 0-1 3-7 0-1 3-7 0-1 1:1 0-1 0-0 3-4 9-23 -24 50.0 1:2 3-24 50.2 1:2 3-24 50.2 1:2 3-Ptr FG-FGA 1-2 0-0 1-2 0-0 1-1 1-2 0-0 1-1 0-0 1-1 0-0 1-1 0-0 0-0 0-0	FT-FTA 3-3 0-0 2-5 0-0 0-0 1-2 7-12 3% 3% Gar 3% Gar 3% Gar 3% Gar 2-2 0-0 1-1 1-3 2-2 0-0 0-1 1-3 2-2 0-0 0-1 1-3 2-2 0-0 0-0 0-0 0-0	VA GT Totals Fi da St. allahass Reboun Off Def 0 5 0 2 0 3 0 2 1 4 2 0 0 3 1 4 2 0 0 1 1 1 0 0 0 0 1 1 1 0 0 0 0 1 1 1 0 2 0 0 1 1 1 0 0 0 0 1 1 1 0 2 0 0 1 1 1 0 0 0 0 1 1 1 0 5 0 2 0 3 1 4 2 2 4 21 ne: 9-23 ne: 7-12 Reboun 0 1 1 1 0 5 0 2 0 3 1 4 2 0 0 3 1 4 2 0 0 1 1 1 0 0 0 0 1 1 1 0 0 0 0 0 1 1 1 0 0 0 0	nal S ds Tot 5 2 3 3 2 5 5 0 2 2 2 1 0 0 0 2 2 5 3 3 2 5 5 0 2 2 2 1 0 0 0 1 2 25 , 460 399,58, 36 5 5 2 1 3 3 6 0 0 2 2 1 1 3 6 6 0 1 2 1 2 5 0 1 2 1 2 5 0 1 2 5 1 2 1 2 1 1 1 1 1 1 1 1 1 1 1 1 1 1 1 1	22 26 Since S	4 4 17 core ti card ch 12 core ti card ch 13 core ti card ch 14 core t	A A 0 1 4 3 3 0 0 0 0 0 0 0 0 1 1 4 3 3 0 0 0 0 1 1 4 3 3 0 0 0 0 0 0 0 0 0 0 0 0 0	4 3 2 timm d - 4 7 0 2 3 3 0 1 1 0 0 0 0 1 1 0 0 0 0 1 1 0 0 0 0	Bik 0 2 2 0 0 1 0 0 0 0 0 1 0 0 0 0 0 1 0 0 0 0	2 3 5 5 5 5 5 1 0 0 0 0 0 0 0 0 0 0 0 0 0	4 4 4 4 4 4 4 4 4 4 7 7 7 7 7 7 7 7 7 7
A le	G - VA 2nd-00:49, GT 2nd st lead - VA by 8 2nd-03: d for 13:32. GT led for 23:	1-01:07. 5, GT by 10 51. Game Official 02 1-2 ACC f f f g 9 9 9 9 9 9 9 9 9 9 9 9 9	6 1st-09:16 was tied f Basketball Yi /15/21 C Total FG-FGA 3-7 2-6 5-7 0-1 2-4 5-10 0-1 2-4 1-3 0-0 0-0 4-5 22-7 0-1 2-4 1-3 0-0 0-0 4-5 22-7 0-1 2-4 1-3 0-0 0-0 4-5 22-7 2 1-4 1-3 1-3 1-3 1-3 1-3 1-3 1-3 1-3 1-3 1-3	Ig b. or 02:37. Box Scor rginia 7:00 p 3-Ptr FG-FGA 2-5 0-0 0-1 1-1 0-0 0-1 1-1 0-0 0-3-4 9-24 3-Ptr FG-FGA 1-2 0-4 0-5 3-Ptr FG-FGA 1-2 0-4 0-5 0-6 1-2 0-0 1-1 0-2 3-Ptr FG-FGA 1-2 0-2 0-1 1-1 0-2 0-1 1-1 0-2 0-0 0-0 0-0 0-0 0-0 0-0 0-0 <t< td=""><td>VS Flori m at T: 3-3 3-3 0-2-5 0-0 0-0 0-0 1-2 7-12 7-12 7-13 3% Gar FT-FTA FT-FTA 2-2 0-0 1-3 1-2 0-0 0-0 1-3 2-2 0-0 0-0 0-0 0-0 0-0 0-0 0-0</td><td>VA GT Totals Fi da St. allahass Reboun Off Def 0 5 0 2 0 3 0 2 0 2 0 3 0 2 0 2 0 3 0 2 0 2 0 3 0 2 0 1 0 1 0 0 0 0 1 0 0 0 0 1 0 0 0 0</td><td>nal S ds Tot 5 2 2 5 0 2 2 5 0 2 2 5 0 2 2 5 0 0 1 2 5 8 39 5 8 ds Tot 0 0 1 2 5 3 9 5 8 ds 7 0 2 2 1 0 0 1 2 5 5 0 2 2 1 0 0 1 0 1 0 1 0 1 0 1 0 1 0 1 0</td><td>22 26 Since statistic FL PF 3 3 0 1 1 5 8% 0 0 0 0 0 0 0 2 1 5 8% 1 1 0 0 1 1 5 8% 1 0 0 1 1 1 0 0 1 1 1 0 0 1 1 1 0 0 1 1 1 0 0 1 1 1 0 0 1 1 1 0 0 1 1 1 0 0 1 1 1 0 0 0 0 0 0 0 0 0 0 0 0 0</td><td>4 4 17 correct in the sead of the sead of</td><td>A ed - : angee A 0 1 4 3 3 0 0 2 0 0 0 1 1 4 3 3 0 0 2 0 0 0 1 1 4 3 3 0 0 2 0 0 0 1 1 4 3 3 0 0 0 1 1 4 3 3 0 0 0 1 1 4 3 3 0 0 0 0 1 1 4 3 3 0 0 0 0 0 0 0 0 0 0 0 0 0</td><td>4 3 2 timm d - 4 4 3 3 3 0 1 1 1 0 0 0 2 3 3 3 0 1 1 1 0 0 0 1 1 0 0 1 0 0 1 0 0 1 0 0 1 0</td><td>Blk 0 0 0 0 0 0 0 0 0 0 0 0 0 0 0 0 0 0 0</td><td>2 3 5 5 5 5 5 1 0 0 0 0 0 0 0 0 0 0 0 0 0</td><td>4 4 4 4 4 4 4 7 7 7 7 7 7 7 7 7 7 7 7 7</td></t<>	VS Flori m at T: 3-3 3-3 0-2-5 0-0 0-0 0-0 1-2 7-12 7-12 7-13 3% Gar FT-FTA FT-FTA 2-2 0-0 1-3 1-2 0-0 0-0 1-3 2-2 0-0 0-0 0-0 0-0 0-0 0-0 0-0	VA GT Totals Fi da St. allahass Reboun Off Def 0 5 0 2 0 3 0 2 0 2 0 3 0 2 0 2 0 3 0 2 0 2 0 3 0 2 0 1 0 1 0 0 0 0 1 0 0 0 0 1 0 0 0 0	nal S ds Tot 5 2 2 5 0 2 2 5 0 2 2 5 0 2 2 5 0 0 1 2 5 8 39 5 8 ds Tot 0 0 1 2 5 3 9 5 8 ds 7 0 2 2 1 0 0 1 2 5 5 0 2 2 1 0 0 1 0 1 0 1 0 1 0 1 0 1 0 1 0	22 26 Since statistic FL PF 3 3 0 1 1 5 8% 0 0 0 0 0 0 0 2 1 5 8% 1 1 0 0 1 1 5 8% 1 0 0 1 1 1 0 0 1 1 1 0 0 1 1 1 0 0 1 1 1 0 0 1 1 1 0 0 1 1 1 0 0 1 1 1 0 0 1 1 1 0 0 0 0 0 0 0 0 0 0 0 0 0	4 4 17 correct in the sead of	A ed - : angee A 0 1 4 3 3 0 0 2 0 0 0 1 1 4 3 3 0 0 2 0 0 0 1 1 4 3 3 0 0 2 0 0 0 1 1 4 3 3 0 0 0 1 1 4 3 3 0 0 0 1 1 4 3 3 0 0 0 0 1 1 4 3 3 0 0 0 0 0 0 0 0 0 0 0 0 0	4 3 2 timm d - 4 4 3 3 3 0 1 1 1 0 0 0 2 3 3 3 0 1 1 1 0 0 0 1 1 0 0 1 0 0 1 0 0 1 0 0 1 0	Blk 0 0 0 0 0 0 0 0 0 0 0 0 0 0 0 0 0 0 0	2 3 5 5 5 5 5 1 0 0 0 0 0 0 0 0 0 0 0 0 0	4 4 4 4 4 4 4 7 7 7 7 7 7 7 7 7 7 7 7 7
ast f A lee <i>Y i i i i i i i i i i</i>	G - VA 2nd-00:49, GT 2nd st lead - VA by 8 2nd-03: d for 13:32. GT led for 23:	1-01:07. 5.5 GT by 12 51. Game Official 02 1-2 ACC f f g g g g g g g g g g g g g	5 1st-09:16 was tied f Basketball YI/15/21 Total FG-FGA 3-7 2-6 5-7 0-4 5-7 0-4 5-7 0-4 5-7 0-4 5-7 0-4 1-3 0-0 0-0 0-0 0-0 0-0 0-0 0-0 0-0 0-1 2-4 1-3 0-1 2-4 5-7 2-6 5-7 2-6 5-7 0-4 5-7 2-6 5-7 2-4 5-10 0-1 2-4 5-7 2-6 5-7 5-7 5-7 5-7 5-7 5-7 5-7 5-7 5-7 5-7	Ig 5. or 02:37. Box Scor rginia 7:00 p 3-Ptr FG-FGA 2-5 0-3 3-7 0-1 0-1 0-1 0-2 324 9-230. 12 12 12 3-Ptr FG-FGA 1-2 0-0 0-2 3-Ptr FG-FGA 1-2 0-1 1-3 1-2 0-0 0-1 1-1 1-2 0-0 1-1 1-1 1-2 0-0 1-3-24	FT-FTA 3-3 0-0 2-5 0-0 0-0 1-2 7-12 3% 3% Gar 3% 6ar 2-20 0-0 1-2 7-12 3% Gar 3% Gar 2-2 0-0 1-3 2-2 0-0 0-0 1-3 2-2 0-0 0-0 0-0 0-0 0-0 0-0 0-1 1-3 2-2 0-0 0-0 0-0 0-0 0-0 0-0 0-0 0-0 0-0 0-0 0-0 0-0 0-0	VA GT Totals Fi da St. allahass Reboun Off Def 0 5 0 2 0 3 0 2 0 2 0 3 0 2 0 2 0 3 0 2 0 2 0 3 0 2 0 1 0 1 0 0 0 0 1 0 0 0 0 1 0 0 0 0	nal Si accept Tot 5 2 3 2 2 2 5 0 2 2 1 0 0 0 1 2 2 5 6 0 0 0 1 2 2 5 3 3 2 2 2 2 1 0 0 0 1 2 2 5 5 0 0 0 1 2 2 3 3 2 5 0 0 0 1 1 0 0 1 1 2 3 3 2 5 0 0 0 1 1 0 0 0 1 1 1 0 0 0 1 1 1 0 0 0 1 1 1 0 0 0 1 1 1 0 0 1 1 0 0 1 1 0 0 0 1 1 1 0 0 0 1 1 1 0 0 0 1 1 1 0 0 0 1 1 2 2 3 0 0 0 0 1 1 0 0 0 1 1 2 2 3 0 0 0 0 1 1 0 0 0 0 0 1 1 2 2 3 0 0 0 0 0 1 1 2 2 3 0 0 0 0 0 1 1 1 0 0 0 0 0 0 0 0	22 26 statistic FL PF 3 3 0 0 1 1 5 8% 1% 3% PF 2 1 0 0 2 0 0 0 2 1 5 8% 1% 3% 0 0 0 0 0 0 0 0 0 0 0 0 0	4 4 17 20 20 20 20 20 20 20 20 20 20 20 20 20	A ed - : angee A 0 1 4 3 3 0 0 2 0 0 0 1 1 4 3 3 0 0 2 0 0 0 1 1 4 3 3 0 0 2 0 0 0 1 1 4 3 3 0 0 0 1 1 4 3 3 0 0 0 1 1 4 3 3 0 0 0 0 1 1 4 3 3 0 0 0 0 0 0 0 0 0 0 0 0 0	4 3 2 timm d - 4 7 7 2 3 3 0 1 1 0 0 1 0 0 1 0 0 0 0 1 1 0 0 0 0	Blk 00 200110000000000000000000000000000000	Stl 1 Stl 1 1 0 0 0 0 0 0 0 0 0 0 0 0 0	4 4 4 4 4 4 4 7 7 7 7 7 7 7 7 7 7 7 7 7

Officials: John Gaffney, Jeffrey Anderson, Ron Groover Technical fouls: Virginia-None. Florida St.-None. Attendance: 2950 2020-21 Men's Basketball. Round: 0. Florida St. vs Virginia. Played at Donald

Score by periods	1st	2nd	Total		In	Off	2nd	Fast
Virginia	25	35	60	Points	Paint	T/O	Chance	Break
Florida St.	45	36	81	VA FS	20 20	4 21	11	13



4CC

Official Basketball Box Score - Game Totals -- Final Statistics North Carolina vs Virginia 02/13/21 6:00 pm at Charlottesville, VA

North Carolina 48 • 12-7,7-5 ACC

## Player		Total	3-Ptr		кег	oun	as							
## Player					1		_ 1		I				I	
		FG-FGA	FG-FGA	FT-FTA	Off		Tot		TP			Blk	Stl	Min
05 Armando Bacot	f	3-7	0-0	1-3	2	8	10	3	7	2	0	1	0	24
15 Garrison Brooks	f	2-7	0-0	1-2	1	5	6	2	5	1	1	0	0	24
01 Leaky Black	g	0-4	0-3	0-0	1	2	3	2	0	1	0	0	0	19
02 Caleb Love	q	2-9	0-3	0-0	1	4	5	2	4	3	1	0	1	25
24 Kerwin Walton	q	3-7	2-6	0-0	0	1	1	0	8	0	1	0	1	26
00 Anthony Harris	3	0-1	0-1	1-2	0	0	0	2	1	0	1	0	1	11
03 Andrew Platek		0-1	0-1	0-0	0	0	õ	1	0	1	0	0	0	13
04 RJ Davis		3-8	0-2	0-0	1	Ő	1	2	6	0	2	0	2	24
11 Day'Ron Sharpe		3-8	0-0	0-1	2	5	7	1	6	3	1	1	1	19
13 Walker Kessler		3-5	0-0	3-4	2	3	5	3	9	0	0	0	0	11
22 Walker Miller		0-0	0-0	0-0	0	1	1	0	ő	0	Ő	ŏ	ŏ	1
25 Creighton Lebo		1-1	0-0	0-0	0	0	0	0	2	0	0	0	0	1
34 Duwe Farris		0-0	0-0	0-0	0	0	0	0	Ó	0	0	0	0	1
34 Duwe Farns 35 Ryan McAdoo		0-0	0-0	0-0	0	0	0	0	0	0	0	0	0	1
		0-0	0-0	0-0	2	-		0	0	0	-	0	0	1
Team		20 50	2.16	6 1 2	12	0	2	10	48	11	1 8	2	c	200
Totals		20-58	2-16	6-12	12	29	41	18	48	11	8	2	6	200
FG % 1st Half: 8-32 25.0 3FG % 1st Half: 0-9 0.0 FT % 1st Half: 2-5 40.0 Virginia 60 • 15-3,11)% 2nd)% 2nd	d half: 4	-7 28.6 -7 57.1	5% Gan	ne: 2 ne: 2 ne: 0	2-16 5-12	12 50	.5% .5% .0%						Deadball ebounds 4
		Total	3-Ptr		Reb	oun	ds							
## Player		FG-FGA	FG-FGA	FT-FTA	Off	Def	Tot	PF	TP	Α	то	Blk	Stl	Min
0 Sam Hauser	f	5-14	4-6	3-4	2	3	5	1	17	2	1	0	1	36
30 Jav Huff	f	6-10	3-5	3-5	2	10	12	1	18	0	0	4	0	34
0 Kihei Clark		2-8	0-3	2-4	0	2	2	1	6	5	4	0	0	34
2 Reece Beekman	g	0-3	0-3	1-2	0	8	8	2	1	7	1	1	1	32
25 Trey Murphy III	g	4-5	2-3	2-2	0	0	0	2	12	1	0	0	2	25
1 Jabri Abdur-Rahim	g	0-0	0-0	0-0	0	0	0	0	0	0	0	0	0	1
13 Casev Morsell		1-3	0-0	0-0	0	1	1	2	2	0	0	0	0	8
13 Kadin Shedrick		0-0	0-0	0-0	0	0	0	3	0	0	0	0	0	6
22 Francisco Caffaro		0-0	0-0	1-2	1	1	2	1	1	0	0	0	0	3
					0	0	2	0	0	0	-		0	
33 Carson McCorkle		0-0	0-0	0-0			2				0	0		1
53 Tomas Woldetensae		1-5	1-4	0-0	0	2		1	3	1	0	0	0	20
Team		10.10	10.00	10.10	1	1	2		60			5		200
Totals		19-48	10-22	12-19	6	28	34	14	60	16	6	5	4	200
FG % 1st Half: 9-24 37.5 3FG % 1st Half: 6-12 50.0 FT % 1st Half: 3-6 50.0	0% 2nd	d half: 10 d half: 4- d half: 9-	10 40.0	0% Gan	ne: 1 ne: 1 ne: 1	0-22	45	.5%						Deadball ebounds 1
Officials: Earl Walton,Pat Dris Technical fouls: North Carolin Attendance: 250 2020-21 Men's Basketball. Ro	a-None. und: 0.	Virginia-N North Car	olina vs V	'irginia. Pl	ayed	at Jo	hn							
Score by periods	1st		otal					In	0		2nd		ist	
North Carolina	18	30 4	18			Point	s	Paint	T/			e Br		Bench
Virginia	27	33 6	50			NC VA		28 12	8		13 6		5 5	24 6
						10		12	5		0		-	0
									core ti					

4C(



KIHEI CLARK

Guard • 5-9 • 160 Junior Woodland Hills, Calif. • Taft Charter

2020-21 HIGHLIGHTS

- Named to Naismith Defensive Player of the Year Watch List
- All-ACC Preseason Second Team
- Bob Cousy Award Watch List
- Scored 14 points, going 9-for-12 from the free throw line, vs. Kent State (12/4/20)
- Scored six points, dished out four assists and had a steal vs. William & Mary (12/22/20)
- Had 19 points and added four assists vs. Gonzaga (12/26/20)
- Tied season high with 19 points, five assists and three rebounds at Notre Dame (12/30/20)

 \bullet Scored 10 points and played all 40 minutes vs. Wake Forest (1/6/21)

• Scored 12 points with three rebounds and three assists at Boston College (1/9/21)

Had 12 points and six assists vs. Notre Dame (1/13/21)
Finished with 12 points and five assists at Clemson (1/16/21)

- Made game-winning basket and had eight assists vs. Georgia Tech (1/23/21)
- Dished out season-high nine assists vs. Syracuse (1/25/21)
 Scored 11 points, hitting a season high three 3-pointers, at Virginia Tech (1/30/21)
- Had 11 points and eight assists vs. Pitt (2/6/21)

2019-20 13-13

467-35.9

TOTAL 51-41 1664-32.6 148-379 .391

53-118 .449

12-39

47-137

.308

.343

15-24

84-105

• Scored 14 points, matched a career high with four 3-pointers, and had six assists at Georgia Tech (2/10/21)

2020-2	1 G	AN	ЛE	-B`	Y-(GΑ	N	1E					
Opponent	GP-GS	FG	3FG	FT	- 0-D	Reb	A	TO	Blk	Stl	PF	Min	Pts
Towson	1-1	3-6	0-0	1-1	0-0	0	3	1	0	0	1	26	7
San Francisco	2-2	1-5	0-2	7-10	0-2	2	2	3	0	1	2	32	9
Saint Francis	3-2	0-2	0-1	0-0	0-0	0	3	3	0	0	2	15	0
Kent State	4-2	2-4	1-1	9-12	0-1	1	3	1	0	0	1	38	14
William & Mary	5-3	3-6	0-1	0-0	2-2	2	4	1	0	2	1	34	6
Gonzaga	6-4	7-14	1-3	4-4	0-2	2	4	6	0	0	1	33	19
Notre Dame	7-5	7-12	2-4	3-6	0-3	3	5	0	0	0	0	38	19
Wake Forest	8-6	5-8	0-1	0-0	0-1	1	3	3	0	2	2	40	10
Boston College	9-7	6-8	0-0	0-0	0-3	3	3	1	0	0	0	40	12
Notre Dame	10-8	5-11	1-3	1-1	0-1	1	6	1	0	0	2	37	12
Clemson	11-9	5-7	0-2	2-2	0-0	0	5	0	0	1	0	27	12
Georgia Tech	12-10	1-10	0-3	0-0	1-2	3	8	3	0	0	1	33	2
Syracuse	13-11	2-6	0-1	0-0	1-3	4	9	2	0	2	0	36	4
Virginia Tech	14-12	4-13	3-6	0-0	1-1	2	0	2	0	1	0	34	11
NC State	15-13	2-3	1-2	3-4	0-2	2	6	3	0	2	3	36	8
Pitt	16-14	4-12	1-6	2-2	0-1	1	8	4	0	0	3	37	11
Georgia Tech	17-15	5-13	4-8	0-0	1-2	3	6	1	0	0	1	38	14
North Carolina	18-16	2-8	0-3	2-4	0-2	2	5	4	0	0	1	34	6
Florida State	19-17	5-7	0-0	2-5	0-3	3	4	3	0	1	0	37	12

CAREER HIGHS Points 23 at Louis

Points	23 at Louisville (2/8/20)
FGs	8 at Louisville (2/8/20)
3FGs	4, 2x - last at Georgia Tech (2/10/21)
FTs	9 vs. Kent State (12/4/20)
Rebounds	11 at Syracuse (11/6/19)
Assists	13 vs. Navy (12/29/19)
Turnovers	9 at Florida State (1/15/20)
Blocks	1, 3x - last at Purdue (12/4/19)
Steals	3, 6x - last at Georgia Tech (1/18/20)
Minutes	45, 2x - last vs. Notre Dame (2/11/20)

SEASON HIGHS

Points	19, 2x - last at Notre Dame (12/30/20)
FGs	7, 2x - last at Notre Dame (12/30/20)
3FGs	4 at Georgia Tech (2/10/21)
FTs	9 vs. Kent State (12/4/20)
Rebounds	4 vs. Syracuse (1/25/21)
Assists	9 vs. Syracuse (1/25/21)
Turnovers	6 vs. Gonzaga (12/26/20)
Blocks	-
Steals	2, 4x - last at NC State (2/3/21)
Minutes	40, 2x - last at Boston College (1/9/21)

CAREE	R STAT	ISTICS														
Year	G-GS	Min-Avg.	FG-FGA	Pct.	3FG-3FGA	Pct.	FT-FTA	Pct.	Off-Def.	Reb-Avg.	PF-DQ	Ast	то	Blk	Stl	Pts-Avg
2018-19	38-20	1018-26.8	55-157	.350	29-85	.341	33-40	.825	16-73	89-2.3	52-0	97	39	0	28	172-4.5
2019-20	30-30	114-37.1	105-280	.375	36-96	.375	78-89	.876	11-114	125-4.2	54-0	177	105	3	37	324-10.8
2020-21	19-17	645-33.9	69-155	.445	14-47	.298	36-51	.706	4-31	35-1.8	21-0	87	42	0	12	188-9.9
TOTAL	87-67	2777-31.9	229-592	.387	79-228	.346	147-180	.817	31-218	249-2.9	127-0	360	186	3	77	684-7.9
CAREE	RACC	STATISTICS	5													
Year	G-GS	Min-Avg.	FG-FGA	Pct.	3FG-3FGA	Pct.	FT-FTA	Pct.	Off-Def.	Reb-Avg.	PF-DQ	Ast	то	Blk	Stl	Pts-Avg
2018-19	18-8	433-24.1	21-62	.339	13-35	.371	7-9	.778	7-30	37-2.1	19-0	38	16	0	11	62-3.4

.625

.800

4-24

18-131

28-2.2

149-2.9

13-0

68-0

68

224

27

117

0

0

9

50

133-10.2

427-8.4



2 REECE BEEKMAN

Guard • 6-3 • 174 Freshman Baton Rouge, La. • Scotlandville Magnet

2020-21 HIGHLIGHTS

- Made collegiate debut against Towson (11/25/20)
- Scored 11 points vs. San Francisco (11/27/20)
- Made first career start and tallied four assists and three steals vs. Saint Francis (12/1/20)
- Scored six points with four assists vs. William & Mary (12/22/20)
- Recorded career-highs in points (12) and steals (5) vs. Wake Forest (1/6/21)
- · Scored seven points with three steals, three assists and four rebounds vs. Notre Dame (1/13/21)
- Had eight points with career highs in rebounds (5) and assists (6) at Clemson (1/16/21)
- Scored 10 points with five rebounds and five assists vs. Syracuse (1/25/21)

• Had eight points, five rebounds and two blocks at NC State (2/3/21)

• Tallied seven points and matched career highs in rebounds (5) and blocks (2) at Georgia Tech (2/10/21)

• Recorded career highs in rebounds (8) and assists (7) vs. North Carolina (2/13/21)

2020-2	1 G	٨ſ	ИE	- B `	Y-(GΑ	N	1E					
Opponent	GP-GS	FG	3FG	FT	0-D	Reb	A	TO	Blk	Stl	PF	Min	Pts
Towson	1-0	1-3	1-1	0-0	0-2	2	2	0	0	2	1	20	3
San Francisco	2-0	5-6	1-1	0-0	0-4	4	0	0	1	0	4	27	11
Saint Francis	3-1	1-3	0-1	0-0	0-2	2	4	0	0	3	0	22	2
Kent State	4-2	2-4	0-2	0-0	0-3	3	0	2	0	2	2	31	4
William & Mary	5-2	3-6	0-1	0-0	0-2	2	4	0	0	1	0	11	6
Gonzaga	6-3	1-2	1-1	0-2	0-2	2	4	3	0	0	2	29	3
Notre Dame	7-3	0-2	0-1	0-0	0-1	1	0	1	0	1	1	13	0
Wake Forest	8-4	4-8	1-3	3-4	0-1	1	3	2	0	5	0	37	12
Boston College	9-5	0-4	0-2	4-4	0-3	3	3	0	0	0	1	37	4
Notre Dame	10-6	2-5	1-2	2-2	1-3	4	3	2	0	3	4	36	7
Clemson	11-7	4-7	0-1	0-0	1-4	5	6	1	0	2	0	29	8
Georgia Tech	12-8	2-5	0-0	2-2	0-5	5	3	1	1	1	2	39	6
Syracuse	13-9	2-3	1-1	5-6	1-4	5	5	2	0	2	1	34	10
Virginia Tech	14-10	0-5	0-3	1-2	0-1	1	3	1	0	0	1	33	1
NC State	15-11	2-3	0-0	4-5	0-5	5	1	3	2	0	0	37	8
Pitt	16-12	1-4	1-2	1-2	0-0	0	2	0	0	2	3	27	4
Georgia Tech	17-13	3-7	1-3	0-0	0-5	5	2	4	2	0	1	24	7
North Carolina	18-14	0-3	0-1	1-2	0-8	8	7	1	1	1	2	32	1
Florida State	19-15	0-4	0-1	0-0	0-2	2	3	0	1	0	1	30	0

CAREER/SEASON HIGHS Point

Points	12 vs. Wake Forest (1/6/21)
FGs	5 vs. San Francisco (11/27/20)
3FGs	1, 6x - last at Georgia Tech (2/10/21)
FTs	5 vs. Syracuse (1/25/21)
Rebounds	8 vs. North Carolina (2/13/21)
Assists	7 vs. North Carolina (2/13/21)
Turnovers	4 at Georgia Tech (2/10/21)
Blocks	2, 2x - last at Georgia Tech (2/10/21)
Steals	5 vs. Wake Forest (1/6/21)
Minutes	39 vs. Georgia Tech (1/23/21)

CAREE	R STAT	ISTICS														
Year	G-GS	Min-Avg.	FG-FGA	Pct.	3FG-3FGA	Pct.	FT-FTA	Pct.	Off-Def.	Reb-Avg.	PF-DQ	Ast	то	Blk	Stl	Pts-Avg
2020-21	19-15	548-28.8	33-84	.393	8-27	.296	23-31	.742	3-57	60-3.2	26-0	55	23	8	25	97-5.1
TOTAL	19-15	548-28.8	33-84	.393	8-27	.296	23-31	.742	3-57	60-3.2	26-0	55	23	8	25	97-5.1
CAREE	R ACC S	STATISTICS	5													
CAREE Year	R ACC S	STATISTICS Min-Avg.		Pct.	3FG-3FGA	Pct.	FT-FTA	Pct.	Off-Def.	Reb-Avg.	PF-DQ	Ast	то	Blk	Stl	Pts-Avg
				Pct. .333	3FG-3FGA 5-20	Pct. .250	FT-FTA 23-29	Pct. .793	Off-Def. 3-42	Reb-Avg. 45-3.5	PF-DQ 17-0	Ast 41	TO 18	Blk 7	Stl 17	Pts-Avg 68-5.2



4 JUSTIN MCCOY

Forward • 6-8 • 221 Sophomore Cary, N.C. • Panther Creek

2020-21 HIGHLIGHTS

 Scored career-high 11 points and career-best six rebounds against San Francisco (11/27/20) • Picked up career-high two steals vs. Saint Francis (12/1/20) • Had five points vs. Gonzaga (12/26/20)

- Scored six points and matched career high with six
- rebounds at Notre Dame (12/30/20) • Had six points and five rebounds off the bench vs. Wake Forest (1/6/21)
- Scored five points in six minutes at Florida State (2/15/21)

2020-2	1 G	A٨	ΛE·	- B `	Y-(GΑ	N	1E					
Opponent	GP-GS	FG	3FG	FT	0-D	Reb	A	T0	Blk	Stl	PF	Min	Pts
Towson	1-1	1-4	0-0	0-0	0-5	5	3	0	0	0	0	22	2
San Francisco	2-2	4-8	1-2	2-2	0-6	6	1	1	0	0	1	18	11
Saint Francis	3-3	2-3	0-0	3-3	1-1	2	1	2	0	2	1	19	7
Kent State	4-4	0-1	0-0	0-0	0-2	2	1	1	0	0	2	11	0
William & Mary	5-4	1-3	0-2	1-2	0-1	1	1	0	0	0	1	7	3
Gonzaga	6-4	1-2	1-2	2-2	0-2	2	0	0	0	0	0	8	5
Notre Dame	7-4	3-5	0-1	0-0	3-3	6	1	0	0	0	4	10	6
Wake Forest	8-4	3-4	0-0	0-0	2-3	5	0	0	0	0	2	14	6
Boston College	9-4	1-5	0-0	0-0	1-3	4	0	0	0	0	2	9	2
Notre Dame	DNP												
Clemson	10-4	0-2	0-0	0-0	1-0	1	0	0	0	0	0	5	0
Georgia Tech	DNP												
Syracuse	11-4	0-0	0-0	0-0	0-0	0	0	0	0	0	0	2	0
Virginia Tech	12-4	1-1	0-0	0-0	0-2	2	0	0	0	0	1	4	2
NC State	13-4	0-0	0-0	0-0	0-1	1	0	0	0	0	0	2	0
Pltt	DNP												
Georgia Tech	DNP												
North Carolina	DNP												
Florida State	14-4	2-4	1-1	0-0	2-0	2	0	0	0	0	0	6	5

CAREER HIGHS

Points	11 vs. San Francisco (11/27/20)
FGs	4 vs. San Francisco (11/27/20)
3FGs	1, 2x - last vs. Gonzaga (12/26/20)
FTs	3 vs. Saint Francis (12/1/20)
Rebounds	6, 2x - last at Notre Dame (12/30/20)
Assists	3 vs. Towson (11/25/20)
Turnovers	2 vs. Saint Francis (12/1/20)
Blocks	1 vs. Vermont (11/19/19)
Steals	2 vs. Saint Francis (12/1/20)
Minutes	22 vs. Towson (11/25/20)

Points	11 vs. San Francisco (11/27/20)
FGs	4 vs. San Francisco (11/27/20)
3FGs	1, 3x - last at Florida State (2/15/21)
FTs	3 vs. Saint Francis (12/1/20)
Rebounds	6, 2x - last at Notre Dame (12/30/20)
Assists	3 vs. Towson (11/25/20)
Turnovers	2 vs. Saint Francis (12/1/20)
Blocks	1 vs. Vermont (11/19/19)
Steals	2 vs. Saint Francis (12/1/20)
Minutes	22 vs. Towson (11/25/20)

CAREE	R STAT	ISTICS														
Year	G-GS	Min-Avg.	FG-FGA	Pct.	3FG-3FGA	Pct.	FT-FTA	Pct.	Off-Def.	Reb-Avg.	PF-DQ	Ast	то	Blk	Stl	Pts-Avg
2019-20	14-0	103-7.4	5-13	.385	0-0	.000	4-6	.667	5-10	15-1.1	11-0	1	3	1	1	14-1.0
2020-21	14-4	137-9.8	19-42	.452	3-8	.375	8-9	.889	10-29	39-2.8	14-0	8	4	0	2	49-3.5
TOTAL	28-4	240-8.6	24-55	.436	3-8	.375	12-15	.800	15-39	54-1.9	25-0	9	7	1	3	63-2.3
CAREE		STATISTIC	5													
			-	Pct	356-3564	Pct	ετ.ετα	Pct	Off-Def	Reh-Ava	PE-DO	Act	то	BIL	S+I	Pts-Ava
Year	G-GS	Min-Avg.	FG-FGA	Pct.			FT-FTA	Pct.	Off-Def.	Reb-Avg.	PF-DQ	Ast	TO	Blk	Stl	Pts-Avg
			-	Pct. .000	3FG-3FGA 0-0	Pct. .000	FT-FTA 4-6	Pct. .667	Off-Def. 4-3	Reb-Avg. 7-1.2	PF-DQ 6-0	Ast 1	TO	Bik 0	Stl	Pts-Avg 4-0.7
Year	G-GS	Min-Avg.	FG-FGA									Ast 1 1	TO 1 0	Bik 0 0	Stl 1 0	



O SAM HAUSER

Forward • 6-8 • 218 Redshirt Senior Stevens Point, Wis. • SPASH/Marquette

2020-21 HIGHLIGHTS

Wooden Midseason Watch List

- Naismith, Wooden and NABC National Player of the Watch List
- All-ACC Preseason First Team
- Julius Erving Award Watch List
- Named ACC Player of the Week (Feb. 8)
- Scored season-high 19 points in UVA debut vs. Towson (11/25/20)
- Tied for team-high with 18 points, added seven rebounds and a season-high four assists vs. Kent State (12/4/20)
- Had first double-double (13 points, 10 rebounds) as a
- Cavalier and added four assists at Notre Dame (12/30/20)

• Recorded second-straight double-double with team-high 16 points and 11 rebounds vs. Wake Forest (1/6/21)

• Had third consecutive double-double with 17 points and 10 rebounds at Boston College (1/9/21)

• Scored 15 points with team-high nine rebounds vs. Notre Dame (1/13/21)

• Hit season-high four 3-pointers to score 14 points with eight rebounds at Clemson (1/16/21)

• Scored 22 points with four 3-pointers and had team-high six rebounds vs. Georgia Tech (1/23/21)

• Matched career high with seven 3-pointers for 21 points vs. Syracuse (1/25/21)

• Scored 18 points, making 6-of-6 free throws, at NC State (2/3/21)

• Had season-high 23 points, going 8-for-9 from the floor, and added six rebounds vs. Pitt (2/6/21)

• Recorded team-high 10 rebounds, adding eight points and season-high five assists at Georgia Tech (2/10/21)

• Scored 17 points, going 4-for-6 beyond the arc, vs. North

Carolina (2/13/21)

13-13 463-35.6

75-148 .507

35-76

.461

20-24

TOTAL

2020-2	1 G	A	ME	- B `	Y-(GΑ	N	1Ε					
Opponent	GP-GS	FG	3FG	FT	0-D	Reb	A	T0	Blk	Stl	PF	Min	Pts
Towson	1-1	7-9	3-3	2-2	4-4	8	3	2	0	0	0	26	19
San Francisco	2-2	5-11	0-3	0-0	0-6	6	0	3	1	0	1	34	10
Saint Francis	3-3	5-7	1-3	0-0	0-6	6	0	0	0	0	1	18	11
Kent State	4-4	7-14	3-7	1-2	2-5	7	4	2	1	0	1	41	18
William & Mary	5-5	3-7	3-7	0-0	1-2	3	2	1	0	0	0	35	9
Gonzaga	6-6	3-11	0-4	4-4	1-4	5	1	1	0	1	1	33	10
Notre Dame	7-7	5-13	3-8	0-0	2-8	10	4	1	0	0	1	38	13
Wake Forest	8-8	7-13	1-6	1-2	1-10	11	3	0	0	1	0	35	16
Boston College	9-9	7-16	2-6	1-2	2-8	10	1	2	0	2	2	36	17
Notre Dame	10-10	6-13	1-4	2-2	0-9	9	1	0	0	0	2	36	15
Clemson	11-11	5-7	4-5	0-0	0-8	8	2	2	1	1	0	29	14
Georgia Tech	12-12	9-12	4-5	0-1	0-6	6	0	2	1	1	1	35	22
Syracuse	13-13	7-16	7-13	0-0	1-6	7	3	1	1	1	3	38	21
Virginia Tech	14-14	4-10	2-7	0-0	2-3	5	1	0	0	1	3	34	10
NC State	15-15	5-11	2-6	6-6	2-3	5	1	1	0	0	2	38	18
Pitt	16-16	8-9	3-4	4-4	0-6	6	1	1	0	0	2	38	23
Georgia Tech	17-17	4-7	0-1	0-0	0-10	10	5	1	0	1	1	40	8
North Carolina	18-18	5-14	4-6	3-4	2-3	5	2	1	0	1	1	36	17
Florida State	19-19	3-7	2-5	3-3	0-5	5	0	2	0	1	3	30	11

CAREER HIGHS

Points	31 at Georgetown (1/15/19)*
FGs	11 at Butler (1/12/18)*
3FGs	7, 3x - last vs. Syracuse (1/25/21)
FTs	7 at Georgetown (1/15/19)*
Rebounds	14 vs. Wisconsin (12/8/18)*
Assists	8 vs. Xavier (12/27/17)*
Turnovers	4, 2x - last vs. VCU (11/20/17)*
Blocks	3, 2x - last vs. Xavier (2/18/17)*
Steals	4, 2x - last vs. Georgetown (3/9/19)*
Minutes	42, 2x - last at Creighton (1/9/19)*
*at Marquette	

SEASON HIGHS

Points	23 vs. Pitt (2/6/21)
FGs	9 vs. Georgia Tech (1/23/21)
3FGs	7 vs. Syracuse (1/25/21)
FTs	6 at NC State (2/3/21)
Rebounds	11 vs. Wake Forest (1/6/21)
Assists	5 at Georgia Tech (2/10/21)
Turnovers	3 vs. San Francisco (11/27/20)
Blocks	1, 5x - last vs. Syracuse (1/25/21)
Steals	2 at Boston College (1/9/21)
Minutes	41 vs. Kent State (12/4/20)

CAREE	R STAT	ISTICS														
Year	G-GS	Min-Avg.	FG-FGA	Pct.	3FG-3FGA	Pct.	FT-FTA	Pct.	Off-Def.	Reb-Avg.	PF-DQ	Ast	то	Blk	Stl	Pts-Avg
2016-17	32-28	847-26.5	97-205	.473	63-139	.453	24-29	.828	29-130	159-5.0	80-4	42	22	19	25	281-8.8
2017-18	35-35	1141-32.6	174-349	.499	95-195	.487	51-61	.836	35-165	200-5.7	73-1	100	42	16	35	494-14.1
2018-19	34-34	1137-33.4	173-377	.459	88-219	.402	73-79	.924	35-210	245-7.2	70-1	82	46	18	22	507-14.9
2020-21	19-19	650-34.2	105-207	.507	45-103	.437	27-32	.844	20-112	132-6.9	25-0	34	23	5	11	282-14.8
TOTAL	120-116	3775-31.5	548-1138	.482	291-656	.444	175-201	.871	119-617	736-6.1	248-6	258	133	58	93	1564-13.0
CAREE	R ACC S	STATISTIC	s													
Year	G-GS	Min-Avg.	FG-FGA	Pct.	3FG-3FGA	Pct.	FT-FTA	Pct.	Off-Def.	Reb-Avg.	PF-DQ	Ast	то	Blk	Stl	Pts-Avg
2020-21	13-13	463-35.6	75-148	.507	35-76	.461	20-24	.833	12-85	97-7.5	21-0	24	14	3	10	205-15.8

.833

12-85

97-7.5

21-0

24

14

3

10

205-15.8



13 CASEY MORSELL

Guard • 6-3 • 195 Sophomore Fort Washington, Md. • St. John's College

2020-21 HIGHLIGHTS

- Scored five points in season-opener vs. Towson (11/25/20)
- Had seven points vs. Saint Francis (12/1/20) Scored six points with one block and one steal vs. William & Mary (12/22/20)
- Had eight points vs. Gonzaga (12/26/20)
- Scored six points with two steals in a season-high 27 minutes at Notre Dame (12/30/20)
- Scored season-high 15 points, going 3-of-3 from 3-point range, with four rebounds vs. Notre Dame (1/13/21)
- Had nine points and matched season-high with four rebounds in season-high 28 mintues vs. Georgia Tech (1/23/21)
- Scored seven points in seven minutes vs. Syracuse (1/25/21)

Annonant	GP-GS	EG	3FG	FT	0-D	Reb	Α	TO	Blk	C+I	DE	Min	Dtc
Opponent T													
Towson	1-1	2-6	1-3	0-0	2-2	4	2	0	0	2	1	18	5
San Francisco	2-2	2-5	0-0	0-0	1-0	1	0	1	1	0	0	13	4
Saint Francis	3-2	3-6	1-3	0-0	0-0	0	2	1	0	0	1	15	7
Kent State	4-2	1-2	0-0	2-2	0-0	0	1	0	0	0	1	11	4
William & Mary	5-2	3-6	0-2	0-0	0-2	2	0	1	1	1	0	14	6
Gonzaga	6-2	3-6	0-3	2-2	0-1	1	0	2	0	0	2	18	8
Notre Dame	7-3	2-9	1-3	1-2	0-2	2	1	0	1	2	3	27	6
Wake Forest	DNP												
Boston College	DNP												
Notre Dame	8-3	6-7	3-3	0-0	0-4	4	0	0	0	0	2	24	15
Clemson	9-3	2-5	1-3	0-0	1-0	1	0	0	0	0	0	22	5
Georgia Tech	10-3	4-8	1-3	0-0	0-4	4	1	0	0	0	2	28	9
Syracuse	11-3	3-5	1-3	0-0	0-2	2	0	1	0	0	0	7	7
Virginia Tech	12-3	2-7	0-4	0-0	0-1	1	2	0	0	1	1	25	4
NC State	13-3	0-3	0-0	0-0	0-0	0	1	2	0	1	1	12	0
Pitt	14-3	0-2	0-1	0-0	0-0	0	0	1	0	0	0	10	0
Georgia Tech	15-3	0-1	0-1	0-0	0-0	0	0	1	0	0	0	2	0
North Carolina	16-3	1-3	0-0	0-0	0-1	1	0	0	0	0	2	8	2
Florida State	17-3	1-3	0-1	1-2	1-1	2	2	1	0	0	3	12	3

CAREER HIGHS

Points	19 vs. Arizona St. (11/24/19)
FGs	7 vs. Arizona St. (11/24/19)
3FGs	3 vs. Notre Dame (1/13/21)
FTs	4 vs. Arizona St. (11/24/19)
Rebounds	6 vs. UMass (11/23/19)
Assists	3 vs. UMass (11/23/19)
Turnovers	3 at Purdue (12/4/19)
Blocks	1, 4x - last at Notre Dame (12/30/20)
Steals	3 at North Carolina (2/15/20)
Minutes	38, 2x - last vs. Arizona St. (11/24/19)

SEASON HIGHS

Points	15 vs. Notre Dame (1/13/21)
FGs	6 vs. Notre Dame (1/13/21)
3FGs	3 vs. Notre Dame (1/13/21)
FTs	2, 2x - last vs. Gonzaga (12/26/20)
Rebounds	4, 3x - last vs. Georgia Tech (1/23/21)
Assists	2, 4x - last at Florida State (2/15/21)
Turnovers	2 vs. Gonzaga (12/26/20)
Blocks	1, 3x - last at Notre Dame (12/30/20)
Steals	2, 2x - last at Notre Dame (12/30/20)
Minutes	28 vs. Georgia Tech (1/23/21)

CAREE	R STAT	ISTICS														
Year	G-GS	Min-Avg.	FG-FGA	Pct.	3FG-3FGA	Pct.	FT-FTA	Pct.	Off-Def.	Reb-Avg.	PF-DQ	Ast	то	Blk	Stl	Pts-Avg
2019-20	30-13	654-21.8	46-166	.277	15-85	.176	12-14	.857	8-43	51-1.7	49-0	22	26	5	18	119-4.0
2020-21	17-3	266-15.6	35-84	.417	9-33	.273	6-8	.750	5-20	25-1.5	19-0	12	11	3	7	85-5.0
TOTAL	47-16	920-19.6	81-250	.324	24-118	.203	18-22	.818	13-63	76-1.6	68-0	34	37	8	25	204-4.3
CAREE	R ACC S	STATISTICS	5													
Voar	6-65	Min-Ava	FG-FGA	Pct	3EG-3EGA	Pct	FT-FTA	Pct	Off-Def	Reh-Ava	PF-DO	Δct	то	Blk	Sti	Pts-Ava

Year	G-GS	Min-Avg.	FG-FGA	Pct.	3FG-3FGA	Pct.	FT-FTA	Pct.	Off-Def.	Reb-Avg.	PF-DQ	Ast	то	Blk	Stl	Pts-Avg
2019-20	20-6	366-18.3	25-86	.291	9-42	.214	3-3	1.000	5-24	29-1.5	29-0	10	12	4	11	62-3.1
2020-21	11-1	177-16.1	21-53	.396	7-22	.318	2-4	.500	2-15	17-1.5	14-0	7	6	1	4	51-4.6
TOTAL	31-7	543-17.5	46-139	.331	16-64	.250	5-7	.714	7-39	46-1.5	43-0	17	18	5	15	113-3.6



21 KADIN SHEDRICK

Forward • 6-11 • 216 Redshirt Freshman Raleigh, N.C. • Holly Springs

2020-21 HIGHLIGHTS

Had two blocks in collegiate debut vs. Towson (11/25/20)
 Scored career-high 12 points with career-best eight

rebounds vs. Saint Francis (12/1/20) • Had 10 points and team-high seven rebounds vs. William &

Mary (12/22/20) • Grabbed four rebounds and had two assists vs. Gonzaga

(12/26/20)

• Missed eight games due to illness

2020-21 GAME-BY-GAME

GS FG 0 1-2 0 0-3 0 5-6 0 0-0 0 3-6 0 0-1 0 1-1	3FG 0-0 0-1 0-0 0-0 0-0 0-0	FT 0-0 2-2 0-2 4-5	0-0 1-2 4-4 0-0 5-2	Reb 0 3 8 0	A 1 0 0	TO 0 0 2	Blk 2 1 0	1 0 0	1 1 3	Min 10 8 18	Pts 2 0 12
0 0-3 0 5-6 0 0-0 0 3-6 0 0-1	0-1 0-0 0-0 0-0	0-0 2-2 0-2 4-5	1-2 4-4 0-0	3	0	0	1	0	1	8	0
) 5-6) 0-0) 3-6) 0-1	0-0 0-0 0-0	2-2 0-2 4-5	4-4 0-0	8	0	2	0	0	3		
0 0-0 0 3-6 0 0-1	0-0 0-0	0-2 4-5	0-0		-				-	18	12
) 3-6) 0-1	0-0	4-5		0	0	1	•	-			
0 -1			5-2		J	1	0	0	1	6	0
	0-0		J=Z	7	0	2	1	0	1	16	10
) 1-1		0-0	2-2	4	2	0	0	1	2	10	0
	0-0	0-0	0-1	1	0	1	0	0	0	4	2
) 1-2	0-0	0-0	0-0	0	0	0	0	0	0	3	2
Р											
Р											
Р											
Р											
Р											
Р											
Р											
Р											
0-0	0-0	0-0	0-0	0	0	0	0	0	0	2	0
0 0-0	0-0	0-0	0-0	0	0	0	0	0	3	6	0
0 0-0	0-0	0-0	0-1	1	0	0	0	0	2	5	0
	P P P P P P P D 0 0-0	P P P P P P P P 0 0.0-0 0.0-0	P P P P P P P P D 0-0 0-0 0-0 0 0-0 0-0 0-0	P P P P P P P P P P D 0-0 0-0 0-0 0-0 0-0 0 0-0 0-0 0-0 0-0	P P P P P P P P P P P P P 0 0-0 0-0 0-0 0-0 0 0 0-0 0-0 0-0 0-0 0	P P P P P P P P P P P P D 0 -0 0-0 0-0 0-0 0 0 0 0 0 0-0 0-0 0-0	P P P P P P P P P P P P P D 0 -0 0-0 0-0 0-0 0 0 0 0 0 0 0-0 0-0 0-	P P P P P P P P P P P P P P P P P P P	P P P P P P P P P P P P P P P P P P P	P P P P P P P P P P P P P P P P P P P	P P P P P P P P P P P P P P P P D 0-0 0-0 0-0 0-0 0 0 0 0 0 0 0 2 0 0-0 0-0 0-0 0-0 0 0 0 0 0 0 3 6

CAREER/SEASON HIGHS Points 12 vs. Saint Francis (12/1/2

Points	12 vs. Saint Francis (12/1/20)
FGs	5 vs. Saint Francis (12/1/20)
3FGs	-
FTs	4 vs. William & Mary (12/22/20)
Rebounds	8 vs. Saint Francis (12/1/20)
Assists	2 vs. Gonzaga (12/26/20)
Turnovers	2, 2x - last vs. William & Mary (12/22/20)
Blocks	2 vs. Towson (11/25/20)
Steals	1, 2x - last vs. Gonzaga (12/26/20)
Minutes	18 vs. Saint Francis (12/1/20)

CAREE	R STAT	ISTICS														
Year	G-GS	Min-Avg.	FG-FGA	Pct.	3FG-3FGA	Pct.	FT-FTA	Pct.	Off-Def.	Reb-Avg.	PF-DQ	Ast	то	Blk	Stl	Pts-Avg
2020-21	11-0	88-8.0	11-21	.524	0-1	.000	6-9	.667	12-12	24-2.2	14-0	3	6	4	2	28-2.5
TOTAL	11-0	88-8.0	11-21	.524	0-1	.000	6-9	.667	12-12	24-2.2	14-0	3	6	4	2	28-2.5
CAREE	RACC	STATISTICS	5													
Year	G-GS	Min-Avg.	FG-FGA	Pct.	3FG-3FGA	Pct.	FT-FTA	Pct.	Off-Def.	Reb-Avg.	PF-DQ	Ast	то	Blk	Stl	Pts-Avg
2020-21	5-0	20-4.0	2-3	.667	0-0	.000	0-0	.000	0-2	2-0.4	5-0	0	1	0	0	4-0.8
TOTAL	5-0	20-4.0	2-3	.667	0-0	.000	0-0	.000	0-2	2-0.4	5-0	0	1	0	0	4-0.8



22 FRANCISCO CAFFARO

Center • 7-0 • 244 Redshirt Sophomore El Trebo, Santa Fe, Argentina • NBA Global Academy

2020-21 HIGHLIGHTS

Played three minutes vs. Towson (11/25/20) and six minutes vs. Saint Francis (12/1/20)
Scored two points with two rebounds vs. William & Mary

• Scored two points with two redounds vs. william & Mary (12/22/20)

Had an assist vs. Gonzaga (12/26/20)

• Scored three points with one rebound and one assist vs. Notre Dame (1/13/21)

• Played in season-high 13 minutes at Clemson (1/16/21)

• Scored season-high four points with three rebounds vs. Georgia Tech (1/23/21)

• Grabbed two rebounds in three minutes vs. North Carolina (2/13/21)

2020-21 GAME-BY-GAME

Opponent	GP-GS	FG	3FG	FT	0-D	Reb	A	T0	Blk	Stl	PF	Min	Pts
Towson	1-0	0-0	0-0	0-0	0-1	1	0	0	0	0	0	3	0
San Francisco	DNP												
Saint Francis	2-0	0-1	0-0	0-0	0-0	0	0	0	0	0	2	6	0
Kent State	DNP												
William & Mary	3-0	0-0	0-0	2-2	1-1	2	0	0	0	0	1	4	2
Gonzaga	4-0	0-0	0-0	0-0	0-0	0	1	0	0	0	0	5	0
Notre Dame	DNP												
Wake Forest	DNP												
Boston College	5-0	0-0	0-0	0-0	0-0	0	0	0	0	0	1	3	0
Notre Dame	6-0	1-2	0-0	1-1	1-0	1	1	0	0	0	0	12	3
Clemson	7-0	1-1	0-0	0-0	2-0	2	0	3	0	0	4	13	2
Georgia Tech	8-0	1-1	0-0	2-2	2-1	3	0	0	0	0	0	9	4
Syracuse	9-0	1-2	0-0	0-1	1-1	2	0	0	0	0	0	8	2
Virginia Tech	10-0	0-0	0-0	0-0	0-2	2	0	2	0	0	3	5	0
NC State	11-0	0-0	0-0	0-0	0-0	0	0	0	0	0	0	5	0
Pitt	12-0	0-0	0-0	0-0	0-1	1	0	1	0	0	2	7	0
Georgia Tech	DNP												
North Carolina	13-0	0-0	0-0	1-2	1-1	2	0	0	0	0	1	3	1
Florida State	DNP												

CAREER HIGHS

Points	10 vs. North Carolina (12/8/19)
FGs	4 vs. North Carolina (12/8/19)
3FGs	-
FTs	2, 4x - last vs. Georgia Tech (1/23/21)
Rebounds	7 vs. North Carolina (12/8/19)
Assists	1, 2x - last vs. Notre Dame (1/13/21)
Turnovers	3 at Clemson (1/16/21)
Blocks	1, 3x - last at North Carolina (2/15/20)
Steals	1, 2x - last vs. Maine (11/27/19)
Minutes	21 vs. North Carolina (12/8/19)

Points	4 vs. Georgia Tech (1/23/21)
FGs	1, 3x - last vs. Georgia Tech (1/23/21)
3FGs	-
FTs	2, 2x - last vs. Georgia Tech (1/23/21)
Rebounds	3 vs. Georgia Tech (1/23/21)
Assists	1, 2x - last vs. Notre Dame (1/13/21)
Turnovers	3 at Clemson (1/16/21)
Blocks	-
Steals	-
Minutes	13 at Clemson (1/16/21)

CAREER STATISTICS																
Year	G-GS	Min-Avg.	FG-FGA	Pct.	3FG-3FGA	Pct.	FT-FTA	Pct.	Off-Def.	Reb-Avg.	PF-DQ	Ast	то	Blk	Stl	Pts-Avg
2019-20	20-2	152-7.6	9-17	.529	0-0	.000	10-15	.667	10-14	24-1.2	24-0	0	9	5	2	28-1.4
2020-21	13-0	83-6.4	4-7	.571	0-0	.000	6-8	.750	8-8	16-1.2	14-0	2	6	0	0	14-1.1
TOTAL	33-2	235-7.1	13-24	.542	0-0	.000	16-23	.696	18-22	40-1.2	38-0	2	15	5	2	42-1.3
CAREE	R ACC S	STATISTICS	5													
CAREE	R ACC S	STATISTICS Min-Avg.	FG-FGA	Pct.	3FG-3FGA	Pct.	FT-FTA	Pct.	Off-Def.	Reb-Avg.	PF-DQ	Ast	то	Blk	Stl	Pts-Avg
				Pct. .571	3FG-3FGA 0-0	Pct. .000	FT-FTA 9-13	Pct. .692	Off-Def. 6-12	Reb-Avg. 18-1.3	PF-DQ 17-0	Ast 0	TO	Blk 4	Stl 0	Pts-Avg 25-1.8
Year	G-GS	Min-Avg.	FG-FGA													



23 KODY STATTMANN

Guard • 6-7 • 200

Junior Cairns, Australia • St. Augustine's College

2020-21 HIGHLIGHTS

Sidelined for 15 games due to non-COVID-19 related cardiac issue

- Scored eight points in 12 minutes vs. Towson (11/25/20)
- Dished out two assists vs. Saint Francis (12/1/20)

• Returned to lineup, recording one block at Florida State (2/15/21)

2020-21 GAME-BY-GAME

Opponent	GP-GS	FG	3FG	FT	0-D	Reb	A	T0	Blk	Stl	PF	Min	Pts
Towson	1-0	4-5	0-1	0-0	0-2	2	0	0	0	0	1	12	8
San Francisco	2-0	1-3	0-0	0-0	0-1	1	0	0	0	1	0	7	2
Saint Francis	3-0	2-4	0-1	0-0	0-4	4	2	0	0	0	0	14	4
Kent State	DNP												
William & Mary	DNP												
Gonzaga	DNP												
Notre Dame	DNP												
Wake Forest	DNP												
Boston College	DNP												
Notre Dame	DNP												
Clemson	DNP												
Georgia Tech	DNP												
Syracuse	DNP												
Virginia Tech	DNP												
NC State	DNP												
Pitt	DNP												
Georgia Tech	DNP												
North Carolina	DNP												
Florida State	4-0	0-0	0-0	0-0	0-0	0	0	0	1	0	0	1	0

CAREER HIGHS

Points	11 at Boston College (1/7/20)
FGs	5 at Boston College (1/7/20)
3FGs	2 vs. Boston College (2/19/20)
FTs	4, 3x - last vs. JMU (11/10/19)
Rebounds	8 vs. Virginia Tech (1/4/20)
Assists	4 vs. Syracuse (1/11/20)
Turnovers	2, 3x - last at Purdue (12/4/19)
Blocks	3 vs. Columbia (11/16/19)
Steals	3 at North Carolina (2/15/20)
Minutes	39 at Boston College (1/7/20)

Points	8 vs. Towson (11/25/20)
FGs	4 vs. Towson (11/25/20)
3FGs	-
FTs	-
Rebounds	4 vs. Saint Francis (12/1/20)
Assists	2 vs. Saint Francis (12/1/20)
Turnovers	-
Blocks	1 at Florida State (2/15/21)
Steals	1 vs. Towson (11/25/20)
Minutes	14 vs. Saint Francis (12/1/20)

CAREER STATISTICS																
Year	G-GS	Min-Avg.	FG-FGA	Pct.	3FG-3FGA	Pct.	FT-FTA	Pct.	Off-Def.	Reb-Avg.	PF-DQ	Ast	то	Blk	Stl	Pts-Avg
2018-19	18-0	73-4.1	9-21	.429	4-15	.267	8-9	.889	2-9	11-0.6	8-0	2	5	0	1	30-1.7
2019-20	24-10	514-21.4	33-98	.337	14-52	.269	6-9	.667	10-48	58-2.4	24-0	16	21	10	9	86-3.6
2020-21	4-0	34-8.5	7-12	.583	0-2	.000	0-0	.000	0-7	7-1.8	1-0	2	0	1	1	14-3.5
TOTAL	46-10	621-13.5	49-131	.374	18-69	.261	14-18	.778	12-64	76-1.7	33-0	20	26	11	11	130-2.8
CAREE	R ACC S	STATISTICS	5													
CAREE	R ACC S	STATISTICS Min-Avg.	FG-FGA	Pct.	3FG-3FGA	Pct.	FT-FTA	Pct.	Off-Def.	Reb-Avg.	PF-DQ	Ast	то	Blk	Stl	Pts-Avg
				Pct. .400	3FG-3FGA 2-4	Pct. .500	FT-FTA 0-1	Pct. .000	Off-Def. 0-5	Reb-Avg. 5-0.6	PF-DQ 4-0	Ast 0	TO 3	Blk 0	Stl 0	Pts-Avg 6-0.7
Year	G-GS	Min-Avg.	FG-FGA													
<u>Year</u> 2018-19	G-GS 9-0	Min-Avg. 28-3.1	FG-FGA 2-5	.400	2-4	.500	0-1	.000	0-5	5-0.6	4-0	0	3	0	0	6-0.7



25 TREY MURPHY III

Guard • 6-9 • 206

Junior Durham, N.C • Cary Academy/Rice

2020-21 HIGHLIGHTS

• Scored team-high 21 points, going 6-for-8 from 3-point range, in UVA debut vs. Towson (11/25/20)

- Scored 10 points with season-high four rebounds vs. Saint Francis (12/1/20)
- Tallied season highs with two assists, one block and two steals vs. Kent State (12/4/20)

• Led team with 15 points, adding four rebounds and three assists, vs. William & Mary (12/22/20)

• Scored 15 points, going 4-for-6 from 3-point range, vs. Gonzaga (12/26/20)

• Had 13 points, hitting three 3-pointers, in career-high 38 minutes vs. Wake Forest (1/6/21)

• Scored 10 points with season-high four assists vs. Notre Dame (1/13/21)

• Shot 3-for-3 from 3-point range and 5-for-5 from the floor for 13 points at Clemson (1/16/21)

• Scored 16 points, hitting four 3-pointers, with seasonhighs in rebounds (7) and blocks (2) vs. Syracuse (1/25/21)

Had 18 points, hitting 6-of-6 free throws, with five rebounds at NC State (2/3/21)

• Led team with 18 points and added five rebounds at Georgia Tech (2/10/21)

• Made 4-of-5 FGs for 12 points with one assist and two steals vs. North Carolina (2/13/21)

• Scored team-high 13 points at Florida State (2/15/21)

2020-2	1 G	AN	ΝE	-B'	Y-(GΑ	N	1E					
Opponent	GP-GS	FG	3FG	FT	0-D	Reb	A	T0	Blk	Stl	PF	Min	Pts
Towson	1-0	7-9	6-8	1-1	0-3	3	0	2	0	1	1	17	21
San Francisco	2-0	0-6	0-1	4-4	0-1	1	0	0	0	1	1	25	4
Saint Francis	3-0	3-7	1-4	3-3	1-3	4	1	0	0	0	3	17	10
Kent State	4-0	2-4	1-2	3-4	2-2	4	2	0	1	2	1	19	8
William & Mary	5-1	6-9	3-6	0-1	1-3	4	3	0	0	0	1	32	15
Gonzaga	6-1	5-7	4-6	1-2	0-3	3	2	1	0	1	1	27	15
Notre Dame	7-2	2-5	1-4	0-0	1-3	4	1	0	1	0	1	31	5
Wake Forest	8-3	4-8	3-6	2-2	0-1	1	2	0	0	1	2	38	13
Boston College	9-4	3-9	2-6	0-0	0-4	4	0	1	1	0	3	38	8
Notre Dame	10-5	4-6	2-4	0-0	0-0	0	4	1	1	0	3	31	10
Clemson	11-6	5-5	3-3	0-0	0-3	3	1	0	0	0	1	20	13
Georgia Tech	12-7	1-4	1-3	0-0	0-1	1	0	0	0	0	1	25	3
Syracuse	13-8	6-14	4-10	0-0	0-7	7	2	2	2	1	2	31	16
Virginia Tech	14-9	3-7	2-5	2-2	1-5	6	1	1	0	1	3	34	10
NC State	15-10	5-8	2-3	6-6	1-4	5	0	1	0	0	3	34	18
Pitt	16-11	3-8	0-2	2-2	2-2	4	0	1	0	2	0	36	8
Georgia Tech	17-12	7-11	2-4	2-2	1-4	5	1	3	1	0	3	38	18
North Carolina	18-13	4-5	2-3	2-2	0-0	0	1	0	0	2	2	12	25
Florida State	19-14	5-10	3-7	0-0	1-4	5	3	1	0	0	1	32	13

CAREER HIGHS Points 25 at North

Points	25 at Northwestern State (11/12/19)*
FGs	8, 3x - last vs. FIU (3/11/20)*
3FGs	6, 2x - last vs. Towson (11/25/20)
FTs	9 vs. UAB (1/26/19)*
Rebounds	10, 2x - last at North Texas (1/20/20)*
Assists	6 vs. FIU (1/11/20)*
Turnovers	3, 7x - last vs. Charlotte (2/15/20)*
Blocks	4 vs. Wayland Baptist (11/10/19)*
Steals	4 vs. Charlotte (2/15/20)*
Minutes	38, 2x - last at Boston College (1/9/21)
*at Rice	

Points	21 vs. Towson (11/25/20)
FGs	7, 2x - last at Georgia Tech (2/10/21)
3FGs	6 vs. Towson (11/25/20)
FTs	6 at NC State (2/3/21)
Rebounds	7 vs. Syracuse (1/25/21)
Assists	4 vs. Notre Dame (1/13/21)
Turnovers	3 at Georgia Tech (2/10/21)
Blocks	2 vs. Syracuse (1/25/21)
Steals	2, 3x - last vs. North Carolina (2/13/21)
Minutes	38, 3x - last at Georgia Tech (2/10/21)

CAREE	CAREER STATISTICS															
Year	G-GS	Min-Avg.	FG-FGA	Pct.	3FG-3FGA	Pct.	FT-FTA	Pct.	Off-Def.	Reb-Avg.	PF-DQ	Ast	то	Blk	Stl	Pts-Avg
2018-19	32-1	660-20.6	84-190	.442	64-152	.421	37-51	.725	18-64	82-2.6	44-0	22	22	16	15	269-8.4
2019-20	29-23	875-30.2	131-302	.434	75-204	.368	61-74	.824	34-125	159-5.5	74-2	36	41	16	27	398-13.7
2020-21	19-14	550-28.9	75-142	.528	42-87	.483	28-31	.903	11-53	64-3.4	33-0	24	14	7	12	220-11.6
TOTAL	80-38	2085-26.1	290-634	.457	181-443	.409	126-156	.808	62-239	304-3.8	151-2	82	77	39	54	874-11.1
CAREE	CAREER ACC STATISTICS															
Year	G-GS	Min-Avg.	FG-FGA	Pct.	3FG-3FGA	Pct.	FT-FTA	Pct.	Off-Def.	Reb-Avg.	PF-DQ	Ast	то	Blk	Stl	Pts-Avg
2020-21	13-13	413-31.8	52-100	.520	27-60	.450	16-16	1.000	7-38	45-3.5	25-0	16	11	6	7	147-11.3
TOTAL	13-13	413-31.8	52-100	.520	27-60	.450	16-16	1.000	7-38	45-3.5	25-0	16	11	6	7	147-11.3



30 JAY HUFF

Forward • 7-1 • 243 **Redshirt Senior** Durham, N.C. • Voyager Academy

2020-21 HIGHLIGHTS

Kareem Abdul-Jabbar Award Watch List

- · Scored 14 points and blocked three shots in season-opener vs. Towson (11/25/20)
- Had team-high 13 points with three blocks vs. Saint Francis (12/1/20)

• Recorded 18 points, making a career-high seven free throws, and had 11 rebounds for a double-double vs. Kent State (12/4/20)

• Had three blocks vs. William & Mary (12/22/20) and Gonzaga (12/26/20)

• Scored 15 points, going 7-of-9 from the field, at Notre Dame (12/30/20)

• Scored 18 points, had a season-high five blocks and added eight rebounds at Boston College (1/9/21)

• Had 18 points, making career-high four 3-pointers, and two blocks vs. Notre Dame (1/13/21)

• Dished out career-high five assists and scored 12 points at Clemson (1/16/21)

• Scored 18 points with five blocks vs. Georgia Tech (1/23/21)

• Recorded a double-double with career-high 21 points and matched career high with 12 rebounds vs. Syracuse (1/25/21)

• Led team with 13 points, going 3-for-3 from 3-point range, at Virginia Tech (1/30/21)

• Had 12 points with six rebounds and season-high two steals at NC State (2/3/21)

 Scored 13 with team-high eight rebounds and two blocks vs. Pitt (2/6/21)

• Grabbed nine rebounds and had four blocks at Georgia Tech (2/10/21)

• Finished with a double-double, 18 points and tied a career-high with 12 rebounds, adding four blocks vs. North Carolina (2/13/21)

2020-2	1 G	AN	ΛE	-B	Y-(GΑ	N	1E					
Opponent	GP-GS	FG	3FG	FT	0-D	Reb	А	T0	Blk	Stl	PF	Min	Pts
Towson	1-1	6-8	2-3	0-0	1-3	4	0	0	3	0	3	17	14
San Francisco	2-2	1-2	0-1	2-2	0-7	7	1	0	2	0	1	26	4
Saint Francis	3-3	6-7	0-1	1-2	2-3	5	0	0	3	0	1	14	13
Kent State	4-4	5-9	1-2	7-8	0-11	11	1	1	2	0	0	37	18
William & Mary	5-5	4-7	1-2	0-0	2-2	4	1	1	3	1	1	17	9
Gonzaga	6-6	4-5	1-1	0-0	4-2	6	0	2	3	0	4	13	9
Notre Dame	7-7	7-9	1-3	0-0	0-5	5	1	2	1	0	4	24	15
Wake Forest	8-8	4-7	1-3	2-2	1-2	3	0	1	1	1	2	25	11
Boston College	9-9	7-11	0-1	4-4	2-6	8	0	2	5	1	4	29	18
Notre Dame	10-10	7-14	4-8	0-1	0-5	5	1	1	2	0	4	24	18
Clemson	11-11	5-12	2-6	0-0	1-6	7	5	0	0	0	3	25	12
Georgia Tech	12-12	7-11	2-3	2-2	1-4	5	2	2	5	0	1	30	18
Syracuse	13-13	8-11	1-1	4-4	2-10	12	2	3	2	1	2	32	21
Virginia Tech	14-14	5-7	3-3	0-0	1-3	4	1	2	1	1	4	23	13
NC State	15-15	5-12	1-6	1-1	0-6	6	3	1	1	2	3	33	12
Pitt	16-16	5-6	3-4	0-2	1-7	8	0	2	2	1	5	25	13
Georgia Tech	17-17	3-5	0-2	0-0	1-8	9	1	2	4	1	3	38	6
North Carolina	18-18	6-10	3-5	3-5	2-10	12	0	0	4	0	1	34	18
Florida State	19-19	2-6	0-3	0-0	0-2	2	1	3	2	0	3	31	4

CAREER HIGHS

Points	21 vs. Syracuse (1/25/21)
FGs	8 vs. Syracuse (1/25/21)
3FGs	4 vs. Notre Dame (1/13/21)
FTs	7 vs. Kent State (12/4/20)
Rebounds	12, 3x - last vs. North Carolina (2/13/21)
Assists	5 at Clemson (1/16/21)
Turnovers	4 vs. Syracuse (1/11/20)
Blocks	10 vs. Duke (2/29/20)
Steals	3 vs. Pittsburgh (3/2/19)
Minutes	41 vs. Syracuse (1/11/20)

SEASON HIGHS

Points	21 vs. Syracuse (1/25/21)
FGs	8 vs. Syracuse (1/25/21)
3FGs	4 vs. Notre Dame (1/13/21)
FTs	7 vs. Kent State (12/4/20)
Rebounds	12, 2x - last vs. North Carolina (2/13/21)
Assists	5 at Clemson (1/16/21)
Turnovers	3 vs. Syracuse (1/25/21)
Blocks	5, 2x - last vs. Georgia Tech (1/23/21)
Steals	2 at NC State (2/3/21)
Minutes	38 at Georgia Tech (2/10/21)

CAREE	R STAT	ISTICS														
Year	G-GS	Min-Avg.	FG-FGA	Pct.	3FG-3FGA	Pct.	FT-FTA	Pct.	Off-Def.	Reb-Avg.	PF-DQ	Ast	то	Blk	Stl	Pts-Avg
2017-18	12-0	106-8.8	17-25	.680	2-7	.286	5-8	.625	6-17	23-1.92	14-1	4	4	14	1	41-3.4
2018-19	34-0	318-9.4	58-96	.604	14-31	.452	20-30	.667	19-54	73-2.1	50-0	8	17	25	8	150-4.4
2019-20	30-18	748-24.9	105-184	.571	19-53	.358	27-50	.540	57-129	186-6.2	72-2	24	32	61	11	256-8.5
2020-21	19-19	497-26.2	97-158	.614	26-58	.448	26-33	.788	21-102	123-6.5	49-1	20	25	46	9	246-12.9
TOTAL	95-37	1669-17.6	277-463	.598	61-149	.409	78-121	.645	103-302	405-4.3	185-4	56	78	146	29	693-7.3

CAREE	R ACC S	STATISTICS	5													
Year	G-GS	Min-Avg.	FG-FGA	Pct.	3FG-3FGA	Pct.	FT-FTA	Pct.	Off-Def.	Reb-Avg.	PF-DQ	Ast	то	Blk	Stl	Pts-Avg
2017-18	4-0	13-3.3	1-2	.500	0-0	.000	2-3	.667	1-1	2-0.5	3-0	1	0	3	0	4-1.0
2018-19	18-0	199-11.1	39-61	.639	9-17	.529	10-15	.667	9-37	46-2.6	31-0	5	11	16	6	97-5.4
2019-20	20-15	504-25.2	63-116	.543	13-35	.371	18-33	.545	34-93	127-6.4	57-2	16	21	44	5	157-7.9
2020-21	13-13	373-28.7	71-20	.592	21-48	.438	16-21	.762	12-74	86-6.6	39-1	17	21	30	8	179-13.8
TOTAL	55-28	1090-19.8	174-299	.582	43-100	.430	46-72	.639	56-205	261-4.7	130-3	39	53	93	19	437-7.9



53 TOMAS WOLDETENSAE

Guard • 6-5 • 196

Senior

Bologna, Italy • Indian Hills Community College

2020-21 GAME-BY-GAME

2020-21 HIGHLIGHTS

• Was perfect from the field (2-for-2) vs. San Francisco (11/27/20)

• Scored eight points with career-high four assists vs. Saint Francis (12/1/20)

• Had season-high two steals vs. Kent State (12/4/20)

Scored six points and had a steal vs. Gonzaga (12/26/20)
Hit four 3-pointers, scoring a season-high 14 points with five rebounds and two steals at Clemson (1/16/21)

- Matched season-high with 14 points, going 4-for-5 from
- 3-point range, and added two assists vs. Pitt (2/6/21)

• Scored 12 points, going 3-for-4 from 3-point range, at Florida State (2/15/21)

Opponent	GP-GS	FG	3FG	FT	0-D	Reb	A	T0	Blk	Stl	PF	Min	Pts
Towson	1-0	2-4	1-3	0-0	0-2	2	1	1	0	1	2	12	5
San Francisco	2-0	2-2	1-1	0-0	0-0	0	1	0	0	0	1	10	5
Saint Francis	3-1	2-5	2-4	2-2	0-3	3	4	1	0	0	0	23	8
Kent State	4-2	2-6	1-4	0-0	0-1	1	2	3	0	2	4	31	5
William & Mary	5-3	1-4	1-4	2-2	0-2	2	0	0	0	1	2	16	5
Gonzaga	6-4	2-5	2-4	0-0	0-0	0	0	0	0	1	3	16	6
Notre Dame	7-4	0-2	0-2	0-0	0-1	1	1	0	0	0	1	15	0
Wake Forest	8-4	0-2	0-1	0-0	0-2	2	0	0	0	0	0	8	0
Boston College	9-4	0-0	0-0	0-0	0-0	0	0	0	0	0	2	6	0
Notre Dame	DNP												
Clemson	10-4	5-7	4-6	0-0	0-5	5	1	1	0	2	0	20	14
Georgia Tech	11-4	0-1	0-1	0-0	0-0	0	0	1	0	0	0	1	0
Syracuse	12-4	0-1	0-1	0-0	0-1	1	2	2	0	0	0	9	0
Virginia Tech	13-4	0-2	0-0	0-0	0-0	0	1	0	0	1	0	8	0
NC State	14-4	0-1	0-0	0-0	0-0	0	0	0	0	0	1	3	0
Pitt	15-4	4-6	4-5	2-2	0-2	2	2	0	0	0	0	20	14
Georgia Tech	16-4	2-5	0-1	0-0	0-1	1	1	0	0	0	0	18	4
North Carolina	17-4	1-5	1-4	0-0	0-2	2	1	0	0	0	1	20	3
Florida State	18-4	4-5	3-4	1-2	0-1	1	1	2	0	1	2	13	12

CAREER HIGHS

Points	27 at Louisville (2/8/20)
FGs	10 at Louisville (2/8/20)
3FGs	7, 2x - last at Louisville (2/8/20)
FTs	2, 5x - last vs. William & Mary (12/22/20)
Rebounds	6, 3x - last at Wake Forest (1/26/20)
Assists	4 vs. Saint Francis (12/1/20)
Turnovers	4 vs. Florida State (1/28/20)
Blocks	1, 5x - last at Pitt (2/22/20)
Steals	4 vs. Louisville (3/7/20)
Minutes	43 at Wake Forest (1/26/20)

Points	14, 2x - last vs. Pitt (2/6/21)
FGs	5 at Clemson (1/16/21)
3FGs	4, 2x - last vs. Pitt (2/6/21)
FTs	2, 2x - last vs. William & Mary (12/22/20)
Rebounds	5 at Clemson (1/16/21)
Assists	4 vs. Saint Francis (12/1/20)
Turnovers	3 vs. Kent State (12/4/20)
Blocks	-
Steals	2, 2x - last at Clemson (1/16/21)
Minutes	31 vs. Kent State (12/4/20)

CAREE	R STAT	ISTICS														
Year	G-GS	Min-Avg.	FG-FGA	Pct.	3FG-3FGA	Pct.	FT-FTA	Pct.	Off-Def.	Reb-Avg.	PF-DQ	Ast	то	Blk	Stl	Pts-Avg
2019-20	29-22	785-27.1	65-187	.348	52-144	.361	8-9	.889	5-58	63-2.2	52-0	33	30	8	23	190-6.6
2020-21	18-4	249-13.8	27-63	.429	20-45	.444	7-8	.875	0-23	23-1.3	19-0	18	11	0	9	81-4.5
TOTAL	47-26	1034-22.0	92-250	.368	72-189	.381	15-17	.882	5-81	86-1.8	71-0	51	41	8	32	271-5.8
CAREE	RACC	STATISTICS	5													
Year	G-GS	Min-Avg.	FG-FGA	Pct.	3FG-3FGA	Pct.	FT-FTA	Pct.	Off-Def.	Reb-Avg.	PF-DQ	Ast	то	Blk	Stl	Pts-Avg
2019-20	20-15	558-27.9	51-143	.357	44-115	.383	6-7	.857	4-38	42-2.1	38-0	26	23	6	17	152-7.6
2020-21	12-0	141-11.8	16-37	.432	12-25	.480	3-4	.750	0-15	15-1.3	7-0	10	6	0	4	47-3.9
TOTAL	32-15	699-21.8	67-180	.372	56-140	.400	9-11	.818	4-53	57-1.8	45-0	36	29	6	21	199-6.2



JABRI ABDUR-RAHIM

Guard • 6-7 • 214 Freshman South Orange, N.J. • Blair Academy

2020-21 HIGHLIGHTS

- Made collegiate debut, scoring three points vs. Towson (11/25/20)
- Had first career rebound and assist in 11 minutes vs. Saint Francis (12/1/20)
- Scored two points with one rebound and one steal vs. William & Mary (12/22/20)
- Had a block vs. Gonzaga (12/26/20)
- Scored two points with one assist at Clemson (1/16/21)

Opponent	GP-GS	FG	3FG	FT	0-D	Reb	A	T0	Blk	Stl	PF	Min	Pts
Towson	1-0	1-2	1-2	0-0	0-0	0	0	0	0	0	1	4	3
San Francisco	DNP												
Saint Francis	2-0	0-3	0-2	0-0	0-1	1	1	0	0	0	1	11	0
Kent State	DNP												
William & Mary	3-0	0-0	0-0	2-2	0-1	1	0	0	0	1	1	5	2
Gonzaga	4-0	0-1	0-1	0-0	0-0	0	0	0	1	0	4	8	0
Notre Dame	DNP												
Wake Forest	DNP												
Boston College	DNP												
Notre Dame	DNP												
Clemson	5-0	1-2	0-0	0-0	0-0	0	1	0	0	0	0	4	2
Georgia Tech	DNP												
Syracuse	6-0	0-1	0-1	0-0	0-0	0	0	0	0	0	0	2	0
Virginia Tech	DNP												
NC State	DNP												
Pitt	DNP												
Georgia Tech	DNP												
North Carolina	7-0	0-0	0-0	0-0	0-0	0	0	0	0	0	0	1	0
Florida State	8-0	0-1	0-1	0-0	0-0	0	0	1	0	0	0	2	0

2020-21 GAME-BY-GAME

CAREER/SEASON HIGH Points 3 vs. Towson (11/25/20)

Points	3 vs. Towson (11/25/20)
FGs	1, 2x - last at Clemson (1/16/21)
3FGs	1 vs. Towson (11/25/20)
FTs	2 vs. William & Mary (12/22/20)
Rebounds	1, 2x - last vs. William & Mary (12/22/20)
Assists	1, 2x - last at Clemson (1/16/21)
Turnovers	-
Blocks	1 vs. Gonzaga (12/26/20)
Steals	1 vs. William & Mary (12/22/20)
Minutes	11 vs. Saint Francis (12/1/20)



5 JAYDEN NIXON

Guard • 6-3 • 192 Junior Charlottesville, Va. • Choate Rosemary Hall (Conn.)

2020-21 HIGHLIGHTS

• Played two minutes vs. Towson (11/25/20) and William & Mary (12/22/20)

2020-21 GAME-BY-GAME

Opponent	GP-GS	FG	3FG	FT	0-D	Reb	A	T0	Blk	Stl	PF	Min	Pts
Towson	1-0	0-0	0-0	0-0	0-1	1	0	0	0	0	1	2	0
San Francisco	DNP												
Saint Francis	DNP												
Kent State	DNP												
William & Mary	2-0	0-0	0-0	0-0	0-0	0	0	0	0	0	0	2	0
Gonzaga	DNP												
Notre Dame	DNP												
Wake Forest	DNP												
Boston College	DNP												
Notre Dame	DNP												
Clemson	DNP												
Georgia Tech	DNP												
Syracuse	DNP												
Virginia Tech	DNP												
NC State	DNP												
Pitt	DNP												
Georgia Tech	DNP												
North Carolina	DNP												
Florida State	DNP												

CAREER HIGH

Points	2, 3x - last at Syracuse (3/4/19)
FGs	1, 3x - last at Syracuse (3/4/19)
3FGs	-
FTs	1, 2x - last vs. Morgan State (12/3/18)
Rebounds	3, 2x - last vs. William and Mary
(12/22/18)	
Assists	1 vs. Pittsburgh (3/2/19)
Turnovers	2 vs. Marshall (1/31/18)
Blocks	1, 2x - last at Syracuse (3/4/19)
Steals	1, 2x - last vs. Pittsburgh (3/2/19)
Minutes	10 vs. Maine (11/27/19)

Points	-
FGs	-
3FGs	-
FTs	-
Rebounds	1 vs. Towson (11/25/20)
Assists	-
Turnovers	-
Blocks	-
Steals	-
Minutes	2, 2x - last vs. William & Mary (12/22/20)



MALACHI POINDEXTER

Guard • 6-2 • 193 Freshman

Mineral, Va. • St. Annes-Belfield School

North Carolina

Florida State

DNP

DNP

2020-21 HIGHLIGHTS
Made collegiate debut vs. Towson (11/25/20)

2020-21 GAME-BY-GAME Opponent GP-GS FG 3FG FT O-D Reb A TO Blk Stl PF Min Pts 1-0 0-1 0-1 0-0 0-0 0 0 0 0 0 0 2 0 Towson San Francisco DNP Saint Francis 2-0 0-1 0-1 0-0 0-0 0 0 0 0 0 0 0 DNP Kent State William & Mary DNP DNP Gonzaga DNP Notre Dame Wake Forest DNP Boston College DNP Notre Dame DNP Clemson DNP Georgia Tech DNP DNP Syracuse DNP Virginia Tech NC State DNP DNP Pitt Georgia Tech DNP

CAREER/SEASON HIGH

- Points FGs 3FGs FTs Rebounds Assists Turnovers
- Blocks
- Steals Minutes 2 vs. Towson (11/25/20)



2 CHASE COLEMAN

Guard • 5-9 • 154 Sophomore Norfolk, Va. • Maury

2020-21 HIGHLIGHTS

• Played two minutes vs. Towson (11/25/20) and William & Mary (12/22/20)

2020-21 GAME-BY-GAME

Opponent	GP-GS	FG	3FG	FT	0-D	Reb	A	T0	Blk	Stl	PF	Min	Pts
Towson	1-0	0-0	0-0	0-0	0-1	1	0	0	0	0	0	2	0
San Francisco	DNP												
Saint Francis	2-0	0-0	0-0	0-0	0-0	0	0	0	0	0	0	1	0
Kent State	DNP												
William & Mary	3-0	0-0	0-0	0-0	0-0	0	0	0	0	0	0	2	0
Gonzaga	DNP												
Notre Dame	DNP												
Wake Forest	DNP												
Boston College	DNP												
Notre Dame	DNP												
Clemson	4-0	0-0	0-0	0-0	0-0	0	0	0	0	0	0	1	0
Georgia Tech	DNP												
Syracuse	DNP												
Virginia Tech	DNP												
NC State	DNP												
Pitt	DNP												
Georgia Tech	DNP												
North Carolina	DNP												
Florida State	DNP												

CAREER HIGHS

Points	2 vs. Columbia (11/16/19)
FGs	1 vs. Columbia (11/16/19)
3FGs	-
FTs	-
Rebounds	-
Assists	1 vs. Columbia (11/16/19)
Turnovers	-
Blocks	-
Steals	1 vs. Columbia (11/16/19)
Minutes	7 vs. JMU (11/10/19)

Points	-
FGs	-
3FGs	-
FTs	-
Rebounds	1 vs. Towson (11/25/20)
Assists	-
Turnovers	-
Blocks	-
Steals	-
Minutes	2, 2x - last vs. William & Mary (12/22/20)



24 AUSTIN KATSTRA

Forward • 6-6 • 237

Senior Charlottesville, Va. • Albemarle

2020-21 HIGHLIGHTS

- Played two minutes vs. Towson (11/25/20)
- Recorded a rebound vs. Saint Francis (12/1/20)
- Scored three points vs. William & Mary (12/22/20)

Opponent	GP-GS	FG	3FG	FT	0-D	Reb	A	TO	Blk	Stl	PF	Min	Pts
Towson	1-0	0-2	0-2	0-0	0-0	0	0	0	0	0	0	2	0
San Francisco	DNP												
Saint Francis	2-0	0-1	0-0	0-0	1-0	1	0	0	0	0	0	1	0
Kent State	DNP												
William & Mary	3-0	1-1	1-1	0-0	0-0	0	0	0	0	0	0	2	3
Gonzaga	DNP												
Notre Dame	DNP												
Wake Forest	DNP												
Boston College	DNP												
Notre Dame	DNP												
Clemson	4-0	0-0	0-0	0-0	0-0	0	0	0	0	0	0	1	0
Georgia Tech	DNP												
Syracuse	DNP												
Virginia Tech	DNP												
NC State	DNP												
Pitt	DNP												
Georgia Tech	DNP												
North Carolina	DNP												
Florida State	DNP												

2020-21 GAME-BY-GAME

CAREER HIGHS

3, 2x - last vs. William & Mary (12/22/20)
1, 5x - last vs. William & Mary (12/22/20)
1, 2x - last vs. William & Mary (12/22/20)
1 vs. Hampton (12/22/17)
5 vs. JMU (11/10/19)
1 vs. Savannah State (12/19/17)
-
1 vs. Austin Peay (11/13/17)
4, 2x last vs. Savannah State (12/19/17)

SEASON HIGHS

Points	3 vs. William & Mary (12/22/20)
FGs	1 vs. William & Mary (12/22/20)
3FGs	1 vs. William & Mary (12/22/20)
FTs	-
Rebounds	1 vs. Saint Francis (12/1/20)
Assists	-
Turnovers	-
Blocks	-
Steals	-
Minutes	2, 2x - last vs. William & Mary (12/22/20)



33 CARSON McCORKLE

Guard • 6-2 • 184 Freshman Greensboro, N.C. • Greensboro Day School

2020-21 HIGHLIGHTS

Had two assists in collegiate debut vs. Towson (11/25/20)
Scored first career points and tallied two rebounds vs. Saint Francis (12/1/20)

- Had an assist and a steal vs. William & Mary (12/22/20)
- Played two minutes at Boston College (1/9/21)
- Scored career-high three points, hitting first collegiate
- 3-pointer, at Clemson (1/16/21)

2020-21 GAME-BY-GAME

-													
Opponent	GP-GS	FG	3FG	FT	0-D	Reb	A	T0	Blk	Stl	PF	Min	Pts
Towson	1-0	0-2	0-2	0-0	1-2	1	2	0	0	0	1	5	0
San Francisco	DNP												
Saint Francis	2-0	1-2	0-1	0-0	0-2	2	0	0	0	0	0	5	2
Kent State	DNP												
William & Mary	3-0	0-0	0-0	0-0	0-0	0	1	0	0	1	0	3	0
Gonzaga	DNP												
Notre Dame	DNP												
Wake Forest	DNP												
Boston College	4-0	0-0	0-0	0-0	0-0	0	0	0	0	0	0	2	0
Notre Dame	DNP												
Clemson	5-0	1-1	1-1	0-0	0-1	1	1	0	0	0	0	4	3
Georgia Tech	DNP												
Syracuse	6-0	0-0	0-0	0-0	0-0	0	0	0	0	0	0	1	0
Virginia Tech	DNP												
NC State	DNP												
Pitt	DNP												
Georgia Tech	DNP												
North Carolina	7-0	0-0	0-0	0-0	0-0	0	0	0	0	0	0	1	0
Florida State	8-0	0-0	0-0	0-0	0-0	0	0	0	0	0	0	1	0

CAREER/SEASON HIGHS

Points	3 at Clemson (1/16/21)
FGs	1, 2x - last at Clemson (1/16/21)
3FGs	1 at Clemson (1/16/21)
FTs	-
Rebounds	2 vs. Saint Francis (12/1/20)
Assists	2 vs. Towson (11/25/20)
Turnovers	-
Blocks	-
Steals	1 vs. William & Mary (12/22/20)
Minutes	5, 2x - last vs. Saint Francis (12/1/20)



2020-21 Virginia Basketball Virginia Combined Team Statistics (as of Feb 15, 2021) All games



Overall record: 15-4 Conf: 11-2 Home: 9-0 Away: 5-2 Neutral: 1-2

					Total		3-Poir	nt	F-Thro	W		Rebou	inds									
##	Player	gp-gs	min	avg	fg-fga	fg%	3fg-fga	3fg%	ft-fta	ft%	off	def	tot	avg	pf	dq	а	to	blk	stl	pts	avg
10	Sam Hauser	19-19	650	34.2	105-207	.507	45-103	.437	27-32	.844	20	112	132	6.9	25	0	34	23	5	11	282	14.8
30	Jay Huff	19-19	497	26.2	97-158	.614	26-58	.448	26-33	.788	21	102	123	6.5	49	1	20	25	46	9	246	12.9
25	Trey Murphy III	19-14	550	28.9	75-142	.528	42-87	.483	28-31	.903	11	53	64	3.4	33	0	24	14	7	12	220	11.6
00	Kihei Clark	19-17	645	33.9	69-155	.445	14-47	.298	36-51	.706	4	31	35	1.8	21	0	87	42	0	12	188	9.9
02	Reece Beekman	19-15	548	28.8	33-84	.393	8-27	.296	23-31	.742	3	57	60	3.2	26	0	55	23	8	25	97	5.1
13	Casey Morsell	17-3	266	15.6	35-84	.417	9-33	.273	6-8	.750	5	20	25	1.5	19	0	12	11	3	7	85	5.0
53	Tomas Woldetensae	18-4	249	13.8	27-63	.429	20-45	.444	7-8	.875	0	23	23	1.3	19	0	18	11	0	9	81	4.5
23	Kody Stattmann	4-0	34	8.5	7-12	.583	0-2	.000	0-0	.000	0	7	7	1.8	1	0	2	0	1	1	14	3.5
04	Justin McKoy	14-4	137	9.8	19-42	.452	3-8	.375	8-9	.889	10	29	39	2.8	14	0	8	4	0	2	49	3.5
21	Kadin Shedrick	11-0	88	8.0	11-21	.524	0-1	.000	6-9	.667	12	12	24	2.2	14	0	3	6	4	2	28	2.5
22	Francisco Caffaro	13-0	83	6.4	4-7	.571	0-0	.000	6-8	.750	8	8	16	1.2	14	0	2	6	0	0	14	1.1
01	Jabri Abdur-Rahim	8-0	37	4.6	2-10	.200	1-7	.143	2-2	1.000	0	2	2	0.3	7	0	2	1	1	1	7	0.9
24	Austin Katstra	4-0	6	1.5	1-4	.250	1-3	.333	0-0	.000	1	0	1	0.3	0	0	0	0	0	0	3	0.8
33	Carson McCorkle	8-0	22	2.8	2-5	.400	1-4	.250	0-0	.000	1	3	4	0.5	1	0	4	0	0	1	5	0.6
11	Malachi Poindexter	2-0	3	1.5	0-2	.000	0-2	.000	0-0	.000	0	0	0	0.0	0	0	0	0	0	0	0	0.0
12	Chase Coleman	4-0	6	1.5	0-0	.000	0-0	.000	0-0	.000	0	1	1	0.3	0	0	0	0	0	0	0	0.0
05	Jayden Nixon	2-0	4	2.0	0-0	.000	0-0	.000	0-0	.000	0	1	1	0.5	1	0	0	0	0	0	0	0.0
	Team										18	23	41					14				
	Total	19	3825		487-996	.489	170-427	.398	175-222	.788	114	484	5 9 8	31.5	244	1	271	180	75	92	1319	69.4
	Opponents	19	3825		418-1011	.413	130-388	.335	173-234	.739	138	417	555	29.2	239	-	222	183	38	97	1139	59.9

VA	OPP		Date	Opponent		Score	Att.
1319	1139	_	11/25/20	vs Towson	W	89-54	0
69.4	59.9		11/27/20	vs San Francisco	L	60-61	0
+9.5	-		12/01/20	SAINT FRANCIS (PA)	W	76-51	250
487-996	418-1011		12/04/20	KENT ST.	Wot	71-64	250
.489	.413		12/22/20	WILLIAM & MARY	W	76-40	250
170-427	130-388		12/26/20	vs Gonzaga	L	75-98	2795
.398	.335	*	12/30/20	at Notre Dame	W	66-57	86
8.9	6.8	*	01/06/21	WAKE FOREST	W	70-61	250
175-222	173-234	*	01/09/21	at Boston College	W	61-49	0
.788	.739	*	01/13/21	NOTRE DAME	W	80-68	250
9.2	9.1	*	01/16/21	at Clemson	W	85-50	1876
598	555	*	01/23/21	GEORGIA TECH	W	64-62	250
31.5	29.2	*	01/25/21	SYRACUSE	W	81-58	250
+2.3	-	*	01/30/21	at Virginia Tech	L	51-65	250
271	222	*	02/03/21	at NC State	W	64-57	25
14.3	11.7	*	02/06/21	PITTSBURGH	W	73-66	0
180	183	*	02/10/21	at Georgia Tech	W	57-49	1200
9.5	9.6	*	02/13/21	NORTH CAROLINA	W	60-48	250
+0.2	-	*	02/15/21	at Florida St.	L	60-81	2950
1.5	1.2						
92	97	*	- Conference	game			
	$\begin{array}{c} 1319\\ 69.4\\ +9.5\\ 487-996\\ .489\\ 170-427\\ .398\\ 8.9\\ 175-222\\ .788\\ 9.2\\ 598\\ 31.5\\ +2.3\\ 271\\ 14.3\\ 180\\ 9.5\\ +0.2\\ 1.5\end{array}$	$\begin{array}{c ccccccccccccccccccccccccccccccccccc$	$\begin{array}{c ccccccccccccccccccccccccccccccccccc$	$\begin{array}{c ccccccccccccccccccccccccccccccccccc$	1319 1139 69.4 59.9 +9.5 - 487-996 418-1011 .489 .413 170-427 130-388 .398 .335 .398 .335 .12/26/20 vs Gonzaga .89 6.8 01/06/21 WAKE FOREST 175-222 173-234 01/09/21 at Boston College .788 .739 9.2 9.1 9.2 9.1 9.1/25/21 SYRACUSE 42.3 - 01/06/21 WAKE FOREST 31.5 29.2 • 01/13/21 NOTRE DAME 9.2 9.1 01/16/21 at Clemson 598 555 01/23/21 GEORGIA TECH 31.5 29.2 +2.3 - 01/30/21 at Virginia Tech 271 222 02/03/21 at Roc State 14.3 11.7 02/06/21 PITTSBURGH <t< td=""><td>13191139$11/25/20$vs Towsonw69.459.9$11/27/20$vs San FranciscoL$+9.5$-$12/01/20$SAINT FRANCIS (PA)w487-996418-1011$12/04/20$KENT ST.Wot.489.413$12/22/20$WILLIAM & MARYw170-427130-388$12/26/20$vs GonzagaL.398.335-$12/30/20$at Notre Damew8.96.8-$01/06/21$WAKE FORESTw175-222173-234-$01/09/21$at Boston Collegew9.29.1-$01/13/21$NOTRE DAMEw9.29.1-$01/13/21$NOTRE DAMEw9.1529.2-$01/25/21$SYRACUSEw+2.3$01/30/21$at Virginia TechL271222-$02/03/21$at NC Statew180183-$02/10/21$at Georgia Techw+0.2$02/13/21$NORTH CAROLINAw+0.2$02/15/21$at Florida St.L</td><td>1319113911/25/20vs Towsonw$89-54$$69.4$$59.9$$11/27/20$vs San FranciscoL$60-61$$+9.5$$12/01/20$SAINT FRANCIS (PA)w$76-51$$487-996$$418\cdot1011$$12/04/20$KENT ST.Wot$71-64$$489$$.413$$12/22/20$WILLIAM & MARYw$76-40$$170-427$$130\cdot388$$12/26/20$vs GonzagaL$75-98$$.398$$.335$$\cdot$$12/30/20$at Notre Damew$66-57$$8.9$$6.8$$\cdot$$01/06/21$WAKE FORESTw$70-61$$175-222$$173\cdot234$$\cdot$$01/09/21$at Boston Collegew$61-49$$.788$$.739$$\cdot$$01/13/21$NOTRE DAMEw$80-68$$9.2$$9.1$$\cdot$$01/16/21$at Clemsonw$85-50$$598$$555$$01/23/21$GEORGIA TECHw$64-62$$31.5$$29.2$$\cdot$$01/25/21$SYRACUSEw$81-58$$+2.3$$\cdot$$01/30/21$at Not Statew$64-57$$14.3$$11.7$$02/06/21$PITTSBURGHw$73-66$$180$$183$$02/10/21$at Georgia Techw$57-49$$9.5$$9.6$$\cdot$$02/13/21$NORTH CAROLINAw$60-48$$+0.2$$\cdot$$02/15/21$at Florida St.L$60-81$$1.5$$1.2$$-$</td></t<>	13191139 $11/25/20$ vs Towsonw69.459.9 $11/27/20$ vs San FranciscoL $+9.5$ - $12/01/20$ SAINT FRANCIS (PA)w487-996418-1011 $12/04/20$ KENT ST.Wot.489.413 $12/22/20$ WILLIAM & MARYw170-427130-388 $12/26/20$ vs GonzagaL.398.335- $12/30/20$ at Notre Damew8.96.8- $01/06/21$ WAKE FORESTw175-222173-234- $01/09/21$ at Boston Collegew9.29.1- $01/13/21$ NOTRE DAMEw9.29.1- $01/13/21$ NOTRE DAMEw9.1529.2- $01/25/21$ SYRACUSEw+2.3 $01/30/21$ at Virginia TechL271222- $02/03/21$ at NC Statew180183- $02/10/21$ at Georgia Techw+0.2 $02/13/21$ NORTH CAROLINAw+0.2 $02/15/21$ at Florida St.L	1319113911/25/20vs Towsonw $89-54$ 69.4 59.9 $11/27/20$ vs San FranciscoL $60-61$ $+9.5$ $ 12/01/20$ SAINT FRANCIS (PA)w $76-51$ $487-996$ $418\cdot1011$ $12/04/20$ KENT ST.Wot $71-64$ 489 $.413$ $12/22/20$ WILLIAM & MARYw $76-40$ $170-427$ $130\cdot388$ $12/26/20$ vs GonzagaL $75-98$ $.398$ $.335$ \cdot $12/30/20$ at Notre Damew $66-57$ 8.9 6.8 \cdot $01/06/21$ WAKE FORESTw $70-61$ $175-222$ $173\cdot234$ \cdot $01/09/21$ at Boston Collegew $61-49$ $.788$ $.739$ \cdot $01/13/21$ NOTRE DAMEw $80-68$ 9.2 9.1 \cdot $01/16/21$ at Clemsonw $85-50$ 598 555 $01/23/21$ GEORGIA TECHw $64-62$ 31.5 29.2 \cdot $01/25/21$ SYRACUSEw $81-58$ $+2.3$ $ \cdot$ $01/30/21$ at Not Statew $64-57$ 14.3 11.7 $02/06/21$ PITTSBURGHw $73-66$ 180 183 $02/10/21$ at Georgia Techw $57-49$ 9.5 9.6 \cdot $02/13/21$ NORTH CAROLINAw $60-48$ $+0.2$ $ \cdot$ $02/15/21$ at Florida St.L $60-81$ 1.5 1.2 $-$

DLUCKJ				5
Blocks per game			3.	9
ATTENDANČE			200	0
Home games-Avg/Ga Neutral site-Avg/Gam			9-22	2
Score by Periods	1st	2nd	OT	Totals
Virginia	596	714	9	1319
^		(0	1110
Opponents	487	650	2	1139

4.8

75

5.1

38

2.0 9182

7-912

3-932

Steals per game

BLOCKS

2020-21 Virginia Basketball Virginia Combined Team Statistics (as of Feb 15, 2021) Conference games

	RECO	DRD: GAMES			-	<u>'ERA</u> 11-2	LL	Н	<u>OME</u> 6-0			<u>WAY</u> 5-2			NEU	<u>TRA</u> -0	۹L	_				
		ERENC	E			11-2			6-0			5-2 5-2				-0						
	NON-	CONFE	RENC	Έ		0-0			0-0		(0-0			0	-0						
					Total		3-Poi	nt	F-Thro	NW/		Rebou	inds									
##	Player	gp-gs	min	avg	fg-fga	fg%	3fg-fga	3fg%	ft-fta	ft%	off	def	tot	avg	pf	dq	а	to	blk	stl	pts	avg
10	Sam Hauser	13-13	463	35.6	75-148	.507	35-76	.461	20-24	.833	12	85	97	7.5	21	0	24	14	3	10	205	15.8
30	Jay Huff	13-13	373	28.7	71-120	.592	21-48	.438	16-21	.762	12	74	86	6.6	39	1	17	21	30	8	179	13.8
25	Trey Murphy III	13-13	413	31.8	52-100	.520	27-60	.450	16-16	1.000	7	38	45	3.5	25	0	16	11	6	7	147	11.3
00	Kihei Clark	13-13	467	35.9	53-118	.449	12-39	.308	15-24	.625	4	24	28	2.2	13	0	68	27	0	9	133	10.2
02	Reece Beekman	13-12	408	31.4	20-60	.333	5-20	.250	23-29	.793	3	42	45	3.5	17	0	41	18	7	17	68	5.2
13	Casey Morsell	11-1	177	16.1	21-53	.396	7-22	.318	2-4	.500	2	15	17	1.5	14	0	7	6	1	4	51	4.6
53	Tomas Woldetensae	12-0	141	11.8	16-37	.432	12-25	.480	3-4	.750	0	15	15	1.3	7	0	10	6	0	4	47	3.9
04	Justin McKoy	8-0	52	6.5	10-21	.476	1-2	.500	0-0	.000	9	12	21	2.6	9	0	1	0	0	0	21	2.6
22	Francisco Caffaro	9-0	65	7.2	4-6	.667	0-0	.000	4-6	.667	7	6	13	1.4	11	0	1	6	0	0	12	1.3
21	Kadin Shedrick	5-0	20	4.0	2-3	.667	0-0	.000	0-0	.000	0	2	2	0.4	5	0	0	1	0	0	4	0.8
33	Carson McCorkle	5-0	9	1.8	1-1	1.000	1-1	1.000	0-0	.000	0	1	1	0.2	0	0	1	0	0	0	3	0.6
01	Jabri Abdur-Rahim	4-0	9	2.3	1-4	.250	0-2	.000	0-0	.000	0	0	0	0.0	0	0	1	1	0	0	2	0.5
12	Chase Coleman	1-0	1	1.0	0-0	.000	0-0	.000	0-0	.000	0	0	0	0.0	0	0	0	0	0	0	0	0.0
24	Austin Katstra	1-0	1	1.0	0-0	.000	0-0	.000	0-0	.000	0	0	0	0.0	0	0	0	0	0	0	0	0.0
23	Kody Stattmann	1-0	1		0-0	.000	0-0	.000	0-0	.000	0	0	0	0.0	0	0	0	0	1	0	0	0.0
	Team										11	17	28					12				
	Total	13	2600		326-671	.486	121-295	.410	99-128	.773	67	331		30.6	161	1	187	123	48	59	872	67.1
	Opponents	13	2600		285-683		81-251	.323	120-164	.732	88	294		29.4	144	-	145	119			771	59.3
	AM STATISTICS ORING			VA 872	OF 7				Date		opone								Scor			Att.
	pints per game			872 57.1	59				12/30/20			Dame					W		66-5			86
	coring margin			-7.8	57	.5			01/06/21 01/09/21			ORE					W W		70-6 61-4			250 0
	LD GOALS-ATT		326-		285-68	33			01/03/21			DAM					W		80-6			250
Fi	eld goal pct			486	.4	17			01/16/21		Clem		-				w		85-5			876
	OINT FG-ATT		121-		81-2				01/23/21	G	EORG	IA TE	СН				W		64-6	2		250
	point FG pct			410	.32				01/25/21		RAC						W		81-5			250
	pt FG made per game			9.3		.2			01/30/21			ia Teo	ch				L		51-6			250
	EE THROWS-ATT ee throw pct			128 773	120-10 .7:				02/03/21		NC S						W		64-5			25
	Throws made per gam	e	•	7.6		.2			02/06/21 02/10/21			URGH gia Te					W W		73-6 57-4		1	0 200
	BOUNDS	-		398		32			02/13/21			CAR		4			W		60-4			250
R	ebounds per game		3	30.6	29	.4			02/15/21		Florid		0 2	•			L		60-8			950
	ebounding margin			-1.2		-																
	SISTS			187		15		* -	Conferen	ce gam	е											
	ssists per game RNOVERS			14.4 123	11	.2 19																
	urnovers per game			9.5		.2																
	urnover margin			-0.3	,	-																
	ssist/turnover ratio			1.5	1	.2																
	EALS			59		56																
	eals per game			4.5		.1																
	OCKS			48		33																
	ocks per game TENDANCE		1	3.7 250	638	.5 7																
	ome games-Avg/Game			208	7-9																	
	eutral site-Avg/Game		0	-		-0																
Sec	ore by Periods	1st 2n	d To	tals																		
		389 48		872																		
		354 41		771																		



2020-21 Virginia Basketball Virginia Team Game-by-Game Comparison (as of Feb 15, 2021) All games



Opponent	1st	2nd	Score	Mar	Total FG	FG Pct	3-Pointers	3FG Pct	Free Throws	FT Pct	Rebou	unds	Assist	T/Over	Block	Steal	Fouls
Towson	42/19	47/35	89-54	+35	35-63/18-49	.556/.367	15-29/7-16	.517/.438	4-4/11-14	1000/.786	34/26	+8	17/9	6/10	5/0	7/1	14/9
San Francisco	24/21	36/40	60-61	(1)	21-51/23-58	.412/.397	3-12/13-28	.250/.464	15-18/2-4	.833/.500	36/32	+4	5/14	8/8	6/3	3/6	12/16
SAINT FRANCIS (PA)	45/13	31/38	76-51	+25	30-58/18-50	.517/.360	5-22/7-24	.227/.292	11-12/8-13	.917/.615	38/25	+13	18/10	9/10	3/0	5/5	15/12
KENT ST.	29/22	33/40	71-64	+7	21-44/25-63	.477/.397	7-18/9-32	.389/.281	22-30/5-6	.733/.833	32/30	+2	14/12	12/12	4/0	6/8	13/25
WILLIAM & MARY	36/14	40/26	76-40	+36	28-55/14-50	.509/.280	9-26/3-17	.346/.176	11-14/9-10	.786/.900	35/29	+6	16/6	7/17	5/0	8/3	9/16
Gonzaga	31/44	44/54	75-98	(23)	26-54/35-58	.481/.603	10-25/10-20	.400/.500	13-16/18-23	.813/.783	25/31	(6)	14/26	15/7	4/2	4/8	20/17
Notre Dame	30/24	36/33	66-57	+9	27-58/18-45	.466/.400	8-26/5-20	.308/.250	4-8/16-21	.500/.762	35/31	+4	14/13	5/7	3/1	3/3	15/11
WAKE FOREST	34/39	36/22	70-61	+9	28-52/23-45	.538/.511	6-20/10-19	.300/.526	8-10/5-11	.800/.455	26/26	-	11/12	6/13	1/1	10/4	8/12
Boston College	29/26	32/23	61-49	+12	24-53/17-55	.453/.309	4-15/6-21	.267/.286	9-10/9-15	.900/.600	33/37	(4)	7/9	7/11	6/6	3/3	15/10
NOTRE DAME	37/25	43/43	80-68	+12	31-57/22-51	.544/.431	12-24/5-22	.500/.227	6-7/19-20	.857/.950	29/27	+2	16/10	8/7	3/2	3/4	17/8
Clemson	33/17	52/33	85-50	+35	34-56/21-52	.607/.404	15-27/5-23	.556/.217	2-2/3-4	1000/.750	33/21	+12	22/7	7/9	1/2	6/2	8/8
GEORGIA TECH	32/36	32/26	64-62	+2	25-52/24-53	.481/.453	8-18/9-15	.444/.600	6-7/5-6	.857/.833	32/25	+7	14/12	9/6	7/8	2/8	8/11
SYRACUSE	35/26	46/32	81-58	+23	29-59/22-59	.492/.373	14-31/5-24	.452/.208	9-11/9-10	.818/.900	41/28	+13	23/10	13/12	5/2	7/9	8/10
Virginia Tech	29/21	22/44	51-65	(14)	19-52/22-44	.365/.500	10-28/9-18	.357/.500	3-4/12-14	.750/.857	24/30	(6)	9/13	9/12	1/4	6/2	16/8
NC State	28/24	36/33	64-57	+7	19-41/23-53	.463/.434	6-17/4-14	.353/.286	20-22/7-12	.909/.583	24/31	(7)	12/9	11/12	3/0	5/6	13/16
PITTSBURGH	30/27	43/39	73-66	+7	25-47/26-60	.532/.433	12-24/4-14	.500/.286	11-14/10-15	.786/.667	27/33	(6)	13/11	12/9	2/1	5/4	15/11
Georgia Tech	20/26	37/23	57-49	+8	24-49/18-50	.490/.360	7-20/4-21	.350/.190	2-2/9-11	1000/.818	35/21	+14	16/11	17/8	7/2	2/6	9/9
NORTH CAROLINA	27/18	33/30	60-48	+12	19-48/20-58	.396/.345	10-22/2-16	.455/.125	12-19/6-12	.632/.500	34/41	(7)	16/11	6/8	5/2	4/6	14/18
Florida St.	25/45	35/36	60-81	(21)	22-47/29-58	.468/.500	9-23/13-24	.391/.542	7-12/10-13	.583/.769	25/31	(6)	14/17	13/5	4/2	3/9	15/12

Note: Game totals are displayed in the format TEAM/OPPONENT for each category



2020-21 Virginia Basketball Virginia Points-Rebounds-Assists (as of Feb 15, 2021) All games



				00	01	02	04	05	10	11
Opponent	Date	Score		CLARK,KIHE	ABDUR-RAHI	BEEKMAN,RE	MCKOY, JUST	NIXON, JAYD	HAUSER,SAM	POINDEXTER
vs Towson	11/25/20	89-54	W	7-0-3	3-0-0	3-2-2	2-5-3	0-1-0	19-8-3	0-0-0
vs San Francisco	11/27/20	60-61	L	9-2-2	DNP	11-4-0	11-6-1	DNP	10-6-0	DNP
SAINT FRANCIS (PA)	12/01/20	76-51	W	0-0-3	0-1-1	2-2-4	7-2-1	DNP	11-6-0	0-0-0
KENT ST.	12/04/20	71-64	W	14-1-3	DNP	4-3-0	0-2-1	DNP	18-7-4	DNP
WILLIAM & MARY	12/22/20	76-40	W	6-2-4	2-1-0	6-2-4	3-1-1	0-0-0	9-3-2	DNP
vs Gonzaga	12/26/20	75-98	L	19-2-4	0-0-0	3-2-4	5-2-0	DNP	10-5-1	DNP
at Notre Dame	12/30/20	66-57	W	19-3-5	DNP	0-1-0	6-6-1	DNP	13-10-4	DNP
WAKE FOREST	01/06/21	70-61	W	10-1-3	DNP	12-1-3	6-5-0	DNP	16-11-3	DNP
at Boston College	01/09/21	61-49	W	12-3-3	DNP	4-3-3	2-4-0	DNP	17-10-1	DNP
NOTRE DAME	01/13/21	80-68	W	12-1-6	DNP	7-4-3	DNP	DNP	15-9-1	DNP
at Clemson	01/16/21	85-50	W	12-0-5	2-0-1	8-5-6	0-1-0	DNP	14-8-2	DNP
GEORGIA TECH	01/23/21	64-62	W	2-3-8	DNP	6-5-3	DNP	DNP	22-6-0	DNP
SYRACUSE	01/25/21	81-58	W	4-4-9	0-0-0	10-5-5	0-0-0	DNP	21-7-3	DNP
at Virginia Tech	01/30/21	51-65	L	11-2-0	DNP	1-1-3	2-2-0	DNP	10-5-1	DNP
at NC State	02/03/21	64-57	W	8-2-6	DNP	8-5-1	0-1-0	DNP	18-5-1	DNP
PITTSBURGH	02/06/21	73-66	W	11-1-8	DNP	4-0-2	DNP	DNP	23-6-1	DNP
at Georgia Tech	02/10/21	57-49	W	14-3-6	DNP	7-5-2	DNP	DNP	8-10-5	DNP
NORTH CAROLINA	02/13/21	60-48	W	6-2-5	0-0-0	1-8-7	DNP	DNP	17-5-2	DNP
at Florida St.	02/15/21	60-81	L	12-3-4	0-0-0	0-2-3	5-2-0	DNP	11-5-0	DNP
				12	13	21	22	23	24	25
Opponent	Date	Score		COLEMAN,CH	MORSELL,CA	SHEDRICK,K	CAFFARO,FR	STATTMANN,	KATSTRA,AU	III,TREY M
vs Towson	11/25/20	89-54	W	COLEMAN,CH 0-1-0	MORSELL,CA 5-4-2	SHEDRICK,K 2-0-1	CAFFARO,FR 0-1-0	STATTMANN, 8-2-0	KATSTRA,AU 0-0-0	III,TREY M 21-3-0
vs Towson vs San Francisco	11/25/20 11/27/20	89-54 60-61	L	COLEMAN,CH 0-1-0 DNP	MORSELL,CA 5-4-2 4-1-0	SHEDRICK,K 2-0-1 0-3-0	CAFFARO,FR 0-1-0 DNP	<u>STATTMANN,</u> 8-2-0 2-1-0	KATSTRA,AU 0-0-0 DNP	III,TREY M 21-3-0 4-1-0
vs Towson vs San Francisco SAINT FRANCIS (PA)	11/25/20 11/27/20 12/01/20	89-54 60-61 76-51	L W	COLEMAN,CH 0-1-0 DNP 0-0-0	MORSELL,CA 5-4-2 4-1-0 7-0-2	SHEDRICK,K 2-0-1 0-3-0 12-8-0	CAFFARO,FR 0-1-0 DNP 0-0-0	STATTMANN, 8-2-0 2-1-0 4-4-2	KATSTRA,AU 0-0-0 DNP 0-1-0	III,TREY M 21-3-0 4-1-0 10-4-1
vs Towson vs San Francisco SAINT FRANCIS (PA) KENT ST.	11/25/20 11/27/20 12/01/20 12/04/20	89-54 60-61 76-51 71-64	L W W	COLEMAN,CH 0-1-0 DNP 0-0-0 DNP	MORSELL,CA 5-4-2 4-1-0 7-0-2 4-0-1	SHEDRICK,K 2-0-1 0-3-0 12-8-0 0-0-0	CAFFARO,FR 0-1-0 DNP 0-0-0 DNP	STATTMANN, 8-2-0 2-1-0 4-4-2 DNP	KATSTRA,AU 0-0-0 DNP 0-1-0 DNP	III,TREY M 21-3-0 4-1-0 10-4-1 8-4-2
vs Towson vs San Francisco SAINT FRANCIS (PA) KENT ST. WILLIAM & MARY	11/25/20 11/27/20 12/01/20 12/04/20 12/22/20	89-54 60-61 76-51 71-64 76-40	L W W	COLEMAN,CH 0-1-0 DNP 0-0-0 DNP 0-0-0	MORSELL,CA 5-4-2 4-1-0 7-0-2 4-0-1 6-2-0	<u>SHEDRICK,K</u> 2-0-1 0-3-0 12-8-0 0-0-0 10-7-0	CAFFARO,FR 0-1-0 DNP 0-0-0 DNP 2-2-0	STATTMANN, 8-2-0 2-1-0 4-4-2 DNP DNP	KATSTRA,AU 0-0-0 DNP 0-1-0 DNP 3-0-0	III,TREY M 21-3-0 4-1-0 10-4-1 8-4-2 15-4-3
vs Towson vs San Francisco SAINT FRANCIS (PA) KENT ST. WILLIAM & MARY vs Gonzaga	11/25/20 11/27/20 12/01/20 12/04/20 12/22/20 12/22/20	89-54 60-61 76-51 71-64 76-40 75-98	L W W	COLEMAN,CH 0-1-0 DNP 0-0-0 DNP 0-0-0 DNP	MORSELL,CA 5-4-2 4-1-0 7-0-2 4-0-1 6-2-0 8-1-0	<u>SHEDRICK,K</u> 2-0-1 0-3-0 12-8-0 0-0-0 10-7-0 0-4-2	CAFFARO,FR 0-1-0 DNP 0-0-0 DNP 2-2-0 0-0-1	STATTMANN, 8-2-0 2-1-0 4-4-2 DNP DNP DNP	KATSTRA,AU 0-0-0 DNP 0-1-0 DNP 3-0-0 DNP	III,TREY M 21-3-0 4-1-0 10-4-1 8-4-2 15-4-3 15-3-2
vs Towson vs San Francisco SAINT FRANCIS (PA) KENT ST. WILLIAM & MARY vs Gonzaga at Notre Dame	11/25/20 11/27/20 12/01/20 12/04/20 12/22/20 12/26/20 12/30/20	89-54 60-61 76-51 71-64 76-40 75-98 66-57	L W W L W	COLEMAN,CH 0-1-0 DNP 0-0-0 DNP 0-0-0 DNP DNP DNP	MORSELL,CA 5-4-2 4-1-0 7-0-2 4-0-1 6-2-0 8-1-0 6-2-1	SHEDRICK,K 2-0-1 0-3-0 12-8-0 0-0-0 10-7-0 0-4-2 2-1-0	CAFFARO,FR 0-1-0 DNP 0-0-0 DNP 2-2-0 0-0-1 DNP	STATTMANN, 8-2-0 2-1-0 4-4-2 DNP DNP DNP DNP DNP DNP DNP	KATSTRA,AU 0-0-0 DNP 0-1-0 DNP 3-0-0 DNP DNP	III,TREY M 21-3-0 4-1-0 10-4-1 8-4-2 15-4-3 15-3-2 5-4-1
vs Towson vs San Francisco SAINT FRANCIS (PA) KENT ST. WILLIAM & MARY vs Gonzaga at Notre Dame WAKE FOREST	11/25/20 11/27/20 12/01/20 12/04/20 12/22/20 12/26/20 12/30/20 01/06/21	89-54 60-61 76-51 71-64 76-40 75-98 66-57 70-61	L W W L W	COLEMAN,CH 0-1-0 DNP 0-0-0 DNP 0-0-0 DNP DNP DNP	MORSELL,CA 5-4-2 4-1-0 7-0-2 4-0-1 6-2-0 8-1-0 6-2-1 DNP	SHEDRICK,K 2-0-1 0-3-0 12-8-0 0-0-0 10-7-0 0-4-2 2-1-0 2-0-0	CAFFARO,FR 0-1-0 DNP 0-0-0 DNP 2-2-0 0-0-1 DNP DNP	STATTMANN, 8-2-0 2-1-0 4-4-2 DNP	KATSTRA,AU 0-0-0 DNP 0-1-0 DNP 3-0-0 DNP DNP DNP DNP	III,TREY M 21-3-0 4-1-0 10-4-1 8-4-2 15-4-3 15-3-2 5-4-1 13-1-2
vs Towson vs San Francisco SAINT FRANCIS (PA) KENT ST. WILLIAM & MARY vs Gonzaga at Notre Dame WAKE FOREST at Boston College	11/25/20 11/27/20 12/01/20 12/04/20 12/22/20 12/26/20 12/30/20 01/06/21 01/09/21	89-54 60-61 76-51 71-64 76-40 75-98 66-57 70-61 61-49	L W W L W W	COLEMAN,CH 0-1-0 DNP 0-0-0 DNP 0-0-0 DNP DNP DNP DNP DNP	MORSELL,CA 5-4-2 4-1-0 7-0-2 4-0-1 6-2-0 8-1-0 6-2-1 DNP DNP	SHEDRICK,K 2-0-1 0-3-0 12-8-0 0-0-0 10-7-0 0-4-2 2-1-0 2-0-0 DNP	CAFFARO,FR 0-1-0 DNP 0-0-0 DNP 2-2-0 0-0-1 DNP DNP 0-0-0	STATTMANN, 8-2-0 2-1-0 4-4-2 DNP	KATSTRA,AU 0-0-0 DNP 0-1-0 DNP 3-0-0 DNP DNP DNP DNP DNP	III,TREY M 21-3-0 4-1-0 10-4-1 8-4-2 15-4-3 15-3-2 5-4-1 13-1-2 8-4-0
vs Towson vs San Francisco SAINT FRANCIS (PA) KENT ST. WILLIAM & MARY vs Gonzaga at Notre Dame WAKE FOREST at Boston College NOTRE DAME	11/25/20 11/27/20 12/01/20 12/04/20 12/22/20 12/26/20 12/30/20 01/06/21 01/09/21 01/13/21	89-54 60-61 76-51 71-64 76-40 75-98 66-57 70-61 61-49 80-68	L W W L W W W	COLEMAN,CH 0-1-0 DNP 0-0-0 DNP 0-0-0 DNP DNP DNP DNP DNP DNP DNP	MORSELL,CA 5-4-2 4-1-0 7-0-2 4-0-1 6-2-0 8-1-0 6-2-1 DNP DNP DNP 15-4-0	SHEDRICK,K 2-0-1 0-3-0 12-8-0 0-0-0 10-7-0 0-4-2 2-1-0 2-0-0 DNP	CAFFARO,FR 0-1-0 DNP 0-0-0 DNP 2-2-0 0-0-1 DNP DNP 0-0-0 3-1-1	STATTMANN, 8-2-0 2-1-0 4-4-2 DNP	KATSTRA,AU 0-0-0 DNP 0-1-0 DNP 3-0-0 DNP DNP DNP DNP DNP DNP DNP	III,TREY M 21-3-0 4-1-0 10-4-1 8-4-2 15-4-3 15-3-2 5-4-1 13-1-2 8-4-0 10-0-4
vs Towson vs San Francisco SAINT FRANCIS (PA) KENT ST. WILLIAM & MARY vs Gonzaga at Notre Dame WAKE FOREST at Boston College NOTRE DAME at Clemson	11/25/20 11/27/20 12/01/20 12/04/20 12/22/20 12/26/20 12/30/20 01/06/21 01/09/21 01/13/21 01/16/21	89-54 60-61 76-51 71-64 76-40 75-98 66-57 70-61 61-49 80-68 85-50	L W W L W W	COLEMAN,CH 0-1-0 DNP 0-0-0 DNP 0-0-0 DNP DNP DNP DNP DNP 0NP 0-0-0	MORSELL,CA 5-4-2 4-1-0 7-0-2 4-0-1 6-2-0 8-1-0 6-2-1 0NP 0NP 15-4-0 5-1-0	SHEDRICK,K 2-0-1 0-3-0 12-8-0 0-0-0 10-7-0 0-4-2 2-1-0 2-0-0 DNP DNP DNP DNP	CAFFARO,FR 0-1-0 DNP 0-0-0 DNP 2-2-0 0-0-1 DNP DNP 0-0-0 3-1-1 2-2-0	STATTMANN, 8-2-0 2-1-0 4-4-2 DNP	KATSTRA,AU 0-0-0 DNP 0-1-0 DNP ONP ONP ONP ONP ONP ONP ONP ONP ONP	III,TREY M 21-3-0 4-1-0 10-4-1 8-4-2 15-4-3 15-3-2 5-4-1 13-1-2 8-4-0 10-0-4 13-3-1
vs Towson vs San Francisco SAINT FRANCIS (PA) KENT ST. WILLIAM & MARY vs Gonzaga at Notre Dame WAKE FOREST at Boston College NOTRE DAME at Clemson GEORGIA TECH	11/25/20 11/27/20 12/01/20 12/04/20 12/22/20 12/26/20 12/30/20 01/06/21 01/09/21 01/13/21 01/16/21 01/23/21	89-54 60-61 76-51 71-64 76-40 75-98 66-57 70-61 61-49 80-68 85-50 64-62	L W W L W W W	COLEMAN,CH 0-1-0 DNP 0-0-0 DNP 0-0-0 DNP DNP DNP DNP 0-0-0 DNP	MORSELL,CA 5-4-2 4-1-0 7-0-2 4-0-1 6-2-0 8-1-0 6-2-1 DNP DNP DNP 15-4-0 5-1-0 9-4-1	SHEDRICK,K 2-0-1 0-3-0 12-8-0 0-0-0 10-7-0 2-1-0 2-0-0 DNP DNP DNP DNP DNP DNP DNP	CAFFARO,FR 0-1-0 DNP 0-0-0 DNP 2-2-0 0-0-1 DNP DNP 0-0-0 3-1-1 2-2-0 4-3-0	STATTMANN, 8-2-0 2-1-0 4-4-2 DNP	KATSTRA,AU 0-0-0 DNP 0-1-0 DNP JONP DNP DNP	III,TREY M 21-3-0 4-1-0 10-4-1 8-4-2 15-4-3 15-3-2 5-4-1 13-1-2 8-4-0 10-0-4 13-3-1 3-1-0
vs Towson vs San Francisco SAINT FRANCIS (PA) KENT ST. WILLIAM & MARY vs Gonzaga at Notre Dame WAKE FOREST at Boston College NOTRE DAME at Clemson GEORGIA TECH SYRACUSE	11/25/20 11/27/20 12/01/20 12/04/20 12/22/20 12/26/20 12/30/20 01/06/21 01/09/21 01/13/21 01/13/21 01/16/21 01/23/21	89-54 60-61 76-51 71-64 76-40 75-98 66-57 70-61 61-49 80-68 85-50 64-62 81-58	L W W W W W W W W	COLEMAN,CH 0-1-0 DNP 0-0-0 DNP 0-0-0 DNP DNP DNP 0-0-0 DNP 0-0-0 DNP 0-0-0 DNP	MORSELL,CA 5-4-2 4-1-0 7-0-2 4-0-1 6-2-0 8-1-0 6-2-1 DNP DNP 5-1-0 9-15-4-0 9-4-1 7-2-0	SHEDRICK,K 2-0-1 0-3-0 12-8-0 0-0-0 10-7-0 0-4-2 2-1-0 2-0-0 DNP	CAFFARO,FR 0-1-0 DNP 0-0-0 DNP 2-2-0 0-0-1 DNP 0-0-0 3-1-1 2-2-0 4-3-0 2-2-0	STATTMANN, 8-2-0 2-1-0 4-4-2 DNP	KATSTRA,AU 0-0-0 DNP 0-1-0 DNP	III,TREY M 21-3-0 4-1-0 10-4-1 8-4-2 15-4-3 15-3-2 5-4-1 13-1-2 8-4-0 10-0-4 13-3-1 3-1-0 16-7-2
vs Towson vs San Francisco SAINT FRANCIS (PA) KENT ST. WILLIAM & MARY vs Gonzaga at Notre Dame WAKE FOREST at Boston College NOTRE DAME at Clemson GEORGIA TECH SYRACUSE at Virginia Tech	11/25/20 11/27/20 12/01/20 12/04/20 12/22/20 12/26/20 12/30/20 01/06/21 01/09/21 01/13/21 01/16/21 01/23/21 01/25/21 01/30/21	89-54 60-61 76-51 71-64 76-40 75-98 66-57 70-61 61-49 80-68 85-50 64-62 81-58 51-65	L W W W W W W W W W	COLEMAN,CH 0-1-0 DNP 0-0-0 DNP 0-0-0 DNP DNP DNP DNP 0-0-0 DNP 0-0-0 DNP DNP DNP 0-0-0 DNP	MORSELL,CA 5-4-2 4-1-0 7-0-2 4-0-1 6-2-0 8-1-0 6-2-1 DNP DNP DNP 15-4-0 5-1-0 9-4-1 7-2-0 4-1-2	SHEDRICK,K 2-0-1 0-3-0 12-8-0 0-0-0 10-7-0 0-4-2 2-1-0 2-0-0 DNP	CAFFARO,FR 0-1-0 DNP 0-0-0 DNP 2-2-0 0-0-1 DNP 0-0-0 3-1-1 2-2-0 4-3-0 2-2-0 0-2-0	STATTMANN, 8-2-0 2-1-0 4-4-2 DNP	KATSTRA,AU 0-0-0 DNP 0-1-0 DNP 3-0-0 DNP DNP	III,TREY M 21-3-0 4-1-0 10-4-1 8-4-2 15-3-2 5-4-1 13-1-2 8-4-0 10-0-4 13-3-1 3-1-0 16-7-2 10-6-1
vs Towson vs San Francisco SAINT FRANCIS (PA) KENT ST. WILLIAM & MARY vs Gonzaga at Notre Dame WAKE FOREST at Boston College NOTRE DAME at Clemson GEORGIA TECH SYRACUSE at Virginia Tech at NC State	11/25/20 11/27/20 12/01/20 12/04/20 12/22/20 12/26/20 12/30/20 01/06/21 01/09/21 01/13/21 01/13/21 01/23/21 01/25/21 01/30/21 02/03/21	89-54 60-61 76-51 71-64 76-40 75-98 66-57 70-61 61-49 80-68 85-50 64-62 81-58 51-65 64-57	L W W W W W W W W W U U	COLEMAN,CH 0-1-0 DNP 0-0-0 DNP 0-0-0 DNP DNP 0NP 0NP 0-0-0 DNP 0-0-0 DNP 0NP 0NP 0NP 0NP	MORSELL,CA 5-4-2 4-1-0 7-0-2 4-0-1 6-2-0 8-1-0 6-2-1 DNP 15-4-0 5-1-0 9-4-1 7-2-0 4-1-2 0-0-1	SHEDRICK,K 2-0-1 0-3-0 12-8-0 0-0-0 10-7-0 0-4-2 2-1-0 2-0-0 DNP	CAFFARO,FR 0-1-0 DNP 0-0-0 DNP 2-2-0 0-0-1 DNP DNP 0-0-0 3-1-1 2-2-0 4-3-0 2-2-0 0-2-0 0-2-0 0-0-0	STATTMANN, 8-2-0 2-1-0 4-4-2 DNP DNP	KATSTRA,AU 0-0-0 DNP 0-1-0 DNP 3-0-0 DNP DNP	III,TREY M 21-3-0 4-1-0 10-4-1 8-4-2 15-3-2 5-4-1 13-1-2 8-4-0 10-0-4 13-3-1 3-1-0 16-7-2 10-6-1 18-5-0
vs Towson vs San Francisco SAINT FRANCIS (PA) KENT ST. WILLIAM & MARY vs Gonzaga at Notre Dame WAKE FOREST at Boston College NOTRE DAME at Clemson GEORGIA TECH SYRACUSE at Virginia Tech at NC State PITTSBURGH	11/25/20 11/27/20 12/01/20 12/04/20 12/22/20 12/26/20 12/30/20 01/06/21 01/09/21 01/13/21 01/16/21 01/23/21 01/25/21 01/25/21 01/30/21 02/03/21 02/06/21	89-54 60-61 76-51 71-64 76-40 75-98 66-57 70-61 61-49 80-68 85-50 64-62 81-58 51-65 64-57 73-66	L W W U W W W W W W U U U W	COLEMAN,CH 0-1-0 DNP 0-0-0 DNP DNP DNP DNP 0-0-0 DNP 0-0-0 DNP DNP DNP DNP DNP DNP DNP DNP DNP	MORSELL,CA 5-4-2 4-1-0 7-0-2 4-0-1 6-2-0 8-1-0 6-2-1 DNP DNP 15-4-0 5-1-0 9-4-1 7-2-0 4-1-2 0-0-1 0-0-0	SHEDRICK,K 2-0-1 0-3-0 12-8-0 0-0-0 10-7-0 0-4-2 2-1-0 2-0-0 DNP	CAFFARO,FR 0-1-0 DNP 0-0-0 DNP 2-2-0 0-0-1 DNP 0-0-0 3-1-1 2-2-0 4-3-0 2-2-0 0-2-0 0-2-0 0-0	STATTMANN, 8-2-0 2-1-0 4-4-2 DNP DNP	KATSTRA,AU 0-0-0 DNP 0-1-0 DNP 3-0-0 DNP DNP	III,TREY M 21-3-0 4-1-0 10-4-1 8-4-2 15-4-3 15-3-2 5-4-1 13-1-2 8-4-0 10-0-4 13-3-1 3-1-0 16-7-2 10-6-1 18-5-0 8-4-0
vs Towson vs San Francisco SAINT FRANCIS (PA) KENT ST. WILLIAM & MARY vs Gonzaga at Notre Dame WAKE FOREST at Boston College NOTRE DAME at Clemson GEORGIA TECH SYRACUSE at Virginia Tech at NC State PITTSBURGH at Georgia Tech	11/25/20 11/27/20 12/01/20 12/04/20 12/22/20 12/26/20 12/30/20 01/06/21 01/09/21 01/13/21 01/16/21 01/23/21 01/25/21 01/25/21 01/30/21 02/03/21 02/06/21 02/10/21	89-54 60-61 76-51 71-64 75-98 66-57 70-61 61-49 80-68 85-50 64-62 81-58 51-65 64-57 73-66 57-49	L W W W W W W W W W U U	COLEMAN,CH 0-1-0 DNP 0-0-0 DNP 0-0-0 DNP DNP 0-0-0 DNP 0-0 0-0 DNP 0-0 DNP 0-0 0-0 DNP 0-0	MORSELL,CA 5-4-2 4-1-0 7-0-2 4-0-1 6-2-0 8-1-0 6-2-1 DNP DNP 5-4-2 0 4-0-1 0 4-0-1 6-2-0 8-1-0 0 15-4-0 5-1-0 9-4-1 7-2-0 4-1-2 0-0-1 0-0-0 0-0-0	SHEDRICK,K 2-0-1 0-3-0 12-8-0 0-0-0 10-7-0 0-4-2 2-1-0 2-0-0 DNP ONP ON ON	CAFFARO,FR 0-1-0 DNP 0-0-0 DNP 2-2-0 0-0-1 DNP 0-0-0 3-1-1 2-2-0 4-3-0 2-2-0 0-2-0 0-2-0 0-0-0 0-0-0 0-1-0 DNP	STATTMANN, 8-2-0 2-1-0 4-4-2 DNP DNP	KATSTRA,AU 0-0-0 DNP 0-1-0 DNP 3-0-0 DNP DNP	III,TREY M 21-3-0 4-1-0 10-4-1 8-4-2 15-4-3 15-3-2 5-4-1 13-1-2 8-4-0 10-0-4 13-3-1 3-10 16-7-2 10-6-1 18-5-0 8-4-0 18-5-1
vs Towson vs San Francisco SAINT FRANCIS (PA) KENT ST. WILLIAM & MARY vs Gonzaga at Notre Dame WAKE FOREST at Boston College NOTRE DAME at Clemson GEORGIA TECH SYRACUSE at Virginia Tech at NC State PITTSBURGH	11/25/20 11/27/20 12/01/20 12/04/20 12/22/20 12/26/20 12/30/20 01/06/21 01/09/21 01/13/21 01/16/21 01/23/21 01/25/21 01/25/21 01/30/21 02/03/21 02/06/21	89-54 60-61 76-51 71-64 76-40 75-98 66-57 70-61 61-49 80-68 85-50 64-62 81-58 51-65 64-57 73-66	L W W U W W W W W W U U U W	COLEMAN,CH 0-1-0 DNP 0-0-0 DNP DNP DNP DNP 0-0-0 DNP 0-0-0 DNP DNP DNP DNP DNP DNP DNP DNP DNP	MORSELL,CA 5-4-2 4-1-0 7-0-2 4-0-1 6-2-0 8-1-0 6-2-1 DNP DNP 15-4-0 5-1-0 9-4-1 7-2-0 4-1-2 0-0-1 0-0-0	SHEDRICK,K 2-0-1 0-3-0 12-8-0 0-0-0 10-7-0 0-4-2 2-1-0 2-0-0 DNP	CAFFARO,FR 0-1-0 DNP 0-0-0 DNP 2-2-0 0-0-1 DNP 0-0-0 3-1-1 2-2-0 4-3-0 2-2-0 0-2-0 0-2-0 0-0	STATTMANN, 8-2-0 2-1-0 4-4-2 DNP DNP	KATSTRA,AU 0-0-0 DNP 0-1-0 DNP 3-0-0 DNP DNP	III,TREY M 21-3-0 4-1-0 10-4-1 8-4-2 15-4-3 15-3-2 5-4-1 13-1-2 8-4-0 10-0-4 13-3-1 3-1-0 16-7-2 10-6-1 18-5-0 8-4-0



2020-21 Virginia Basketball Virginia Points-Rebounds-Assists (as of Feb 15, 2021) All games

				30	33	53
Opponent	Date	Score		HUFF, JAY	MCCORKLE,C	WOLDETENSA
vs Towson	11/25/20	89-54	W	14-4-0	0-1-2	5-2-1
vs San Francisco	11/27/20	60-61	L	4-7-1	DNP	5-0-1
SAINT FRANCIS (PA)	12/01/20	76-51	W	13-5-0	2-2-0	8-3-4
KENT ST.	12/04/20	71-64	W	18-11-1	DNP	5-1-2
WILLIAM & MARY	12/22/20	76-40	W	9-4-1	0-0-1	5-2-0
vs Gonzaga	12/26/20	75-98	L	9-6-0	DNP	6-0-0
at Notre Dame	12/30/20	66-57	W	15-5-1	DNP	0-1-1
WAKE FOREST	01/06/21	70-61	W	11-3-0	DNP	0-2-0
at Boston College	01/09/21	61-49	W	18-8-0	0-0-0	0-0-0
NOTRE DAME	01/13/21	80-68	W	18-5-1	DNP	DNP
at Clemson	01/16/21	85-50	W	12-7-5	3-1-1	14-5-1
GEORGIA TECH	01/23/21	64-62	W	18-5-2	DNP	0-0-0
SYRACUSE	01/25/21	81-58	W	21-12-2	0-0-0	0-1-2
at Virginia Tech	01/30/21	51-65	L	13-4-1	DNP	0-0-1
at NC State	02/03/21	64-57	W	12-6-3	DNP	0-0-0
PITTSBURGH	02/06/21	73-66	W	13-8-0	DNP	14-2-2
at Georgia Tech	02/10/21	57-49	W	6-9-1	DNP	4-1-1
NORTH CAROLINA	02/13/21	60-48	W	18-12-0	0-0-0	3-2-1
at Florida St.	02/15/21	60-81	L	4-2-1	0-0-0	12-1-1





2020-21 Virginia Basketball Virginia Game-by-Game Highs (as of Feb 15, 2021) All games



Opponent	Date	Score	Points	Rebounds	Assists	Steals	Blocked shots
vs Towson	11/25/20	89-54	21-Trey Murphy III	8-Sam Hauser	3-Justin McKoy Kihei Clark Sam Hauser	2-Reece Beekman Casey Morsell	3-Jay Huff
vs San Francisco	11/27/20	60-61	11-Justin McKoy Reece Beekman	7-Jay Huff	2-Kihei Clark	1-Kihei Clark Trey Murphy III Kody Stattmann	2-Jay Huff
SAINT FRANCIS (PA)	12/01/20	76-51	13-Jay Huff	8-Kadin Shedrick	4-Tomas Woldetensa Reece Beekman	3-Reece Beekman	3-Jay Huff
KENT ST.	12/04/20	71-64	18-Sam Hauser Jay Huff	11-Jay Huff	4-Sam Hauser	2-Tomas Woldetensa Trey Murphy III Reece Beekman	2-Jay Huff
WILLIAM & MARY	12/22/20	76-40	15-Trey Murphy III	7-Kadin Shedrick	4-Reece Beekman Kihei Clark	2-Kihei Clark	3-Jay Huff
vs Gonzaga	12/26/20	75-98	19-Kihei Clark	6-Jay Huff	4-Kihei Clark Reece Beekman	1-Tomas Woldetensa Trey Murphy III Sam Hauser Kadin Shedrick	3-Jay Huff
at Notre Dame	12/30/20	66-57	19-Kihei Clark	10-Sam Hauser	5-Kihei Clark	2-Casey Morsell	1-Casey Morsell Jay Huff Trey Murphy III
WAKE FOREST	01/06/21	70-61	16-Sam Hauser	11-Sam Hauser	3-Sam Hauser Kihei Clark Reece Beekman	5-Reece Beekman	1-Jay Huff
at Boston College	01/09/21	61-49	18-Jay Huff	10-Sam Hauser	3-Kihei Clark Reece Beekman	2-Sam Hauser	5-Jay Huff
NOTRE DAME	01/13/21	80-68	18-Jay Huff	9-Sam Hauser	6-Kihei Clark	3-Reece Beekman	2-Jay Huff
at Clemson	01/16/21	85-50	14-Tomas Woldetensa Sam Hauser	8-Sam Hauser	6-Reece Beekman	2-Reece Beekman Tomas Woldetensae	1-Sam Hauser
GEORGIA TECH	01/23/21	64-62	22-Sam Hauser	6-Sam Hauser	8-Kihei Clark	1-Reece Beekman Sam Hauser	5-Jay Huff
SYRACUSE	01/25/21	81-58	21-Jay Huff Sam Hauser	12-Jay Huff	9-Kihei Clark	2-Reece Beekman Kihei Clark	2-Jay Huff Trey Murphy III
at Virginia Tech	01/30/21	51-65	13-Jay Huff	6-Trey Murphy III	3-Reece Beekman	1-Trey Murphy III Jay Huff Casey Morsell Kihei Clark Tomas Woldetensae Sam Hauser	1-Jay Huff
at NC State	02/03/21	64-57	18-Sam Hauser Trey Murphy III	6-Jay Huff	6-Kihei Clark	2-Kihei Clark Jay Huff	2-Reece Beekman
PITTSBURGH	02/06/21		23-Sam Hauser	8-Jay Huff	8-Kihei Clark	2-Reece Beekman Trey Murphy III	2-Jay Huff
at Georgia Tech	02/10/21		18-Trey Murphy III	10-Sam Hauser	6-Kihei Clark	1-Sam Hauser Jay Huff	4-Jay Huff
NORTH CAROLINA	02/13/21		18-Jay Huff	12-Jay Huff	7-Reece Beekman	2-Trey Murphy III	4-Jay Huff
at Florida St.	02/15/21	60-81	13-Trey Murphy III	5-Sam Hauser Trey Murphy III	4-Kihei Clark	1-Kihei Clark Tomas Woldetensae Sam Hauser	2-Jay Huff

Individual Career History

Jabri Abdur-Rahim





					J		Nam											
Season	gp-gs min/avg	Total fg-fga	pct	3-Point fg-fga	pct	F-Throws	pct	off	Rebo def	tot	avg	pf	fo	ast	to	blk1	stl	Scoring pts avg
2020-21 TOTAL	8-0 37/4.6 8-0 37/4.6		.200 .200	1-7 1-7	.143 .143		1.000 1.000	0 0	2 2	2 2	0.3 0.3	7 7	0 0	2 2	1 1	1 1	1	7 0.9 7 0.9
·	·					Reece Bee	hmar	<u> </u>			•							
						Reele Dee		1										
Saacan	an ao min/oua	Total	not	3-Point	not	F-Throws		off	Rebo		0.10	nf	fo	act	to	hlk	otl	Scoring
Season 2020-21	<u>gp-gs</u> min/avg 19-15 548/28.8	<u>fg-fga</u> 33-84	pct .393	<u>fg-fga</u> 8-27	 .296	<u>ft-fta</u> 23-31	pct .742	off 3	<u>def</u> 57	<u>tot</u> 60	avg 3.2	 26	<u>fo</u> 0	ast 55	<u>to</u> 23	blk 8	<u>stl</u> 25	<u>pts avg</u> 97 5.1
TOTAL	19-15 548/28.8		.393	8-27	.296	23-31	.742	3	57	60	3.2	26	0	55	23	8	25	97 5.1
					F	rancisco (Caffar	0										
		Total	I	3-Point		F-Throws	<u> </u>		Rebo	unds	I						I	Scoring
Season	gp-gs min/avg	fg-fga	pct	fg-fga	pct	ft-fta	pct	off	def	tot	avg	pf	fo	ast	to	blk	stl	ptsavg_
2019-20	20-2 152/7.6	9-17	.529	0-0	.000	10-15	.667	10	14	24	1.2	24	0	0	9	5	2	28 1.4
2020-21 TOTAL	13-0 83/6.4 33-2 235/7.1		.571 .542	0-0 0-0	.000 .000	6-8 16-23	.750 .696	8 18	8 22	16 40	1.2 1.2	14 38	0 0	2 2	6 15	0 5	0 2	14 1.1 42 1.3
	·					Kihei C												
			1		1						1							
Season	qp-qs min/avq	Total fq-fqa	nct	3-Point	nct	F-Throws ft-fta		off	Rebo def		21/0	nf	fo	act	to	blk	ctl	Scoring
2018-19	gp-gs min/avg 38-20 1018/26.8	0 0	pct .350	fg-fga 29-85	 .341	33-40	pct .825	16	73	<u>tot</u> 89	avg 2.3	pf 52	0	ast 97	<u>to</u> 39	0	stl 28	pts avg 172 4.5
2019-20	30-30 1114/37.1		.375	36-96	.375	78-89	.876	11	114	125	4.2	54	0	176	105	3	37	324 10.8
2020-21 TOTAL	19-17 645/33.9 87-67 2777/31.9		.445 .387	14-47 79-228	.298 .346	36-51 147-180	.706 .817	4 31	31 218	35 249	1.8 2.9	21 127	0 0	87 360	42 186	0 3	12 77	188 9.9 684 7.9
	·					Chase Co												
			1		1						1							
Season	gp-gs min/avg	Total fq-fqa	pct	3-Point fg-fga	pct	F-Throws ft-fta	s pct	off	Rebo def	unds tot	avq	pf	fo	ast	to	blk	stl	Scoring pts avg
2019-20	17-0 87/5.1	0 0	.278	2-8	.250	0-0	.000	0	8	8	0.5	<u>9</u>	0	4	7	0	5	12 0.7
2020-21 TOTAL	4-0 6/1.5 21-0 93/4.4		.000 .278	0-0 2-8	.000 .250	0-0 0-0	.000 .000	0 0	1 9	1 9	0.3 0.4	0 9	0 0	0 4	0 7	0 0	0 5	0 0.0 12 0.6
TOTAL	21-0 93/4.4	5-16	.270	2-0	.200			0	9	9	0.4	7	0	4	1	U	J	12 0.0
						Sam Hai	user											
		Total		3-Point		F-Throws			Rebo									Scoring
Season 2020-21	gp-gs min/avg 19-19 650/34.2	fg-fga 105-207	pct .507	fg-fga 45-103	pct .437	ft-fta 27-32	pct .844	off 20	def 112	tot 132	avg 6.9	pf 25	fo 0	ast 34	to 23	blk 5	stl 11	pts avg 282 14.8
TOTAL	19-19 650/34.2		.507	45-103	.437	27-32	.844 .844		112	132	6.9 6.9	25 25	0	34 34	23 23	5	11	282 14.8
						Jay Hi	uff											
	I	Total	I	2 Doint			1		Rebo	unde	I						I	Scoring
Season	gp-gs min/avg	Total fg-fga	pct	3-Point fg-fga	pct	F-Throws ft-fta	pct	off	def	unas tot	avg	pf	fo	ast	to	blk	stl	Scoring pts avg
2017-18	12-0 106/8.8	17-25	.680	2-7	.286	5-8	.625	6	17	23	1.9	14	1	4	4	14	1	41 3.4
2018-19 2019-20	34-0 318/9.4 30-18 748/24.9		.604 .571	14-31 19-53	.452 .358	20-30 27-50	.667 .540	19 57	54 129	73 186	2.1 6.2	50 72	0 2	8 24	17 32	25 61	8 11	150 4.4 256 8.5
2020-21	19-19 497/26.2	97-158	.614	26-58	.448	26-33	.788	21	102	123	6.5	49	1	20	25	46	9	246 12.9
TOTAL	95-37 1669/17.6	277-463	.598	61-149	.409	78-121	.645	103	302	405	4.3	185	4	56	78	146	29	693 7.3



Individual Career History

ACC

							Trey Mur	ohy III											
			Total		3-Point		F-Throw:			Rebou	inds								Scoring
Season	gp-gs	min/avg	fg-fga	pct	fg-fga	pct	ft-fta	pct	off	def	tot	avg	pf	fo	ast	to	blk	stl	pts avg
2020-21 TOTAL	19-14 19-14	550/28.9 550/28.9	75-142 75-142	.528 .528	42-87 42-87	.483 .483	28-31 28-31	.903 .903	11 11	53 53	64 64	3.4 3.4	33 33	0 0	24 24	14 14	7 7	12 12	220 11.6 220 11.6
TOTAL	17-14	550/20.7	7 J-142	.520	42-07	.403		•		55		5.4	22	0	24	14	1	12	220 11.0
							Austin Ka	atstra											
C			Total		3-Point		F-Throw		- 66	Rebou				£ -			L. II.	- 41	Scoring
Season 2017-18	<u>gp-gs</u> 10-0		fg-fga 4-7	pct .571	fg-fga 1-4	pct .250	ft-fta 1-2	pct .500	off 0	def 5	tot 5	avg 0.5	 	<u>fo</u> 0	ast 0	<u>to</u> 1	blk 0	stl 1	<u>pts avg</u> 10 1.0
2018-19	11-0	29/2.6	4-10	.400	2-8	.250	0-0	.000	1	5	6	0.5	4	0	3	1	1	0	10 0.9
2019-20 2020-21	1-0 4-0	3/3.0 6/1.5	0-2 1-4	.000 .250	0-0 1-3	.000 .333	0-0 0-0	.000 .000	0 1	5 0	5 1	5.0 0.3	0 0	0 0	0 0	0 0	0 0	0 0	0 0.0 3 0.8
TOTAL	26-0	57/2.2	9-23	.391	4-15	.267	1-2	.500	2	15	17	0.7	5	0	3	2	1	1	23 0.9
						(Carson Mc	:Corkl	е										
		1	Total		3-Point		F-Throws	s		Rebou	inds								Scoring
Season	gp-gs	min/avg	fg-fga	pct	fg-fga	pct	ft-fta	pct	off	def	tot	avg	pf	fo	ast	to	blk	stl	pts avg
2020-21 TOTAL	8-0 8-0	22/2.8 22/2.8	2-5 2-5	.400 .400	1-4 1-4	.250 .250	0-0 0-0	.000 .000	1 1	3 3	4 4	0.5 0.5	1 1	0 0	4 4	0 0	0 0	1 1	5 0.6 5 0.6
							Justin M					1						1	
		1		1		1			_									1	
Season	gp-gs	min/avg	Total fg-fga	pct	3-Point fg-fga	pct	F-Throws ft-fta	s pct	off	Rebou def	inds tot	avg	pf	fo	ast	to	blk	stl	Scoring pts avg
2019-20	<u>99 93</u> 14-0	103/7.4	5-13	.385	0-0	.000	4-6	.667	5	10	15	1.1	11	0	1	3	1	1	14 1.0
2020-21 TOTAL	14-4 28-4	137/9.8 240/8.6	19-42 24-55	.452 .436	3-8 3-8	.375 .375	8-9 12-15	.889 .800	10 15	29 39	39 54	2.8 1.9	14 25	0 0	8 9	4 7	0 1	2 3	49 3.5 63 2.3
TOTAL	20 1	210/0.0	2100	. 100		.575			10			1.7	20	Ū	,	,		Ч	00 2.0
							Casey Mo	orseii											
Cassar	~~~~~	min (our	Total	n at	3-Point	mat	F-Throw		- 66	Rebou		0.10	f	6.	aat	4.0	b 11,		Scoring
Season 2019-20	<u>gp-gs</u> 30-13	min/avg 654/21.8	fg-fga 46-166	pct .277	fg-fga 15-85	pct .176	ft-fta 12-14	pct .857	off 8	def 43	<u>tot</u> 51	avg 1.7	 49	<u>fo</u> 0	<u>ast</u> 22	<u>to</u> 26	blk 5	stl 18	pts avg 119 4.0
2020-21	17-3 47-16	266/15.6	35-84 81-250	.417 .324	9-33	.273 .203	6-8	.750 .818	5 13	20 63	25 76	1.5	19 68	0 0	12 34	11 37	3 8	7 25	85 5.0 204 4.3
TOTAL	47-10	920/19.6	81-230	.324	24-118	.203	18-22		13	03	/0	1.6	00	0	34	37	ŏ	29	204 4.3
							Jayden N	lixon											
0			Total		3-Point		F-Throw:			Rebou									Scoring
Season 2018-19	gp-gs 14-0	min/avg 43/3.1	fg-fga 3-10	pct .300	fg-fga 0-3	pct .000	ft-fta 2-4	pct .500	off 3	def 5	tot 8	avg 0.6	pf 10	fo 0	ast 1	to 4	blk 2	stl 2	pts avg 8 0.6
2019-20	5-0	18/3.6	1-2	.500	0-1	.000	0-0	.000	1	1	2	0.4	1	0	0	2	0	0	2 0.4
2020-21 TOTAL	2-0 21-0	4/2.0 65/3.1	0-0 4-12	.000 .333	0-0 0-4	.000. .000.	0-0 2-4	.000 .500	0 4	1 7	1 11	0.5 0.5	1 12	0 0	0 1	0 6	0 2	0 2	0 0.0 10 0.5
·		·				•	lalachi Poi		er										
		I	Tatal	I				1		Dahar		1						I	Caratina
Season	gp-gs	min/avg	Total fg-fga	pct	3-Point fg-fga	pct	F-Throw: ft-fta	s pct	off	Rebou def	inds tot	avg	pf	fo	ast	to	blk	stl	Scoring pts avg
2020-21	2-0	3/1.5	0-2	.000	0-2	.000	0-0	.000	0	0	0	0.0	0	0	0	0	0	0	0 0.0
TOTAL	2-0	3/1.5	0-2	.000	0-2	.000	0-0	.000	0	0	0	0.0	0	0	0	0	0	0	0 0.0
							Kadin She	edrick											
			Total		3-Point		F-Throw			Rebou	inds								Scoring
Season 2020-21	gp-gs 11-0	min/avg 88/8.0	fg-fga 11-21	pct .524	fg-fga 0-1	pct .000	ft-fta 6-9	pct .667	off 12	def 12	tot 24	avg 2.2	pf 14	fo 0	ast 3	to 6	blk 4	stl 2	pts avg 28 2.5
TOTAL	11-0	88/8.0	11-21	.524 .524	0-1	.000	6-9 6-9	.667 .667	12	12	24 24	2.2 2.2	14 14	0	3	6	4	2	28 2.5 28 2.5



Individual Career History



							Kody Stat	ttmanr	1											
			Total		3-Point	3-Point F-Throws Rebounds fq-fqa pct ft-fta pct off def tot													Scori	ng
Season	gp-gs	min/avg	fg-fga	pct	fg-fga	pct	ft-fta	pct	off	def	tot	avg	pf	fo	ast	to	blk	stl	pts	avg
2018-19	18-0	73/4.1	9-21	.429	4-15	.267	8-9	.889	2	9	11	0.6	8	0	2	5	0	1	30	1.7
2019-20	24-10	514/21.4	33-98	.337	14-52	.269	6-9	.667	10	48	58	2.4	24	0	16	21	10	9	86	3.6
2020-21	4-0	34/8.5	7-12	.583	0-2	.000	0-0	.000	0	7	7	1.8	1	0	2	0	1	1	14	3.5
TOTAL	46-10	621/13.5	49-131	.374	18-69	.261	14-18	.778	12	64	76	1.7	33	0	20	26	11	11	130	2.8

						To	omas Wold	detens	ae											
			Total		3-Point								Scori	ng						
Season	gp-gs	min/avg	fg-fga	pct	fg-fga	pct	ft-fta	pct	off	def	tot	avg	pf	fo	ast	to	blk	stl	pts	avg
2019-20	29-22	785/27.1	65-187	.348	52-144	.361	8-9	.889	5	58	63	2.2	52	0	33	30	8	23	190	6.6
2020-21	18-4	249/13.8	27-63	.429	20-45	.444	7-8	.875	0	23	23	1.3	19	0	18	11	0	9	81	4.5
TOTAL	47-26	1034/22.0	92-250	.368	72-189	.381	15-17	.882	5	81	86	1.8	71	0	51	41	8	32	271	5.8