## 2020-21 VIRGINIA MEN'S BASKETBALL · GAME 24 · ACC TOURNAMENT · GREENSBORO, N.C. (GREENSBORO COLISEUM)

# RGIN

VIRGINIA ATHI FTICS MEDIA RELATIONS 295 Massie Road, Room 154 Charlottesville, VA 22904 Men's Basketball Contact: Erich Bacher 0: (434) 982-5530 C: (720) 318-5538 E-mail: bacher@virginia.edu Web: VirginiaSports.com Twitter: @UVAMensHoops, @ErichJBacher

23 NCAA TOURNAMENT APPEARANCES · 2019 NCAA CHAMPIONS · 3 NCAA FINAL FOURS · 11 ALL-AMERICANS · 26 ALL-ACC FIRST TEAM SELECTIONS

## GAME INFORMATION

Date / Time: Thursday, March 11, 2021 / Noon Site: Greensboro, N.C. / Greensboro, N.C. (23,500) TV: ESPN/2; Online: WatchESPN.com Sean McDonough, Cory Alexander & Allison Williams ESPN Radio: Jay Alter & Bob Valvano Radio: Virginia Sports Radio Network Dave Koehn & Jimmy Miller Satellite Radio: Sirius (84), XM (84), Internet (84) Live Stats: VirginiaSports.com Twitter: @UVAMensHoops Virginia All-Time vs. Syracuse: 9-6 2020-21: 1-0 (81-58 win) ACC Tournament: 0-0 Virginia All-Time vs. NC State: 68-84 2020-21: 1-1 (64-57 win and 68-61 loss) ACC Tournament: 3-14 (1-5 in Greensboro) 47 0 40 4 400 

2020-21 9	2020-21 SCHEDULE/RESULTS - 17-6, 13-4 ACC					
Date	Opponent	TV	Time/Result			
Nov. 25	[4] vs. Towson ^	TBA	W, 89-54			
Nov. 27	[4] vs. San Francisco ^	ESPN	L, 61-60			
Dec. 1	[15] St. Francis (Pa.)	ACCN	W, 76-51			
Dec. 4	[15] Kent State	ACCN	W, 71-64 ot			
Dec. 9	[18] Michigan St. (4) %	ESPN	Postponed			
Dec. 16	[17] at Wake Forest *	ACCN	Postponed			
Dec. 19	[17] vs. Villanova (7) #	FOX	Canceled			
Dec. 22	[16] William & Mary	ACCN	W, 76-40			
Dec. 26	[16] vs. Gonzaga (1) &	CBS	L, 98-75			
Dec. 30	[23] at Notre Dame *	ACCN	W, 66-57			
Jan. 2	[23] Virginia Tech (24) *	ACCN	Postponed			
Jan. 6	[22] Wake Forest *	RSN	W, 70-61			
Jan. 9	[22] at Boston College *	ACCN	W, 61-49			
Jan. 13	[18] Notre Dame *	ACCN	W, 80-68			
Jan. 16	[18] at Clemson (12) *	ESPN	W, 85-50			
Jan. 23	[13] Georgia Tech *	ACCN	W, 64-62			
Jan. 25	[8] Syracuse *	ESPN	W, 81-58			
Jan. 30	[8] at Virginia Tech (20) *	ACCN	L, 65-51			
Feb. 3	[14] at NC State *	ACCN	W, 64-57			
Feb. 6	[14] Pitt *	ESPN	W, 73-66			
Feb. 10	[9] at Georgia Tech *	RSN	W, 57-49			
Feb. 13	[9] No. Carolina (RV) *	ESPN	W, 60-48			
Feb. 15	[9] at Florida St. (17) *	ESPN	L, 81-60			
Feb. 20	[7] at Duke *	ESPN	L, 66-65			
Feb. 24	[15] NC State *	ACCN	L, 68-61			
Mar. 1	[21] Miami *	ACCN	W, 62-51			
Mar. 6	[21] at Louisville *	ESPN2	,			
Mar. 11	[16] Syracuse or	ESPN/	2 Noon			
	NC State **					

## Home Games in Bold

^ - Bubbleville, Uncasville, Conn.

- # Madison Square Garden, New York, N.Y.
- % ACC/B1G Challenge
- \* ACC game

\*\* - ACC Tournament game All Times Eastern

## **PRONUNCIATION GUIDE**

Jabri Abdur-Rahim	Juh-Bree Ab-
Kihei Clark	Key-Hey
Francisco Caffaro	Cuh-FAR-oh
Sam Hauser	How-Zer
Casey Morsell	More-SELL

der Ruh-heem

F

С

## NO. 1 SEED VIRGINIA CAVALIERS (17-6)

Head Coach: Tony Bennett (Green Bay, 1992)

Virginia: 294-102 (12th season), Career: 363-135 (15th season)

## #8 SEED SYRACUSE (15-8) OR #9 SEED NC STATE (13-9)

## FOR OPENERS

· No. 1 Seed Virginia (17-6) will play No. 8 Seed Syracuse (15-8) or No. 9 Seed NC State (13-9) in the ACC quarterfinals on Thursday, March 11. Tipoff at Greensboro Coliseum is set for Noon on ESPN or ESPN2.

Virginia earned its 10th ACC regular-season championship and sixth No. 1 seed for the ACC Tournament with its 68-58 win at Louisville on March 6.

· As of March 9, Virginia ranks third nationally in personal fouls per game (12.9), turnovers per game (9.3) and free throw percentage (81.2%), fifth in scoring defense (60.1), 13th in assist/ turnover ratio (1.49) and 3-point field goal percentage (38.6%), and 28th in field goal percentage (48.1%).

Sam Hauser was named to the All-ACC first team, while Jav Huff was named to the All-ACC second team and All-Defensive team. In addition, Kihei Clark earned All-ACC honorable mention honors.

· Sam Hauser (51.7 FG%, 44.4 3FG%, 87.5 FT%), Jay Huff (59.2 FG%, 40.6 3FG%, 83.7 FT%) and Trey Murphy (51.8 FG%, 44.6 3FG%, 91.9 FT%) are on pace to become the only players in UVA basketball history to shot 50 percent from the field, 40 percent from 3-point range and 80 percent from the free throw line in the same season.

## UVA ALL-TIME IN THE ACC TOURNAMENT

· Virginia will be the No. 1 seed for the ACC Tournament for the sixth time in school history and fifth under head coach Tony Bennett (2014-2015-2018-2019-2021)

· UVA captured ACC Tournament titles as the No. 6 seed in 1976, No. 1 seed in 2014 and No. 1 seed in 2018.

•The Cavaliers were the No. 2 seed in the 2020 ACC Tournament that was canceled due to the pandemic.

• The Cavaliers are 42-63 all-time in the ACC Tournament and 17-24 in Greensboro including the 2014 tournament title.

· UVA has posted a 9-3 mark as the top seed in the ACC Tournament (1-1 in 1981, 3-0 in 2014, 1-1 in 2015, 3-0 in 2018 and 1-1 in 2019).

· UVA has advanced to the ACC Tournament semifinals in five of the last six ACC tournaments.

· UVA went 1-1 in the 2019 ACC Tournament, defeating No. 8 seed NC State (76-56) and losing to No. 4 seed Florida State (69-59)

· Bennett is 11-8 all-time in the ACC Tournament.

#### VIRGINIA'S STARTING LINEUP AT LOUISVILLE (3/6/21) Pos. No. Player (Hometown) Yr. Ht. W G 0 Kihei Clark (Woodland Hills, Calif.) 5-9 1 Jr. G 2 Reece Beekman (Baton Rouge, La.) Fr. 6-3 1 G Jr. 6-9 2

- 25 Trey Murphy III (Durham, N.C.) 10 Sam Hauser (Stevens Point, Wis.) R-Sr. 6-8 F F 30 Jay Huff (Durham, N.C.) R-Sr. 7-1 2 **OFF THE BENCH** 53 Tomas Woldetensae (Bologna, Italy) G Sr.
- 4 Justin McKoy (Cary, N.C.) So. G 13 Casey Morsell (Fort Washington, Md.) So. 22 Francisco Caffaro (Sante Fe, Argentina) R-So. 7-0 2
- F 21 Kadin Shedrick (Raleigh, N.C.)

## A WIN VS. SYRACUSE OR NC STATE WOULD:

- · Send UVA to the ACC semifinals for the sixth time in eight years.
- · Give UVA 18 or more wins for the 10th straight season.
- · Give UVA a three-game winning streak.
- · Give UVA a two-game winning streak vs. Syracuse or 2-1 record vs. NC State this season.
- · Give UVA a program-best one win in each of the last seven ACC tournaments.
- · Give UVA its 26th win in the ACC Tournament guarterfinals.
- · Give Head coach Tony Bennett a 12-8 record in the ACC Tournament.
- · Give UVA a 2-1 mark on neutral courts in 2020-21.

## **HOO ARE THESE CAVALIERS?**

· Sam Hauser leads the team in scoring (15.8 ppg) and 3-pointers (59), and is second in rebounding (6.8 rpg). · Hauser is shooting 51.7 percent from the field, 44.4 percent from 3-point range and 87.5 percent from the foul line.

· Jay Huff leads the team in blocked shots (2.5 bpg) and rebounding (6.9 rpg), and is second in scoring (13.1 ppg). · Kihei Clark, who has handed out six or more assists in seven contests, has averaged 9.5 points and team-high 4.5 assists. • Trey Murphy III (11.1 ppg) leads UVA in free throw shooting (91.7%) and 3-point shooting (44.6%), and is second with 45 3-pointers.

· Reece Beekman is an excellent defender and has a team-high 27 steals.

·Tomas Woldetensae (42.9 3FG%), Casey Morsell (4.7 ppg), Justin McKoy (3.6 ppg and 3.1 rpg) and Francisco Caffaro add depth off the bench.

## LAST TIME OUT

· Sam Hauser had 24 points as then-No. 21 Virginia (17-6, 13-4 ACC) defeated Louisville (13-6, 8-5 ACC) 68-58 for its 10th ACC regular-season title on March 6.

· Hauser scored 14 of his season-high 24 points in the second half as UVA improved to 7-2 all-time at KFC Yum! Center.

•Trey Murphy III added 17 points and Jay Huff chipped in 10 points, six rebounds and four blocked shots.

· UVA limited Louisville's Carlik Jones to six points on 2 of 15 shooting.

•The Cavaliers shot 51.8 percent and were 11 of 11 from the free throw line.

· UVA outrebounded the Cardinals 34-30 and committed just five turnovers in the victory.

## DDC

-

R-Fr. 6-11 2

нτ.	wt.	PPG	RPG	NUIES
5-9	160	9.5	4.5(a)	5 or more assists in 11 games; 377 career assists
6-3	174	4.7	2.9	Team-high 27 steals; 6 points, 4 assists, 0 turnovers at Louisville
6-9	206	11.1	3.4	10+ points in 15 games; 44.6 3FG%; 17 points at Louisville
6-8	218	15.8	6.8	16.9 ppg & 7.1 rpg in ACC; 20+ pts in 5 gms; 1,646 career pts
7-1	240	13.1	6.9	13.8 ppg & 7.2 rpg in ACC; 5 double-doubles in 20-21
6-5	197	4.5	1.3	14 pts (4-5 3's) vs. Pitt; 14 pts (4-6 3's) at CLEM; 12 pts at FSU
6-8	215	3.6	3.1	16 points & 15 rebounds in last 3 games; 4 starts
6-3	196	4.5	1.3	Started 3 games; Season-high 15 points vs. Notre Dame
7-0	250	1.3	1.3	Played 16 games; Season-high 4 pts & 3 rebs vs. GT/Miami
6-11	216	2.5	2.2	Career-best 12p & 8r vs. SFU; Missed 8 games with illness

# VS.

## VIRGINIA HEAD COACH TONY BENNETT

· Dean and Markel Families Head Men's Basketball Coach Tony Bennett has a 294-102 (.742) mark in 12 seasons at Virginia and 363-135 (.729) career mark in 15 seasons.

· With the Feb. 13 win over North Carolina, Bennett became just the third coach in ACC men's basketball history to lead his program to 10-straight winning conference seasons, joining Dean Smith and Mike Krzyzewski.

· Bennett guided the Cavaliers to their 10th ACC regular-season championship in 2020-21, including the fifth in the last eight seasons.

· In 2018-19, Bennett led the Cavaliers to their first NCAA national championship, a share of their ninth ACC regular-season title and school-record 35 wins.

·The three-time National and four-time ACC Coach of the Year led the Cavaliers to their eighth straight season with 23 or more wins in 2019-20.

· Bennett became the 80th active Division I head coach to win his 300th career game against Marshall on Dec. 31, 2018. · Bennett was named the USBWA Henry Iba National Coach of the Year for the third time in 2018 to rank second all-time behind legendary John Wooden, who captured the award six times. · He has led UVA to outright ACC regular-season and tournament championships in the same season two times (2014 and 2018).

· Bennett guided UVA to six straight NCAA Tournament appearances from 2014-19 for the first time in school history and has led UVA to 29 or more wins in five of the past seven seasons. · Bennett is the fifth coach in ACC history to win at least three outright ACC regular-season titles (Frank McGuire, Dean Smith, Mike Krzyzewski and Roy Williams).

· Bennett has led UVA to a school-best 16 or more ACC wins in four of the last seven seasons and a school-record nine straight seasons with 11 or more ACC wins.

· He has led UVA to a school-best nine straight 20-win seasons. · Bennett guided UVA to a school-record 89 wins over three

seasons two times (2014-16, 2017-19 & 2018-20).

· Bennett led UVA to nine consecutive postseason appearances (2012-19) and six consecutive NCAA tournaments (2014-19). · Bennett led the Cavaliers to 30 wins in back-to-back seasons two times (2014-2015 and 2018-19).

· UVA is 149-62 (.706) in ACC play (84-21 at home & 65-41 away), 164-29 (.850) at home and 145-40 (.784) in nonconference action (82-7 at JPJ) under Bennett.

· Bennett ranks third all-time in winning percentage (.706) among ACC head coaches with 100 or more ACC regular-season wins.

## ALL-TIME VS. SYRACUSE

· UVA is 9-6 all-time against Syracuse, including an 8-2 mark in ACC action, in the series that dates back to 1983-84. · Virginia defeated the Orange 81-58 on Jan. 25 at John Paul Jones Arena.

· UVA is 1-2 vs. Syracuse in neutral-site contests.

· The teams would meet for the first time in the ACC Tournament. · UVA has held the Orange to 68 or fewer points in each of the last 11 meetings between the teams.

· Head coach Tony Bennett is 8-3 all-time against Syracuse.

## LAST TIME VS. THE ORANGE

· Jay Huff scored a career-high 21 points and Sam Hauser added 21 points on seven 3-pointers as then-No. 8 Virginia beat Syracuse 81-58 on Jan. 25.

· Huff tied a career high with 12 rebounds and UVA made 14 3-pointers in the win.

·Trey Murphy III chipped in 16 points and Reece Beekman added 10 points, five rebounds and five assists.

· Kihei Clark had a game-high nine assists for UVA.

## ALL-TIME VS. NC STATE

· Virginia is 68-84 all-time vs. NC State in the series that dates back to 1912-13.

• The Cavaliers are 3-14 vs. the Wolfpack in the ACC Tournament. · UVA is 13-2 in their last 15 regular-season games against NC State and 14-4 in their last 18 games overall including a pair of losses in the ACC Tournament.

· UVA won at NC State (64-57) and suffered a home loss (68-61) vs. the Wolfpack.

## NATIONAL DEFENSIVE POINTS PER GAME **RANKINGS UNDER TONY BENNETT**

Veer	Cabaal	Dto /Om	Denk
Year	School	Pts/Gm	Rank
2006-07	Washington State	59.5	17th
2007-08	Washington State	56.4	3rd
2008-09	Washington State	55.4	1st
2009-10	Virginia	63.6	54th
2010-11	Virginia	62.4	36th
2011-12	Virginia	54.2	2nd
2012-13	Virginia	55.6	5th
2013-14	Virginia	55.7	1st
2014-15	Virginia	51.5	1st
2015-16	Virginia	60.1	2nd
2016-17	Virginia	56.4	1st
2017-18	Virginia	54.0	1st
2018-19	Virginia	56.1	1st
2019-20	Virginia	52.4	1st
2020-21	Virginia	60.1	5th

· UVA has limited the Wolfpack to 57 or fewer points in nine of the last 11 games in the series.

• Tony Bennett is 14-4 vs. NC State as head coach at Virginia.

## LAST TIME VS. THE WOLFPACK

· Cam Hayes tallied 16 points and DJ Funderburk added 14 as NC State defeated then-No. 15 Virginia 68-61 on Feb. 24 at John Paul Jones Arena.

· Sam Hauser led Virginia with 21 points, while Jay Huff added 19 points, 11 rebounds and five blocked shots.

 $\cdot\,\text{NC}$  State raced to a 17-4 lead, but the Cavaliers pulled ahead 35-33 before the Wolfpack pulled away for the win.

· NC State outrebounded Virginia, 31-30, and made 23 of 28 free throws in the win.

 $\cdot$  UVA shot 37 percent from the field, but was 14 of 14 from the foul line.

## **GETTING OFFENSIVE IN 2020**

Virginia has scored 70 or more points in 10 games (9-1) and is averaging 68.5 points per game.

· UVA is shooting 48.1 percent from the field, best since 49.1 percent in 2015-16.

· UVA's 89 points against Towson were its most since scoring 100 against Marshall during the 2018-19 season.

· UVA ranks third nationally in free throw percentage (81.2%), 13th nationally in 3-point field goal percentage (38.6%) and

28th in field goal percentage (48.1%).

· UVA's 81.2 percent free throw shooting is its best in school history, while its 38.6 percent 3-point shooting ranks fourth.

## TRANSFERS MAKING IMMEDIATE IMPACT

· Transfers Sam Hauser and Trey Murphy III have made immediate impacts for the Cavaliers in 2020-21.

· Hauser, who played three seasons at Marquette, leads UVA in scoring (15.8 ppg) and 3-pointers (59), and second in rebounding (6.8 rpg).

· Hauser has reached double figures in 21 games, including a season-high 24 at Louisville, 23 points vs. Pitt, 22 points vs. Georgia Tech, 21 vs. NC State and Syracuse, and 19 points against Towson and Duke.

· Hauser registered three straight double-doubles (13 points & 10 rebounds at Notre Dame, 16 points & 11 rebounds vs. Wake Forest and 17 points and 10 rebounds at Boston College). · Hauser leads the ACC in 3-point percentage (44.4%) and has made 42 of his last 82 3-point attempts (51.2%), including a

career-high tying seven against the Orange.

· Murphy III transferred to Virginia from Rice after the 2019-20 season and received his NCAA waiver on Nov. 24.

· Murphy III had a game-high 21 points in his UVA debut, recording his eighth career 20-point effort and tying a career-high with six 3-pointers off the bench.

· Murphy III, who has reached double figures in 15 games, led the Cavaliers with 18 points at Georgia Tech, tied for team high with 18 at NC State and added 17 at Louisville.

· Murphy leads UVA in free throw shooting (91.9%) and 3-point shooting (44.6%), and is second with 45 3-pointers.





TONY

Birthplace: Clintonville, Wis. Family: wife, Laurel; daughter, Anna; son, Eli

EDUCATION

College: Green Bay, 1992

### COACHING EXPERIENCE

1999-00	Wisconsin (staff volunteer)
2000-01	Wisconsin (assistant coach)
2003-04	Washington State (assistant coach)
2004-06	Washington State (associate head coach)
2006-09	Washington State (head coach)
2009-	Virginia (head coach)

## THE BENNETT RECORD

Year	School	Record (Conf)	Postseason
2006-07	Washington St.	26-8 (13-5)	NCAA 2nd Round
2007-08	Washington St.	26-9 (11-7)	NCAA Sweet 16
2008-09	Washington St.	17-16 (8-10)	NIT 1st Round
2009-10	Virginia	15-16 (5-11)	
2010-11	Virginia	16-15 (7-9)	
2011-12	Virginia	22-10 (9-7)	NCAA 2nd Round
2012-13	Virginia	23-12 (11-7)	NIT Quarterfinals
2013-14	Virginia	30-7 (16-2)	NCAA Sweet 16
2014-15	Virginia	30-4 (16-2)	NCAA Third Round
2015-16	Virginia	29-8 (13-5)	NCAA Elite Eight
2016-17	Virginia	23-11 (11-7)	NCAA 2nd Round
2017-18	Virginia	31-3 (17-1)	NCAA 1st Round
2018-19	Virginia	35-3 (16-2)	NCAA Champions
2019-20	Virginia	23-7 (15-5)	N/A
2020-21	Virginia	17-6 (13-4)	
Total	15 seasons	363-135	
Virginia	12 seasons	294-102	

## **BENNETT VS. 2020-21 OPPONENTS**

Opponent	Career	Virginia
Boston College	9-4	9-4
Clemson	13-3	13-3
Duke	4-12	4-12
Florida State	9-10	9-10
Georgia Tech	15-2	15-2
Gonzaga	2-2	0-1
Kent State	1-0	1-0
Louisville	12-2	12-2
Miami	10-6	10-6
Michigan State	0-2	0-2
North Carolina	12-8	12-7
NC State	14-4	14-4
Notre Dame	12-1	11-1
Pitt	10-2	10-1
Saint Francis (Pa.)	1-0	1-0
San Francisco	0-1	0-1
Syracuse	8-3	8-3
Towson	3-0	3-0
Villanova	1-1	1-1
Virginia Tech	16-7	16-7
Wake Forest	10-4	10-4
William & Mary	4-0	4-0



## **NATIONAL RANKINGS**

## ASSOCIATED PRESS POLL (March 8)

ASSOCIATED PRESS PULL (Warch 8)				
1	Gonzaga (61)	24-0	1573	
2	Baylor (2)	21-1	1510	
3	Illinois	20-6	1438	
4	Michigan	19-3	1382	
5	Iowa	20-7	1314	
6	Alabama	21-6	1239	
7	Houston	21-3	1173	
8	Arkansas	21-5	1046	
9	Ohio State	18-8	1032	
10	West Virginia	18-8	919	
11	Kansas	19-8	873	
12	Oklahoma State	18-7	851	
13	Texas	17-7	802	
14	Villanova	16-5	729	
15	Florida State	15-5	687	
16	Virginia	17-6	531	
17	Creighton	18-7	510	
18	Loyola Chicago	24-4	488	
19	San Diego State	20-4	462	
20	Texas Tech	17-9	389	
	Purdue	18-8	389	
22	Virginia Tech	15-5	266	
23	Colorado	20-7	209	
24	USC	21-6	175	
25	Oklahoma	14-9	172	
Others receiving votes: BYLL93 Oregon 67 LIConn 53				

Others receiving votes: BYU 93, Oregon 67, UConn 53, **Clemson 25**, Wisconsin 24, Tennessee 14, Wichita State 13, St. Bonaventure 11, Winthrop 7, VCU 4, LSU 2, UC Santa Barbara 1, San Diego 1, Michigan State 1

## FERRIS MOWERS COACHES POLL (March 8)

FLARIS	FERRIS MOWERS COACHES FOLL (Match 6)			
1	Gonzaga (31)	24-0	775	
2	Baylor	21-1	740	
3	Illinois	20-6	689	
4	Michigan	19-3	687	
5	Alabama	21-6	610	
6	lowa	20-7	584	
7	Houston	21-3	572	
8	Arkansas	21-5	489	
9	West Virginia	18-8	483	
10	Ohio State	18-8	395	
11	Villanova	16-5	384	
12	Kansas	19-8	383	
13	Florida State	15-5	363	
14	Oklahoma State	18-7	340	
15	Virginia	17-6	313	
16	Texas	17-7	312	
17	Creighton	18-7	287	
18	Loyola Chicago	24-4	240	
19	Purdue	18-8	227	
	San Diego State	20-4	227	
21	Virginia Tech	15-5	176	
22	Texas Tech	17-9	174	
23	USC	21-6	155	
24	Oklahoma	14-9	119	
25	Oregon	19-5	116	

Others receiving votes: Colorado 68, BYU 39, Wichita State 26, UConn 26, **Clemson 25**, Tennessee 9, Drake 8, Winthrop 7, St. Bonaventure 7, Michigan State 7, Toledo 3, UCLA 3, Wisconsin 2, **North Carolina 2**, Florida 2, Colorado State 1

## 2020-21 Opponents in Bold

## ABOUT THE 2020-21 SCHEDULE

Three of Virginia's opponents are ranked in the latest AP Top-25 poll (Gonzaga, Florida State and Virginia Tech), while Clemson received votes.

## FOUR CAVALIERS AMONG ACC LEADERS

• As of March 9, Jay Huff ranks first in the ACC in field goal percentage (.592), second in blocked shots (2.5), 12th in rebounding (6.9) and 19th in scoring (13.1).

· Sam Hauser ranks first in 3-point percentage (.444), second

in made 3-pointers (2.6), fifth in field goal percentage (.517), eighth in scoring (15.8), 13th in minutes (34.1) and 14th in rebounding (6.8).

• Kihei Clark ranks fourth in assists (4.5), sixth in assist/turnover ratio (2.0) and 15th in minutes (34.0).

• Trey Murphy III ranks 13th in made 3-pointers (1.9).

<u>UVA VS. RANKED OPPONENTS</u> • UVA is 1-3 vs. ranked opponents, dropping a 98-75 decision to top-ranked Gonzaga, defeating then-No. 12 Clemson, losing at then-No. 20 Virginia Tech and then-No. 16 Florida State.

•The Cavaliers were 4-2 against ranked opponents in 2019-20.

 $\cdot$  UVA is 47-38 against ranked opponents in the Tony Bennett era.

· UVA's 11 ranked wins in 2018-19 marked a school record.

· UVA is 160-333 vs. ranked opponents since 1953-54.

· UVA is 1-31 all-time vs. No. 1-ranked opponents (86-73 win vs. No. 1 North Carolina on Jan. 30, 1986).

## **OUR DEFENSE NEVER RESTS**

• UVA has limited 16 opponents to 64 or fewer points and four foes to fewer than 50.

The Cavaliers are limiting their opponents to 60.1 points per game, which ranks fifth nationally.

· UVA has forced 16 shot clock violations.

 $\cdot$  UVA has limited 13 opponents to 40 percent or less field goal shooting and outrebounded 13 opponents.

 $\cdot$  Bennett-coached teams have led the nation in scoring defense seven times and finished in the top-five nationally 11 times.

## UVA RANKED NO. 16 IN LATEST AP POLL

 $\cdot$  Virginia is ranked No. 16 in the latest Associated Press poll.

 $\cdot$  UVA has been ranked in the top 25 of the AP poll for 18

straight weeks over the past two seasons.

 $\cdot$  UVA was ranked No. 4 in both preseason polls, marking its third AP preseason top-5 ranking in school history (No. 1 in 1982-83 and No. 5 in 2018-19).

 $\cdot$  UVA has been ranked in the top 25 in the preseason rankings in nine of the past 10 seasons.

## RECORDS WATCH

- Jay Huff ranks second at UVA with 158 career blocked shots.

• Huff blocked four shots to pass Mamadi Diakite (156 blocked shots from 2017-20) for second on the list.

• Huff leads the Cavaliers with 58 blocked shots and his 61 blocked shots in 2019-20 led the team and rank seventh on

UVA's all-time single-season list.

 $\cdot$  Huff has 44 career multi-block games, including 16 last season and 17 this season.

## THERE'S NO PLACE LIKE HOME

• Virginia is 205-46 (.817), including a 10-1 mark in 2020-21, in 15 seasons at John Paul Jones Arena.

• NC State ended UVA's 15-game winning streak with a 68-61 decision at JPJ on Feb. 24, 2021.

• UVA was 14-3 at JPJ in 2019-20 and is 163-30 (.845), including a 129-15 (.896) mark the past nine seasons, under Bennett. • Virginia is an ACC-leading 72-9 (.888) in league home games over the past nine seasons. Duke is second at 70-11 (.864). • UVA has won 10 or more home games for 11 straight seasons.

## HOLDING FOES UNDER 50

UVA is 4-0 when limiting opponents to fewer than 50 points (William & Mary, Boston College, Georgia Tech and UNC).
UVA is 103-2 when achieving the mark in the Tony Bennett era.
Bennett-coached teams are 127-3 when holding opponents to fewer than 50 points (25-1 in three years at Washington State).

 $\cdot$  UVA is 27-0 when limiting opponents to fewer than 40 points

under Bennett.

 $\cdot$  In 2019-20, UVA had four wins when scoring fewer than 50 points for the first time since accomplishing the feat seven times in 1944-45.

## WATCH ME NOW

• Sam Hauser was one of 25 players named to the Wooden Award midseason watch list on Jan. 5.

 $\cdot$  Hauser was named a top-5 finalist for the Julius Erving Award, honoring college basketball's top small forward.

• Kiheil Clark was named a semifinalist for the 2021 Naismith Men's Defensive Player of the Year on Feb. 25.

· Kihei Clark (Bob Cousy Award) and Jay Huff (Kareem Abdul-

Jabbar Award) were named to Naismith Memorial Basketball Hall of Fame preseason award top-20 watch lists.

 $\cdot$  The Cousy Award honors the nation's top point guard, while the Abdul-Jabbar honors the top center.

• Clark was named to the Cousy top-20 watch list last year. • Hauser named to the preseason watch list for the 2021 Jersey Mike's Naismith Trophy Watch List for Men's Player of the Year and one of 20 players for the 2021 NABC Division I Player of the Year watch list.

## THE ELECTRIC 70s AND AWESOME 80s

• Virginia is 9-1 when scoring 70 or more points in 2020-21. • UVA is 135-10 when scoring at least 70 under Tony Bennett. • The Cavaliers are 4-0 when scoring 80 or more points under Bennett and 39-1 all-time with their lone loss a 93-81 decision at North Carolina in 2012-13.

• UVA was 1-1 when scoring 70 or more points in 2019-20 after scoring 80 or more in nine games in 2018-19.

• Bennett was 4-0 when scoring 80+ points at Washington State. • UVA scored 100 points against Marshall (2018-19) for the first time under Tony Bennett and added 97 points against Coppin State.

 $\cdot$  UVA is 4-0 all-time when scoring 90 or more under Bennett.

## **MURRAY SIGNS WITH CAVALIERS**

• Virginia signed guard Taine Murray (Auckland, New Zealand/ Rosmini College) to a National Letter of Intent on Nov. 11. • The 6-5, 200-pound Murray helped Rosmini College High

School to an 82-14 record from 2017-19.

 $\cdot$  Murray competed for Auckland of the New Zealand NBL in 2019-20, averaging 18 points, 4.0 rebounds and 3.0 assists.

## HAUSER AND CLARK EARN PRESEASON ALL-ACC HONORS

· Sam Hauser was named to the preseason All-ACC first team, while Kihei Clark was named to the second team.

 Hauser was joined on the first team by preseason ACC Player of the Year Garrison Brooks (North Carolina), Scottie Barnes (Florida State), Jalen Johnson (Duke), Aamir Simms (Clemson) and Chris Lykes (Miami).

• Clark was joined on the preseason All-ACC second team by David Johnson (Louisville), Jose Alvarado (Georgia Tech), M.J. Walker (Florida State) and Wendell Moore Jr. (Duke).

## VIRGINIA PICKED FIRST IN THE ACC

Virginia was selected first in the ACC Operation Basketball
2020-21 Preseason Poll and finished second in the standings.
The Cavaliers failed to finish at or higher than their predicted
finish for just the second time in the last 13 seasons.
The Cavaliers were named the Preseason ACC favorite for the

first time since 1982-83 and second time in the 52-year history of the league poll.

 $\cdot \mbox{Virginia}$  was followed Duke, Florida State, North Carolina and Louisville in the top five.

 ACC preseason voters selected Syracuse sixth, followed by Miami, NC State, Georgia Tech and Clemson. Virginia Tech was picked 11th, while Notre Dame, Pitt, Boston College and Wake Forest rounded out the voting.

## FIVE CAVALIERS NAMED TO ALL-ACC ACADEMIC TEAM

 $\cdot$  Sam Hauser, Jay Huff, Justin McKoy, Trey Murphy III and Tomas Woldetensae were among 41 student-athletes named to the All-ACC Academic Team.

• Minimum academic requirements for selection to the All-ACC Academic Team are a 3.0 grade point average for the previous semester and a 3.0 cumulative average during one's academic career. Athletic achievements during the most recent season are also considered in selecting the All-ACC Academic Team. • Woldetensae was named the the All-ACC Academic Team last season.

## CAVALIERS IN THE NBA

• Malcolm Brogdon (Indiana), Joe Harris (Brooklyn), De'Andre Hunter (Atlanta), Ty Jerome (Oklahoma City), Mike Scott (Philadelphia), Kyle Guy (Sacramento), Anthony Gill (Washington) and Mamadi Diakite (Milwaukee) are former Virginia standouts on NBA rosters in 2020-21.

 $\cdot$  In addition, Dallas head coach Rick Carlisle is a Virginia alum who helped the Cavaliers to an NCAA Final Four in 1984.

## **ON THE HORIZON**

• The winner of the Virginia/Syracuse or NC State ACC quarterfinal advances to the ACC semifinals on Friday, March 12. Tipoff at Greensboro Coliseum is set for 6:30 p.m. on ESPN or ESPN2.

## **VIRGINIA RECORD BOOK**

## **CAREER BLOCKS**

No.	Name	Career Blocks
1.	Ralph Sampson (1980-83)	
2.	Jay Huff (2017-present)	158
2.	Mamadi Diakite (2017-20)	156
4.	Chris Alexander (1993-96)	
5.	Isaiah Wilkins (2015-18)	

## CARFER FG PERCENTAGE (MIN 300 FG MADE)

VAIN					
No.	Name	FG-FGA	FG%		
1	Anthony Gill (2014-16)	442-759	.582		
2.	Olden Polynice (1984-86)	442-765	.578		
3.	Andrew Kennedy (1986-87)	301-525	.573		
4.	Ralph Sampson (1980-83)	899-1584	.568		
TBD.	Jay Huff (2018-21)	299-505	.588		

## SEASON FG PERCENTAGE (MIN 100 FG MADE)

<u>NO.</u>	NAME	FG-FGA	<b>FG%</b>
1.	Ralph Sampson (1982-83)	250-414	.604
2.	Olden Polynice (1984-85)	161-267	.603
3.	Mike Tobey (2015-16)	119-198	.601
4.	Mike Wilkes (1968-69)	153-256	.598
5.	Jay Huff (2020-21)	119-201	.592
6.	Anthony Gill (2013-14)	111-189	.587
	Andrew Kennedy (1985-86)	110-188	.585
8.	Anthony Gill (2014-15)	142-244	.582
9.	Anthony Gill (2015-16)	189-326	.580
10.	Norm Carmichael (1968-69)	127-222	.572
	Olden Polynice (1985-86)	183-320	.572
12.	Jav Huff (2019-20)	105-184	.571

## 2020-21 HONORS

Sam Hauser	ACC Player of the Week (Feb. 8)
Sam Hauser	All-ACC First Team
Sam Hauser	All-ACC Academic Team
Jay Huff	All-ACC Second Team
Jay Huff	All-ACC Defensive Team
Jay Huff	All-ACC Academic Team
Kihei Clark	All-ACC Honorable Mention
Justin McKoy	All-ACC Academic Team
Trey Murphy III	All-ACC Academic Team
Tomas Woldentensae	All-ACC Academic Team

2020-	21 UNIVERSITY OF VIRGINIA	CAVALIERS	6			
No.	Name	Yr.	Pos.	Ht.	Wt.	Hometown/High School [Previous College]
0	Kihei Clark **	Jr	G	5-9	160	Woodland Hills, Calif./Taft Charter
1	Jabri Abdur-Rahim	Fr.	G	6-7	214	South Orange, N.J./Blair Academy
2	Reece Beekman	Fr.	G	6-3	174	Baton Rouge, La./Scotlandville Magnet
4	Justin McKoy *	So.	F	6-8	215	Cary, N.C./Panther Creek
5	Jayden Nixon **	Jr.	G	6-3	187	Charlottesville, Va./Choate Rosemary Hall (Conn.)
10	Sam Hauser	R-Sr.	F	6-8	218	Stevens Point, Wis./SPASH/Marquette
11	Malachi Poindexter	Fr.	G	6-2	193	Mineral, Va./St. Anne's-Belfield School
12	Chase Coleman *	So.	G	5-9	157	Norfolk, Va./Maury
13	Casey Morsell *	So.	G	6-3	196	Fort Washington, Md./St. John's College
21	Kadin Shedrick	R-Fr.	F	6-11	216	Raleigh, N.C./Holly Springs
22	Francisco Caffaro *	R-So.	С	7-0	250	Sante Fe, Argentina/NBA Global Academy
23	Kody Stattmann **	Jr.	G	6-7	204	Cairns, Australia/St. Augustine's College
24	Austin Katstra ***	Sr.	F	6-6	237	Charlottesville, Va./Albemarle
25	Trey Murphy III %	Jr.	G	6-9	206	Durham, N.C./Cary Academy/Rice
30	Jay Huff ***	R-Sr.	F	7-1	240	Durham, N.C./Voyager Academy
33	Carson McCorkle	Fr.	G	6-3	184	Raleigh, N.C./Greensboro Day School
53	Tomas Woldetensae *	Sr.	G	6-5	196	Bologna, Italy/Indian Hills CC (Iowa)

Head Coach: Tony Bennett (Green Bay '92/12th season) Associate Head Coach: Jason Williford (Virginia '95/12th season) Assistant Coach: Orlando Vandross (American International College '92/sixth season) Assistant Coach: Brad Soderberg (UW-Stevens Point '85/sixth season) Director of Recruiting/Player Development: Kyle Getter (Hanover College '01/third season) Director of Scouting/Recruiting: Larry Mangino (Montclair State '83/fifth season) Director of Player Personnel: Johnny Carpenter (Virginia '13/sixth season) Associate AD for Basketball Administration/Operations: Ronnie Wideman (Washington State '06/12th season) Strength and Conditioning Coach: Mike Curtis (Virginia '98/12th season) Associate AD / Head Athletic Trainer: Ethan Saliba (Kansas '79/37th season) Assistant AD for Public Relations: Erich Bacher (UW-Stevens Point '92/ninth season)

## UVA'S RECORD UNDER TONY BENNETT WHEN..

PAGE 4

	All	2020-21
Leading at the half	233-27	14-2
Trailing at the half	52-70	3-4
Tied at the half	9-5	0-0
Playing Overtime	10-10	1-0
Shooting 50% or better	115-10	8-1
Shooting between 40-49.9%	139-37	8-3
Shooting less than 40%	40-55	1-2
Opponents shoot 50% or better	21-30	1-4
Opponents shoot less than 50%	273-72	16-2
UVA outrebounds its opponent	210-33	12-2
Opponent outrebounds UVA	76-66	4-4
Teams are tied in rebounds	8-3	1-0
UVA has 10 or more steals	23-3	1-0
UVA shoots 70% FT or better	182-55	15-5
UVA shoots less than 70% FT	112-48	2-1
Scoring less than 50 points	10-16	0-0
Scoring 50-59 points	42-40	1-1
Scoring 60-69 points	107-35	7-4
Scoring 70-79 points	96-9	5-1
Scoring 80-89 points	35-1	4-0
Scoring more than 90 points	4-0	0-0
Allowing fewer than 50 points	103-2	4-0
Allowing fewer than 40 points	27-0	0-0
Playing in John Paul Jones Arena	167-30	10-1
Playing on the road	78-51	6-3
Playing on a neutral court	48-21	1-2
Game decided by 1-4 points	40-40	1-2
Game decided by 5-10 points	68-27	7-1
Game decided by 11+ points	184-35	9-3
Playing at night	199-70	10-4
Playing in the afternoon	95-32	7-2
Playing on Monday	28-13	2-1
Playing on Tuesday	48-8	2-0
Playing on Wednesday	50-14	6-1
Playing on Thursday	20-9	0-0
Playing on Friday	29-11	1-1
Playing on Saturday	83-37	6-3
Playing on Sunday	36-10	0-0
Playing in November	67-12	1-1
Playing in December	52-13	4-1
Playing in January	71-24	6-1
Playing in February	59-31	4-3
Playing in March	43-22	2-0
Playing in April	2-0	0-0

## **VIRGINIA IN THE POLLS**

Date	AP	USA Today	Date	AP	USA Today
Preseason	4	4	Feb. 1	14	15
Nov. 30	15	N/A	Feb. 8	9	9
Dec. 7	18	18	Feb. 15	7	8
Dec. 14	17	16	Feb. 22	15	14
Dec. 21	16	15	March 1	21	20
Dec. 28	23	24	March 8	16	15
Jan. 4	22	21			
Jan. 11	18	22			
Jan. 18	13	12			
Jan. 25	8	8			

/ear	A ACC TOURNAMENT	HISTORY			PAGE
	<b>Record (Finish)</b>	ACC Tournament - Round	ACCT Seed	Opponent (Seed)	Score
.954	1-4 (7th)	Raleigh, N.C Quarterfinal	8	Duke (1)	L 96-68
955	5-9 (6th)	Raleigh, N.C Quarterfinal	6	Maryland (3)	W 68-67 (ot)
		Raleigh, N.C Semifinal		Duke (2)	L 90-77 (ot)
956	<u>3-11 (T-6th)</u>	Raleigh, N.C Quarterfinal	7	North Carolina (2)	L 81-77
957	<u>3-11 (T-7th)</u>	Raleigh, N.C Quarterfinal	7	Maryland (2)	L 72-69
958	<u>6-8 (5th)</u>	Raleigh, N.C Quarterfinal	5	Maryland (4)	L 70-66
959	6-8 (5th)	Raleigh, N.C Quarterfinal	5	Maryland (4)	W 66-65
	4.40.(00)	Raleigh, N.C Semifinal		N.C. State (1)	L 66-63
960	<u>1-13 (8th)</u>	Raleigh, N.C Quarterfinal	8	North Carolina (1)	L 84-63
961	2-12 (T-7th)	Raleigh, N.C Quarterfinal	7	Duke (2)	L 89-54
962	2-12 (8th)	Raleigh, N.C Quarterfinal	8	Wake Forest (1)	L 81-58
963	<u>3-11 (8th)</u>	Raleigh, N.C Quarterfinal	8	Duke (1)	L 89-70
964	<u>4-10 (T-7th)</u>	Raleigh, N.C Quarterfinal	7	Wake Forest (2)	L 79-60
9 <u>65</u>	<u>3-11 (7th)</u>	Raleigh, N.C Quarterfinal	7	N.C. State (2)	L 106-69
966	4-10 (T-6th)	Raleigh, N.C Quarterfinal	7	N.C. State (2)	L 86-77
967	<u>4-10 (7th)</u>	Charlotte, N.C Quarterfinal		Duke (2)	L 99-78
968	<u>5-9 (5th)</u>	Charlotte, N.C Quarterfinal	5	South Carolina (4)	L 101-78
969	<u>5-9 (6th)</u>	Charlotte, N.C Quarterfinal	6	Duke (3)	L 99-86
970	3-11 (7th)	Charlotte, N.C Quarterfinal	7	North Carolina (2)	W 95-93
	0.0./=:!.	Charlotte, N.C Semifinal		N.C. State (3)	L 67-66
971	6-8 (5th)	Greensboro, N.C Quarterfinal	5	Wake Forest (4)	W 85-84
		Greensboro, N.C Semifinal		North Carolina (1)	L 78-68
972	8-4 (T-2nd)	Greensboro, N.C Quarterfinal	3	Wake Forest (6)	W 74-65
		Greensboro, N.C Semifinal		Maryland (2)	L 62-57
973	4-8 (T-4th)	Greensboro, N.C Quarterfinal	5	Duke (4)	W 59-55
		Greensboro, N.C Semifinal		N.C. State (1)	L 63-51
974	4-8 (4th)	Greensboro, N.C Quarterfinal	4	Clemson (5)	W 68-63
		Greensboro, N.C Semifinal		N.C. State (1)	L 87-66
975	4-8 (5th)	Greensboro, N.C Quarterfinal	5	N.C State (4)	L 91-85
976	4-8 (6th)	Landover, Md Quarterfinal	6	N.C. State (3)	W 75-63
		Landover, Md Semifinal		Maryland (2)	W 73-65
		Landover, Md Final		North Carolina (1)	W 67-62
977	2-10 (T-6th)	Greensboro, N.C Quarterfinal	7	Wake Forest (2)	W 59-57
		Greensboro, N.C Semifinal		Clemson (3)	W 72-60
		Greensboro, N.C Final		North Carolina (1)	L 75-69
978	6-6 (T-4th)	Greensboro, N.C Quarterfinal	4	Wake Forest (5)	L 72-61
979	7-5 (3rd)	Greensboro, N.C Quarterfinal	3	N.C. State (6)	L 78-82
980	7-7 (T-5th)	Greensboro, N.C Quarterfinal	5	Clemson (4)	L 57-49
981	13-1 (1st)	Landover, Md Quarterfinal	1	Georgia Tech (8)	W 76-47
		Landover, Md Semifinal		Maryland (4)	L 85-62
982	12-2 (T-1st)	Greensboro, N.C Quarterfinal	2	Clemson (7)	W 56-54
		Greensboro, N.C Semifinal		Wake Forest (3)	W 51-49 (ot)
		Greensboro, N.C Final		North Carolina (1)	L 47-45
983	12-2 (T-1st)	Atlanta, Ga Quarterfinal	2	Duke (7)	W 109-66
		Atlanta, Ga Semifinal		Georgia Tech (3)	W 96-67
		Atlanta, Ga Final		N.C. State (5)	L 81-78
984	6-8 (T-5th)	Greensboro, N.C Quarterfinal	6	Wake Forest (3)	L 63-51
985	3-11 (8th)	Atlanta, Ga Quarterfinal	8	Georgia Tech (1)	L 55-48
986	7-7 (T-4th)	Greensboro, N.C Quarterfinal	5	N.C. State (4)	W 64-62
		Greensboro, N.C Semifinal		Duke (1)	L 75-70
987	8-6 (4th)	Landover, Md Quarterfinal	4	Georgia Tech (5)	W 55-54
		Landover, Md Semifinal		North Carolina (1)	L 84-82 (2ot)
988	5-9 (6th)	Greensboro, N.C Quarterfinal	6	Duke (3)	L 60-48
989	9-5 (T-2nd)	Atlanta, Ga Quarterfinal	3	Clemson (6)	W 90-73
		Atlanta, Ga Semifinal		Duke (2)	L 69-58
90	6-8 (T-5th)	Charlotte, N.C Quarterfinal	5	North Carolina (4)	W 92-85 (ot)
	. ,	Charlotte, N.C Semifinal		Clemson (1)	W 69-66
		Charlotte, N.C Final		Georgia Tech (2)	L 70-61
			6	Wake Forest (3)	W 70-66
	6-8 (T-5th)	Charlotte, N.C Ouarterfinal	0		
	6-8 (T-5th)	Charlotte, N.C Quarterfinal Charlotte, N.C Semifinal	0		
991		Charlotte, N.C Semifinal	-	North Carolina (2)	L 76-71
991 992	8-8 (T-4th)	Charlotte, N.C Semifinal Charlotte, N.C Quarterfinal	5	North Carolina (2) Georgia Tech (4)	L 76-71 L 68-56
991 992		<u>Charlotte, N.C Semifinal</u> <u>Charlotte, N.C Quarterfinal</u> Charlotte, N.C Quarterfinal	-	North Carolina (2) Georgia Tech (4) Wake Forest (4)	L 76-71 L 68-56 W 61-57
991 992 993	8-8 (T-4th) 9-7 (5th)	Charlotte, N.C Semifinal Charlotte, N.C Quarterfinal Charlotte, N.C Quarterfinal Charlotte, N.C Semifinal	<u>5</u> 5	North Carolina (2) Georgia Tech (4) Wake Forest (4) North Carolina (1)	L 76-71 L 68-56 W 61-57 L 74-56
991 992 993 994	8-8 (T-4th)	<u>Charlotte, N.C Semifinal</u> <u>Charlotte, N.C Quarterfinal</u> Charlotte, N.C Quarterfinal	5	North Carolina (2) Georgia Tech (4) Wake Forest (4)	L 76-71 L 68-56 W 61-57

	A ACC TOURNAMENT				PAGI
Year	Record (Finish)	ACC Tournament - Round	ACCT Seed	Opponent (Seed)	Score
995	12-4 (T-1st)	Greensboro, N.C Quarterfinal	4	Georgia Tech (5)	W 77-67
		Greensboro, N.C Semifinal		Wake Forest (1)	L 77-68
.996	6-10 (7th)	Greensboro, N.C Quarterfinal	7	Wake Forest (2)	L 70-60
.997	7-9 <u>(6th)</u>	Greensboro, N.C Quarterfinal	6	North Carolina (3)	L 78-68
.998	3-13 (9th)	Greensboro, N.C 1st Round	9	Duke (1)	L 63-41
.999	4-12 (9th)	Charlotte, N.C 1st Round	9	Duke (1)	L 104-67
2000	9-7 (T-3rd)	Charlotte, N.C Quarterfinal	3	N.C. State (6)	L 76-65
001	9-7 <u>(</u> 4th)	Atlanta, Ga Quarterfinal	4	Georgia Tech (5)	L 74-69
002	7-9 (T-5th)	Charlotte, N.C Quarterfinal	5	N.C. State (4)	L 92-72
003	6-10 (T-6th)	Greensboro, N.C Quarterfinal	6	Duke (3)	L 83-76
004	6-10 (T-7th)	Greensboro, N.C First Round	8	Clemson (9)	W 83-79 (ot)
		Greensboro, N.C Quarterfinal		Duke (1)	L 84-74
2005	4-12 (T-10th)	Washington, D.C First Round	11	Miami (6)	W 66-65
		Washington, D.C Quarterfinal		Duke (3)	L 76-64
2006	7-9 (T-7th)	Greensboro, N.C First Round	7	Virginia Tech (10)	W 60-56
		Greensboro, N.C Quarterfinal		North Carolina (2)	L 79-67
007	11-5 (T-1st)	Tampa, Fla Quarterfinal	2	N.C. State (10)	L 79-71
800	5-11 (10th)	Charlotte, N.C First Round	10	Georgia Tech (7)	L 94-76
009	4-12 (11th)	Atlanta, Ga First Round	11	Boston College (6)	L 76-63
2010	5-11 (T-9th)	Greensboro, N.C First Round	9	Boston College (8)	W 68-62
		Greensboro, N.C Quarterfinal		Duke (1)	L 57-46
2011	7-9 (T-7th)	Greensboro, N.C First Round	8	Miami (9)	L 69-62 (ot)
2012	9-7 (T-4th)	Atlanta, Ga Quarterfinal	4	N.C. State (5)	L 67-64
013	11-7 (T-4th)	Greensboro, N.C Quarterfinal	4	N. C. State (5)	L 75-56
014	16-2 (1st)	Greensboro, N.C Quarterfinal	1	Florida State (9)	W 64-51
		Greensboro, N.C Semifinal		Pittsburgh (5)	W 51-48
		Greensboro, N.C Final		Duke (3)	W 72-63
2015	16-2 (1st)	Greensboro, N.C Quarterfinal	1	Florida State (9)	W 58-44
	· · /	Greensboro, N.C Semifinal		North Carolina (5)	L 71-67
2016	13-5 (T-2nd)	Washington, D.C Quarterfinal	2	Georgia Tech (10)	W 72-52
		Washington, D.C Semifinal		Miami (3)	W 73-68
		Washington, D.C Final		North Carolina (1)	L 61-57
017	11-7 (T-6th)	Brooklyn, N.Y Second Round	6	Pittsburgh (14)	W 75-63
		Brooklyn, N.Y Quarterfinal		Notre Dame (3)	L 71-58
018	17-1 (1st)	Brooklyn, N.Y Quarterfinal	1	Louisville (9)	W 75-58
	. /	Brooklyn, N.Y Semifinal		Clemson (4)	W 64-58
		Brooklyn, N.Y Final		North Carolina (6)	W 71-63
2019	16-2 (T-1st)	Charlotte, N.C Quarterfinal	1	NC State (8)	W 76-56
		Charlotte, N.C Semifinal	=	Florida State (4)	L 69-59

## Total - 42-63

\* 2020 ACC Tournament canceled due to coronvirus

## ACC TOURNAMENT SERIES RECORDS

<b>Opponent</b>	<b>Overall</b>	1st	2nd	Quarter	Semi	Final	Atlanta	Brooklyn	Charlotte	Greensboro	Landover	Raleigh	Tampa	Wash. D
Boston College	1-1	1-1	-	-	-	-	0-1	-	-	1-0	-	-	-	-
Clemson	7-1	1-0	-	3-1	3-0	-	1-0	1-0	1-0	4-1	-	-	-	-
Duke	4-15	0-2	-	2-10	1-3	1-0	1-1	-	1-3	2-6	-	0-4	-	0-1
Florida State	2-1	-	-	2-0	0-1	-	-	-	0-1	2-0	-	-	-	-
Georgia Tech	5-5	0-1	-	4-3	1-0	0-1	1-2	-	0-3	1-0	2-0	-	-	1-0
Louisville	1-0	-	-	1-0	-	-	-	1-0	-	-	-	-	-	-
Miami	2-1	1-1	-	-	1-0	-	-	-	-	0-1	-	-	-	2-0
North Carolina	4-13	-	-	2-4	0-5	2-4	-	1-0	2-3	0-6	1-1	0-2	-	0-1
Notre Dame	0-1			0-1				0-1						
N.C. State	3-14	-	-	3-9	0-4	0-1	0-2	-	1-3	1-5	1-0	0-3	0-1	-
Pittsburgh	2-0	-	1-0	-	1-0	-	-	1-0	-	1-0				-
Virginia Tech	1-0	1-0	-	-	-	-	-	-	-	1-0	-	-	-	-
Wake Forest	6-6	-	-	5-5	1-1	-	-	-	2-0	4-4	-	0-2	-	-
Maryland	4-4	-	-	3-2	1-2	-	-	-	1-0	0-1	1-1	2-2	-	-
South Carolina	0-1	-	-	0-1	-	-	-	-	0-1	-	-	-	-	-
TOTALS	42-63	4-5	1-0	25-36	9-16	3-6	3-6	4-1	8-14	17-24	5-2	2-13	0-1	3-2

## THE LAST TIME

## VIRGINIA INDIVIDUALS

Scored 30 points: Kyle Guy vs. Marshall (12/31/18)
Scored 40 points: Sean Singletary (41) at Miami (3/1/08)
Two players with 20 points: Jay Huff (21) and Sam Hauser (21) vs. Syracuse (1/25/21)

 Three players with 20 points: Chris Williams (27), Roger Mason, Jr. (22) and Donald Hand (20) vs. Duke (1/5/00) Four players with 20 points: Chris Williams (23), Donald Hand (22), Adam Hall (21) and Travis Watson (20) vs.Georgetown (3/15/00)

• A player with back-to-back 25-point games: Joe Harris, 26 vs. Virginia Tech (2/12/13), 27 at North Carolina (2/16/13)

• One player scored in double figures: Mamadi Diakite (20) vs. Notre Dame (2/11/20)

No players scored in double figures: vs. Florida (3/18/17)
 Five players scored in double figures: Sam Hauser (14), Tomas
Woldetensae (14), Trey Murphy III (13), Kihei Clark (12), Jay Huff (12)
at Clemson (1/16/21)

• Six players scored in double figures: Sean Singletary (27), Adrian Joseph (13), Jamil Tucker (13), Mamadi Diane (12), Calvin Baker (11) and Laurynas Mikalauskas (11) vs. Maryland (3/9/08)

Seven players scored in double figures: Cornel Parker (20), Junior
 Burrough (15), Ted Jeffries (14), Cory Alexander (13), Jason Williford (12), Yuri Barnes (11) and Doug Smith (11) vs. Clemson (1/13/93)
 Had 15 rebounds: Mike Tobey (16) vs. Tennessee State (11/25/14)
 Had 20 rebounds: Mike Tobey (20) vs. Louisville (3/5/16)

Had 25 rebounds: Bob Mortell (25) vs. Washington & Lee (2/27/60)
 Two players with 10 rebounds: Mamadi Diakite (10) and Braxton Key
 (10) vs. Virginia Tech (1/4/20)

• Three players with 10 rebounds: Jay Huff (12), Kihei Clark (11) and Braxton Key (10) at Syracuse (11/6/19)

• **Double-Double:** Jay Huff (19 points, 11 rebounds) vs. NC State (2/24/21).

• Two players had a double-double: Mamadi Diakite (19 pts, 13 rebs) and Braxton Key (14 pts, 10 rebs) vs. JMU (11/10/19)

• Three players had a double-double: Jason Williford (10 pts, 15 rebs), Ted Jeffries (23 pts, 10 rebs), and Cornel Parker (11 pts, 11 rebs) at William & Mary (1/25/93)

• Double-Double with points and assists: Ty Jerome (15 points, 11 assists) at North Carolina (2/11/19)

• **Triple-Double:** Ralph Sampson (15 pts, 22 rebs, 10 blks) vs. Old Dominion (12/29/79)

• Three Double-Doubles in a row: Sam Hauser [3] (13 pts, 10 rebs) at Notre Dame (12/30/20), (16 pts, 11 rebs) vs. Wake Forest (1/6/21), (17 pts, 10 rebs) at Boston College (1/9/21)

• Four Double-Doubles in a row: Mike Scott [5] (27 pts, 15 rebs) vs. Oklahoma (11/23/10), (16 pts, 10 rebs) vs. Wichita State (11/24/10), (17 pts, 12 rebs) at Minnesota (11/29/10), (21 pts, 13 rebs) at Virginia Tech (12/5/10), (10 pts, 13 rebs) vs. Radford (12/7/10)

• **20 points and 20 rebounds:** Travis Watson (21 points, 20 rebounds) vs. Wofford (1/2/03)

• **20 points and 10 rebounds:** Jay Huff (20 points, 12 rebounds) at Duke (2/20/21).

· 10 assists: Kihei Clark (13) vs. Navy (12/29/19)

• 5 blocked Shots: Jay Huff (5) vs. NC State (2/24/21)

• 5 steals: Reece Beekman (5) vs. Wake Forest (1/6/21)

• Led UVA in points, rebounds and assists: Sam Hauser (16 points, 11 rebounds, 3 assists) vs. Wake Forest (1/6/21)

• Hit a last second shot to win a game: Kihei Clark at

Virginia Tech (2/26/20) [3-pointer with 2.6 seconds left] • Played more than 40 minutes: Kihei Clark (45) vs. Notre Dame

(2/11/20)

· Played 40 minutes: Kihei Clark (40), vs. Notre Dame (1/9/21)

## VIRGINIA TEAM

• Won in Overtime: 71-64 vs. Kent State (12/4/20)

Lost in Overtime: 63-55 vs. Syracuse (1/11/20)

Played Two Overtimes: at Virginia Tech, 80-78 2 OT (2/12/17)

Played Three Overtimes: vs. Georgetown, L 115-111 (3/15/00)
 Shot 70 percent for a half: 70.4% (19-27) vs. Austin Peay - 1st Half (11/13/17)

Shot 60 percent in a game: 60.7% (34-56) at Clemson (1/16/21)
 Shot less than 30 percent in a game: 29.5% (13-44) vs. VCU (12/9/18)

• Shot 100 percent from the free throw line: 100% (14-14) vs. NC State (2/24/21)

• Shot 90 percent from the free throw line: 90.9% (20-22) at NC State (2/3/21)

• Shot 70 percent from 3-point line: 72% (18-25) at Syracuse (3/4/19)

• Shot less than 30 percent in a half: 28% (7-25) in 1st Half vs. San Francisco (11/27/20)

• Shot less than 20 percent in a half: 18.2% (4-22) in 1st Half vs. California (12/22/15)

• Shot 55 percent or better and lost: 58.5% (31-53) at North Carolina (2/16/13)

• Shot 50 percent or better and lost: 52.8% (28-53) at Duke (1/19/19)

• Attempted 50 FTs: 52 (made 34) vs. Howard (12/12/94) • Attempted 35 3-pointers: 38 (11-38) vs. Va. Tech (2/10/18)

• Did Not Attempt a FT: 0 vs. Wisconsin (11/27/17)

Made 30 FTs: 31 (31 of 36) vs. Tennessee (3/18/07)

• Made 15 3-pt FGs: 15 at Clemson (1/16/21)

• Failed to make a 3-pt FG: vs. St. Francis Brooklyn (11/15/16) • Had 50 rebounds: 50 vs. JMU (11/10/19)

· Had 25 assists: 26 vs. Iowa State (3/25/16)

· Had 15 steals: 16 vs. NC State (2/24/08)

· Had 10 blocks: 11 vs. Norfolk State (11/16/14)

 $\cdot$  Scored 50 pts in a half: 52 at Clemson, 2nd half (1/16/21)

• Scored 60 pts in a half: 60 vs. Gonzaga, 1st half (1/3/07) • Scored 70 pts in a half: 70 vs. Coastal Carolina, 2nd half

(11/20/00)

• Scored 100 pts (ACC): 103 vs. Maryland (1/16/07)

• Scored 100 pts (non-conf): 100 vs. Marshall (12/31/18)

Scored under 20 pts in 1st half: 17 at Purdue (12/4/19)

Scored under 20 pts in 2nd half: 19 at No. Carolina (2/18/17)

Scored under 50 pts in a game: 40 at Purdue (12/4/20)

• Defeated top-5 opponent: 61-56 vs. #5 Florida State (1/28/20)

Defeated top-5 opponent on the road: 65-63 at #4 Duke (1/27/18)
 Defeated top-ranked opponent: 86-73 vs. #1 North Carolina

(1/30/86)

• Won when trailing by 16 points: Trailed 32-16 during 63-61 vs. Ohio State (11/30/16)

• Won when trailing by 17 points: Trailed 31-14 during 61-58 overtime win vs. Maryland (3/10/13)

## **OPPONENT INDIVIDUALS**

Scored 30 points: Corey Kispert (32), Gonzaga (12/26/20)

Scored 35 points: Carsen Edwards (42), Purdue (3/30/19)

Scored 40 points: Carsen Edwards (42), Purdue (3/30/19)

Scored 50 points: Len Chappell (50), Wake (2/12/62)

• Two players with 20 points: Corey Kispert (32) and Drew Timme (29) vs. Gonzaga (12/26/20)

PAGE

• Two players with 25 points: Corey Kispert (32) and Drew Timme (29) vs. Gonzaga (12/26/20)

• Three players with 20 points: Jordan McRae (21), Jarnell Stokes (20), Josh Richardson (20), at Tennessee (12/30/13)

• Two players with 30 points: Trevor Powell (31) and Tony Smith (31), at Marquette (2/3/90)

• No players scored in double figures: Clemson (1/16/21)

• Five players scored in double figures: Brandone Francis (17), Davide Moretti (15), Jarrett Culver (15), Kyler Edwards (12) and Matt Mooney (10) vs. Texas Tech (4/8/19)

• Six players scored in double figures: C.J. Harris (15), Ari Stewart (12), Travis McKie (12), J.T. Terrell (11), Ty Walker (11), Gary Clark (10), at Wake Forest (1/29/11)

Seven players scored in double figures: Stanley Burrell (15), Drew Lavender (13), C.J. Anderson (12), B.J. Raymond (12), Josh Duncan (11), Charles Bronson (11) and Jason Love (10), at Xavier (1/3/08)
 Double-Double: Justin Champagnie (18 points, 10 rebounds), Pitt (2/6/21)

• Double-Double with points and assists: Keifer Sykes (21 pts, 10 assts), at Green Bay (12/7/13)

• Two players had a double-double: Marvin Bagley III (30 pts, 14 rebs) & Wendell Carter Jr. (14 pts, 15 rebs), Duke (1/27/18)

• Had 15 rebounds: Amando Bacot (16), No. Carolina (2/20/20)

• Had 20 rebounds: Tim Duncan (23), Wake Forest (2/22/97)

• Had 10 assists: Keifer Sykes (10), at Green Bay (12/7/13)

• 5 Blocked Shots: Moses Wright (5), Georgia Tech (1/23/21)

• 5 Steals: Jose Alvarado (6), Georgia Tech (1/23/21)

• Hit a last second shot to win a game: Donte DiVincenzo, Villanova (12/31/16), tip-in at the end of regulation

## **OPPONENT TEAM**

• Shot less than 30 percent in a game: 28% (14-50), William & Mary (12/22/20)

• Shot less than 30 percent in a game (ACC): 27.1% (13-48), Virginia Tech (1/4/20)

• Shot 60 percent in a game: 60.3% (35-58), vs. Gonzaga (12/26/20)

• Shot 55 percent or better and lost: 55.3% (26-47), Cleveland State (11/25/09)

• Scored 100 pts: 106, Washington (11/22/10)

• Scored 90 pts in an ACC game: 93, North Carolina (2/16/13)

• Scored 60 pts in a half: 60, at Miami, 2nd half (3/1/08)

 $\cdot$  Scored 50 pts in a half: 54, vs. Gonzaga, 2nd half (12/26/21)

Scored 45 pts in the first half: 45, at Florida State (2/15/21)

- Scored under 10 pts in 1st half: 7, at Pitt (2/24/18)
- Scored under 20 pts in 1st half: 17, at Clemson (1/16/21)
- $\cdot$  Scored under 20 pts in 2nd half: 19, vs. Towson (11/25/20)
- Scored under 40 pts in a game: 39, vs. Virginia Tech (1/4/20)
- Had 25 assists: 27, at Xavier (1/3/08)

• Failed to make a 3-pt FG: Georgia Tech (1/22/15)

Had 15 steals: 15, VMI (11/16/08)
Had 10 blocks: 10 at Maryland (3/5/11)

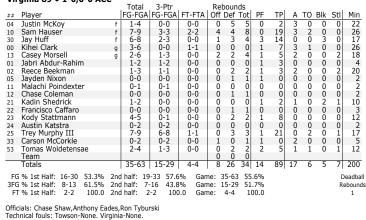


#### Official Basketball Box Score -- Game Totals -- Final Statistics Towson vs Virginia 11/25/20 1:30 pm at Montville, CT

## Towson 54 • 0-1,0-0 CAA

		<b>—</b>													
			Total	3-Ptr			oun								
##	Player		FG-FGA	FG-FGA	FT-FTA	Off	Def	Tot	PF	TP	Α	TO	Blk	Stl	Min
22	Solomon Uyaelunmo	f	0-3	0-0	0-0	1	0	1	0	0	1	0	0	0	16
32	Charles Thompson	f	1-2	0-0	0-0	0	0	0	2	2	0	0	0	0	20
02	Zane Martin	g	3-9	0-4	0-0	0	2	2	0	6	3	3	0	0	24
11	Jason Gibson	g	3-4	1-2	2-2	0	2	2	2	9	1	1	0	0	18
25	Nicolas Timberlake	g	6-12	5-7	2-2	1	1	2	0	19	1	0	0	0	26
01	Demetrius Mims		0-1	0-0	3-4	0	1	1	0	3	1	0	0	0	14
03	Cam Allen		1-4	1-2	0-0	1	3	4	2		1	2	0	0	21
05	Jakigh Dottin		1-1	0-0	2-2	0	3	3	0	4	0	2	0	0	14
12	Juwan Gray		1-4	0-1	1-2	0	2		1	3	0	1	0	1	22
15	Chris Caliguiran		0-1	0-0	0-0	0	0	0	0	0	0	0	0	0	2
23	Derrick Jones Jr.		0-0	0-0	1-2	0	0	0	0	1	0	0	0	0	2
24	Greg Cross		0-0	0-0	0-0	0	0	0	0	0	0	0	0	0	1
34	Victor Uyaelunmo		1-7	0-0	0-0	3	3	6	2	2	1	0	0	0	17
35	Chris Biekeu		1-1	0-0	0-0	0	1	1	0	2	0	0	0	0	3
	Team					1	1	2				1			
	Totals		18-49	7-16	11-14	7	19	26	9	54	9	10	0	1	200
FG	6 % 1st Half: 7-24 29.2%	2nd	half: 11	-25 44.0	)% Gan	ne: 1	8-49	36	.7%					C	eadball
3FG	6 % 1st Half: 3-8 37.5%	2nd	i half: 4	-8 50.0	)% Gan	ne: 1	7-16	43	.8%					R	ebounds
FI	5 % 1st Half: 2-2 100.0	2nc	d half: 9	-12 75.0	)% Gan	ne: 1	1-14	78	.6%						1

### Virginia 89 • 1-0,0-0 ACC



Attendance: 2020-21 Men's Basketball. Round: 0. Towson vs Virginia. Played at Mohegan Sun.

Score by periods	1st	2nd	Total	1
Towson	19	35	54	1
Virginia	42	47	89	1

## Official Basketball Box Score -- Game Totals -- Final Statistics Saint Francis (PA) vs Virginia 12/01/20 4:00 pm at Charlottesville, VA

#### Saint Francis (PA) 51 • 1-2,0-0 NEC

			Total	3-Ptr		Reb	oun	ds							
##	Player		FG-FGA	FG-FGA	FT-FTA	Off	Def	Tot	PF	TP	Α	то	Blk	Stl	Min
05	Myles Thompson	f	3-8	2-6	1-2	0	3	3	2	9	0	3	0	0	24
42	Mark Flagg	f	5-8	0-0	1-2	0	4	4	0	11	0	0	0	1	23
01	Zahree Harrison	ç	0-2	0-1	3-4	0	3	3	1	3	5	2	0	0	31
11	Maxwell Land	ç	1-4	1-2	0-0	2	3	5	2	3	0	1	0	1	26
24	Bryce Laskey	G	5-12	2-6	0-0	0	0	0	0	12	0	1	0	1	24
03	Luke Ruggery		0-1	0-1	0-0	0	0	0	1	0	0	0	0	0	12
04	Ronell Giles, Jr.		0-4	0-1	0-0	0	1	1	0	0	3	0	0	0	21
22	Tyler Stewart		2-7	1-6	2-2	1	0	1	2	7	2	2	0	1	19
23	A.J. Labriola		0-0	0-0	0-0	0	1	1	0	0	0	0	0	0	2
31	Brad McCabe		1-1	1-1	0-0	0	0	0	0	3	0	0	0	0	2
32	Jeriah Coleman		0-2	0-0	1-2	0	2	2	3	1	0	0	0	1	9
33	Josh Cohen		1-1	0-0	0-1	0	1	1	1	2	0	0	0	0	7
	Team					2	2	4				1			
	Totals		18-50	7-24	8-13	5	20	25	12	51	10	10	0	5	200
3FG	6 % 1st Half: 4-23 6 % 1st Half: 2-14 7 % 1st Half: 3-6	14.3% 2r	d half: 5	-27 51.9 -10 50.0 5-7 71.4	0% Gan		8-50 7-24 3-13	29	.0% .2% .5%						Deadball ebounds 3

## Virginia 76 • 2-1,0-0 ACC

VII	ginia 76 • 2-1,0-0 ACC	•													
			Total	3-Ptr		Reb	ooun	ds							
##	Player		FG-FGA	FG-FGA	FT-FTA	Off	Def	Tot	PF	TP	Α	то	Blk	Stl	Min
04	Justin McKoy	f	2-3	0-0	3-3	1	1	2	1	7	1	2	0	2	19
10	Sam Hauser	f	5-7	1-3	0-0	0	6	6	1	11	0	0	0	0	18
30	Jay Huff	f	6-7	0-1	1-2	2	3	5	1	13	0	0	3	0	14
02	Reece Beekman	g	1-3	0-1	0-0	0	2	2	0	2	4	0	0	3	22
53	Tomas Woldetensae	g	2-5	2-4	2-2	0	3	3	0	8	4	1	0	0	23
00	Kihei Clark		0-2	0-1	0-0	0	0	0	2	0	3	3	0	0	15
01	Jabri Abdur-Rahim		0-3	0-2	0-0	0	1	1	1	0	1	0	0	0	11
11	Malachi Poindexter		0-1	0-1	0-0	0	0	0	0	0	0	0	0	0	1
12	Chase Coleman		0-0	0-0	0-0	0	0	0	0	0	0	0	0	0	1
13	Casey Morsell		3-6	1-3	0-0	0	0	0	1	7	2	1	0	0	15
21	Kadin Shedrick		5-6	0-0	2-2	4	4	8	3	12	0	2	0	0	18
22	Francisco Caffaro		0-1	0-0	0-0	0	0	0	2	0	0	0	0	0	6
23	Kody Stattmann		2-4	0-1	0-0	0	4	4	0	4	2	0	0	0	14
24	Austin Katstra		0-1	0-0	0-0	1	0	1	0	0	0	0	0	0	1
25	Trey Murphy III		3-7	1-4	3-3	1	3	4	3	10	1	0	0	0	17
33	Carson McCorkle		1-2	0-1	0-0	0	2	2	0	2	0	0	0	0	5
	Team					0	0	0							
	Totals		30-58	5-22	11-12	9	29	38	15	76	18	9	3	5	200
3FG	6 % 1st Half: 3-10 30.0%	2nd		-31 38.7 -12 16.7 -5 100	% Gan	ne: 3 ne: 1 ne: 1	5-22	22	.7% .7% .7%						eadball ebounds 0

Officials: Sean Hull,Ramie Styons,Bill Covington, Jr. Technical fouls: Saint Francis (PA)-None. Virginia-None. Attendance: 250 220-21 Men's Basketball. Round: 0. Saint Francis (PA) vs Virginia. Played at

Score by periods	1st	2nd	Total
Saint Francis (PA)	13	38	51
Virginia	45	31	76



1CC

4CC

### Official Basketball Box Score -- Game Totals -- Final Statistics Virginia vs San Francisco 11/27/20 11:30 am at Montville, CT

. .

----

## Virginia 60 • 1-1,0-0 ACC

			Total	3-Ptr		Ret	ooun	ids _							
##	Player		FG-FGA	FG-FGA	FT-FTA	Off	Def	Tot	PF	TP	Α	TO	Blk	Stl	Min
04	Justin McKoy	f	4-8	1-2	2-2	0	6	6	1	11	1	1	0	0	18
10	Sam Hauser	f	5-11	0-3	0-0	0	6	6	1	10	0	3	1	0	34
30	Jay Huff	f	1-2	0-1	2-2	0	7	7	1	4	1	0	2	0	26
00	Kihei Clark	g	1-5	0-2	7-10	0	2	2	2	9	2	3	0	1	32
13	Casey Morsell	g	2-5	0-0	0-0	1	0	1	0	4	0	1	1	0	13
02	Reece Beekman		5-6	1-1	0-0	0	4	4	4	11	0	0	1	0	27
21	Kadin Shedrick		0-3	0-1	0-0	1	2	3	1	0	0	0	1	0	8
23	Kody Stattmann		1-3	0-0	0-0	0	1	1	0	2	0	0	0	1	7
25	Trey Murphy III		0-6	0-1	4-4	0	1	1	1	4	0	0	0	1	25
53	Tomas Woldetensae		2-2	1-1	0-0	0	0	0	1	5	1	0	0	0	10
	Team					3	2	5							
	Totals		21-51	3-12	15-18	5	31	36	12	60	5	8	6	3	200
3FC	6 % 1st Half: 7-25 28. 6 % 1st Half: 2-8 25. 7 % 1st Half: 8-10 80.	0% 2nd		-26 53.8 -4 25.0 -8 87.5	)% Gan	ne: 2 ne: 1 ne: 1	3-12	25	.0%						Deadball ebounds 2

## San Francisco 61 • 2-1,0-0 WCC

			Total	3-Ptr		Ret	oun	ds							
##	Player		FG-FGA	FG-FGA	FT-FTA	Off	Def	Tot	PF	TP	А	TO	Blk	Stl	Min
34	Taavi Jurkatamm	f	3-9	2-4	0-0	2	3	5	4	8	1	3	0	1	31
43	Samba Kane	с	0-1	0-0	0-0	1	1	2	1	0	0	0	1	0	9
00	Khalil Shabazz	g	5-11	3-4	1-1	1	4	5	1	14	1	1	0	0	27
01	Jamaree Bouyea	g	8-15	3-6	0-0	0	3	3	2	19	6	0	0	2	35
11	Damari Milstead	g	0-5	0-1	0-0	1	2	3	1	0	4	1	0	1	23
03	Isaiah Hawthorne		0-1	0-1	0-0	1	0	1	1	0	0	1	0	0	2
10	Josh Kunen		3-5	2-2	0-1	0	7	7	3	8	0	1	1	1	29
22	Dzmitry Ryuny		3-10	3-10	1-2	0	4	4	3	10	2	0	1	1	34
31	Jonas Visser		1-1	0-0	0-0	0	1	1	0	2	0	0	0	0	10
	Team					0	1	1				1			
	Totals		23-58	13-28	2-4	6	26	32	16	61	14	8	3	6	200
3FC	G % 1st Half:         8-29         27.6%           G % 1st Half:         4-13         30.8%           Γ % 1st Half:         1-2         50.0%	2nd		-29 51.7 -15 60.0 -2 50.0	% Gan	ne: 2 ne: 1 ne:		3 46	.7% .4% .0%						Deadball ebounds 0

Officials: Todd Austin,Lee Cassell,DJ Carstensen

Technical fouls: Virginia-None. San Francisco-None. Attendance:

2020-21 Men's Basketball. Round: 0. San Francisco vs Virginia. Played at Moheg

Score by periods	1st	2nd	Total
Virginia	24	36	60
San Francisco	21	40	61

#### Official Basketball Box Score -- Game Totals -- Final Statistics Kent St. vs Virginia 12/04/20 6:00 pm at Charlottesville, VA

#### Kent St. 64 • 1-1,0-0 MAC

			Total	3-Ptr		Rel	boun	ds							
##	Player		FG-FGA	FG-FGA	FT-FTA	Off	Def	Tot	PF	TP	Α	то	Blk	Stl	Min
05	Danny Pippen	f	5-16	3-10	0-0	1	4	5	5	13	2	4	0	0	37
21	Justyn Hamilton	f	6-11	0-1	0-0	3	2	5	5	12	2	1	0	0	38
01	Michael Nuga	g	8-18	4-13	0-0	1	5	6	2	20	2	1	0	2	44
02	Malique Jacobs	g	2-6	0-1	3-4	2	3	5	5	7	3	2	0	4	30
11	Giovanni Santiago	g	3-7	2-4	0-0	0	5	5	5	8	0	1	0	0	38
23	Evan Bainbridge		0-1	0-1	2-2	0	0	0	0	2	1	0	0	0	4
32	Gabe O'Neal		0-0	0-0	0-0	1	0	1	2	0	0	1	0	1	11
33	Jeremiah Hernandez		0-2	0-1	0-0	0	0	0	1	0	2	1	0	1	19
55	James Jordan		1-2	0-1	0-0	1	1	2	0	2	0	0	0	0	4
	Team					1	0	1				1			
	Totals		25-63	9-32	5-6	10	20	30	25	64	12	12	0	8	225
						·					~				

 
 FG %
 1st Half:
 9-25
 36.0%
 2nd half:
 15-27
 55.6%
 OT:
 1-11

 3FG %
 1st Half:
 2-12
 16.7%
 2nd half:
 7-14
 50.0%
 OT:
 0-6

 FT %
 1st Half:
 2-2
 100.0
 2nd half:
 3-4
 75.0%
 OT:
 0-0
 OT: 1-11 Game: 25-63 39.7% Game: 9-32 28.1% 9.1% Deadbal 0.0% Rebounds 2 0.0% Game: 5-6 83.3%

### Virginia 71 • 3-1,0-0 ACC

			Total	3-Ptr		Rel	ooun	ds							
##	Player		FG-FGA	FG-FGA	FT-FTA	Off	Def	Tot	PF	TP	Α	то	Blk	Stl	Min
04	Justin McKoy	f	0-1	0-0	0-0	0	2	2	2	0	1	1	0	0	11
10	Sam Hauser	f	7-14	3-7	1-2	2	5	7	1	18	4	2	1	0	41
30	Jay Huff	f	5-9	1-2	7-8	0	11	11	0	18	1	1	2	0	37
02	Reece Beekman	g	2-4	0-2	0-0	0	3	3	2	4	0	2	0	2	31
53	Tomas Woldetensae	g	2-6	1-4	0-0	0	1	1	4	5	2	3	0	2	31
00	Kihei Clark		2-4	1-1	9-12	0	1	1	1	14	3	1	0	0	38
13	Casey Morsell		1-2	0-0	2-2	0	0	0	1	4	1	0	0	0	11
21	Kadin Shedrick		0-0	0-0	0-2	0	0	0	1	0	0	1	0	0	6
25	Trey Murphy III		2-4	1-2	3-4	2	2	4	1	8	2	0	1	2	19
	Team					1	2	3				1			
	Totals		21-44	7-18	22-30	5	27	32	13	71	14	12	4	6	225
	6 % 1st Half: 11-24 45.8%			-15 53.3		2-5		0.0%		ame:			47.79		Deadball ebounds

FT % 1st Half: 2-4 50.0% 2nd half: 1-5 35.3% OT: 1-2 50.0% Game: 2-30 73.3% Officials: Justin Porterfield, Lee Cassell, Ron Groover

Technical fouls: Kent St.-None. Virginia-None.

Attendance: 250 2020-21 Men's Basketball. Round: 0. Kent St. vs Virginia. Played at John Paul

Score by periods	1st	2nd	OT	Total
Kent St.	22	40	2	64
Virginia	29	33	9	71



4C (

6



#### Official Basketball Box Score -- Game Totals -- Final Statistics William & Mary vs Virginia 12/22/20 2:00 pm at Charlottesville, VA

WI	lliam & Ma	1ry 40	J • 2-3	,0-0	Total	3-Ptr		Ret	boun	ds							
##	Player					FG-FGA	FT-FTA	1	Def		PF	TP	А	то	Blk	Stl	Min
21	Quinn Blair			f	1-5	0-2	4-4	3	1	4	3	6	0	1	0	0	23
30	Mehkel Har	vey		с	2-4	0-0	0-0	0	0	0	0	4	0	0	0	0	11
05	Yuri Coving	gton		g	3-7	2-3	4-4	1	3	4	4	12	2	7	0	0	24
12	Luke Loewe	5		g	2-10	0-4	1-1	0	1	1	3	5	4	3	0	1	35
23	Connor Koo	chera		g	4-13	0-5	0-1	3	3	6	0	8	0	0	0	1	32
01	Jake Milker	eit			1-7	1-3	0-0	0	1	1	0	3	0	0	0	0	21
10	Rainers Her	rmano	vskis		0-0	0-0	0-0	0	0	0	0	0	0	0	0	0	9
11	Thornton S	cott			0-0	0-0	0-0	0	0	0	1	0	0	1	0	1	13
15	Miguel Ayes	sa			0-0	0-0	0-0	0	0	0	0	0	0	0	0	0	3
24	Austin Was	hburn			0-0	0-0	0-0	0	0	0	0	0	0	1	0	0	3
35	Ben Wight				1-4	0-0	0-0	4	3	7	5	2	0	1	0	0	26
	Team							3	3	6				3			
	Totals				14-50	3-17	9-10	14	15	29	16	40	6	17	0	3	200
3FG	% 1st Half: % 1st Half: % 1st Half:	5-27 1-11 3-4	18.5% 9.1% 75.0%	2nc	half:	-23 39.1 2-6 33.3 5-6 100	3% Gan		L4-50 3-17 9-10	17	.0% .6% .0%						Deadball ebounds 1

#### Virginia 76 • 4-1.0-0 ACC

	gina / 0 v + 1,0 v Acc		Total	3-Ptr		Reb	ooun	ds							
##	Player		FG-FGA	FG-FGA	FT-FTA	Off	Def	Tot	PF	TP	Α	то	Blk	Stl	Min
10	Sam Hauser	f	3-7	3-7	0-0	1	2	3	0	9	2	1	0	0	35
30	Jay Huff	f	4-7	1-2	0-0	2	2	4	1	9	1	1	3	1	17
00	Kihei Clark	g	3-6	0-1	0-0	0	2	2	1	6	4	1	0	2	34
25	Trey Murphy III	g	6-9	3-6	0-1	1	3	4	1	15	3	0	0	0	32
53	Tomas Woldetensae	g	1-4	1-4	2-2	0	2	2	2	5	0	0	0	1	16
01	Jabri Abdur-Rahim		0-0	0-0	2-2	0	1	1	1	2	0	0	0	1	5
02	Reece Beekman		3-6	0-1	0-0	0	2	2	0	6	4	0	0	1	11
04	Justin McKoy		1-3	0-2	1-2	0	1	1	1	3	1	0	0	0	7
05	Jayden Nixon		0-0	0-0	0-0	0	0	0	0	0	0	0	0	0	2
12	Chase Coleman		0-0	0-0	0-0	0	0	0	0	0	0	0	0	0	2
13	Casey Morsell		3-6	0-2	0-0	0	2	2	0	6	0	1	1	1	14
21	Kadin Shedrick		3-6	0-0	4-5	5	2	7	1	10	0	2	1	0	16
22	Francisco Caffaro		0-0	0-0	2-2	1	1	2	1	2	0	0	0	0	4
24	Austin Katstra		1-1	1-1	0-0	0	0	0	0	3	0	0	0	0	2
33	Carson McCorkle		0-0	0-0	0-0	0	0	0	0	0	1	0	0	1	3
	Team					3	2	5				1			
	Totals		28-55	9-26	11-14	13	22	35	9	76	16	7	5	8	200
3FC FT	% 1st Half: 4-13 30.8% % 1st Half: 2-3 66.7%	2nd 2nd	d half: 9-	13 38.5 11 81.8	i% Gan I% Gan	ne: 2 ne: 9 ne: 1	9-26	34	.9% .6% .6%						Deadball ebounds 2
	ials: Brent Hampton, Tim Cloug Inical fouls: William & Mary-No				ı										

Attendance: 250

2020-21 Men's Basketball. Round: 0. Virginia vs William & Mary. Played at John

Score by periods	1st	2nd	Total
William & Mary	14	26	40
Virginia	36	40	76

Official Basketball Box Score -- Game Totals -- Final Statistics Virginia vs Notre Dame 12/30/20 6:00 pm at Notre Dame, IN

### Virginia 66 • 5-2,1-0 ACC


			Total	3-Ptr		Rel	bour	nds							
##	Player		FG-FGA	FG-FGA	FT-FTA	Off	Def	Tot	PF	TP	А	TO	Blk	Stl	Min
10	Sam Hauser	f	5-13	3-8	0-0	2	8	10	1	13	4	1	0	0	38
30	Jay Huff	f	7-9	1-3	0-0	0	5	5	4	15	1	2	1	0	24
00	Kihei Clark	g	7-12	2-4	3-6	0	3	3	0	19	5	0	0	0	38
13	Casey Morsell	g	2-9	1-3	1-2	0	2	2	3	6	1	0	1	2	27
25	Trey Murphy III	g	2-5	1-4	0-0	1	3	4	1	5	1	0	1	0	31
02	Reece Beekman		0-2	0-1	0-0	0	1	1	1	0	0	1	0	1	13
04	Justin McKoy		3-5	0-1	0-0	3	3	6	4	6	1	0	0	0	10
21	Kadin Shedrick		1-1	0-0	0-0	0	1	1	0	2	0	1	0	0	4
53	Tomas Woldetensae		0-2	0-2	0-0	0	1	1	1	0	1	0	0	0	15
	Team					1	1	2							
	Totals		27-58	8-26	4-8	7	28	35	15	66	14	5	3	3	200
3FC	6 % 1st Half: 3-12 25.0%	2nc		-29 48.3 -14 35.7 -6 50.0	% Gan		27-58 8-26 4-8	30	.6% .8% .0%						Deadball ebounds 0

### Notre Dame 57 • 3-5,0-2 ACC

	de Buille By V	, , , , , , , , , , , , , , , , , , ,													
			Total	3-Ptr		Reb	oun	ds .							
##	Player		FG-FGA	FG-FGA	FT-FTA	Off	Def	Tot	PF	TP	Α	TO	Blk	Stl	Min
14	Nate Laszewski	f	8-11	4-7	8-10	1	5	6	2	28	1	0	0	1	37
02	Trey Wertz	g	0-2	0-0	1-2	0	2	2	0	1	1	0	0	0	10
03	Prentiss Hubb	g	1-8	0-6	2-2	0	2	2	2	4	8	3	0	1	39
05	Cormac Ryan	g	0-4	0-3	0-0	2	2	4	3	0	0	2	0	1	29
23	Dane Goodwin	g	2-8	1-3	0-0	0	7	7	0	5	1	0	0	0	34
11	Juwan Durham		7-11	0-0	5-7	0	5	5	3	19	1	2	1	0	30
13	Nikola Djogo		0-1	0-1	0-0	0	4	4	1	0	1	0	0	0	21
	Team					0	1	1							
	Totals		18-45	5-20	16-21	3	28	31	11	57	13	7	1	3	200
3FC	5 % 1st Half: 7-22 5 % 1st Half: 2-9 7 % 1st Half: 8-11	22.2% 2n		-23 47.8 -11 27.3 -10 80.0	% Gan	ne: 1 ne: ! ne: 1	5-20	25	.0%						Deadball ebounds 1

Officials: Tommy Morrissey, Brian Dorsey, Bill Covington, Jr. Technical fouls: Virginia-None. Notre Dame-None. Attendance: 86

2020-21 Men's Basketball. Round: 0. Notre Dame vs Virginia. Played at Purcell





4CC

4CC

## Official Basketball Box Score -- Game Totals -- Final Statistics Virginia vs Gonzaga

## Virginia 75 • 4-2,0-0 ACC

		Total	3-Ptr		Reb	ooun	ds							
##	Player	FG-FGA	FG-FGA	FT-FTA	Off	Def	Tot	PF	TP	Α	то	Blk	Stl	Min
10	Sam Hauser	3-11	0-4	4-4	1	4	5	1	10	1	1	0	1	33
30	Jay Huff	4-5	1-1	0-0	4	2	6	4	9	0	2	3	0	13
00	Kihei Clark	7-14	1-3	4-4	0	2	2	1	19	4	6	0	0	33
02	Reece Beekman	1-2	1-1	0-2	0	2	2	2	3	4	3	0	0	29
53	Tomas Woldetensae	2-5	2-4	0-0	0	0	0	3	6	0	0	0	1	16
01	Jabri Abdur-Rahim	0-1	0-1	0-0	0	0	0	4	0	0	0	1	0	8
04	Justin McKoy	1-2	1-2	2-2	0	2	2	0	5	0	0	0	0	8
13	Casey Morsell	3-6	0-3	2-2	0	1	1	2	8	0	2	0	0	18
21	Kadin Shedrick	0-1	0-0	0-0	2	2	4	2	0	2	0	0	1	10
22	Francisco Caffaro	0-0	0-0	0-0	0	0	0	0	0	1	0	0	0	5
25	Trey Murphy III	5-7	4-6	1-2	0	3	3	1	15	2	1	0	1	27
	Team				0	0	0							
	Totals	26-54	10-25	13-16	7	18	25	20	75	14	15	4	4	200
		nd half: 6 nd half: 10			ne: 1 ne: 1								R	ebounds 1,1
Go	nzaga 98 • 7-0,0-0 WCC													1,1
Go	<b>.</b> ,	Total	3-Ptr		Ret	ooun	ds							
Go ##	Player	Total FG-FGA	FG-FGA	FT-FTA	Ret Off	ooun Def	ds Tot	PF	TP	A		Blk	_	Min
	Player Drew Timme	Total FG-FGA 9-15	FG-FGA 0-1	FT-FTA 11-13	Ret Off 3	ooun Def 5	ds Tot 8	PF 2	29	3	1	1	1	Min 28
##	Player Drew Timme Anton Watson	Total FG-FGA 9-15 3-4	FG-FGA 0-1 0-0	FT-FTA 11-13 0-1	Reb Off 3 1	Doun Def 5	ds Tot 8 2	PF 2 2	29 6	3 3	1 0	1 1	1 0	Min 28 16
## 02	Player Drew Timme Anton Watson Corey Kispert	Total FG-FGA 9-15 3-4 11-15	FG-FGA 0-1 0-0 9-13	FT-FTA 11-13 0-1 1-2	Ret Off 3 1 0	Doun Def 5 1	ds Tot 8 2 1	PF 2 2 3	29 6 32	3 3 3	1 0 1	1 1 0	1 0 0	Min 28 16 30
## 02 22	Player Drew Timme Anton Watson Corey Kispert Jalen Suggs	Total FG-FGA 9-15 3-4 11-15 3-7	FG-FGA 0-1 0-0 9-13 0-1	FT-FTA 11-13 0-1 1-2 2-2	Ret Off 3 1 0 2	Doun Def 5 1 1 5	ds Tot 8 2 1 7	PF 2 2 3 2	29 6 32 8	3 3 3 6	1 0 1	1 1 0 0	1 0 0 4	Min 28 16 30 29
## 02 22 24	Player Drew Timme Anton Watson Corey Kispert Jalen Suggs Joel Ayayi	Total FG-FGA 9-15 3-4 11-15 3-7 3-6	FG-FGA 0-1 0-0 9-13 0-1 1-4	FT-FTA 11-13 0-1 1-2 2-2 1-2	Ret Off 3 1 0 2 0	Doun Def 5 1 1 5 4	ds Tot 8 2 1 7 4	PF 2 2 3 2 2	29 6 32 8 8	3 3 6 2	1 0 1 1 0	1 1 0 0	1 0 0 4 0	Min 28 16 30 29 35
## 02 22 24 01	Player Drew Timme Anton Watson Corey Kispert Jalen Suggs Joel Ayayi Julian Strawther	Total FG-FGA 9-15 3-4 11-15 3-7 3-6 0-1	FG-FGA 0-1 0-0 9-13 0-1 1-4 0-1	FT-FTA 11-13 0-1 1-2 2-2 1-2 0-0	Ret Off 3 1 0 2 0 0	Doun Def 5 1 1 5 4 0	ds Tot 8 2 1 7 4 0	PF 2 3 2 2 2 0	29 6 32 8 8 8 0	3 3 6 2 0	1 0 1 1 0 0	1 1 0 0 0 0	1 0 4 0	Min 28 16 30 29 35 5
## 02 22 24 01 11	Player Drew Timme Anton Watson Corey Kispert Jalen Suggs Joel Ayayi Julian Strawther Andrew Nembhard	Total FG-FGA 9-15 3-4 11-15 3-7 3-6 0-1 3-3	FG-FGA 0-1 0-0 9-13 0-1 1-4 0-1 0-0	FT-FTA 11-13 0-1 1-2 2-2 1-2 0-0 1-1	Ret Off 3 1 0 2 0 0 0 0	Doun Def 5 1 1 5 4 0 4	ds Tot 8 2 1 7 4 0 4	PF 2 2 3 2 2 2 0 1	29 6 32 8 8 0 7	3 3 6 2 0 8	1 0 1 1 0 0 2	1 1 0 0 0 0 0 0	1 0 4 0 0	Min 28 16 30 29 35 5 30
## 02 22 24 01 11 00	Player Drew Timme Anton Watson Corey Kispert Jalen Suggs Joel Ayayi Julian Strawther Andrew Nembhard Aaron Cook	Total FG-FGA 9-15 3-4 11-15 3-7 3-6 0-1 3-3 2-3	FG-FGA 0-1 0-0 9-13 0-1 1-4 0-1 0-0 0-0	FT-FTA 11-13 0-1 1-2 2-2 1-2 0-0 1-1 2-2	Ret Off 3 1 0 2 0 0 0 0 1	Doum Def 5 1 1 5 4 0 4 1	ds Tot 8 2 1 7 4 0 4 2	PF 2 2 3 2 2 2 0 1 4	29 6 32 8 8 0 7 6	3 3 6 2 0 8 1	1 0 1 0 0 2 1	1 1 0 0 0 0 0 0 0	1 0 4 0 1 1	Min 28 16 30 29 35 5 30 13
## 02 22 24 01 11 00 03	Player Drew Timme Anton Watson Corey Kispert Jalen Suggs Joel Ayayi Julian Strawther Andrew Nembhard Aaron Cook Pavel Zakharov	Total FG-FGA 9-15 3-4 11-15 3-7 3-6 0-1 3-3 2-3 0-1	FG-FGA 0-1 0-0 9-13 0-1 1-4 0-1 0-0 0-0 0-0	FT-FTA 11-13 0-1 1-2 2-2 1-2 0-0 1-1 2-2 0-0	Ret Off 3 1 0 2 0 0 0 0 1 0	Def 5 1 1 5 4 0 4 0 4 1 0	ds Tot 8 2 1 7 4 0 4 2 0	PF 2 2 3 2 2 0 1 4 1	29 6 32 8 8 0 7 6 0	3 3 6 2 0 8 1 0	1 0 1 0 0 2 1 0	1 1 0 0 0 0 0 0 0 0	1 0 4 0 1 1 0	Min 28 16 30 29 35 5 30 13 2
## 02 22 24 01 11 00 03 04	Player Drew Timme Anton Watson Corey Kispert Jalen Suggs Joel Ayayi Julian Strawther Andrew Nembhard Aaron Cook	Total FG-FGA 9-15 3-4 11-15 3-7 3-6 0-1 3-3 2-3	FG-FGA 0-1 0-0 9-13 0-1 1-4 0-1 0-0 0-0	FT-FTA 11-13 0-1 1-2 2-2 1-2 0-0 1-1 2-2	Ret Off 3 1 0 2 0 0 0 0 1	Doum Def 5 1 1 5 4 0 4 1	ds Tot 8 2 1 7 4 0 4 2 0 4 0 0	PF 2 2 3 2 2 2 0 1 4	29 6 32 8 8 0 7 6 0 2	3 3 6 2 0 8 1	1 0 1 0 0 2 1	1 1 0 0 0 0 0 0 0	1 0 4 0 1 1	Min 28 16 30 29 35 5 30 13
## 02 22 24 01 11 00 03 04 10	Player Drew Timme Anton Watson Corey Kispert Jalen Suggs Joel Ayayi Julian Strawther Andrew Nembhard Aaron Cook Pavel Zakharov Oumar Ballo Dominick Harris	Total FG-FGA 9-15 3-4 11-15 3-7 3-6 0-1 3-3 2-3 0-1	FG-FGA 0-1 0-0 9-13 0-1 1-4 0-1 0-0 0-0 0-0	FT-FTA 11-13 0-1 1-2 2-2 1-2 0-0 1-1 2-2 0-0	Reb Off 3 1 0 2 0 0 0 0 0 1 0 0 1	Doum Def 5 1 1 5 4 0 4 1 0 0 1	ds Tot 8 2 1 7 4 0 4 2 0 0 2	PF 2 2 3 2 2 0 1 4 1	29 6 32 8 8 0 7 6 0	3 3 6 2 0 8 1 0	1 0 1 0 0 2 1 0	1 1 0 0 0 0 0 0 0 0	1 0 4 0 1 1 0	Min 28 16 30 29 35 5 30 13 2
## 02 22 24 01 11 00 03 04 10 21	Player Drew Timme Anton Watson Corey Kispert Jalen Suggs Joel Ayayi Julian Strawther Andrew Nembhard Aaron Cook Pavel Zakharov Oumar Ballo	Total FG-FGA 9-15 3-4 11-15 3-7 3-6 0-1 3-3 2-3 0-1 1-3 0-0	FG-FGA 0-1 0-0 9-13 0-1 1-4 0-1 0-0 0-0 0-0 0-0 0-0	FT-FTA 11-13 0-1 1-2 2-2 1-2 0-0 1-1 2-2 0-0 0-0 0-0 0-0	Ret Off 3 1 0 2 0 0 0 0 0 1 0 0 1 0 0	Doum Def 5 1 1 5 4 0 4 1 0 0 0	ds Tot 8 2 1 7 4 0 4 2 0 0 2 1	PF 2 2 3 2 2 0 1 4 1 0	29 6 32 8 8 0 7 6 0 2	3 3 6 2 0 8 1 0 0	1 0 1 0 0 2 1 0 1	1 1 0 0 0 0 0 0 0 0 0 0	1 0 4 0 1 1 0 0	Min 28 16 30 29 35 5 30 13 2 6 6

## FG % 1st Half: 16-30 53.3% 2nd half: 19-28 67.9% Game: 35-58 60.3% 3FG % 1st Half: 5-11 45.5% 2nd half: 5-9 55.6% Game: 10-20 50.0% FT % 1st Half: 7-10 70.0% 2nd half: 11-13 84.6% Game: 18-23 78.3%

Totals

Officials: Terry Oglesby, Kipp Kissinger, Bert Smith Technical fouls: Virginia-None. Gonzaga-None. Attendance: 2795 2020-21 Men's Basketball. Round: 0. Gonzaga vs Virginia. Played at Dickies Are

Score by periods	1st	2nd	Total
Virginia	31	44	75
Gonzaga	44	54	98

## Official Basketball Box Score -- Game Totals -- Final Statistics Wake Forest vs Virginia 01/06/21 9:00 pm at Charlottesville, VA

### Wake Forest 61 • 3-2,0-2 ACC

			Total	3-Ptr		Reb	oun	ds							
##	Player		FG-FGA	FG-FGA	FT-FTA	Off	Def	Tot	PF	TP	Α	TO	Blk	Stl	Min
01	Isaiah Mucius	f	5-12	1-3	3-3	2	5	7	0	14	0	3	1	0	35
33	Ody Oguama	f	4-7	0-0	0-2	1	3	4	3	8	1	0	0	0	24
20	Jonah Antonio	g	5-8	4-7	0-0	0	4	4	2	14	0	2	0	2	31
23	Isaiah Wilkins	g	1-1	1-1	0-0	0	3	3	1	3	3	1	0	1	15
35	Carter Whitt	g	0-2	0-1	1-2	0	2	2	2	1	2	2	0	0	22
00	Jahcobi Neath		0-0	0-0	0-0	0	0	0	1	0	1	2	0	0	13
02	Jalen Johnson		0-0	0-0	0-0	0	0	0	0	0	0	0	0	0	9
04	Daivien Williamson		4-8	0-1	0-0	0	1	1	2	8	4	1	0	1	32
25	Ismael Massoud		4-7	4-6	1-4	0	3	3	1	13	1	2	0	0	19
	Team					1	1	2							
	Totals		23-45	10-19	5-11	4	22	26	12	61	12	13	1	4	200
3FC	6 % 1st Half: 6-10 60.0%	2nc	d half: 4	-21 38.1 -9 44.4 -6 33.3	% Gan		3-45 0-19 5-11	52	.1% .6% .5%						Deadball ebounds 2

#### Virginia 70 • 6-2.2-0 ACC

•••	Total 3-Ptr Rebounds																	
			Total	3-Ptr		Rel	boun	ds										
##	Player		FG-FGA	FG-FGA	FT-FTA	Off	Def	Tot	PF	TP	Α	TO	Blk	Stl	Min			
10	Sam Hauser	f	7-13	1-6	1-2	1	10	11	0	16	3	0	0	1	35			
30	Jay Huff	f	4-7	1-3	2-2	1	2	3	2	11	0	1	1	1	25			
00	Kihei Clark	g	5-8	0-1	0-0	0	1	1	2	10	3	3	0	2	40			
02	Reece Beekman	g	4-8	1-3	3-4	0	1	1	0	12	3	2	0	5	37			
25	Trey Murphy III	g	4-8	3-6	2-2	0	1	1	2	13	2	0	0	1	38			
04	Justin McKoy		3-4	0-0	0-0	2	3	5	2	6	0	0	0	0	14			
21	Kadin Shedrick		1-2	0-0	0-0	0	0	0	0	2	0	0	0	0	3			
53	Tomas Woldetensae		0-2	0-1	0-0	0	2	2	0	0	0	0	0	0	8			
	Team					0	2	2										
	Totals		28-52	6-20	8-10	4	22	26	8	70	11	6	1	10	200			
3FC	6 % 1st Half: 5-12 41.7%	2nd	half: 1	-8 12.5	5% Gan	ne:	6-20	3FG % 1st Half: 5-12 41.7% 2nd half: 1-8 12.5% Game: 6-20 30.0% Rebound										

Officials: Justin Porterfield,A.J. Desai,Ron Groover Technical fouls: Wake Forest-None. Virginia-None. Attendance: 250

Score by periods	1st	2nd	Total
Wake Forest	39	22	61
Virginia	34	36	70



## 12/26/20 3:00 pm at Fort Worth, TX

FT % 1st Half: 1-2 50.0% 2nd half: 7-8 87.5% Game: 8-10 80.0%

2020-21 Men's Basketball. Round: 0. Virginia vs Wake Forest. Played at John Pa



35-58 10-20 18-23 8 23 31 17 98 26 7 2 8 200



Deadball Rebounds 1





Official Basketball Box Score -- Game Totals -- Final Statistics Virginia vs Boston College 01/09/21 2:00 pm at Boston, MA



ACC

## Virginia 61 • 7-2,3-0 ACC

			Total	3-Ptr		Rebounds									
##	Player		FG-FGA	FG-FGA	FT-FTA	Off	Def	Tot	PF	TP	Α	TO	Blk	Stl	Min
10	Sam Hauser	f	7-16	2-6	1-2	2	8	10	2	17	1	2	0	2	36
30	Jay Huff	f	7-11	0-1	4-4	2	6	8	4	18	0	2	5	1	29
00	Kihei Clark	g	6-8	0-0	0-0	0	3	3	0	12	3	1	0	0	40
02	Reece Beekman	g	0-4	0-2	4-4	0	3	3	1	4	3	0	0	0	37
25	Trey Murphy III	g	3-9	2-6	0-0	0	4	4	3	8	0	1	1	0	38
04	Justin McKoy		1-5	0-0	0-0	1	3	4	2	2	0	0	0	0	9 3
22	Francisco Caffaro		0-0	0-0	0-0	0	0	0	1	0	0	0	0	0	3
33	Carson McCorkle		0-0	0-0	0-0	0	0	0	0	0	0	0	0	0	2
53	Tomas Woldetensae		0-0	0-0	0-0	0	0	0	2	0	0	0	0	0	6
	Team					1	0	1				1			
	Totals		24-53	4-15	9-10	6	27	33	15	61	7	7	6	3	200
FG % 1st Half:         10-24         41.7%         2nd half:         14-29         48.3%         Game:         24-53         45.3%         Deadball           3FG % 1st Half:         3-8         37.5%         2nd half:         1-7         14.3%         Game:         4-15         26.7%         Rebounds           FT % 1st Half:         6-6         100.0         2nd half:         3-4         75.0%         Game:         9-10         90.0%         0												ebounds			

## Boston College 49 • 2-9,0-5 ACC

			Total	3-Ptr		Reb	oun	ds							
##	Player		FG-FGA	FG-FGA	FT-FTA	Off	Def	Tot	PF	TP	А	TO	Blk	Stl	Min
01	CJ Felder	f	3-7	1-4	2-4	1	8	9	2	9	0	0	3	0	32
33	James Karnik	с	2-12	1-4	2-3	4	5	9	3	7	0	1	1	1	32
05	Jay Heath	g	2-10	1-3	1-2	2	4	6	1	6	3	1	0	0	33
15	DeMarr Langford	g	5-7	1-2	3-5	2	2	4	0	14	2	2	0	1	34
22	Rich Kelly	g	4-8	1-2	1-1	1	4	5	1	10	1	6	0	1	32
10	Wynston Tabbs		0-9	0-4	0-0	1	0	1	2	0	2	0	0	0	21
14	Kamari Williams		1-1	1-1	0-0	0	0	0	0	3	1	0	0	0	8
32	Justin Vander Baan		0-1	0-1	0-0	0	0	0	1	0	0	1	2	0	8
	Team					2	1	3							
	Totals		17-55	6-21	9-15	13	24	37	10	49	9	11	6	3	200
3FC	6 % 1st Half: 4-13 30.8%	2nc	I half: 2	-23 30.4 -8 25.0 -10 70.0	% Gan		7-55 5-21 9-15	28	.9% .6% .0%						Deadball ebounds 4

Officials: Raymie Styons, Tony Henderson, John Gaffney Technical fouls: Virginia-None. Boston College-None.

Attendance: 2020-21 Men's Basketball. Round: 0. Boston College vs Virginia. Played at Silv

Score by periods	1st	2nd	Total
Virginia	29	32	61
Boston College	26	23	49

Official Basketball Box Score -- Game Totals -- Final Statistics Virginia vs Clemson 01/16/21 6:00 pm at Clemson, SC

### Virginia 85 • 9-2,5-0 ACC

Vir	rginia 85 • 9-2,5-0 AC(	2													
			Total	3-Ptr		Reb	oun	ds							
##	Player		FG-FGA	FG-FGA	FT-FTA	Off	Def	Tot	PF	TP	Α	то	Blk	Stl	Min
10	Sam Hauser	f	5-7	4-5	0-0	0	8	8	0	14	2	2	1	1	29
30	Jay Huff	f	5-12	2-6	0-0	1	6	7	3	12	5	0	0	0	25
00	Kihei Clark	g	5-7	0-2	2-2	0	0	0	0	12	5	0	0	1	27
02	Reece Beekman	g	4-7	0-1	0-0	1	4	5	0	8	6	1	0	2	29
25	Trey Murphy III	g	5-5	3-3	0-0	0	3	3	1	13	1	0	0	0	20
01	Jabri Abdur-Rahim		1-2	0-0	0-0	0	0	0	0	2	1	0	0	0	4
04	Justin McKoy		0-2	0-0	0-0	1	0	1	0	0	0	0	0	0	5
12	Chase Coleman		0-0	0-0	0-0	0	0	0	0	0	0	0	0	0	1
13	Casey Morsell		2-5	1-3	0-0	1	0	1	0	5	0	0	0	0	22
22	Francisco Caffaro		1-1	0-0	0-0	2	0	2	4	2	0	3	0	0	13
24	Austin Katstra		0-0	0-0	0-0	0	0	0	0	0	0	0	0	0	1
33	Carson McCorkle		1-1	1-1	0-0	0	1	1	0	3	1	0	0	0	4
53	Tomas Woldetensae		5-7	4-6	0-0	0	5	5	0	14	1	1	0	2	20
	Team					0	0	0							
	Totals		34-56	15-27	2-2	6	27	33	8	85	22	7	1	6	200
3FC	G % 1st Half:         13-25         52.0%           G % 1st Half:         5-13         38.5%           G % 1st Half:         2-2         100.0	2nc	half: 10	-31 67.7 -14 71.4 -0 0.0	W Gan	ne: 3 ne: 1 ne:		55	.7% .6% 00.0						Deadball tebounds 0

### Clemson 50 • 9-2,3-2 ACC

Cle	emson 50 • 9-2,3-2 AC	С													
			Total	3-Ptr		Reb	oun	ds							
##	Player		FG-FGA	FG-FGA	FT-FTA	Off	Def	Tot	PF	TP	Α	то	Blk	Stl	Min
01	Jonathan Baehre	f	0-1	0-1	0-0	0	0	0	1	0	0	0	0	0	11
25	Aamir Simms	f	1-9	0-4	0-0	2	3	5	1	2	2	0	2	0	25
00	Clyde Trapp	g	2-4	1-2	1-2	0	5	5	1	6	1	0	0	0	27
02	Al-Amir Dawes	g	0-4	0-1	0-0	0	0	0	1	0	1	1	0	0	20
12	Alex Hemenway	g	2-5	2-5	0-0	0	1	1	1	6	0	1	0	1	16
03	Chase Hunter		2-3	0-0	0-0	0	1	1	0	4	0	1	0	0	16
04	Nick Honor		3-7	0-3	0-0	1	0	1	0	6	2	1	0	0	24
05	Hunter Tyson		3-5	1-3	0-0	0	2	2	2	7	1	2	0	0	18
10	Olivier-Maxence Pros		1-2	0-0	2-2	0	1	1	0	4	0	1	0	0	12
11	Parker Fox		0-0	0-0	0-0	0	0	0	0	0	0	0	0	0	1
15	John Newman III		3-5	1-2	0-0	0	1	1	0	7	0	1	0	0	10
20	O'Neil McBride		0-0	0-0	0-0	0	0	0	0	0	0	0	0	0	1
21	Wells Hoag		0-0	0-0	0-0	0	0	0	0	0	0	0	0	0	1
22	Lynn Kidd		0-0	0-0	0-0	0	0	0	0	0	0	0	0	0	4
24	PJ Hall		4-7	0-2	0-0	1	2	3	1	8	0	0	0	1	14
	Team					1	0	1				1			
	Totals		21-52	5-23	3-4	5	16	21	8	50	7	9	2	2	200
3FC	FG % 1st Half:         7-24         29.2%         2nd half:         14-28         50.0%         Game:         21-52         40.4%         Deadball           3FG % 1st Half:         1-21         16.7%         2nd half:         31-1         27.3%         Game:         5-23         21.7%         Rebounds           FT % 1st Half:         1-2         20.0%         2nd half:         3-10         00.0         Game:         3-6         75.0%         0														

Officials: Mark Schnur,Kipp Kissinger,Ted Valentine Technical fouls: Virginia-None. Clemson-None. Attendance: 1876 2020-21 Mers Basketball. Round: 0. Clemson vs Virginia. Played at Littlejohn

Score by periods	1st	2nd	Total
Virginia	33	52	85
Clemson	17	33	50



### Official Basketball Box Score -- Game Totals -- Final Statistics Notre Dame vs Virginia 01/13/21 4:30 pm at Charlottesville, VA

## Notre Dame 68 • 3-8,0-5 ACC

			Total	3-Ptr		Reb	ooun	ds							
##	Player		FG-FGA	FG-FGA	FT-FTA	Off	Def	Tot	PF	TP	А	TO	Blk	Stl	Min
11	Juwan Durham	f	4-6	0-0	2-2	2	2	4	2	10	0	2	0	2	28
14	Nate Laszewski	f	4-8	1-4	3-4	2	6	8	0	12	2	1	0	0	33
03	Prentiss Hubb	g	4-9	0-2	1-1	0	1	1	2	9	3	2	0	0	33
05	Cormac Ryan	g	4-8	1-3	7-7	0	4	4	0	16	0	0	0	1	28
23	Dane Goodwin	g	1-8	0-6	0-0	0	3	3	0	2	1	0	0	1	32
02	Trey Wertz		4-9	3-5	2-2	0	3	3	1	13	4	2	0	0	24
12	Tony Sanders Jr.		0-0	0-0	0-0	0	0	0	0	0	0	0	0	0	1
13	Nikola Djogo		1-3	0-2	4-4	0	1	1	3	6	0	0	2	0	19
25	Matt Zona		0-0	0-0	0-0	0	0	0	0	0	0	0	0	0	1
31	Elijah Morgan		0-0	0-0	0-0	0	0	0	0	0	0	0	0	0	1
	Team					1	2	3							
	Totals		22-51	5-22	19-20	5	22	27	8	68	10	7	2	4	200
3FG	6 % 1st Half:         10-30         33.3%           6 % 1st Half:         1-13         7.7%           7 % 1st Half:         4-4         100.0	2nd	d half: 12 d half: 4 d half: 15	-9 44.4	I% Gan	ne: 2 ne: 1 ne: 1	5-22	22	.7%						Deadball ebounds 0
Vir	ginia 80 • 8-2,4-0 AC	2													

#### 8-2,4-0 ACC

• •	ginia 00 • 0-2,4-0 Acc	•													
			Total	3-Ptr		Reb	oun	ds .							
##	Player		FG-FGA	FG-FGA	FT-FTA	Off	Def	Tot	PF	TP	А	TO	Blk	Stl	Min
10	Sam Hauser	f	6-13	1-4	2-2	0	9	9	2	15	1	0	0	0	36
30	Jay Huff	f	7-13	4-8	0-1	0	5	5	4	18	1	1	2	0	24
00	Kihei Clark	g	5-11	1-3	1-1	0	1	1	2	12	6	1	0	0	37
02	Reece Beekman	g	2-5	1-2	2-2	1	3	4	4	7	3	2	0	3	36
25	Trey Murphy III	g	4-6	2-4	0-0	0	0	0	3	10	4	1	1	0	31
13	Casey Morsell		6-7	3-3	0-0	0	4	4	2	15	0	0	0	0	24
22	Francisco Caffaro		1-2	0-0	1-1	1	0	1	0	3	1	0	0	0	12
	Team					2	3	5				3			
	Totals		31-57	12-24	6-7	4	25	29	17	80	16	8	3	3	200
FG % 1st Half:         14-27         51.9%         2nd half:         17-30         56.7%         Game:         31-57         54.4%         Deadball           3FG % 1st Half:         7-14         50.0%         2nd half:         5-10         50.0%         Game:         12-24         50.0%         Rebounds           FT % 1st Half:         2-2         100.0         2nd half:         4-5         80.0%         Game:         6-7         85.7%         1															

Officials: Earl Walton, Clarence Armstrong, Jeffrey Anderson

Technical fouls: Notre Dame-None. Virginia-None. Attendance: 250

2020-21 Men's Basketball. Round: 0. Notre Dame vs Virginia. Played at John Pau

Score by periods	1st	2nd	Total
Notre Dame	25	43	68
Virginia	37	43	80

## Official Basketball Box Score -- Game Totals -- Final Statistics Georgia Tech vs Virginia 01/23/21 8:00 pm at Charlottesville, VA

## Georgia Tech 62 • 7-4,3-2 ACC


			Total	3-Ptr		Rel	oun	ds							
##	Player		FG-FG/	FG-FGA	FT-FTA	Off	Def	Tot	PF	TP	Α	TO	Blk	Stl	Min
04	Jordan Usher		f 7-11	2-4	3-4	0	6	6	1	19	1	0	3	1	38
05	Moses Wright		f 6-17	1-2	0-0	1	3	4	2	13	2	1	5	0	37
00	Michael Devoe		1-8	1-3	0-0	0	2	2	1	3	1	1	0	0	26
03	Bubba Parham		1-2	1-1	0-0	0	5	5	2	3	0	0	0	1	40
10	Jose Alvarado		g 7-12	4-5	2-2	0	1	1	4	20	8	2	0	6	39
01	Kyle Sturdivant		0-1	0-0	0-0	0	1	1	1	0	0	1	0	0	8
12	Khalid Moore		2-2	0-0	0-0	0	2	2	0	4	0	1	0	0	12
	Team					2	2	4							
	Totals		24-53	9-15	5-6	3	22	25	11	62	12	6	8	8	200
3FC	5 % 1st Half: 14-28 5 % 1st Half: 5-8 7 % 1st Half: 3-4	62.5% 2		0-25 40.0 4-7 57.1 2-2 100	L% Gar		4-53 9-15 5-6	60	.3% .0% .3%						Deadball ebounds 0

### Virginia 64 • 10-2,6-0 ACC

			Total	3-Ptr		Ret	oun	ds							
##	Player		FG-FGA	FG-FGA	FT-FTA	Off	Def	Tot	PF	TP	Α	TO	Blk	Stl	Min
10	Sam Hauser	f	9-12	4-5	0-1	0	6	6	1	22	0	2	1	1	35
30	Jay Huff	f	7-11	2-3	2-2	1	4	5	1	18	2	2	5	0	30
00	Kihei Clark	g	1-10	0-3	0-0	1	2	3	1	2	8	3	0	0	33
02	Reece Beekman	g	2-5	0-0	2-2	0	5	5	2	6	3	1	1	1	39
25	Trey Murphy III	g	1-4	1-3	0-0	0	1	1	1	3	0	0	0	0	25
13	Casey Morsell		4-8	1-3	0-0	0	4	4	2	9	1	0	0	0	28
22	Francisco Caffaro		1-1	0-0	2-2	2	1	3	0	4	0	0	0	0	9
53	Tomas Woldetensae		0-1	0-1	0-0	0	0	0	0	0	0	1	0	0	1
	Team					2	3	5							
	Totals		25-52	8-18	6-7	6	26	32	8	64	14	9	7	2	200
3FC	G % 1st Half: 13-26 50.0% G % 1st Half: 4-9 44.4% Γ % 1st Half: 2-3 66.7%	2nc		-26 46.2 -9 44.4 -4 100	I% Gan		5-52 8-18 6-7	44	.1% .4% .7%						Deadball ebounds 0,1

Attendance: 250

2020-21 Men's Basketball. Round: 0. Georgia Tech vs Virginia. Played at John P





ACC

Officials: Tommy Morrissey,Brian Dorsey,Lee Cassell Technical fouls: Georgia Tech-None. Virginia-None.



Official Basketball Box Score -- Game Totals -- Final Statistics Syracuse vs Virginia 01/25/21 7:00 pm at Charlottesville, VA

## Syracuse 58 • 9-5,3-4 ACC

Syl	racuse 58 • 9-5,3-4 A	J.													
			Total	3-Ptr		Ret	oun	ds .							
##	Player		FG-FGA	FG-FGA	FT-FTA	Off	Def	Tot	PF	TP	Α	TO	Blk	Stl	Min
01	Quincy Guerrier	f	6-16	0-2	3-3	2	5	7	1	15	0	1	0	3	37
21	Marek Dolezaj	f	3-6	0-0	2-2	0	6	6	1	8	3	1	0	3	40
00	Alan Griffin	g	4-11	1-5	4-5	1	7	8	2	13	2	0	0	1	36
11	Joseph Girard III	g	3-7	2-6	0-0	0	1	1	0	8	2	2	0	0	26
35	Buddy Boeheim	g	4-13	1-8	0-0	0	1	1	1	9	2	5	0	2	34
03	Kadary Richmond		1-3	0-0	0-0	0	2	2	3	2	1	3	2	0	20
20	Robert Braswell		1-3	1-3	0-0	0	1	1	2	3	0	0	0	0	7
	Team					1	1	2							
	Totals		22-59	5-24	9-10	4	24	28	10	58	10	12	2	9	200
3FG	6 % 1st Half:         12-30         40.0%           6 % 1st Half:         2-11         18.2%           7 % 1st Half:         0-1         0.0%	2nd	half: 3-	-29 34.5 13 23.1 -9 100	% Gan	ne: 2 ne: 1		20	.3% .8% .0%						Deadball ebounds 0

## Virginia 81 • 11-2,7-0 ACC

	<b>j</b>	-	Total	3-Ptr		Rel	bour	ıds							
##	Player		FG-FGA	FG-FGA	FT-FTA	Off	Def	Tot	PF	TP	Α	то	Blk	Stl	Min
10	Sam Hauser	f	7-16	7-13	0-0	1	6	7	3	21	3	1	1	1	38
30	Jay Huff	f	8-11	1-1	4-4	2	10	12	2	21	2	3	2	1	32
00	Kihei Clark	g	2-6	0-1	0-0	1	3	4	0	4	9	2	0	2	36
02	Reece Beekman	g	2-3	1-1	5-6	1	4	5	1	10	5	2	0	2	34
25	Trey Murphy III	g	6-14	4-10	0-0	0	7	7	2	16	2	2	2	1	31
01	Jabri Abdur-Rahim		0-1	0-1	0-0	0	0	0	0	0	0	0	0	0	2
04	Justin McKoy		0-0	0-0	0-0	0	0	0	0	0	0	0	0	0	2
13	Casey Morsell		3-5	1-3	0-0	0	2	2	0	7	0	1	0	0	7
22	Francisco Caffaro		1-2	0-0	0-1	1	1	2	0	2	0	0	0	0	8
33	Carson McCorkle		0-0	0-0	0-0	0	0	0	0	0	0	0	0	0	1
53	Tomas Woldetensae		0-1	0-1	0-0	0	1	1	0	0	2	2	0	0	9
	Team					1	0	1							
	Totals		29-59	14-31	9-11	7	34	41	8	81	23	13	5	7	200
3FC	6 % 1st Half: 7-17 41.2% 2	nd		-28 53.6 14 50.0 10 90.0	% Gan	ne: 2 ne: 1 ne:	4-31	L 45	.2% .2% .8%						Deadball Lebounds 1
Offic	cials: Kipp Kissinger, Keith Kimbl	e,C	oug Sho	ws											

Technical fouls: Syracuse-None. Virginia-None.

Attendance: 250

2020-21 Men's Basketball. Round: 0. Syracuse vs Virginia. Played at John Paul

Score by periods	1st	2nd	Total
Syracuse	26	32	58
Virginia	35	46	81

Official Basketball Box Score -- Game Totals -- Final Statistics Virginia vs NC State 02/03/21 9:00 pm at Raleigh, NC

### Virginia 64 • 12-3,8-1 ACC

			Total	3-Ptr		Reb	oun	ds							
##	Player		FG-FGA	FG-FGA	FT-FTA	Off	Def	Tot	PF	TP	Α	TO	Blk	Stl	Min
10	Sam Hauser	f	5-11	2-6	6-6	2	3	5	2	18	1	1	0	0	38
30	Jay Huff	f	5-12	1-6	1-1	0	6	6	3	12	3	1	1	2	33
00	Kihei Clark	g	2-3	1-2	3-4	0	2	2	3	8	6	3	0	2	36
02	Reece Beekman	g	2-3	0-0	4-5	0	5	5	0	8	1	3	2	0	37
25	Trey Murphy III	g	5-8	2-3	6-6	1	4	5	3	18	0	1	0	0	34
04	Justin McKoy		0-0	0-0	0-0	0	1	1	0	0	0	0	0	0	2
13	Casey Morsell		0-3	0-0	0-0	0	0	0	1	0	1	2	0	1	12
22	Francisco Caffaro		0-0	0-0	0-0	0	0	0	0	0	0	0	0	0	5
53	Tomas Woldetensae		0-1	0-0	0-0	0	0	0	1	0	0	0	0	0	3
	Team					0	0	0							
	Totals		19-41	6-17	20-22	3	21	24	13	64	12	11	3	5	200
3FC	G % 1st Half: 10-19 52.6% G % 1st Half: 4-8 50.0% Γ % 1st Half: 4-4 100.0	2nc		-22 40.9 -9 22.2 -18 88.9	% Gan	ne: 1 ne: 1 ne: 2	5-17	35	.3% .3% .9%						Deadball ebounds 1

### NC State 57 • 7-7.3-6 ACC

	otate 57 + 7 7		•													
				Total	3-Ptr		Reb	ooun	ds							
##	Player			FG-FGA	FG-FGA	FT-FTA	Off	Def	Tot	PF	TP	Α	TO	Blk	Stl	Min
04	Jericole Hellems		f	9-15	3-6	2-2	1	4	5	5	23	0	1	0	1	37
15	Manny Bates		f	4-8	0-0	1-2	4	0	4	3	9	1	1	0	0	25
01	Dereon Seabron		g	1-6	0-1	0-0	2	1	3	0	2	0	1	0	1	17
05	Thomas Allen		g	1-6	1-3	0-0	0	3	3	1	3	3	1	0	1	25
10	Braxton Beverly		g	2-5	0-3	1-3	0	4	4	3	5	2	1	0	1	36
00	DJ Funderburk			3-8	0-0	3-5	2	3	5	3	9	0	2	0	1	17
02	Shakeel Moore			1-2	0-1	0-0	0	2	2	1	2	0	2	0	1	19
03	Cam Hayes			2-3	0-0	0-0	0	2	2	0	4	3	2	0	0	24
	Team						2	1	3				1			
	Totals			23-53	4-14	7-12	11	20	31	16	57	9	12	0	6	200
3FG	6 % 1st Half: 2-6	33.3%	2nc		-25 52.0 -8 25.0 -9 55.6	)% Gan	ne: 2 ne: 4 ne: 1	4-14	28	.4% .6% .3%						Deadball ebounds 3

Officials: Jeffery Clark, Bert Smith, Ted Valentine Technical fouls: Virginia-None. NC State-None. Attendance: 25

2020-21 Men's Basketball. Round: 0. NC State vs Virginia. Played at PNC Arena.

Score by periods	1st	2nd	Total
Virginia	28	36	64
NC State	24	33	57



1CC

4CC

## Official Basketball Box Score -- Game Totals -- Final Statistics Virginia vs Virginia Tech

## Virginia 51 • 11-3,7-1 ACC

			Total	3-Ptr		Ret	oun	ıds							
##	Player		FG-FGA	FG-FGA	FT-FTA	Off	Def	Tot	PF	TP	Α	TO	Blk	Stl	Min
10	Sam Hauser	f	4-10	2-7	0-0	2	3	5	3	10	1	0	0	1	34
30	Jay Huff	f	5-7	3-3	0-0	1	3	4	4	13	1	2	1	1	23
00	Kihei Clark	g	4-13	3-6	0-0	1	1	2	0	11	0	2	0	1	34
02	Reece Beekman	g	0-5	0-3	1-2	0	1	1	1	1	3	1	0	0	33
25	Trey Murphy III	g	3-7	2-5	2-2	1	5	6	3	10	1	1	0	1	34
04	Justin McKoy		1-1	0-0	0-0	0	2	2	1	2	0	0	0	0	4
13	Casey Morsell		2-7	0-4	0-0	0	1	1	1	4	2	0	0	1	25
22	Francisco Caffaro		0-0	0-0	0-0	0	2	2	3	0	0	2	0	0	5
53	Tomas Woldetensae		0-2	0-0	0-0	0	0	0	0	0	1	0	0	1	8
	Team					0	1	1				1			
	Totals		19-52	10-28	3-4	5	19	24	16	51	9	9	1	6	200
3FC	6 % 1st Half: 7-15 46.7%	2nc	I half: 3-	-27 29.6 -13 23.1 -4 75.0	% Gan	ne: 1 ne: 1 ne:		3 35	.5% .7% .0%						Deadball ebounds 1

## Virginia Tech 65 • 13-3,7-2 ACC

			Total	3-Ptr		Reb	oun	ds							
##	Player		FG-FGA	FG-FGA	FT-FTA	Off	Def	Tot	PF	TP	Α	TO	Blk	Stl	Min
22	Keve Aluma	f	10-15	2-3	7-8	2	8	10	0	29	4	0	1	0	36
25	Justyn Mutts	f	2-7	0-2	0-0	1	7	8	2	4	2	2	0	0	34
03	Wabissa Bede	g	2-3	1-1	2-2	0	4	4	4	7	5	3	1	1	35
04	Nahiem Alleyne	g	1-4	1-1	0-0	0	4	4	1	3	1	3	0	0	29
15	Jalen Cone	g	2-6	2-6	0-0	0	2	2	1	6	0	2	0	0	26
00	Hunter Cattoor		5-7	3-5	2-2	0	1	1	0	15	1	0	2	1	31
05	David N'Guessan		0-1	0-0	1-2	1	0	1	0	1	0	1	0	0	7
21	John Ojiako		0-1	0-0	0-0	0	0	0	0	0	0	0	0	0	2
	Team					0	0	0				1			
	Totals		22-44	9-18	12-14	4	26	30	8	65	13	12	4	2	200
3F0	G % 1st Half: 2-8 25.0%	2nd		-23 60.9 -10 70.0 -10 90.0	)% Gan	ne: 2 ne: 9 ne: 1	9-18	50	.0% .0% .7%						Deadball ebounds 1,2

Officials: Jerry Heater, Clarence Armstrong, Jamie Luckie

Technical fouls: Virginia-None. Virginia Tech-None.

Attendance: 250 2020-21 Men's Basketball. Round: 0. Virginia vs Virginia Tech. Played at Casse

Score by periods	1st	2nd	Total
Virginia	29	22	51
Virginia Tech	21	44	65

## Official Basketball Box Score -- Game Totals -- Final Statistics Pittsburgh vs Virginia 02/06/21 4:00 pm at Charlottesville, VA

### Pittsburgh 66 • 9-6,5-5 ACC

			Total	3-Ptr		Reb	oun	nds							
##	Player		FG-FGA	FG-FGA	FT-FTA	Off I	Def	Tot	PF	TP	Α	TO	Blk	Stl	Min
11	Justin Champagnie	f	8-18	0-1	2-2	4	6	10	1	18	1	2	0	1	36
12	Abdoul Karim Couliba	f	4-9	0-0	1-2	4	2	6	2	9	2	0	0	0	32
00	Ithiel Horton	g	5-13	3-8	2-2	1	3	4	2	15	1	0	0	0	34
01	Xavier Johnson	g	3-12	0-3	4-6	1	3	4	1	10	7	1	1	1	36
05	Au'Diese Toney	g	4-6	0-1	0-1	1	2	3	4	8	0	2	0	2	38
02	Femi Odukale		2-2	1-1	1-2	0	2	2	1	6	0	1	0	0	21
21	Terrell Brown		0-0	0-0	0-0	0	0	0	0	0	0	1	0	0	3
	Team					3	1	4				2			
	Totals		26-60	4-14	10-15	14	19	33	11	66	11	9	1	4	200
3FC	6 % 1st Half:         12-26         46.2%           6 % 1st Half:         2-9         22.2%           7 % 1st Half:         1-2         50.0%	2nc		-34 41.2 -5 40.0 -13 69.2	% Gan	ne: 2 ne: 4 ne: 1	4-14	28	.3% .6% .7%						Deadball ebounds 2

### Virginia 73 • 13-3,9-1 ACC

			Total	3-Ptr		Reb	oun	ds							
##	Player		FG-FGA	FG-FGA	FT-FTA	Off	Def	Tot	PF	TP	Α	TO	Blk	Stl	Min
10	Sam Hauser	f	8-9	3-4	4-4	0	6	6	2	23	1	1	0	0	38
30	Jay Huff	f	5-6	3-4	0-2	1	7	8	5	13	0	2	2	1	25
00	Kihei Clark	g	4-12	1-6	2-2	0	1	1	3	11	8	4	0	0	37
02	Reece Beekman	g	1-4	1-2	1-2	0	0	0	3	4	2	0	0	2	27
25	Trey Murphy III	g	3-8	0-2	2-2	2	2	4	0	8	0	1	0	2	36
13	Casey Morsell		0-2	0-1	0-0	0	0	0	0	0	0	1	0	0	10
22	Francisco Caffaro		0-0	0-0	0-0	0	1	1	2	0	0	1	0	0	7
53	Tomas Woldetensae		4-6	4-5	2-2	0	2	2	0	14	2	0	0	0	20
	Team					1	4	5				2			
	Totals		25-47	12-24	11-14	4	23	27	15	73	13	12	2	5	200
3FC	6 % 1st Half: 12-27 44.4% 6 % 1st Half: 6-15 40.0% Γ % 1st Half: 0-1 0.0%	2nc		-20 65.0 -9 66.7 -13 84.6	% Gan	ne: 2 ne: 1 ne: 1	2-24	1 50	.2% .0% .6%						Deadball ebounds 2

Officials: Brent Hampton, Brian O'Connell, Ron Groover

Technical fouls: Pittsburgh-None. Virginia-None. Attendance:

2020-21 Men's Basketball. Round: 0. Pittsburgh vs Virginia. Played at John Pau

Score by periods	1st	2nd	Total		In	Off	2nd	Fast	
Pittsburgh	27	39	66	Points	Paint	T/0	Chance		E
Virginia	30	43	73	UP VA	42 18	1/	10 6	16 4	

Last FG - UF Largest lead - UP by 7 1st-16:35, VA by 17 2nd-07:22. UP led for 14:27. VA led for 23:57. Game was tied for 01:36. Lead changed - 5 times.



4CC

PAGE

## 01/30/21 6:00 pm at Blacksburg, VA



Official Basketball Box Score -- Game Totals -- Final Statistics Virginia vs Georgia Tech 02/10/21 7:00 pm at Atlanta, GA

Virginia 57 • 14-3,10-	1 ACC	:											
5 .		Total	3-Ptr	1	Rebour								
## Player				FT-FTA			PF	TP	A	TO		Stl	Min
10 Sam Hauser	f	4-7	0-1	0-0	0 10		1	8	5	1	0	1	40
30 Jay Huff 00 Kihei Clark	f	3-5 5-13	0-2 4-8	0-0 0-0	18	9 3	3 1	6 14	1 6	2	4 0	1 0	38 38
02 Reece Beekman	g g	3-7	1-3	0-0	0 5	5	1	7	2	4	2	0	24
25 Trey Murphy III	g	7-11	2-4	2-2	1 4		3	18	1	3	1	0	38
13 Casey Morsell		0-1	0-1	0-0	0 0	0	0	0	0	1	0	0	2
21 Kadin Shedrick		0-0	0-0	0-0	0 0	0	0	0	0	0	0	0	2
53 Tomas Woldetensae		2-5	0-1	0-0	0 1	1	0	4	1	0	0	0	18
Team		24.40	7 20	2.2	2 0	2			10	5		2	200
Totals		24-49	7-20	2-2	5 30	35	9	57	16	17	7	2	200
FG % 1st Half:         8-24         33.3           3FG % 1st Half:         2-10         20.0           FT % 1st Half:         2-2         100	% 2nd		-25 64.0 -10 50.0 -0 0.0	0% Gar		) 35	.0% .0% )0.0						Deadball ebounds 2
Georgia Tech 49 • 9-7	,5-5 A	ACC											
		Total	3-Ptr	I	Rebour			[					
## Player				FT-FTA			PF	TP			Blk		Min
<ul><li>04 Jordan Usher</li><li>05 Moses Wright</li></ul>	f	4-9 4-11	0-3 0-2	4-5 0-0	03	3 6	1 2	12 8	4	0 2	1 0	0	35 31
05 Moses Wright 00 Michael Devoe	f	1-10	0-2	0-0	0 3		2	2	3	2	1	0	34
03 Bubba Parham	g g	1-4	1-3	2-2	0 3		2	5	0	0	0	3	35
10 Jose Alvarado	g	7-12	2-5	2-2	0 3	3	1	18	2	4	0	1	40
01 Kyle Sturdivant		0-0	0-0	1-2	0 0		1	1	1	0	0	0	11
12 Khalid Moore		1-4	1-3	0-0	0 0		2	3	0	0	0	1	14
Team Totals		18-50	4-21	9-11	1 2 3 18	3 21	9	49	11	8	2	6	200
	l							49	11	0	2		
FG % 1st Half: 9-28 32.1 3FG % 1st Half: 3-10 30.0 FT % 1st Half: 5-5 100	% 2nd	i half: 1-	-22 40.9 -11 9.1 -6 66.7	% Gar	ne: 18-5 ne: 4-21 ne: 9-11	19	.0% .0% .8%						Deadball ebounds 1
Officials: Doug Shows,Kipp Kis				70 001	ne. 511	. 01	.0 /0						
Technical fouls: Virginia-None. Attendance: 1200 2020-21 Men's Basketball. Rou	und: 0. (	Georgia T		ginia. Pla	yed at Mo	:Cami				2-4	5		
Score by periods							In						
Score by periods Virginia	<b>1st</b> 20		57		Poir	nts	In Paint	Of T/	0 C	2nd hanc		eak	Bench
		37			Poir VA GT	nts			0 C		e Br		Bench 4 4
Virginia	20 26 01:07. , GT by 6	37 5 23 4	57 19		VA	nts	Paint 22 26 Se	T/ 4	0 C 7 led - 2	hanco 4 3 2 time	e Bro	eak 2 4	4
Virginia Georgia Tech Last FG - VA 2nd-00:49, GT 2nd- Largest lead - VA by 8 2nd-03:15 VA led for 13:32. GT led for 23:51	20 26 01:07. , GT by 6 L. Game Official B	37 5 23 4 5 1st-09:16 was tied fr Basketball	57 19 or 02:37. Box Scor rginia	e Game vs Flori	VA GT Totals F da St.	inal S	Paint 22 26 Se Le	T/ 4 1 core ti ead ch	0 C 7 led - 2	hanco 4 3 2 time	e Bro es. times	eak 2 4	4
Virginia Georgia Tech Last FG - VA 2nd-00:49, GT 2nd-1 Largest lead - VA by 8 2nd-03:15 VA led for 13:32. GT led for 23:53	20 26 01:07. , GT by 6 1. Game Official E 02,	37 5 23 4 5 1st-09:16 was tied fr Basketball Vi /15/21	57 19 or 02:37. Box Scor rginia		VA GT Totals F da St.	inal S	Paint 22 26 Se Le	T/ 4 1 core ti ead ch	0 C 7 led - 2	hanco 4 3 2 time	e Bro es. times	eak 2 4	4 4
Virginia Georgia Tech Last FG - VA 2nd-00:49, GT 2nd-( Largest lead - VA by 8 2nd-03:15 VA led for 13:32. GT led for 23:51 Virginia 60 • 15-4,11-	20 26 01:07. , GT by 6 1. Game Official E 02,	37 5 23 4 5 1st-09:16 was tied fr Basketball Vi /15/21	57 19 5. 5. 5. 5. 5. 5. 5. 5. 5. 5.	vs Flori m at Ta	VA GT Totals F da St. allahas:	<b>inal S</b> i <b>see,</b>	Paint 22 26 Le tatistic	T/ 4 1 core ti ead ch	0 C 7 led - 2	(hance 4 3 2 time d - 4	e Bre es. times	eak 2 4	4 4
Virginia Georgia Tech Last FG - VA 2nd-00:49, GT 2nd-1 Largest lead - VA by 8 2nd-03:15 VA led for 13:32. GT led for 23:53 Virginia 60 • 15-4,11- ## Player	20 26 01:07. , GT by 6 1. Game Official B 02, •2 ACC	37 E 23 4 5 1st-09:16 was tied f Basketball Vi /15/21 : Total FG-FGA	57 19 5. 5. 5. 5. 5. 5. 5. 5. 5. 5.	rs Flori m at Ta	VA GT Totals F da St. allahas: Rebour	inal S see, nds Tot	Paint 22 26 Le tatistic	T/ 4 1 core ti ead ch	O C 7 ied - 2 anged	(hanco 4 3 2 time d - 4	e Bru	sak 2 4	4 4 
Virginia Georgia Tech Last FG - VA 2nd-00:49, GT 2nd-1 Largest lead - VA by 8 2nd-03:15 VA led for 13:32. GT led for 23:51 Virginia 60 • 15-4,11- ## Player 10 Sam Hauser 30 Jay Huff	20 26 01:07. , GT by 6 1. Game Official B 02, -2 ACC	37 2 23 4 5 1st-09:16 was tied f Basketball Vi /15/21 : Total FG-FGA 3-7 2-6	57 19 5. or 02:37. Box Scor rginia v 7:00 p 3-Ptr FG-FGA 2-5 0-3	FT-FTA 3-3 0-0	VA GT Totals F da St. allahass Off Def 0 5 0 2	inal S see, nds Tot 5 2	Paint 22 26 Si Le tatistic FL	T/ 4 1 core ti ead ch cs s	0 C 7 eed - 2 anged <u>A</u> 0 1	thance 4 3 2 time d - 4 TO 2 3	Blk 0 2	stl 1 0	4 4 
Virginia Georgia Tech Last FG - VA 2nd-00:49, GT 2nd-( Largest lead - VA by 8 2nd-03:15 VA led for 13:32. GT led for 23:53 Virginia 60 • 15-4,11- ## Player 10 Sam Hauser	20 26 01:07. , GT by 6 1. Game 0fficial B 02, 2 ACC	37 2 23 4 5 1st-09:16 was tied f Basketball Vi /15/21 : Total FG-FGA 3-7 2-6 5-7 0-4	57 19 5. or 02:37. Box Scor rginia v 7:00 p 3-Ptr FG-FGA 2-5	vs Flori m at Ta FT-FTA 3-3	VA GT Totals F da St. allahas: Rebour Off Def 0 5	inal S see, nds Tot 5 2 3	Paint 22 26 Le tatistic FL	T/ 4 1 core ti ead ch core ti ead ch	0 C 7 eed - 2 angee	(hanc) 4 3 2 time d - 4 TO 2	e Bru es. times Blk 0	eak 2 4 	4 4 7
Virginia Georgia Tech Last FG - VA 2nd-00:49, GT 2nd-( Largest lead - VA by 8 2nd-03:15 VA led for 13:32. GT led for 23:51 Virginia 60 • 15-4,11- ## Player 10 Sam Hauser 30 Jay Huff 00 Kihei Clark 02 Reece Beekman 25 Trey Murphy III	20 26 01:07. , GT by 6 1. Game 02, 02, 02 02 02 02 02 02 02 02 02 02 02 02 02	37 23 4 23 4 5 1st-09:16 was tied fr Basketball Vi /15/21 5 Total FG-FGA 3-7 2-6 5-7 0-4 5-10	57 19 5. 5. 6. 7.00 p 3-Ptr FG-FGA 2-5 0-3 0-0 0-1 3-7	FT-FTA 3-3 0-0 2-5 0-0 0-0	VA GT Totals F da St. allahas: Off Def 0 5 0 2 0 3 0 2 1 4 4	inal S see, Tot 5 2 3 2 5	Paint 22 26 Si Le <b>FL</b> PF 3 0 1	T/ 4 11 core ti ead ch 25 TP 11 4 12 0 13	0 C 7 red - 2 anged 1 4 3 3	TO 2 3 0 1	Blk Blk 0 2 0 1 0	stl 1 0 1 0 0	4 4 30 31 37 30 32
Virginia Georgia Tech Last FG - VA 2nd-00:49, GT 2nd-( Largest lead - VA by 8 2nd-03:15 VA led for 13:32. GT led for 23:53 Virginia 60 • 15-4,11- ** Player 10 Sam Hauser 30 Jay Huff 00 Kihei Clark 02 Reece Beekman 125 Trey Murphy III 11 Jabri Abdur-Rahim 04 Justin McKoy	20 26 01:07. , GT by 6 1. Game Official E 02, -2 ACC	37 23 4 5 1st-09:16 was tied fr Basketball Yi /15/21 Control (15) Control (15)	57 19 5. 5. 5. 5. 6. 7. 7. 7. 7. 7. 7. 7. 7. 7. 7	FT-FTA 3-3 0-0 2-5 0-0 0-0 0-0 0-0 0-0	VA GT Totals F da St. allahas: Off Def 0 5 0 2 0 3 0 2 1 4 0 0 2 0 0	inal S see, Tot 5 2 3 2 5	Paint 22 26 So Le tatistic FL 3 3 0 1 1 0 0 0	T/ 4 11 core ti ead ch 25 TP 11 4 12 0 13 0 5	0 C 7 ed - 2 anged 1 4 3 3 0 0	TO 2 time d - 4 3 0 1 1 0	Blk 0 2 0 1 0 0 0	stl 1 0 1 0	4 4 4 <b>Min</b> 30 31 37 30 32 2 6
Virginia         Georgia Tech           Last FG - VA 2nd-00:49, GT 2nd-1         Larget lead - VA by 8 2nd-03:15           VA led for 13:32. GT led for 23:51         Virginia 60 • 15-4,11-           ## Player         10           10         Sam Hauser           30         Jay Huff           02         Recce Beekman           25         Trey Murphy III           10         Jabri Abdur-Rahim           20         Jayt Murphy VIII           13 Jabri Abdur-Rahim         13 daise Morsell	20 26 01:07. , GT by 6 1. Game Official E 02, -2 ACC	37 <b>5</b> 23 <b>4</b> 5 1st-09:16 was tied fr 3asketball <b>7</b> <b>7</b> <b>7</b> <b>7</b> <b>7</b> <b>7</b> <b>7</b> <b>7</b>	5. 5. 5. 5. 5. 5. 5. 5. 5. 5.	FT-FTA 3-3 0-0 2-5 0-0 0-0 0-0 0-0	VA GT Totals F da St. allahas: Off Def 0 5 0 2 0 3 0 2 1 4 0 0 0	inal S see, Tot 5 2 3 2 3 2 5 0	Paint 22 26 si tatistic FL 9F 3 3 0 1 1 1 0	T/ 4 11 core ti ead ch 25 5 5 5 7 7 7 7 7 7 7 7 7 7 7 7 7 7 7	0 C 7 7 And - 2 anged 0 1 4 3 3 0 0 2	TO 2 3 0 1 1	Blk 0 2 0 1 0 0 0 0 0 0	stl 5 1 0 1 0 0 0 0	4 4 4 30 31 37 30 32 2
Virginia Georgia Tech Last FG - VA 2nd-00:49, GT 2nd-1 Largest lead - VA by 8 2nd-03:15 VA led for 13:32. GT led for 23:51 Virginia 60 • 15-4,11- ** Player 10 Sam Hauser 30 Jay Huff 00 Kihei Clark 28 Redec Beekman 25 Trey Murphy III 10 Jabri Abdur-Rahim 24 Justin McKoy 21 Casey Morsell 21 Kadin Shedrick 23 Kody Stattmann	20 26 01:07. , GT by 6 1. Game Official E 02, -2 ACC	37         2           23         4           5         1st-09:16           was tied f         -           Basketball         Vi           /15/21         -           Total         FG-FGA           3-7         2-6           5-7         0-4           0-1         2-4           1-3         0-0	3-Ptr FG-FGA 2-5 0-3 0-1 1-1 0-1 0-0	rs Flori m at Ta 3-3 0-0 2-5 0-0 0-0 0-0 0-0 0-0 1-2 0-0 0-0	VA GT Totals F da St. allahas: Off Def 0 5 0 2 0 3 0 2 1 4 4 0 0 2 0 0 1 1 1 0 1 0 1 0 0 1	rinal S see, Tot 5 2 3 3 2 2 5 0 2 2 5 0 2 2 1 0 0	Paint 22 26 SL Lt Etatistic FL 3 3 0 1 1 1 0 0 3 3 2 0	T/ 4 11 core ti ead ch 25 11 12 12 13 0 5 3 0 0 0 0 0	A 0 0 0 0 0 0 0 0 0 0 0 0 0	TO 2 time d - 4 3 2 time d - 4 3 3 0 1 1 0 0 1 0 0 0	Blk 0 1 0 0 0 1	stl 5 1 0 0 0 0 0 0 0 0 0 0 0 0 0 0 0 0	4 4 4 30 31 37 30 32 2 6 12 5 1
Virginia Georgia Tech Last FG - VA 2nd-00:49, GT 2nd-1 Largest lead - VA by 8 2nd-03:15 VA led for 13:32. GT led for 23:53 Virginia 60 • 15-4,11- ** Player 10 Sam Hauser 30 Jay Huff 00 Kihel Clark 02 Reece Beekman 125 Trey Murphy III 11 Jabri Abdur-Rahim 04 Justin McKoy 13 Casey Morsell 21 Kadin Shedrick	20 26 01:07. , GT by 6 1. Game Official E 02, -2 ACC	37 <b>E</b> 33 <b>C</b> 33 <b>C</b> 34 35 35 35 50 50 50 50 50 50 50 50 50 5	3-Ptr FG-FGA 2-5 0-1 3-7 7:00 p 7:00 p 7:00 p 3-Ptr FG-FGA 2-5 0-3 0-1 1-1 1-1 0-0	FT-FTA 3-3 0-0 2-5 0-0 0-0 0-0 0-0 0-0 0-0 0-0 0-0 0-0 0	VA GT Totals F da St. allahas: Off Def 0 5 0 2 0 3 0 2 0 3 0 2 2 1 4 0 0 2 0 1 1 1 0	rinal S see, Tot 5 2 3 2 5 0 2 2 2 1	Paint 22 26 Statistic FL 9F 3 3 0 1 1 0 0 0 3 2	T/ 4 1 1 core ti 2 ad ch 1 1 1 4 1 2 0 1 3 0 5 3 0 0	A A A A A A A A A A A A A A	TO 2 time d - 4 3 0 1 1 0 1 0	Blk 0 2 0 1 0 0 0 0 0 0	stl 5 1 0 0 0 0 0 0 0 0 0 0	4 4 4 30 31 37 30 32 2 6 12 5
Virginia Georgia Tech Last FG - VA 2nd-00:49, GT 2nd-1 Largest lead - VA by 8 2nd-03:15 VA led for 13:32. GT led for 23:51 Virginia 60 • 15-4,11- ## Player 10 Sam Hauser 30 Jay Huff 00 Kihei Clark 02 Reece Beekman 12 Jabri Abdur-Rahim 13 Jabri Abdur-Rahim 13 Jabri Abdur-Rahim 13 Carsey Morsell 13 Carsey Morsell 13 Carsey Morsell 13 Carsey Morsell 13 Carsen McCorkle 53 Tomas Woldetensae Team	20 26 01:07. , GT by 6 1. Game Official E 02, -2 ACC	37         5           23         4           5         1st-09:16           was tied fi         5           Basketball         Vi           /15/21         5           Total         FG-FGA           3-7         2-6           5-7         0-4           5-10         0-1           0-1         2-4           1-3         0-0           0-0         0-0           4-5         5-7	3-Ptr FG-FGA 2-5 0-3 0-1 3-7 1-1 0-0 0-0 3-4	rs Flori m at Ta 3-3 0-0 2-5 0-0 0-0 0-0 0-0 0-0 1-2 0-0 0-0 1-2	VA GT Totals F da St. allahass Off Def 0 5 0 2 0 3 0 2 2 0 3 0 2 2 0 3 0 2 2 0 1 4 0 0 2 0 1 1 0 1 0 0 0 0 0 1 0 0 1 0 0 2	rinal S see, Tot 5 2 3 3 2 5 0 2 2 2 1 0 0 0 1 1 2	Paint 22 26 Si La tatistic FL 9 F 3 3 0 1 1 0 0 0 3 2 0 0 0 2 0 0 0 2	T/ 4 1 core ti ead ch 2 s s s s s s s s	0 C 7 eed - 2 aanged 1 4 3 3 0 0 2 0 0 0 0 0 0 0 0 0 0	TO         2           TO         2           3         0           1         0           0         1           0         0           0         0           0         0	Blk 0 2 0 0 0 0 0 0 0 0 0 0 0 0 0 0 0 0 0	stl 1 0 0 0 0 0 0 0 0 0 0 0 0 0 0 0 0 0 0	4 4 4 30 31 37 30 32 2 6 6 12 5 1 1 13
Virginia Georgia Tech Last FG - VA 2nd-00:49, GT 2nd-1 Largest lead - VA by 8 2nd-03:15 VA led for 13:32. GT led for 23:51 Virginia 60 • 15-4,11- ** Player 10 Sam Hauser 30 Jay Huff 00 Kihei Clark 02 Reece Beekman 25 Trey Murphy III 31 Casey Morsell 21 Kadin Shedrick 23 Kody Stattmann 33 Carson McCorkle 53 Tomas Woldetensae	20 26 01:07. , GT by 6 L. Game 07 07 ficial E 02, 2 ACCC f f f f g g g g 9 9 9 9 9 9 9	37         5           23         4           5         1st-09:16           was tied f         5           Basketball         Vi           /15/21         7           Total         FG-FGA           FG-FGA         3-7           2-6         5-7           0-7         2-6           0-1         2-4           0-1         2-4           0-0         0-0           0-0         0-0           0-0         0-0           0-0         0-0           0-0         0-1           2-4         7           half:         12	7         9           jo         or 02:37.           Box Scorr         rginia v           7:00 p         rginia v           3-Ptr         FG-FGA           2-5         0-3           0-1         3-7           0-1         1-1           0-0         0-0           3-4         9-23           -24         50.2	FT-FTA           3-3           0-0           2-5           0-0           0-0           0-0           1-2           0-0           0-0           1-2           0-0           0-0           0-1-2           0-0           0-0           0-1-2           0-0           0-0           0-1-2           0-0           0-0           0-0           0-1-2           0-1-2           0-3           0-4           0-5           0-6           0-7           1-2           0-7           1-2           0-3           0-4           0-5           0-7           1-2           0-3           0-3           0-4           0-5           0-7           1-2           0-7           1-2           0-7           1-7           1-7	VA GT Totals F da St. allahass Rebour Off Def 0 55 0 2 0 3 0 2 0 2 1 4 0 0 2 0 1 1 4 0 0 0 1 1 0 1 0 0 1 0 0 2 1 4 21 me: 22-4	inal S see, Tot 3 2 2 3 2 2 2 1 0 0 0 1 2 2 5 5 0 2 2 1 0 0 0 1 2 3 3 9 7 463 39	Paint 22 26 Since tratistic FL PF 3 0 1 1 1 0 0 0 3 2 0 0 0 0 0 0	T/ 4 1 core ti ead ch 2 s s s s s s s s	A 0 1 4 3 0 0 2 0 0 0 0 0 0 0	TO 2 time d - 4 TO 2 3 3 0 1 1 0 1 0 0 0 0	Blk 0 2 0 0 0 0 0 0 0 0 0 0 0 0 0 0 0 0 0	stl 1 0 0 0 0 0 0 0 0 0 1 1 3	4 4 4 30 31 37 30 32 2 6 12 5 1 1 13
Virginia Georgia Tech Last FG - VA 2nd-00:49, GT 2nd-1 Largest lead - VA by 8 2nd-03:15 VA led for 13:32. GT led for 23:51 Virginia 60 • 15-4,11- ** Player 10 Sam Hauser 30 Jay Huff 00 Kihei Clark 02 Reece Beekman 25 Trey Murphy III 01 Jabri Abdur-Rahim 04 Justin McKoy 13 Casey Morsell 21 Kadin Shedrick 23 Kody Stattmann 33 Carson McCorkle 53 Tomas Woldetensae Team Totals FG % Ist Half: 10-23 43.5 FG % Ist Half: 5-11 45.5	20 26 01:07. , GT by 6 1. Game 02, 2 ACCC f f f g g g % 2 ACC % 2 ACCC % 4 2nd % 2 nd % 2 nd % % 2 nd % 2 nd % % 2 nd % % 2 nd % % 2 nd % % % % % % % % % % % % %	37         5           23         4           5         1st-09:16           was tied f         1           Basketball         Vi           /15/21         1           Total         FG-FGA           3-7         2-6           5-7         0-4           5-70         0-4           5-10         0-1           2-4         1-3           0-0         0-0           0-1         2-4           1-3         0-0           0-4-5         22-47           half:         12           half:         12           half:         7           C         2	37         19           5.         or 02:37.           Box Score rginia v         7:00 p           3Ptr         FG-FGA           FG-FGA         0-0           0-1         3-7           0-1         0-1           3Ptr         1-1           0-0         0-1           3-7         0-3           0-1         3-7           0-23         3-4           9-23         -24           12         58.3	FT-FTA           3-3           0-0           2-5           0-0           0-0           0-0           1-2           0-0           0-0           1-2           0-0           0-0           0-1-2           0-0           0-0           0-1-2           0-0           0-0           0-1-2           0-0           0-0           0-0           0-1-2           0-1-2           0-3           0-4           0-5           0-6           0-7           1-2           0-7           1-2           0-3           0-4           0-5           0-7           1-2           0-3           0-3           0-4           0-5           0-7           1-2           0-7           1-2           0-7           1-7           1-7	VA GT Totals F da St. allahas: Off Def 0 55 0 2 0 3 0 2 1 4 2 0 0 2 0 3 0 2 1 4 1 1 0 0 0 1 0 0 2 0 0 2 0 3 1 4 2 1 0 0 1 1 0 0 5 2 1 1 4 2 1 0 1 0 1 0 5 2 1 1 1 1 1 0 5 2 1 1 1 1 1 1 1 1 1 1 1 1 1 1 1 1 1 1	rinal S see, 1 5 2 2 3 3 2 2 5 0 2 2 5 0 2 2 1 0 0 0 1 1 2 2 5 7 46 3 39 2 2 5 8 39 2 2 5 5 7 4 6 39 2 9 2 2 5 5 7 6 7 9 2 9 2 9 2 9 5 9 7 9 9 2 9 2 9 9 9 9 9 9 9 9 9 9 9 9 9	Paint 22 26 statistic FL PF 3 3 0 1 1 0 0 0 2 0 0 2 15 .8% 11%	T/ 4 1 core ti ead ch 2 s s s s s s s s	0 C 7 eed - 2 aanged 1 4 3 3 0 0 2 0 0 0 0 0 0 0 0 0 0	TO         2           TO         2           3         0           1         0           0         1           0         0           0         0           0         0	Blk 0 2 0 0 0 0 0 0 0 0 0 0 0 0 0 0 0 0 0	stl 1 0 0 0 0 0 0 0 0 0 1 1 3	4 4 4
Virginia           Georgia Tech           Last FG - VA 2nd-00:49, GT 2nd-1           Largest lead - VA by 8 2nd-03:15           VA led for 13:32. GT led for 23:51           Virginia 60 • 15-4,11-           ## Player           10 Sam Hauser           30 Jay Huff           00 Kihel Clark           02 Reece Beekman           25 Trey Murphy III           01 Jabri Abdur-Rahim           04 Justin Shedrick           23 Carson McCorkle           33 Carson McCorkle           35 G% Ist Half: 10-23 43.5           FG % Ist Half: 10-23 43.5           FG % Ist Half: 51-0           9 Ist Half: 0-0	20 26 01:07. , GT by 6 1. Game 02, 2 ACCC f f f g g g % 2 ACC % 2 ACCC % 4 2nd % 2 nd % 2 nd % % 2 nd % 2 nd % % 2 nd % % 2 nd % % 2 nd % % % % % % % % % % % % %	37         5           23         4           5         1st-09:16           was tied f	7         9           jo         or 02:37.           Box Scor         rginia           rginia         y           7:00 p         p           3-Ptr         FG-FGA           2-5         0-3           0-1         3-7           0-1         1-1           0-0         0-0           3-4         9-23           -24         50.0           -24         50.2           -12         33.2           12         58.3	FT-FTA           3-3           0-0           2-5           0-0           0-0           0-0           1-2           0-0           0-0           1-2           0-0           0-0           0-1-2           0-0           0-0           0-1-2           0-0           0-0           0-1-2           0-0           0-0           0-0           0-1-2           0-1-2           0-3           0-4           0-5           0-6           0-7           1-2           0-7           1-2           0-3           0-4           0-5           0-7           1-2           0-3           0-3           0-4           0-5           0-7           1-2           0-7           1-2           0-7           1-7           1-7	VA GT Totals F da St. allahas: Rebour Off Def 0 5 0 2 0 3 0 2 1 4 0 0 2 0 0 1 1 1 0 0 0 0 0 1 0 1 0 2 2 4 2 1 1 4 2 20 0 1 1 1 0 0 0 0 2 1 2 4 2 1 1 1 0 0 0 1 1 0 1 0 1 1 0 0 0 1 1 0 1 0	inal S see, Tot 5 2 3 2 5 0 0 1 1 2 2 5 0 0 1 2 2 5 7 46 3 39 2 2 58 mds	Paint 22 26 statistic FL PF 3 3 0 1 1 0 0 0 2 0 0 2 15 .8% 11%	T/ 4 1 core ti ead ch 2 s s s s s s s s	0 C 7 eed - 2 aanged 1 4 3 3 0 0 2 0 0 0 0 0 0 0 0 0 0	TO         2           TO         2           3         0           1         0           0         1           0         0           0         0           0         0	Blk 0 0 0 1 0 0 0 1 4	stl 1 0 0 0 0 0 0 0 0 0 1 1 3	4 4 4
Virginia           Georgia Tech           Last FG - VA 2nd-00:49, GT 2nd-(Largest lead - VA by 8 2nd-03:15; VA led for 13:32. GT led for 23:51           Virginia 60 • 15-4,11-           ## Player           10 Sam Hauser           30 Jay Huff           00 Kihei Clark           01 Jabri Abdur-Rahim           04 Justin McKoy           13 Carson McCorkle           13 Tomas Woldsteinsan           13 Carson McCorkle           13 Tomas Woldsteinsan           Totals           FG % 1st Half: 10-23 43.5           FG % 1st Half: 10-3           Jast Half: 0-0           Jast Jast Half: 0-0           FG % 1st Half: 10-23 43.5           FG % 1st Half: 0-0           Jast Jast Jast Jast Jast Jast Jast Jast	20 26 01:07. (GT by 6 dy 6 02, 2 ACC f f 9 9 9 9 9 9 9 9 9 9 9 9 9	37         5           23         4           5         1st-09:16           was tied f         5           Basketball         Vi           /15/21         5           Total         FG-FGA           3-7         2-6           5-7         0-4           0-0         0-1           2-4         1-3           0-0         0-0           4-5         12-44           1-3         0-0           0-0         1-3           1-3         1-3           0-0         1-4           1-3         1-3           0-1         1-4           1-3         1-3           0-1         1-4           1-4         1-4           1-4         1-4           1-4         1-4           1-5         22-47           1-6         1-6           5-7         5-7	7         9           jo         or 02:37.           Box Scor         rginia           rginia         y           3-Ptr         FG-FGA           2-5         0-3           0-1         1-1           0-0         0-0           3-7         0-0           0-0         3-7           0-0         0-0           3-7         0-1           1-1         0-0           0-0         3-4           9-23         -24           -24         50.0           12         38.2           3-Ptr         FG-FGA           FG-FGA         1-2	vs Flori m at Ta 3-3 0-0 2-5 0-0 0-0 0-0 0-0 0-0 0-0 0-0 0-0 0-0 0	VA GT Totals F da St. allahas: Off Def 0 55 0 2 0 3 0 2 0 2 1 4 0 0 2 0 1 1 4 0 0 0 1 1 0 1 0 0 2 0 1 1 4 2 1 0 1 0 0 2 0 1 1 4 2 1 0 1 0 0 5 7 1 2 0 2 0 2 1 4 2 0 1 0 1 6 7 7 7 7 7 7 7 7 7 7 7 7 7 7 7 7 7 7	rinal S see, Tot 5 2 3 3 2 2 5 0 0 2 2 5 2 2 1 0 0 0 2 2 5 7 46 3 39 2 5 8 39 2 2 5 8 39 2 2 5 8 39 2 2 5 5 8 39 2 2 5 5 3 3 2 2 5 5 5 5 2 2 5 5 5 5 5 5 5 5 5 5 2 2 5	Paint 22 26 <b>FL</b> PF 3 3 0 1 1 0 0 3 2 0 0 1 1 1 0 0 2 2 15 .8% 1% 3%	T/ 4 1 1 2 2 2 3 3 0 0 0 0 0 12 60 0 12 15	A 0 1 4 3 3 0 0 2 0 0 1 1 4 3 3 3 0 0 2 1 0 1 1 4 3 3 3 0 0 2 1 1 4 3 3 3 0 0 2 1 1 4 3 3 3 0 0 0 0 1 1 1 4 3 3 3 0 0 0 0 1 1 1 4 3 3 3 0 0 0 0 0 1 1 4 3 3 3 0 0 0 0 0 1 1 4 3 3 3 0 0 0 0 0 1 1 4 3 3 3 0 0 0 0 0 0 1 1 4 3 3 3 0 0 0 0 0 0 0 0 0 0 0 0 0 0 0 0	TO 2 Content of the second sec	Blk 0 0 0 1 0 0 0 0 1 0 0 0 0 1 0 0 0 0 0 1 0	stl 1 Stl 1 0 0 0 0 0 0 0 0 0 0 0 0 0	4 4 4 30 31 37 30 32 2 6 6 12 5 1 1 1 37 200 2 eadball ebounds 2,2
Virginia           Georgia Tech           Last FG - VA 2nd-00:49, GT 2nd-1           Largest lead - VA by 8 2nd-03:15           VA led for 13:32, GT led for 23:51           Virginia 60 • 15-4,11-           ## Player           10 Sam Hauser           30 Jay Huff           00 Kihei Clark           01 Jabri Abdur-Rahim           04 Justin McKoy           13 Carson McCorkle           13 Tomas Woldsteinsa           Totals           FG % 1st Half: 10-23 43.5           FG % 1st Half: 0-0           SIG % 1st Half: 10-23 43.5           FG % 1st Half: 0-0           Ol RalQuan Gray           10 RalQuan Gray           10 RalQuan Gray           10 Malik Osborne           10 Wyatt Wilkes	20 26 01:07. (GT by 6 for a fo	37         5           23         4           5         1st-09:16           was tied f         5           Basketball         Vi           /15/21         5           Total         FG-FGA           FG-FGA         5-7           0-4         5-4           0-7         2-6           5-7         0-4           0-1         2-4           1-3         0-0           0-0         0-0           4-5         1-3           0-0         0-0           4-5         1-3           0-7         2-47           1 half:         1-1           1-3         1-7           CC         Total           FG-FGA         6-10           3-8         1-3	7         9           Jor 02:37.         Box Scor           Box Scor         rginia           7:00 p	vs Flori m at Ta 3-3 0-0 2-5 0-0 0-0 0-0 0-0 0-0 0-0 0-0 0-0 0-0 0	VA GT Totals F da St. allahas: Rebour Off Def 0 55 0 2 0 3 0 2 1 4 0 0 2 0 3 0 2 1 4 21 ne: 22-4 ne: 9-25 ne: 7-12 Rebour Off Def 0 5 1 1 0 0 0 1 0 - 5 1 1 0 - 1 0 - 5 1 1 0 - 1 0 - 1 0 - 2 Rebour Off Def 0 - 5 0 2 0 - 2 1 4 - 2 - 2 - 2 - 2 - 2 - 2 - 2 - 2	rinal S See, Tot 5 2 3 3 2 5 0 2 2 5 0 0 2 2 5 0 0 2 2 5 0 0 1 2 2 5 8 39 2 2 5 8 39 2 2 5 8 39 2 2 5 5 0 0 1 1 0 1 5 2 2 2 1 1 0 1 5 5 1 0 1 1 0 1 1 0 1 1 0 1 1 0 1 1 1 1	Paint 22 26 Side tatistic FL PF 3 3 0 1 1 5 8 0 0 0 2 2 0 0 0 2 1 5 8% 1% 3% 9 PF 2 1 0	T/ 4 1 2000 F 2000 F 20	A 0 C 7 r r A 0 1 4 3 0 0 0 0 1 1 4 3 0 0 0 1 1 4 3 0 0 0 0 0 0 0 0 0 0 0 0 0	TO         2           1         0           0         1           0         0           13         10           10         0           0         0           0         0           0         0           0         0           0         0           0         0           0         0           0         0	Blk Blk 0 0 0 0 0 0 0 0 0 0 0 0 0 0 0 0 0 0 0	Eak 2 4 4 5 1 1 0 0 0 0 0 0 0 0 0 0 0 0 0 0 0 0 0	4 4 4 4 30 31 37 30 32 2 6 6 12 5 1 1 13 200 Deadball ebounds 2,2 Min 28 24 13
Virginia           Georgia Tech           Last FG - VA 2nd-00:49, GT 2nd-1           Largest lead - VA by 8 2nd-03:15           VA led for 13:32. GT led for 23:51           Virginia 60 • 15-4,11-           ## Player           10 Sam Hauser           30 Jay Huff           00 Kihei Clark           02 Reece Beekman           25 Trey Murphy III           01 Jabri Abdur-Rahim           04 Justin McKoy           13 Carson McCorkle           33 Carson McCorkle           35 FF % 1st Half: 10-23 43.5           FF % 1st Half: 10-0           0.0           FI % 1st Half: 10-23 43.5           FF % 1st Half: 10-0           0.3 Carson McCorkle           36 FF % 1st Half: 10-23 43.5           FF % 1st Half: 10-23 43.5           FF % 1st Half: 10-23 43.5           FF % 1st Half: 10-20 0.0           FI % 1st Half: 10-23 43.5           ## Player           01 RalQuan Gray           00 Malk Osborne           31 Wyatt Wilkes           00 RayQuan Evans	20 26 01:07. , GT by 6 for 1. Game Official I 02, 2 ACCC f f f g g g g g g g g g g g g g g g	37         5           23         4           5         1st-09:16           was tied fi         1           Basketball         Vi           /15/21         -           Basketball         Vi           /15/21         -           Total         FG-FGA           3-7         2-6           5-7         0-4           0-1         2-4           1-3         0-0           0-0         4-5           2-4         1-3           1-3         0-0           0-0         4-5           2-4         1-3           1-3         0-0           0-0         -0           4-5         2-4           1-3         0-0           0-1         half: 12           1-aif: 7         C           Total         FG-FGA           6-10         3-8           1-3         0-4	7         9           jo         or 02:37.           Box Scor         rginia v           rginia v         7:00 p           3-Ptr         FG-FGA           2-5         0-3           0-1         -37           0-1         1-1           0-0         0-0           3-7         0-1           0-1         1-1           0-0         0-0           3-4         9-23           -24         50.21           33.2         12           3-Ptr         FG-FGA           1-2         1-4           1-3         0-2	rs Flori m at Ta 3-3 0-0 2-5 0-0 0-0 0-0 1-2 7-12 7-12 7-12 7-12 7-12 7-12 7-12	VA GT Totals F da St. allahas: Off Def 0 5 0 2 0 3 0 2 1 4 2 0 0 1 1 1 0 0 0 0 1 1 0 2 0 3 1 4 22-4 ne: 9-23 ne: 7-12 Rebour Off Def 0 5 1 1 0 5 0 2 0 3 0 2 1 4 2 1 0 1 1 1 0 5 0 2 0 3 0 2 1 4 2 1 0 1 1 1 0 5 0 2 0 3 0 2 1 4 4 0 0 5 1 4 1 1 0 5 0 2 0 3 0 2 1 4 4 0 0 2 0 3 1 4 4 0 0 2 0 3 1 4 4 0 0 2 0 3 1 4 4 0 0 2 1 4 4 0 0 2 0 3 1 4 4 0 0 2 0 3 1 4 4 0 0 2 0 3 1 4 4 0 0 2 0 3 1 4 1 1 0 0 0 0 0 1 0 - 1 0 - 2 1 6 1 1 0 0 0 0 0 1 0 - 2 1 6 1 1 0 0 0 0 0 1 0 - 1 0 - 2 0 3 0 1 0 - 1 0 - 2 0 3 0 1 0 - 1 0 0 0 0 0 0 0 0 0 0 0 0 0 0 0	rinal S see, Tot 5 2 2 3 2 2 2 2 2 1 0 0 0 1 2 2 5 5 0 0 0 1 2 2 5 5 2 2 3 2 2 2 5 5 0 0 0 0 1 2 2 5 5 2 2 2 5 5 2 2 5 5 2 2 5 5 0 0 0 0 0 1 2 5 5 2 2 2 2 5 5 0 0 0 0 1 2 2 5 5 0 0 0 0 1 2 2 5 5 5 5 5 5 5 5 5 5 5 5 5	Paint 22 26 <b>FL</b> <b>FL</b> 7 3 3 0 1 1 0 0 0 2 2 0 0 0 2 2 15 8% 0 0 2 2 15 8% 8% 0 0 2 2 0 0 0 2 2 0 0 0 0 2 0 0 0 0 2 0	T/ 4 1 2007 ti 2007 ti	A 0 C 7 7 7 7 7 7 7 7 7 7 7 7 7	TO         2           3         2           0         1           0         1           0         1           0         1           0         1           1         0           1         0           1         0           1         0           1         0           1         0           1         0           1         0           1         0           1         0           1         0           1         0	Blk 0 0 0 1 1 0 0 0 0 1 1 0 0 0 0 0 1 1 0	Eak 2 4 4 5 1 1 0 1 1 0 0 0 0 0 0 0 0 0 0 0 0 0 0	4 4 4 4 30 30 31 37 30 32 2 6 6 12 5 1 1 13 200 Deadball 2,2 Min 28 2,2 4 13 20
Virginia           Georgia Tech           Last FG - VA 2nd-00:49, GT 2nd-1           Largest lead - VA by 8 2nd-03:15           VA led for 13:32. GT led for 23:51           Virginia 60 • 15-4,11-           ## Player           10 Sam Hauser           30 Jay Huff           00 Kihei Clark           02 Reece Beekman           25 Trey Murphy III           13 Casey Morsell           14 Sdur Shedrick           23 Gay Huff           04 Justin McKoy           13 Casey Morsell           26 G% 1st Half: 10-23 43.5           FG % 1st Half: 10-23 43.5           FG % 1st Half: 10-23 43.5           FF % 1st Half: 10-0           0.0           FIorida St. 81 • 12-3, 8           ## Player           01 RaiQuan Gray           01 RaiQuan Evans           23 MJW Wilkes           03 RayQuan Evans           23 MJW Wilkes	20 26 01:07. (GT by 6 for a fo	37         5           23         4           5         1st-09:16           was tied fi         5           Basketball         Vi           /15/21         5           Basketball         Vi           /15/21         5           Total         FG-FGA           3-7         2-6           5-7         0-4           0-1         2-4           1-3         0-0           0-0         0-0           4-5         1-3           1-3         6-10           FG-FGA         6-10           6-10         3-8           1-3         0-4           6-12         3-5	7         9           jo         or 02:37.           Box Scor         rginia v           rginia v         r           7:00 p         p           3-Ptr         FG-FGA           2-5         0-3           0-1         -1           1-1         0-0           0-0         0-1           1-1         0-0           0-0         0-3-4           9-24         50.0           1-2         58.3           3-Ptr         FG-FGA           1-2         1-4           1-3         0-2	FIori           3-3           0-0           2-5           0-0           2-5           0-0           1-2           7-12           1%           Gar           1%           Gar           2-5           0-0           1-2           7-12           1%           Gar           1%           Gar           2-20           2-3           0-0           1-1	VA GT Totals F da St. allahas: Off Def 0 5 0 2 0 3 0 2 1 4 4 0 0 0 2 1 1 4 0 0 0 2 1 1 1 0 0 0 0 1 1 1 0 0 0 0 0 1 1 0 2 0 1 1 1 0 0 0 0 1 1 0 2 0 0 3 1 1 1 0 0 0 0 1 0 1 0 1 0 0 0 0 0 1 0 1	rinal S see, Tot 5 2 2 3 2 2 5 0 0 1 2 2 5 3 3 2 2 5 0 0 1 2 2 5 5 2 2 5 5 2 2 5 5 2 2 5 5 2 2 5 5 2 2 5 5 2 2 5 5 2 2 5 5 5 2 2 5 5 5 5 2 5 5 5 5 5 5 5 5 5 5 5 5 5	Paint 22 26 S. La FL PF 3 3 0 1 1 1 0 0 3 2 0 0 1 1 1 0 0 2 1 5 8% 3 3 % PF 2 1 0 0 2 1 1 0 0 2 1 1 0 0 2 1 1 0 0 1 0 1	T/ 4 1 2000 tr ti 2000 tr ti 2000 tr 2000 tr 2	A 0 0 0 0 0 0 0 0 0 0 0 0 0	TO 2 time d - 4 TO 2 a 3 a 0 1 1 a 0 0 0 2 13 TO 1 0 0 1 1 0 0 1 1 0 0 1 1 0 0 1 1 0 0 1 1 0 0 1 0 1	Blk 0 0 0 1 0 0 0 0 0 0 0 0 0 0 0 0 0 0 0	Eak 2 4 4 5. 5 1 1 0 0 1 1 0 0 0 0 0 0 0 0 0 0 0 0 0	4 4 4 4 30 30 31 37 30 32 2 6 6 12 5 1 1 1 37 30 32 2 6 6 12 5 1 1 1 37 30 32 2 6 6 12 5 1 1 1 37 30 32 2 6 6 12 5 1 1 1 37 30 32 2 6 6 12 5 11 1 37 30 32 2 2 6 6 12 5 11 1 37 30 32 2 5 11 1 37 30 30 32 2 5 11 1 37 30 32 2 2 6 6 11 1 37 30 32 2 2 6 6 11 1 37 30 32 2 2 6 6 11 1 37 30 30 32 2 2 6 6 11 1 37 30 32 2 2 6 6 11 1 37 30 32 2 2 6 6 11 1 37 30 32 2 2 6 6 11 1 37 30 32 2 2 6 6 11 1 37 30 30 32 2 2 6 6 11 37 30 32 2 2 6 6 11 37 30 32 2 2 5 11 1 37 30 32 2 2 5 11 1 37 30 32 2 2 6 6 11 1 37 30 32 2 2 5 11 1 37 30 32 2 2 6 6 11 1 37 30 32 2 2 6 6 11 1 37 3 2 2 2 6 5 11 1 1 3 2 2 2 5 11 1 1 3 2 2 2 5 11 1 1 3 2 2 2 5 11 1 1 3 2 2 2 5 1 1 1 1 3 2 2 2 5 1 5 1 1 1 1 3 2 2 2 5 1 1 1 1 3 2 2 2 5 1 1 1 1 1 3 2 2 2 5 1 1 1 1 1 1 1 1 1 1 1 1 1 1 1 1
Virginia           Georgia Tech           Last FG - VA 2nd-00:49, GT 2nd-1           Largest lead - VA by 8 2nd-03:15, VA led for 13:32, GT led for 23:51           Virginia 60 • 15-4,11-           ## Player           10 Sam Hauser           30 Jay Huff           00 Kihel Clark           01 Jabri Abdur-Rahim           04 Justin McKoy           13 Casey Morsell           21 Kody Stattmann           32 Carson McCorkle           35 Tomas Woldsteinsa           Team           Totals           FG % 1st Half: 10-23 43.5           FG % 1st Half: 10-23 43.5           3FG % 1st Half: 0-0 0.5           FF % 1st Half: 0-0 1.5           FG % 1st Half: 0-10 3.5           FG % 1st Half: 0-10 3.5           FG % 1st Half: 0-23 43.5           3FG % 1st Half: 0-10 3.5           FG % 1st Half: 0-10 3.5           FG % 1st Half: 0-23 43.5	20 26 01:07. , GT by 6 for 1. Game Official I 02, 2 ACCC f f f g g g g g g g g g g g g g g g	37         5           23         4           5         1st-09:16           was tied f         5           Basketball         Vi           /15/21         5           Total         FG-FGA           FG-FGA         5-7           0-4         5-10           0-7         2-6           5-70         0-4           1-3         0-0           0-0         0-0           4-5         12           half:         12           half:         12           FG-FGA         6-10           3-8         0-4	7         9           Jor 02:37.         Box Scor           Box Scor         rginia           7:00 p	VS Flori m at Ta 3-3 0-0 2-0 0-0 0-0 0-0 0-0 0-0 0-0 0-0 0-0	VA GT Totals F da St. allahas: Rebour Off Def 0 5 0 2 0 3 0 2 1 4 0 0 2 0 1 1 0 0 0 1 0 1 0 2 0 3 1 0 2 0 3 0 2 1 4 2 1 0 0 1 0 2 0 3 1 1 0 0 2 0 3 2 1 4 2 1 1 1 1 0 0 0 5 1 1 1 1 0 0 5 0 2 0 3 2 1 4 2 0 3 1 1 1 1 0 0 0 1 0 5 1 1 1 1 0 0 0 1 0 5 1 1 1 1 0 0 0 1 0 5 1 1 1 1 0 0 0 1 0 0 1 1 0 0 0 1 0 0 1 1 0 0 0 0	rinal S see, 1 5 2 3 3 2 2 5 5 0 2 2 2 5 0 0 2 2 2 5 0 0 2 2 5 5 5 2 2 5 5 0 0 1 2 2 5 5 5 0 0 2 2 5 5 5 10 0 10 0	Paint 22 26 katistic FL PF 3 3 0 1 1 5 3 0 0 1 1 0 0 0 2 1 5 1 5 8% (1%) 3% 1 9 0 0 2 1 1 5 1 5 8% 1 9 1 9 1 9 1 9 1 9 1 9 1 9 1 9 1 9 1	T/ 4 1 core ti haad ch is s s TP 11 4 12 0 5 3 0 0 0 5 5 3 0 0 0 5 5 3 0 0 0 0 12 15 7 7 7 5 0 0 0 0 12 17 17 17 10 12 10 10 10 10 10 10 10 10 10 10 10 10 10	A A 0 1 4 3 3 0 0 0 1 14 A 3 0 0 0 0 1 14 A 3 0 0 0 0 0 0 0 0 0 0 0 0 0	TO           2 time           d - 4           7           2 time           1 - 4           7           2 1 - 4           1 - 4	Blk 0 0 0 1 0 0 0 0 0 0 1 0 0 0 0 0 0 0 0	Eak 2 4 4 5 1 1 0 0 0 0 0 0 0 0 0 0 0 0 0 0 0 0 0	4 4 4 4 30 31 31 37 30 32 2 6 12 5 1 1 1 37 30 32 2 2 6 12 5 1 1 1 37 30 32 2 2 6 12 5 5 1 1 1 30 32 2 2 6 12 5 5 1 1 1 30 37 37 30 32 2 2 6 12 1 1 2 9 2 2 9
Virginia Georgia Tech Last FG - VA 2nd-00:49, GT 2nd-1 Largest lead - VA by 8 2nd-03:15 VA led for 13:32. GT led for 23:51 Virginia 60 • 15-4,11- ** Player 10 Sam Hauser 30 Jay Huff 10 Sam Hauser 30 Jay Huff 30 Jay Huff 30 Jay Huff 30 Jay Huff 30 Jay Huff 30 Jay Huff 31 Casey Morsell 21 Kadin Shedrick 23 Kody Stattmann 33 Carson McCorkle 53 Tomas Woldetensae Team Totals FG % 1st Half: 10-23 43.5 3FG % 1st Half: 0-0 0.5 Florida St. 81 • 12-3,82 ## Player 01 RaiQuan Gray 10 Malik Osborre 3 M.J. Walker 20 A.J. Walker 20 A.J. Walker 20 A.J. Walker 21 M.J. Malker 23 M.J. Walker 24 A.J. Walker 25 Balsa Koprivica 25 Nathanael Jack	20 26 01:07. , GT by 6 for 1. Game Official I 02, 2 ACCC f f f g g g g g g g g g g g g g g g	37         5           23         4           5         1st-09:16           was tied f         1           Basketball         Vi           /15/21         1           Total         FG-FGA           FG-FGA         5-7           0-4         5-7           0-1         2-4           1-3         0-0           0-0         0-1           2-4         half: 12           half: 12         half: 4           half: 1-1         half: 4           half: 3-6         3-8           1-3         0-4           3-5         3-6           3-5         3-6           3-5         3-6           3-1         1-1	7         9           3-Ptr         FG-FGA           7:00 p         7:00 p           3-Ptr         FG-FGA           0:0         0:1           1:1         0:0           0:11         1:1           0:00         3:4           9-23         3:4           9-23         3:4           1:2         33:3           1:2         5:5           1:2         5:5           1:2         5:6           1:2         5:6           1:2         5:6           1:2         5:6           1:2         5:6           1:2         5:6           1:2         5:6           1:2         5:6           1:2         5:6           1:1         1:1	VS Flori mat Ta 3-3 0-0 2-5 0-0 0-0 1-2 7-12 7-12 7-12 7-12 7-12 7-12 7-12	VA GT Totals F da St. allahas: Rebour Off Def 0 55 0 2 0 3 0 2 1 4 0 0 2 0 1 1 1 0 0 0 0 1 1 1 0 2 0 0 2 1 4 0 0 0 2 0 1 1 1 0 0 0 2 0 1 1 1 0 0 0 2 0 0 2 0 3 0 2 1 4 4 0 0 0 2 0 0 1 1 1 0 0 0 0 1 1 1 0 0 0 0	inal S see, Tot 5 2 2 3 2 2 5 0 0 2 2 2 2 1 0 0 0 1 2 2 5 8 39 2 5 8 39 2 5 8 39 2 5 8 39 2 5 8 39 2 5 8 39 2 5 5 0 2 2 1 0 0 1 1 0 1 0 1 0 1 0 1 0 1 0 1	Painti 22 26 SL 4 8 8 10 0 1 1 0 0 3 3 0 1 1 0 0 3 2 0 0 2 1 5 8 % 8 % 1 1 0 0 2 1 1 0 0 2 1 1 0 0 2 1 1 1 0 0 0 2 1 1 1 1	T/ 4 11 core ti baad ch 25 11 4 12 0 13 0 0 0 0 12 60 60 12 60 7 7 5 0 0 17 7 5 0 17 7 7 5 0 17 7 7 5 0 3 3	A ed - 2 anged A 0 1 4 3 3 0 0 0 1 1 4 3 3 0 0 0 1 1 4 3 3 0 0 0 1 1 4 3 3 0 0 0 0 0 0 0 0 0 0 0 0 0	TO         2           2         time           d         -4           J         - <td>Blk 0 0 0 1 0 0 0 1 0 0 0 0 1 0 0 0 0 0 1 0</td> <td>eak 2 4 4 5 5 1 1 0 0 0 0 0 0 0 0 0 0 0 0 0 0 0 0</td> <td>4 4 4 4 30 31 37 30 32 2 6 12 5 1 1 13 200 Deadball ebounds 2,2 Min 28 24 13 200 Deadball 29 15 23 14 2</td>	Blk 0 0 0 1 0 0 0 1 0 0 0 0 1 0 0 0 0 0 1 0	eak 2 4 4 5 5 1 1 0 0 0 0 0 0 0 0 0 0 0 0 0 0 0 0	4 4 4 4 30 31 37 30 32 2 6 12 5 1 1 13 200 Deadball ebounds 2,2 Min 28 24 13 200 Deadball 29 15 23 14 2
Virginia Georgia Tech Last FG - VA 2nd-00:49, GT 2nd-1 Largest lead - VA by 8 2nd-03:15 VA led for 13:32. GT led for 23:51 Virginia 60 • 15-4,11- ** Player 10 Sam Hauser 30 Jay Huff 10 Sam Hauser 30 Jay Huff 10 Sam Hauser 30 Jay Huff 10 Kihei Clark 10 Jabri Abdur-Rahim 10 Jabri Abdur-Rahim 11 Jabri Abdur-Rahim 13 Casey Morsell 13 Casey Morsell 13 Casey Morsell 14 Kadin Shedrick 23 Kody Stattmann 13 Casey Morsell 21 Kadin Shedrick 23 Kody Stattmann 23 Go's Ist Half: 10-23 43.5 37G % Ist Half: 0-0 10.5 37G % Ist Half: 0-0 10.5 37G % Ist Half: 0-23 43.5 37G % Ist Half: 0-	20 26 01:07. , GT by 6 for 1. Game Official I 02, 2 ACCC f f f g g g g g g g g g g g g g g g	37         5           23         4           5         1st-09:16           was tied f         1           Basketball         Vi           /15/21         Total           FG-FGA         3-7           0-4         5-7           0-4         5-7           0-1         2-4           1-3         0-0           0-0         0-1           2-47         half: 12           half: 12         half: 4           half: 1         1-1           half: 3-6         3-8           1-3         0-1           3-6         3-6           3-7         1-1           0-1         0-1	7         9           3-Ptr         FG-FGA           7:00 p         7:00 p           3-Ptr         FG-FGA           2-5         0-3           0-0         0-1           1-1         0-0           0-1         1-1           0-0         3-4           9-23         -24           50.6         1-2           12         58.2           1-2         1-3           0-2         1-4           1-3         0-2           1-2         1-3           0-6         1-2           1-1         0-0           0-0         0-0	VS Flori m at Ta 3-3 0-0 2-5 0-0 0-0 1-2 7-12 7-12 7-12 7-12 7-12 7-12 7-12	VA GT Totals F da St. allahas: Off Def 0 5 0 2 0 3 0 2 1 4 4 0 0 2 0 0 1 1 1 0 0 0 0 0 1 0 1 1 0 0 0 0 0 1 1 1 0 0 5 1 1 1 1 0 5 1 1 1 0 0 5 1 1 1 0 0 5 1 1 1 0 0 5 0 2 0 3 1 4 2 0 0 3 1 4 4 0 0 5 1 1 1 0 0 0 0 1 0 1 0 1 0 1 0 1 0 1 0 1	inal S see, Tot 5 2 2 3 2 2 5 0 0 2 2 2 2 1 0 0 0 1 2 2 5 8 39 2 5 8 39 2 5 8 39 2 5 8 39 2 5 8 39 2 5 8 39 2 5 5 0 2 2 1 0 0 1 1 0 1 0 1 0 1 0 1 0 1 0 1	Painti 22 26 S. La <b>Etatistic</b> <b>FL</b> PF 3 3 0 1 1 1 0 0 3 2 0 0 1 1 1 0 0 2 2 1 5 8% 0 7 2 1 1 0 0 0 2 1 1 2 0 0 2 1 1 2 0 0 2 1 1 5 1 6 1 8 1 6 1 8 1 8 1 8 1 8 1 8 1 8 1 8	T/ 4 11 core ti baad ch 11 12 12 0 12 12 60 0 12 60 17 15 7 7 5 0 0 7 7 8 7 9	A ed - 2 aanged A 0 1 1 4 3 3 0 0 0 0 1 1 4 3 3 0 0 0 0 1 1 4 3 3 0 0 0 0 1 1 4 3 3 0 0 0 0 1 1 4 3 3 0 0 0 0 1 1 4 0 0 0 0 0 0 0 0 0 0 0 0 0	TO 2 time d - 4 TO 2 3 3 3 0 1 1 1 0 0 0 2 13 TO 1 0 0 0 1 1 0 0 0 1 0 0 0 1 0 0 0 1 0 0 0 0	Blk 0 0 0 1 0 0 0 0 0 0 0 0 0 0 0 0 0 0 0 0	Eak 2 4 4 5 5 1 1 0 0 0 0 0 0 0 0 0 0 0 0 0 0 0 0	4 4 4 4 30 30 31 37 30 32 2 6 6 12 5 1 1 1 3 200 Deadball 2,2 Min 13 200 29 24 4 13 20 29 15 23 14
Virginia           Georgia Tech           Last FG - VA 2nd-00:49, GT 2nd-Largest lead - VA by 8 2nd-03:15, VA led for 13:32. GT led for 23:51           Virginia 60 • 15-4,11-           **           Player           10           20           20           21           23           24           25           26           27           28           29           29           20           20           20           20           20           20           20           20           20           20           20           20           20           20           21           21           22           23           20           21           23           24           25           26           27           28           28           29           20           20           21 </td <td>20 26 01:07. , GT by 6 for 1. Game Official I 02, 2 ACCC f f f g g g g g g g g g g g g g g g</td> <td>37         5           23         4           a         b           b         1st-09:16           was tied f         -           Basketball         Vi           /15/21         -           Basketball         Vi           /15/21         -           FG-FGA         -           3-7         2-6           5-7         0-4           0-1         2-4           0-1         2-4           1-3         0-0           0-0         0-0           4-5         -           1 half:         4           1 half:         4           1 half:         4           1 half:         4           6-10         3-8           0-3         3-3           1-1         0-0           0-1         0-0</td> <td>7         9           Jor 02:37.         Box Scorriginia view           Box Scorriginia view         Trom of the second view           3-Ptr         FG-FGA           PG-FGA         2-5           0-0         0-1           1-1         0-0           0-0         3-4           9-23         9-23           9-24         50.0           12         33.3           12         58.3           3-Ptr         FG-FGA           1-2         5-6           1-2         0-0           0-1         1-1           0-2         5-6           1-2         0-2           0-1         1-1           0-0         0-0</td> <td>FT-FTA           3-3           0-0           2-5           0-0           0-0           1-2           7-12           7-72           7-12           7-3%           Gar           FT-FTA           2-5           0-0           1-2           7-12           7-12           7-16           Gar           FT-FTA           0-0           1-3           2-2           0-0           0-0           0-1           1-3           2-2           0-0           0-0           0-0           0-0           0-0           0-0           0-0           0-0           0-0           0-0           0-0           0-0</td> <td>VA GT Totals F da St. allahas: Rebour Off Def 0 5 0 2 0 3 0 2 1 4 4 0 0 0 2 0 1 1 1 0 0 0 0 0 1 1 0 2 0 0 1 1 1 0 0 0 0 0 1 1 0 2 0 0 1 1 4 21 0 0 0 0 1 1 0 2 0 0 1 1 1 0 0 0 0 1 0 1 0 0 0 0 1 0 1 0</td> <td>rinal S see, Tot 5 2 2 3 3 2 2 5 0 0 0 1 2 2 5 3 3 2 2 5 0 2 2 2 3 3 2 2 5 0 0 0 0 1 0 0 0 1 0 1 0 0 0 1 0 0 0 1 0 0 0 1 0 0 0 0 1 0 0 0 0 1 0 0 0 0 0 0 0 0 0 0 0 0 0</td> <td>Paint 22 26 Statistic FL PF 3 3 0 0 1 1 1 0 0 0 2 1 5 .8% 1 1 0 0 0 2 2 1 5 .8% 1 3 3 0 0 0 2 2 1 5 .8% 0 0 0 0 2 2 1 5 .20 .20 .20 .20 .20 .20 .20 .20 .20 .20</td> <td>T/ 4 11 core ti ti ad ch 12 11 14 12 0 5 5 3 3 0 0 0 5 5 7 7 5 0 0 0 0 12 60 17 17 8 7 9 3 3 0 0 0 0 0 0 0 0 0 0 0 0 0 0 0 0 0</td> <td>A 0 0 7 ed - 2 2 anged 4 3 3 0 0 0 1 1 4 3 3 0 0 0 1 1 4 3 0 0 0 0 1 1 4 3 0 0 0 0 1 1 4 3 0 0 0 0 0 0 0 0 0 0 0 0 0</td> <td>TO           2           d</td> <td>Blk 0 0 0 0 0 0 0 0 0 0 0 0 0 0 0 0 0 0 0</td> <td>eak 2 4 4 5 1 1 0 1 0 0 0 0 0 0 0 0 0 0 0 0 0 0 0</td> <td>4 4 4 4</td>	20 26 01:07. , GT by 6 for 1. Game Official I 02, 2 ACCC f f f g g g g g g g g g g g g g g g	37         5           23         4           a         b           b         1st-09:16           was tied f         -           Basketball         Vi           /15/21         -           Basketball         Vi           /15/21         -           FG-FGA         -           3-7         2-6           5-7         0-4           0-1         2-4           0-1         2-4           1-3         0-0           0-0         0-0           4-5         -           1 half:         4           1 half:         4           1 half:         4           1 half:         4           6-10         3-8           0-3         3-3           1-1         0-0           0-1         0-0	7         9           Jor 02:37.         Box Scorriginia view           Box Scorriginia view         Trom of the second view           3-Ptr         FG-FGA           PG-FGA         2-5           0-0         0-1           1-1         0-0           0-0         3-4           9-23         9-23           9-24         50.0           12         33.3           12         58.3           3-Ptr         FG-FGA           1-2         5-6           1-2         0-0           0-1         1-1           0-2         5-6           1-2         0-2           0-1         1-1           0-0         0-0	FT-FTA           3-3           0-0           2-5           0-0           0-0           1-2           7-12           7-72           7-12           7-3%           Gar           FT-FTA           2-5           0-0           1-2           7-12           7-12           7-16           Gar           FT-FTA           0-0           1-3           2-2           0-0           0-0           0-1           1-3           2-2           0-0           0-0           0-0           0-0           0-0           0-0           0-0           0-0           0-0           0-0           0-0           0-0	VA GT Totals F da St. allahas: Rebour Off Def 0 5 0 2 0 3 0 2 1 4 4 0 0 0 2 0 1 1 1 0 0 0 0 0 1 1 0 2 0 0 1 1 1 0 0 0 0 0 1 1 0 2 0 0 1 1 4 21 0 0 0 0 1 1 0 2 0 0 1 1 1 0 0 0 0 1 0 1 0 0 0 0 1 0 1 0	rinal S see, Tot 5 2 2 3 3 2 2 5 0 0 0 1 2 2 5 3 3 2 2 5 0 2 2 2 3 3 2 2 5 0 0 0 0 1 0 0 0 1 0 1 0 0 0 1 0 0 0 1 0 0 0 1 0 0 0 0 1 0 0 0 0 1 0 0 0 0 0 0 0 0 0 0 0 0 0	Paint 22 26 Statistic FL PF 3 3 0 0 1 1 1 0 0 0 2 1 5 .8% 1 1 0 0 0 2 2 1 5 .8% 1 3 3 0 0 0 2 2 1 5 .8% 0 0 0 0 2 2 1 5 .20 .20 .20 .20 .20 .20 .20 .20 .20 .20	T/ 4 11 core ti ti ad ch 12 11 14 12 0 5 5 3 3 0 0 0 5 5 7 7 5 0 0 0 0 12 60 17 17 8 7 9 3 3 0 0 0 0 0 0 0 0 0 0 0 0 0 0 0 0 0	A 0 0 7 ed - 2 2 anged 4 3 3 0 0 0 1 1 4 3 3 0 0 0 1 1 4 3 0 0 0 0 1 1 4 3 0 0 0 0 1 1 4 3 0 0 0 0 0 0 0 0 0 0 0 0 0	TO           2           d	Blk 0 0 0 0 0 0 0 0 0 0 0 0 0 0 0 0 0 0 0	eak 2 4 4 5 1 1 0 1 0 0 0 0 0 0 0 0 0 0 0 0 0 0 0	4 4 4 4
Virginia           Georgia Tech           Last FG - VA 2nd-00:49, GT 2nd-Largest lead - VA by 8 2nd-03:15; VA led for 13:32. GT led for 23:51           Virginia 60 • 15-4,11-           ## Player           10 Sam Hauser           30 Jay Huff           00 Kihei Clark           02 Rece Beekman           25 Trey Murphy III           01 Jabri Abdur-Rahim           04 Justin McKoy           13 Carson McCorkle           13 Tomas Woldetensae           Team           Totals           FG % 1st Half: 10-23 43.5           76 % 1st Half: 10-23 43.5           76 % 1st Half: 0-0           01 RaiQuan Gray           10 RaiQuan Gray           10 Maik Osborne           11 Watt Wilkes           02 M.J. Walker           03 Lay Landrad           12 Justin Lindner           13 Dynaker           11 Nathanael Jack           12 Justin Lindner           13 Zarda Calhoun           33 Grada Calhoun           34 Tordas Vilght	20 26 01:07. , GT by 6 for 1. Game Official I 02, 2 ACCC f f f g g g g g g g g g g g g g g g	37         5           23         4           a         b           b         1st-09:16           was tied f         -           Basketball         Vi           //15/21         -           Sasketball         Vi           //15/21         -           Sasketball         Vi           //15/21         -	7         9           Jor 02:37.         Box Scorriginia view           Box Scorriginia view         Trom prima view           3-Ptr         FG-FGA           2-5         0-0           0-1         3-7           0-0         0-1           3-7         0-0           0-0         0-0           3-7         0-0           0-0         0-0           3-24         50.0           12         33.3           12         58.3           3-Ptr         FG-FGA           FG-FGA         1-2           1-4         1-2           1-5         1-2           1-4         1-2           1-5         1-2           1-6         1-2           0-7         0-0           0-8         1-1           0-9         0-0           0-1         1-1           0-2         0-0           0-0         0-0	FI-FTA           3-3           0-0           2-5           0-0           0-0           0-0           0-0           1-2           7-12           7-16           9%           6ar           9%           6ar           9%           6ar           9%           6ar           9%           6ar           1-2           0-0           1-3           2-2           0-0           1-3           2-2           0-0           0-1           1-3           2-2           0-0           0-0           0-0           0-0           0-0           0-0           0-0	VA GT Totals F da St. allahas: Rebour Off Def 0 5 0 2 0 3 0 2 1 4 0 0 0 2 1 1 0 0 0 0 1 1 0 0 0 0 1 1 0 0 0 0	Tot           5           2           3           2           3           2           3           2           3           2           1           2           5           5           6           0           2           3           3           3           3           5           2           1           3           6           0           2           3           6           0           1           3           6           0           1           2           3           0           1           2           0	Paint 22 26 Statistic FL PF 3 3 0 0 1 1 1 1 0 0 0 2 1 15 8% 0 0 0 2 1 15 8% 13% 0 0 0 2 1 1 1 0 0 0 0 2 1 1 2 0 0 0 0 0	T/ 4 11 core ti ti ad ch 12 13 0 0 0 0 12 60 12 60 17 7 7 5 0 0 0 0 0 0 0 0 0 0 0 0 0 0 0 0	A 0 7 ed - 2 anged A 0 1 4 3 3 0 0 0 1 1 4 3 3 0 0 0 0 1 1 4 3 3 0 0 0 0 0 1 1 4 3 3 0 0 0 0 0 1 1 4 4 3 0 0 0 0 0 0 0 0 0 0 0 0 0	TO           2           d           d           d           d           d           d           1           0           11           0           13           TO           10           0           11           0           0           13	Blk 0 0 0 0 0 0 0 0 0 0 0 0 0 0 0 0 0 0 0	eak 2 4 4 5 1 1 0 1 1 0 0 0 0 0 0 0 0 0 0 0 0 0 0	4 4 4 4
Virginia           Georgia Tech           Last FG - VA 2nd-00:49, GT 2nd-Largest lead - VA by 8 2nd-03:15; VA led for 13:32. GT led for 23:51           Virginia 60 • 15-4,11-           ## Player           10 Sam Hauser           30 Jay Huff           00 Kihei Clark           01 Zay Huff           02 Recce Beekman           25 Trey Murphy III           01 Jabri Abdur-Rahim           04 Justin McKoy           13 Casey Morsell           21 Kadin Shedrick           23 Kody Stattmann           23 Cory Morsell           24 Kody Stattmann           25 Tormas Woldetensae           Totals           FG % 1st Half: 10-23 43.5           76 % 1st Half: 10-23 43.5           76 % 1st Half: 10-23 43.5           77 Mas Woldetensae           Totals           FG % 1st Half: 10-23 43.5           78 M Mulk Osborne           10 Malik Osborne           11 Nathanael Jack           12 Justin Lindmer           13 Wilt Miles           14 Raquan Calhoun           25 Tavis Light           24 Taraor Ngom           24 Taron Ngom           Team	20 26 01:07. , GT by 6 for 1. Game Official I 02, 2 ACCC f f f g g g g g g g g g g g g g g g	37         5           23         4           a         b           b         1st-09:16           was tied f         -           Basketball         Vi           //15/21         -           Sasketball         Vi           //15/21         -	7         9           Jor 02:37.         Box Scorr rginia v           Box Scorr rginia v         7:00 p           Jor 02:37.         Box Scorr rginia v           Jor 02:37.         Jor 02:37.           Box Scorr rginia v         Jor 02:37.           Jor 02:37.         Jor 02:37.	FIorimat           3-3           0-0           2-5           0-0           0-0           0-0           0-0           1-2           7-12           7-16           9%           Gar           9%           Gar           1-2           7-12           9%           Gar           1-2           0-0           1-3           2-2           0-0           0-13           2-2           0-0           0-0           0-0           0-13           2-2           0-0           0-0           0-0           0-0           0-0           0-0           0-0	VA GT Totals F da St. allahas: Rebour Off Def 0 5 0 2 0 3 0 2 1 4 0 0 0 2 1 1 0 0 0 1 0 2 0 3 0 2 1 4 0 0 0 1 0 1 0 0 0 1 0 2 0 0 1 1 0 0 0 0 0 1 0 2 0 1 1 1 0 0 0 0 0 1 0 2 0 1 0 1 0 2 0 0 0 1 0 2 0 1 0 1 0 2 0 0 0 1 0 2 0 1 0 1 0 0 0 0 0 0 0 1 0 0 0 0	rinal S see, Tot 5 2 3 3 2 5 0 0 2 2 5 0 0 0 1 2 2 5 3 3 2 2 2 3 3 9 2 5 5 0 2 2 2 1 1 0 0 0 1 2 2 5 5 0 2 2 2 5 5 0 2 2 2 5 5 0 0 0 0 1 2 2 5 5 0 0 0 0 0 0 0 0 0 0 0 0 0	Paint 22 26 Since 12 Eatistic 12 FL PF 3 3 0 1 1 5 3 0 0 1 1 1 0 0 0 2 1 5 1 5 8 % 1 1 0 0 2 1 1 5 8 % 1 1 0 0 2 1 5 8 % 1 9 % 1 8 % 1 8 % 1 8 % 1 8 % 1 8 % 1 8 % 1 8 % 1 8 % 1 8 % 1 8 % 1 8 % 1 8 % 1 8 % 1 8 % 1 8 % 1 8 % 1 8 % 1 1 9 % 1 8 % 1 8 % 1 1 1 9 % 1 8 % 1 1 1 1 9 % 1 8 % 1 1 9 % 1 8 % 1 1 1 9 % 1 8 % 1 8 % 1 8 % 1 8 % 1 8 % 1 9 % 1 8 % 1 9 % 1 1 1 1	T/ 4 1: core ti ti ad ch 5 3 3 0 0 0 12 60 15 5 3 0 0 0 0 12 60 17 7 5 7 7 5 0 0 17 8 7 7 9 3 0 0 0 0 0 17 8 4 1 2 1 1 1 1 1 1 1 1 1 1 1 1 1 1 1 1 1	A 0 2 0 0 0 0 0 0 0 0 0 0 0 0 0	TO           2           d	Blk 0 0 0 0 0 0 0 0 0 0 0 0 0 0 0 0 0 0 0	eak 2 4 4 5 1 1 0 0 0 0 0 0 0 0 0 0 0 0 0 0 0 0 0	4 4 4 4
Virginia           Georgia Tech           Last FG - VA 2nd-00:49, GT 2nd-Largest lead - VA by 8 2nd-03:15           Viel for 13:32, GT led for 23:51           Virginia 60 • 15-4,11-           ## Player           10 Sam Hauser           30 Jay Huff           00 Kihei Clark           02 Kihei Clark           02 Keece Beekman           25 Trey Murphy III           10 Jabri Abdur-Rahim           04 Justin McKoy           13 Casey Morsell           21 Kadin Shedrick           23 Kody Stattmann           23 Cory Stattmann           23 FG % 1st Half: 0-0 0.0           FT% 1st Half: 0-23 43.5           26 % 1st Half: 10-23 43.5           276 % 1st Half: 0-20 0.0           FLorida St. 81 • 12-3,82           ## Player           10 RaiQuan Gray           10 Malik Osborne           21 Mujatu Plate           23 Anthony Polite           24 Anthony Polite           25 Solti Balisa Koprivica           11 Nathanael Jack           21 Justin Lindner           22 Anthony Polite           24 Sardaar Calnhoun           25 Vilit Balar Coprivica           26 Mathara Calhoun           21 Vilite	20 26 01:07. , GT by 6 dy 6 02, 2 ACC r f f g g g g g g g g g g g g g g g g g	37         5           23         4           a         b           b         1st-09:16           was tied f         b           Basketball         Vi           /15/21         b           Basketball         Vi           /15/21         b           FG-FGA         3-7           2-6         5-7           0-4         5-10           0-1         2-4           1-3         0-0           0-0         4-5           2-4         1-1           1-3         7           2-4         1-1           1-3         7           2-4         1-1           1-3         7           2-4         1-1           1-3         7           2-4         1-1           1-3         7           2-4         1-1           1-3         1-1           2-3         0-1           0-1         1-1           2-3         1-1           1-1         1-1           2-5         1-1	7         9	FIorimat           3-3           0-0           2-5           0-0           0-0           0-0           1-2           7-12           7%           6ar           1%%           6ar           1-2           7-12           7%           6ar           1%%           6ar           1-2           0-0           1-2           0-0           1-3           0-0           0-0           0-1           1-3           0-0	VA GT Totals F da St. allahas:	rinal S see, 15 23 32 25 0 2 25 0 0 2 25 3 39 2 5 3 2 2 5 0 0 2 2 1 1 0 0 1 2 2 5 5 0 2 2 1 1 0 0 1 2 2 5 5 0 2 2 2 1 1 0 0 0 1 2 2 5 5 0 2 2 2 5 5 0 2 2 2 5 5 0 2 2 2 1 1 0 0 0 1 2 2 5 5 0 2 2 5 5 5 2 2 2 5 5 5 2 2 2 5 5 5 2 2 5 5 5 2 2 5 5 5 2 2 5 5 5 2 2 5 5 5 2 2 5 5 5 2 2 5 5 5 2 2 5 5 5 2 2 5 5 5 2 2 5 5 5 2 2 5 5 5 2 2 1 1 3 3 9 2 5 8 5 6 0 0 0 0 0 1 2 1 3 3 9 2 5 8 5 6 0 0 0 0 0 0 0 0 0 0 0 0 0	Paint 22 26 Since 12 Statistic FL PF 3 3 0 1 1 1 0 0 0 2 2 1 5 8% 1% 3% 9 7 1 1 0 0 2 1 1 0 0 2 1 1 0 0 0 1 1 1 0 0 1 1 1 0 0 1 1 1 1	T/ 4 1: core ti ti ad ch 5 3 3 0 0 0 12 60 15 5 3 0 0 0 0 12 60 17 7 5 7 7 5 0 0 17 8 7 7 9 3 0 0 0 0 0 17 8 4 1 2 1 1 1 1 1 1 1 1 1 1 1 1 1 1 1 1 1	A 0 7 ed - 2 anged A 0 1 4 3 3 0 0 0 1 1 4 3 3 0 0 0 0 1 1 4 3 3 0 0 0 0 0 1 1 4 3 3 0 0 0 0 0 1 1 4 4 3 0 0 0 0 0 0 0 0 0 0 0 0 0	TO           2           d	Blk 0 0 0 0 0 0 0 0 0 0 0 0 0 0 0 0 0 0 0	eak 2 4 4 5 1 1 0 0 0 0 0 0 0 0 0 0 0 0 0 0 0 0 0	4 4 4 4

FG % 1st Half: 3FG % 1st Half: FT % 1st Half:	6-10	60.0%	2nd half:	7-14	50.0%	Game:	13-24	54.2%	Deadball tebounds 2
000000000000000000000000000000000000000	<i></i>	~		<u> </u>					

Officials: John Gaffney,Jeffrey Anderson,Ron Groover Technical fouls: Virginia-None. Florida St.-None. Attendance: 2950 2020-21 Men's Basketball. Round: 0. Florida St. vs Virginia. Played at Donald

Score by periods	1st	2nd	Total		In	Off	2nd	Fast
/irginia	25	35	60	Points	Paint	T/O	Chance	Break
Florida St.	45	36	81	VA FS	20 20	4 21	3 11	13
Last FG - VA 2nd-00:37, FS Largest lead - VA by 4 1st-17 VA led for 02:35. FS led for 3	7:55, FS by 2						- 0 times ged - 1 ti	



4CC

## Official Basketball Box Score -- Game Totals -- Final Statistics North Carolina vs Virginia 02/13/21 6:00 pm at Charlottesville, VA

		7-5 AC Tot			Reb	oound	s							
##	Player		GA FG-FG	A FT-FTA		Def T		PF	TP	А	то	Blk	Stl	
05	Armando Bacot	f 3-		1-3	2		10	3	7	2	0	1	0	_
15	Garrison Brooks	f 2-		1-2	1	5	6	2	5	1	1	0	0	
01	Leaky Black	g 0-4		0-0	1	2	3	2	0	1	0	Ō	0	
02	Caleb Love	g 2-9	9 0-3	0-0	1	4	5	2	4	3	1	0	1	
24	Kerwin Walton	g 3-		0-0	0	1	1	0	8	0	1	0	1	
00	Anthony Harris	0-:	1 0-1	1-2	0	0	0	2	1	0	1	0	1	
03	Andrew Platek	0-	1 0-1	0-0	0	0	0	1	0	1	0	0	0	
04	RJ Davis	3-1	8 0-2	0-0	1	0	1	2	6	0	2	0	2	
11	Day'Ron Sharpe	3-1	8 0-0	0-1	2	5	7	1	6	3	1	1	1	
13	Walker Kessler	3-!	5 0-0	3-4	2	3	5	3	9	0	0	0	0	
22	Walker Miller	0-0		0-0	0	1	1	0	0	0	0	0	0	
25	Creighton Lebo	1-:		0-0	0	0	0	0	2	0	0	0	0	
34	Duwe Farris	0-0		0-0	0	0	0	0	0	0	0	0	0	_
35	Ryan McAdoo	0-0	0 0-0	0-0	0	0	0	0	0	0	0	0	0	
	Team	20-	58 2-16	6-12	12	29 4	2	18	48	11	1	2	c	2
	Totals	20-:	58   2-16	6-12	12	29 4	41	18	48	11	8	2	6	4
FT	6 % 1st Half: 0-9 0.0% 2	ind half: nd half: nd half: CC	2-7 28			2-16 6-12		.5% .0%					R	leb
		Tot				oound								
##	Player	FG-F	GA FG-FG	A FT-FTA	Off	Def T	ot	PF	TP	Α	TO	Blk	Stl	1
10	Sam Hauser	f 5-1		3-4	2	3	5	1	17	2	1	0	1	
30	Jay Huff	f 6-1		3-5	2		12	1	18	0	0	4	0	
00	Kihei Clark	g 2-		2-4	0	2	2	1	6	5	4	0	0	
02	Reece Beekman	g 0-:		1-2	0	8	8	2	1	7	1	1	1	
25	Trey Murphy III	g 4-		2-2	0	0	0	2	12	1	0	0	2	
01	Jabri Abdur-Rahim	0-0		0-0	0	0	0	0	0	0	0	0	0	
13	Casey Morsell	1-3		0-0	0	1	1	2	2	0	0	0	0	
21	Kadin Shedrick			0-0	-	0	0		0	-	-	-		
22 33	Francisco Caffaro Carson McCorkle	0-0		1-2	1	1 0	2	1	1	0	0	0	0	
53	Tomas Woldetensae	1-		0-0	0	2	2	1	3	1	0	0	0	
55	Team	1.		00		1	-	-	5	-	0	0	0	
							21							
	Totals	19-4			6		2 34	14	60	16	6	5	4	
3FG FT Offic Tech Atter	Totals 5 % 1st Half: 9-24 37.5% 2 5 % 1st Half: 6-12 50.0% 2	nd half: nd half: nd half: nd half: ert Smithe. Virgin	10-24 41 4-10 40 9-13 69 n iia-None.	.7% Gar .0% Gar .2% Gar	me: 1 me: 1 me: 1	.9-48 .0-22 .2-19	39. 45. 63.	14 .6% .5% .2%	60	16	6	5		2 Dea
3FG FT Offic Tech Atter 2020	Totals         % 1st Half:         9-24         37.5%         2           % 1st Half:         6-12         50.0%         2           % 1st Half:         3-6         50.0%         2           ials:         Earl Walton, Pat Driscoll, Buincial fouls:         North Carolina-Non ndance:         250           0-21         Men's Basketball.         Round:         Round:         1	end half: nd half: nd half: ert Smith e. Virgin D. North	10-24 41 4-10 40 9-13 69 n iia-None.	.7% Gar .0% Gar .2% Gar	me: 1 me: 1 me: 1	.9-48 .0-22 .2-19 at Joh	39. 45. 63.	.6% .5% .2%	0	ff	2nd	Fi	[ R ast	Dea teb
3FG FT Offic Tech Atter 2020	Totals           1% 1st Half:         9-24         37.5%         2           1% 1st Half:         9-612         50.0%         2           1% 1st Half:         3-6         50.0%         2           ials:         Earl Walton, Pat Driscoll, B         Innical Fouls: North Carolina-Non ndance:         250           0-21 Men's Basketball. Round:         re by periods         1s	nd half: nd half: nd half: ert Smithe. Virgin D. North	10-24 41 4-10 40 9-13 69 nia-None. Carolina vs	.7% Gar .0% Gar .2% Gar	me: 1 me: 1 me: 1	.9-48 .0-22 .2-19 at Joh	39. 45. 63.	.6% .5% .2% In Paint	0 T/	ff O (	2nd Chanc	Fa se Br	I R ast eak	Dea teb
3FG FT Offic Tech Atter 2020 <b>Sco</b> Nort	Totals         % 1st Half:         9-24         37.5%         ;           i% 1st Half:         9-6         12         50.0%         ;           i% 1st Half:         3-6         50.0%         ;         ;         ;           ials:         Earl Walton, Pat Driscoll, Binical Fouls:         North Carolina-Non ndance:         250         ->21         Meris Basketball.         Round:           re by periods         1s         th         Carolina         152	ind half: ind half: ind half: ert Smith e. Virgin D. North t 2nd B 30	10-24 41 4-10 40 9-13 69 nia-None. Carolina vs	.7% Gar .0% Gar .2% Gar	me: 1 me: 1 me: 1	.9-48 .0-22 .2-19 at Joh	39. 45. 63.	.6% .5% .2%	0	ff O (3	2nd	Fa se Br	[ R ast	Dea teb
3FG FT Offic Tech Atter 2020 Sco Nort Virg Last	Totals         % 1st Half:         9-24         37.5%         ;           i% 1st Half:         9-6         12         50.0%         ;           i% 1st Half:         3-6         50.0%         ;         ;         ;           ials:         Earl Walton, Pat Driscoll, Binical Fouls:         North Carolina-Non ndance:         250         ->21         Meris Basketball.         Round:           re by periods         1s         th         Carolina         152	ind half:           ind half:           ind half:           ind half:           ind half:           ind half:           ert Smith           e. Virgin           0. North           t           2nd           30           33           (17 1st-)	10-24 41 4-10 40 9-13 69 iia-None. Carolina vs Total 48 60	.7% Gar .0% Gar .2% Gar Virginia. P	me: 1 me: 1 me: 1	9-48 0-22 2-19 at John Points NC	39. 45. 63.	.6% .5% .2% In Paint 28 12	0 T/	ff O ( 3 ) ied -	2nd Chanc 13 6 0 tim	Fa e Br	I R ast eak 6	Dea teb
3FG FT Offic Tech Attee 2020 Sco Nort Virg Last Large NC le	Totals           9% Ist Half:         9-24         37.5%         2           9% Ist Half:         6-12         50.0%         2           9% Ist Half:         3-6         50.0%         2           9% Ist Half:         3-6         50.0%         2           1ais:         Earl Walton,Pat Driscoll,Bit         Inical foults: North Carolina-Non         10           0-21         Men's Basketball. Round:         Image: Comparison of the Carolina in a set in a	Ind half: Ind ha	10-24 41 4-10 40 9-13 69 hia-None. Carolina vs Total 48 60 10:12. ied for 02:52 tball Box Sc	.7% Gar .0% Gar .2% Gar Virginia. P	me: 1 me: 1 ne: 1 layed	9-48 0-22 2-19 at John Points NC VA	39. 45. 63. n	.6% .5% .2% In Paint 28 12 S La S La	O T/ E core t ead ch	ff O ( 3 ) ied -	2nd Chanc 13 6 0 tim	Fa e Br	I R ast eak 6	Dea teb
3FG FT Offic Tech Attee 2020 Sco Nort Virg Last Large NC le	Totals           9% Ist Half:         9-24         37.5%         2           9% Ist Half:         6-12         50.0%         2           9% Ist Half:         3-6         50.0%         2           9% Ist Half:         3-6         50.0%         2           1ais:         Earl Walton,Pat Driscoll,Bit         Inical foults: North Carolina-Non         Inical foults: North Carolina-Non           0-21         Men's Basketball. Round:         Inical foults: North Carolina         12           Inica         22         FG - NC 2nd-00:28, VA 2nd-01:14         22           FG - NC 2nd-00:28, VA 2nd-01:14, VB ted for 00:34. VA led for 36:34. Gar         Gar	And half: and half: and half: art Smith e. Virgin D. North t 2nd 3 30 7 33 7 33 17 1st	10-24 41 4-10 40 9-13 69 hia-None. Carolina vs Total 48 60 10:12. ied for 02:52 tball Box Scc Virgi 0/21 8:0 al 3-Ptr GA FG-FG	.7% Gar .0% Gar .2% Gar Virginia. P	Totals uke Durl	9-48 0-22 2-19 at John Points NC VA	39. 45. 63. n al St	.6% .5% .2% In Paint 28 12 S La S La	O T/ E core t ead ch CS	ff 0 0	2nd 13 6 0 tim d - 1	Fa e Br	ast eak 6 5	Be
3FG FT Offic Tech Atter 2020 Virg Last Large NC le	Totals           1% 1st Half: 9-24 37.5% : 1% 1st Half: 6-12 50.0% : 1% 1st Half: 3-6 50.0% : 1% 1st Half: 3-6 50.0% : 1ais: Earl Walton,Pat Driscoll,Br inical fouls: North Carolina-Non ndance: 250 -21 Men's Basketball. Round: re by periods is the Carolina is inia 2; FG - NC 2nd-00:28, VA 2nd-01:16 est lead - NC by 2 1st-17:08, VA is d for 00:34, VA led for 36:34. Gat offici           FG - NC 2nd-00:28, VA 2nd-01:16 est lead - NC by 2 1st-17:08, VA is d for 00:34, VA led for 36:34. Gat offici           Ginia 65 • 15-5,11-3 Au Player Sam Hauser	ind half:           ind half:           ert Smith           e. Virgin           b           30           i           33           i           al Basket           02/20           CC           Tot           FG-F           f           f	10-24 41 4-10 40 9-13 69 9-13 69 9-13 69 9-13 69 9-13 69 10:12 ied for 02:52 10:12 ied for 02:52 tball Box Sc Virgi 0/21 8:0 10:12 ied for 02:52		Totals uke Durl Ret	9-48 0-22 2-19 at Joh Points NC VA s - Fina ham, bound Def T 7	39. 45. 63. n al St <u>s</u> 5 <u>ot</u> 8	.6% .5% .2% Paint 28 12 SL La Etatistic C	O T/ E core t ead ch CS TP 19	ff ( 3) hied - haange	2nd Chanc 13 6 0 tim d - 1	Fa es. time.	ast eak 65	Be
3FG FT Offich Tech Atter 2020 Virg Last Large NC le Vir Vir Vir	Totals           1% ist Half:         9-24         37.5%         2           1% ist Half:         6-12         50.0%         2           1% ist Half:         6-12         50.0%         2           1% ist Half:         3-6         50.0%         2           1als:         Earl Walton, Pat Driscoll, Bunical Foulis: North Carolina-Non ndance:         250           0-21 Men's Basketball. Round:         Ist         14           re by periods         Ist         Ist           th Carolina         12         15           inia         12         16           For - NC 2nd-00:28, VA 2nd-01:16         Est lead - NC by 2 1st-17:08, VA bet for 00:34. VA led for 36:34. Gar           Offici           ginia 65 • 15-5,11-3 Au           Player         Player	And half: and half: and half: art Smith e. Virgin D. North t 2nd 3 30 7 33 (17 1st ne was t al Basket 02/20 CC Tot FG-F	10-24 41 4-10 40 9-13 69 9-13 69 9-13 69 9-13 69 9-13 69 10:12 ied for 02:52 10:12 ied for 02:52 tball Box Sc Virgi 0/21 8:0 10:12 ied for 02:52	.2% Gar .2% Gar Virginia. Pl	ne: 1 ne: 1 ne: 1 layed Totals uke Durl Ret	9-48 0-22 2-19 at Joh Points NC VA s - Fina ham, bound Def T 7	39. 45. 63. n al St N(	.6% .2% In Paint 28 12 Statistic C	O T/ E core t ead ch CS	ff 0 0	2nd Chanc 13 6 0 tim d - 1	es. Blk	ast eak 6 5	Be
3FG FT Offic Tech Atter 2020 Sco Nort Virg Last Large NC le	Totals           1% 1st Half: 9-24 37.5% : 1% 1st Half: 6-12 50.0% : 1% 1st Half: 3-6 50.0% : 1% 1st Half: 3-6 50.0% : 1ais: Earl Walton,Pat Driscoll,Br inical fouls: North Carolina-Non ndance: 250 -21 Men's Basketball. Round: re by periods is the Carolina is inia 2; FG - NC 2nd-00:28, VA 2nd-01:16 est lead - NC by 2 1st-17:08, VA is d for 00:34, VA led for 36:34. Gat offici           FG - NC 2nd-00:28, VA 2nd-01:16 est lead - NC by 2 1st-17:08, VA is d for 00:34, VA led for 36:34. Gat offici           Ginia 65 • 15-5,11-3 Au Player Sam Hauser	Image: red base of the second secon	10-24 41 4-10 40 9-13 69 9-13 69 10-12 10-		Totals uke Durl Ret	9-48 0-22 2-19 at Joh Points NC VA s - Fina ham, bound Def T 7	39. 45. 63. n al St <u>s</u> 5 <u>ot</u> 8	.6% .5% .2% Paint 28 12 SL La Etatistic C	O T/ E core t ead ch CS TP 19	ff ( 3) hied - haange	2nd Chanc 13 6 0 tim d - 1	Fa es. time.	ast eak 65	Be
3FG FT Offic Tech Atter 2020 Sco Nort Virg Last Large NC le Vir ** 10 30	Totals           1% ist Half:         9-24         37.5%         2           1% ist Half:         6-12         50.0%         2           1% ist Half:         3-6         50.0%         2           1% ist Half:         3-6         50.0%         2           1als:         Earl Walton, Pat Driscoll, Brinical fouls:         North Carolina-Non ndance:         250           0-21         Men's Basketball.         Round:         Ist           th Carolina         11         inia         2           FG - NC 2nd-00:28, VA 2nd-01:16         est lead - NC by 2 1st-17:08, VA b         d for 00:34. VA led for 36:34. Gar           Offici         Offici         Sam Hauser         Jay Huff	A real of the second s	10-24 41 4-10 40 9-13 69 9-13 69 9-13 69 9-13 69 10:12. led for 02:52 thall Box Scc Virgi 0/21 8:0 al 3-Ptr GA FG-FG 1 3-5 5 0-1 5 2-4		Totals uke Durl	9-48 .0-22 .2-19 at John Points NC VA s - Fina ham, Def T 7 6 1	39. 45. 63. n al St <u>s</u> 5 <u>ot</u> 8 12	.6% .5% .2% Paint 12 S La tatistic C	O T/ E core t ead ch CS TP 19 20	ff 0 0 3) hange A 3 1	2nd chanc 13 6 0 tim d - 1	es. Blk 0 2	ast eak 6 5 Stl 1 0	Be
3FG FT Offic Tech Atter 2020 Sco Nort Virg Last Large NC le Vir ## 10 30 00	Totals           1% ist Half: 9-24 37.5% : 1% ist Half: 6-12 50.0% : 1% ist Half: 3-6 50.0% : 1% ist Half: 3-6 50.0% : 1ais: Earl Walton,Pat Driscoll,Br inical fouls: North Carolina-Non ndance: 250 -21 Men's Basketball. Round: re by periods is the Carolina is inia is 76 - NC 2nd-00:28, VA 2nd-01:16 est lead - NC by 2 1st-17:08, VA bit d for 00:34. VA led for 36:34. Gat offici           FG - NC 2nd-00:28, VA 2nd-01:16 est lead - NC by 2 1st-17:08, VA bit d for 00:34. VA led for 36:34. Gat for 00:34. VA led for 36:34. Gat Sam Hauser Jay Huff Kihei Clark Reece Beekman	Ind half:           ind half: <td< td=""><td>10-24 41 4-10 40 9-13 69 9-13 69 9-13 69 9-13 69 9-13 69 10:12. ied for 02:52 tball Box Sc Virgi 0/21 8:0 Virgi 0/21 8:0 1 3-Ptr GA FG-FG 1 3-5 5 0-1 5 0-1 5 0-1 0 -1</td><td></td><td>Totals layed</td><td>9-48 0-22 2-19 at John Points NC VA s - Fina ham, Dound Def T 7 6 J 3</td><td>39. 45. 63. n al St <u>s</u> 50t 8 12 4</td><td>6% 5% 2% In Paint 28 12 S La C C PF 1 3 1</td><td>0 T/ ead ct core t t ead ct TP 19 20 15</td><td>ff 0 ( <sup>3</sup>) <sup>3</sup>) <sup>3</sup> <sup>3</sup> <sup>3</sup> <sup>3</sup> <sup>3</sup> <sup>3</sup> <sup>3</sup> <sup>3</sup></td><td>2nd chanc 13 6 0 tim d - 1</td><td>es. time. Blk 0 2 0</td><td>ast eak 6 5 Stl 1 0 3</td><td>Be</td></td<>	10-24 41 4-10 40 9-13 69 9-13 69 9-13 69 9-13 69 9-13 69 10:12. ied for 02:52 tball Box Sc Virgi 0/21 8:0 Virgi 0/21 8:0 1 3-Ptr GA FG-FG 1 3-5 5 0-1 5 0-1 5 0-1 0 -1		Totals layed	9-48 0-22 2-19 at John Points NC VA s - Fina ham, Dound Def T 7 6 J 3	39. 45. 63. n al St <u>s</u> 50t 8 12 4	6% 5% 2% In Paint 28 12 S La C C PF 1 3 1	0 T/ ead ct core t t ead ct TP 19 20 15	ff 0 ( <sup>3</sup> ) <sup>3</sup> ) <sup>3</sup> <sup>3</sup> <sup>3</sup> <sup>3</sup> <sup>3</sup> <sup>3</sup> <sup>3</sup> <sup>3</sup>	2nd chanc 13 6 0 tim d - 1	es. time. Blk 0 2 0	ast eak 6 5 Stl 1 0 3	Be
3FG FT Offic Tech Atter 2020 Sco Nort Virg Last Large NC le Vir ## 10 30 00 02	Totals           1% ist Half:         9-24         37.5%         2           1% ist Half:         6-12         50.0%         2           1% ist Half:         3-6         50.0%         2           1% ist Half:         3-6         50.0%         2           1als:         Earl Walton,Pat Driscoll, Bunnical fouls:         North Carolina-Non ndance:         250           0-21         Mer's Basketball. Round:         Ist         Ist           reb periods         Ist         Ist         Ist           th Carolina         11         inia         22           FG - NC 2nd-00:28, VA 2nd-01:16         est lead - NC by 2 1st-17:08, VA b         df or 00:34. VA led for 36:34. Gar           Offici         Sam Hauser         Jay Huff         Kihei Clark           Reece Beekman         Trey Murphy III         Trey Murphy III	Image: red base of the sector of th	10-24 41 4-10 40 9-13 69 9-13 69 hia-None. Carolina vs <b>Total</b> 48 60 10:12. ied for 02:52 tball Box Sc Virgi 0/21 8:0 al 3-Ptr GA FG-FG 11 3-5 5 0-1 15 2-4 1 0-1 2 0-0	A FT-FTA 2-2 2-2 2-2 2-2 2-2 3-3 0-0	Totals uke Durl 6 1 0 0 1 0 0	9-48 0-22 2-19 at Joh Points VA s - Fina ham, Def T 7 6 3 3	39. 45. 63. n al St <u>ot</u> 8 12 4 1	6% 5% 2% In Paint 28 12 Sub Lo C C PF 1 3 1 3	0 T/ E core t t ead ch cs TP 19 20 15 0	ff 0 0 3 and - ange A 3 1 2 2 2	2nd Chanc 13 6 0 tim d - 1 TO 1 2 3 2	es. time. Blk 0 2 0 0	ast eak 6 5 Stl 1 0 3 1	Be
3FG FT Offic Tech Attee 2020 Sco Nort Virg Last Large NC le Vir ## 10 30 00 02 25	Totals           1% ist Half:         9-24         37.5%         2           1% ist Half:         6-12         50.0%         2           1% ist Half:         6-12         50.0%         2           1% ist Half:         3-6         50.0%         2           1ais:         Earl Walton, Pat Driscoll, Buinical fouls:         North Carolina-Norn dance:         250           0-21         Mer's Basketball.         Round:         Ist that Carolina - Norn dance:         250           0-21         Mer's Basketball.         Round:         Ist that Carolina - Norn dance:         250           2-21         Mer's Basketball.         Round:         Ist that Carolina - Norn dance:         26           FG - NC 2nd-00:28, VA 2nd-01:16         Est lead - NC by 2 1st-17:08, VA be dor 00:34. VA led for 36:34. Gar         Goffici           Image:         Image:         Image:         Image:         Image:	And half: rt Smith rt Smith rt Smith 2 2nd 3 30 7 33 7 33 17 15t- 17 15t-	10-24 41 4-10 40 9-13 69 9-13 69 9-13 69 9-13 69 16 16 17 16 10:12. 10:1		Totals aved Totals Burl Ret Off 1 6 1 0 0 0	9-48 0-22 2-19 at Joh Points VA S - Fina ham, bound Def T 7 6 1 3 1 2	39. 45. 63. n al St S t 8 12 4 1 2	6% .5% .2% In Paint 28 12 Statistic C PF 1 3 1 3 0	0 T/ 8 core t t ead ch cs CS TP 19 20 15 0 4	ff 0 0 3 3 3 3 3 3 3 3 3 3 3 3 3 3 3 3 3 3	2nd Chanc 13 6 0 tim d - 1 TO 1 2 3 2 0	Es. Blk 0 2 0 1	east eask 65 Stl 1 0 3 1	Be
3FG FT Offic Tech Attee 2020 Sco Nort Virg Last Large NC le Vir ## 10 30 00 02 25 04	Totals           1% ist Half:         9-24         37.5%         2           1% ist Half:         6-12         50.0%         2           1% ist Half:         3-6         50.0%         2           1% ist Half:         3-6         50.0%         2           1als:         Earl Walton,Pat Driscoll, Bunnical fouls:         North Carolina-Non ndance:         250           0-21         Mer's Basketball. Round:         Ist         Ist           reb periods         Ist         Ist         Ist           th Carolina         11         inia         22           FG - NC 2nd-00:28, VA 2nd-01:16         est lead - NC by 2 1st-17:08, VA b         df or 00:34. VA led for 36:34. Gar           Offici         Sam Hauser         Jay Huff         Kihei Clark           Reece Beekman         Trey Murphy III         Trey Murphy III	and half:           trind trind half:           trind half:           trind half:           trind trind half:           trint:           tr	10-24 41 4-10 40 9-13 69 hia-None. Carolina vs Total 48 60 10:12. ied for 02:52 tball Box Sc Virgi 0/21 8:0 al 3-Ptr GA FG-FG 1 3-5 5 0-1 5 0-4 1 0-1 2 0-0 0 0-00 8 0-0	A FT-FTA 2-2 2-2 2-2 2-2 2-2 2-2 3-3 0-0 0-0 0-0	Totals layed	9-48 0-22 2-19 at Joh Points NC VA S - Fina ham, Def T 7 6 1 2 2	39. 45. 63. n al St NC 8 12 4 1 2 2	6% 5% 2% In Paint 28 12 S La C C PF 1 3 1 3 0 2	0 T/ 2 core t ead ch 2 cs 7 P 19 20 15 0 4 0	ff 0 0 bied - aange A 3 1 2 2 2 1 0	2nd Chanc 13 6 0 tim d - 1 1 2 3 2 0 2	Blk 0 0 1 0	ast eak 5 5 1 0 3 1 1 0 3	Be

### Duke 66 • 10-8,8-6 ACC

			Total	3-Ptr		Re	bour	ds							
##	Player		FG-FGA	FG-FGA	FT-FTA	Off	Def	Tot	PF	TP	Α	то	Blk	Stl	Min
00	Wendell Moore Jr.	f	2-7	0-1	0-0	0	5	5	3	4	7	1	0	0	29
21	Matthew Hurt	f	8-13	5-8	1-1	0	4	4	1	22	0	1	1	0	38
15	Mark Williams	с	0-0	0-0	0-0	0	0	0	0	0	1	0	0	1	7
02	DJ Steward	g	2-7	1-5	4-7	0	0	0	1	9	1	0	0	1	27
03	Jeremy Roach	g	5-10	2-5	0-0	0	0	0	4	12	3	3	0	0	32
05	Jaemyn Brakefield		5-8	1-3	0-1	0	5	5	1	11	0	1	4	1	29
13	Joey Baker		0-0	0-0	0-0	0	0	0	1	0	0	1	0	0	4
14	Jordan Goldwire		2-4	0-1	0-0	0	3	3	3	4	4	2	1	4	29
34	Henry Coleman III		2-2	0-0	0-0	2	0	2	0	4	0	0	1	0	5
	Team					2	1	3				1			
	Totals		26-51	9-23	5-9	4	18	22	14	66	16	10	7	7	200
3FC	6 % 1st Half:         14-25         56.0%           6 % 1st Half:         7-12         58.3%           7 % 1st Half:         4-4         100.0	2nc		-26 46.2 -11 18.2 -5 20.0	% Gan		26-5: 9-23 5-9	39	.0% .1% .6%						Deadball ebounds 2

Officials: A.J. Desai, James Breeding, Ted Valentine

Technical fouls: Virginia-None. Duke-None. Attendance:

2020-21 Men's Basketball. Round: 0. Duke vs Virginia. Played at Cameron Indoor

 FG % 1st Half:
 15-25
 60.0%
 2nd half:
 11-27
 40.7%
 Game:
 26-52
 50.0%

 3FG % 1st Half:
 3-5
 60.0%
 2nd half:
 2-6
 33.3%
 Game:
 5-11
 45.5%

 FT % 1st Half:
 3-5
 60.0%
 2nd half:
 5-5
 100.0
 Game:
 8-10
 80.0%

re by periods	1st	2nd	Total		In	Off	2nd	Fast	
ginia	36	29	65	Points	Paint	T/0	Chance	Break	Be
ike	39	27	66	VA DU	34 24	12 15	11	14	

Last FG - VA 2nd-03:48, DU 2nd-01:59. Largest lead - VA by 5 1st-08:32, DU by 6 1st-18:45. VA led for 16:59. DU led for 12:50. Game was tied for 10:04.

Lead changed - 6 times.

Deadball Rebounds 1





Official Basketball Box Score -- Game Totals -- Final Statistics NC State vs Virginia 02/24/21 6:30 pm at Charlottesville, VA

NC State 68 • 11-9,7-8														
	Acc	Total	3-Ptr		Ret	ooun	ds							
## Player			FG-FGA	FT-FTA		Def	· · ·	PF	тр	Δ	то	Blk	Stl	Min
00 DJ Funderburk	f	5-10	0-1	4-5	0	6	6	1	14	1	2	1	1	31
04 Jericole Hellems	f	2-7	1-3	3-4	2	6	8	3	8	3	0	0	0	38
15 Manny Bates	f	3-6	0-0	2-2	0	3	3	2	8	3	2	1	0	28
01 Dereon Seabron	g	2-5	0-1	1-2	0	3	3	0	5	3	3	1	1	29
03 Cam Hayes	g	3-5	3-4	7-8	0	3	3	1	16	0	0	0	2	30
02 Shakeel Moore		4-9	0-1	4-5	1	3	4	3	12	1	2	1	0	24
10 Braxton Beverly		1-2	1-2	2-2	0	1	1	2	5	1	0	0	2	20
Team					3	0	3							
Totals		20-44	5-12	23-28	6	25	31	12	68	12	9	4	6	200
FG % 1st Half: 12-25 48.0% 3FG % 1st Half: 3-7 42.9% FT % 1st Half: 2-4 50.0%	6 2nd		-19 42.1 -5 40.0 -24 87.5	0% Gan	ne: 2 ne: 1 ne: 2	5-12	41	.7%						Deadball ebounds 2
Virginia 61 • 15-6,11-4	ACC													
		Total	3-Ptr	I		ooun								
## Player			FG-FGA			Def			TP		-	Blk		Min
10 Sam Hauser	f	7-16	5-11	2-2	0	2	2	3	21	0	0	0	0	37
30 Jay Huff	f	6-12	1-6	6-6	4	7	11	3	19	0	1	5	3	33
00 Kihei Clark	g	2-7	1-1	6-6	0	3	3	4	11	7	3	0	0	39
02 Reece Beekman	g	1-5	0-2	0-0	0	2	2	2	2	3	2	0	1	30
25 Trey Murphy III	g	1-5	0-4	0-0	0	1	1	5	2	2	2	0	0	19
04 Justin McKoy		2-3	0-0	0-0	3	0	3	1	4	1	0	0	0	16
13 Casey Morsell		0-3	0-1	0-0	0	1	1	0	0	0	0	0	1	11
22 Francisco Caffaro Team		1-3	0-0	0-0	0	1	1 6	1	2	0	0	1	0	15
Totals		20-54	7-25	14-14	9	21	30	19	61	13	8	6	5	200
			-						01	15	Ŭ	v	-	
FG % 1st Half: 10-27 37.0% 3FG % 1st Half: 1-9 11.1% FT % 1st Half: 2-2 100.	6 2nd	d half: 10 d half: 6- d half: 12	16 37.5	5% Gan	ne: 2 ne: 1 ne: 1	7-25	28	.0% .0% 00.0						Deadball ebounds 0
Officials: Keith Kimble,Bert Smi Technical fouls: NC State-None Attendance: 2020-21 Men's Basketball. Rou	. Virgir	nia-None.	vs Virginia	a. Played	at Joh	nn Pa	ul							
Score by periods	1st	2nd To	otal					In	0	ff	2nd	F	ast	
NC State	29		58			Point	s	Paint	Τ/	0 0	Chanc	e Br	eak	Bench
Virginia	23		51			ST VA		30 16	9		2 8		0 0	17 6
Last FG - ST 2nd-03:06, VA 2nd-00 Largest lead - ST by 14 1st-06:05, ST led for 35:08. VA led for 00:48.	VA by								core t ad ch				i.	
		Basketball V 3/06/2	irginia	vs Loui	svill	е			s		1		10	:C

Vir	ginia 68 • 17-6,13-4 /		:												
			Total	3-Ptr		Reb	ooun	ds							
##	Player		FG-FGA	FG-FGA	FT-FTA	Off	Def	Tot	PF	TP	Α	то	Blk	Stl	Min
10	Sam Hauser	f	9-14	2-5	4-4	0	8	8	4	24	1	1	2	0	30
30	Jay Huff	f	5-6	0-1	0-0	1	5	6	2	10	0	2	4	0	26
00	Kihei Clark	g	1-7	0-1	0-0	0	1	1	3	2	3	2	0	1	32
02	Reece Beekman	g	2-4	0-1	2-2	0	3	3	2	6	4	0	0	0	37
25	Trey Murphy III	g	7-12	1-5	2-2	2	4	6	2	17	1	0	1	0	38
04	Justin McKoy		2-4	0-0	0-0	2	4	6	0	4	0	0	0	0	19
13	Casey Morsell		0-2	0-1	0-0	0	0	0	0	0	0	0	0	0	3
53	Tomas Woldetensae		1-3	0-1	3-3	1	2	3	0	5	1	0	1	0	15
	Team					1	0	1							
	Totals		27-52	3-15	11-11	7	27	34	13	68	10	5	8	1	200
3FC	6 % 1st Half: 14-26 53.8% 6 % 1st Half: 0-6 0.0% 7 % 1st Half: 0-0 0.0%	2nc	l half: 13 l half: 3 l half: 11	-9 33.3	3% Gan	ne: 2 ne: 1 ne: 1	3-15	20	.9% .0% 00.0						Deadball ebounds 0

### Louisville 58 • 13-6,8-5 ACC

			Total	3-Ptr		Reb	ooun	ds							
##	Player		FG-FGA	FG-FGA	FT-FTA	Off	Def	Tot	PF	TP	Α	TO	Blk	Stl	Min
10	Samuell Williamson	f	4-7	0-0	1-2	1	9	10	1	9	1	0	0	0	38
11	Quinn Slazinski	f	2-3	0-1	3-4	3	2	5	0	7	0	0	0	0	18
24	Jae'Lyn Withers	f	4-10	2-4	2-5	3	3	6	1	12	0	2	0	2	31
01	Carlik Jones	g	2-15	0-0	2-2	0	0	0	2	6	6	0	0	0	40
13	David Johnson	g	6-17	1-5	1-2	0	2	2	2	14	1	1	0	0	40
12	JJ Traynor		1-1	0-0	0-0	0	0	0	0	2	0	0	0	0	4
14	Dre Davis		2-4	2-3	2-2	2	1	3	3	8	0	0	0	0	29
	Team					3	1	4							
	Totals		21-57	5-13	11-17	12	18	30	9	58	8	3	0	2	200
3F0 F Offi Tec Atte	6 % 1st Half: 1-4 25.0%	2nd 2nd ai,T isvi	l half: 7- ed Valent lle-None.	-9 44.4 -13 53.8 ine	% Gan % Gan	ne: 2 ne: ! ne: 1 at KF	5-13 1-17	38 64	.8% .5% .7%						Deadball ebounds 3

Score by periods	1st	2nd	Total		In	Off	2nd	Fast	
/irginia	28	40	68	Points	Paint	T/0	Chance	Break	Be
ouisville	21	37	58	VA UL	32 22	4 7	6 14	0	
ast FG - VA 2nd-01:23, UL 2 argest lead - VA by 13 2nd-0 /A led for 39:22. UL led for 0	05:28, UL No		ied for 00:				- 1 time. ged - 0 ti	mes.	



Miami (FL) 51 • 7-16,3-15 ACC

4CC

## Official Basketball Box Score – Game Totals – Final Statistics Miami (FL) vs Virginia 03/01/21 6:00 pm at Charlottesville, VA

Miami (FL) 51 • 7-16,3	-15	ACC												
		Total	3-Ptr		Re	boun	ds							
## Player		FG-FGA	FG-FGA	FT-FTA	Off	Def	Tot	PF	TP	А	то	Blk	Stl	Min
01 Anthony Walker	f	3-10	0-2	2-2	1	9	10	3	8	1	1	1	2	36
03 Nysier Brooks	с	2-4	0-1	1-2	0	0	0	1	5	1	3	0	1	38
02 Isaiah Wong	g	3-13	2-3	2-2	1	6	7	3	10	2	4	1	0	37
04 Elijah Olaniyi	g	5-12	2-5	0-0	1	5	6	2	12	0	1	2	1	40
23 Kameron McGusty	g	6-11	0-3	2-2	0	5	5	1	14	1	2	0	1	37
10 Filippos Gkogkos		0-0	0-0	0-0	0	0	0	0	0	0	0	0	0	0+
15 Willie Herenton		0-1	0-1	0-0	0	0	0	0	0	0	0	0	0	6
22 Deng Gak		1-1	0-0	0-0	0	0	0	1	2	0	0	0	0	6
Team					3	1	4							
Totals		20-52	4-15	7-8	6	26	32	11	51	5	11	4	5	200
FG % 1st Half: 12-25 48.0% 2nd half: 8-27 29.6% Game: 20-52 38.5% Deadba														
3FG % 1st Half: 2-7 28.6% 2nd half: 2-8 25.0% Game: 4-15 26.7% Rebounds														
FT % 1st Half: 4-4 100.0 2nd half: 3-4 75.0% Game: 7-8 87.5% 0														
Virginia 62 • 16-6,12-4 ACC														
Virginia 62 • 16-6,12-4	+ ACG		2.0											
		Total	3-Ptr			boun							ايت	
## Player				FT-FTA	-	Def			TP	<u>A</u>		Blk		Min
10 Sam Hauser	f	7-13	4-9	0-0	0	6	6	1	18	1	0	2	1	32
30 Jay Huff	f	2-10	1-3	2-2	3	4	7	2	7	0	1	1	0	24
00 Kihei Clark	g	1-4	0-0	0-0	0	3	3	1	2	5	1	0	1	28
25 Trey Murphy III	g	3-9	2-5	4-4	1	5	6	1	12	2	2	0	3	29
53 Tomas Woldetensae	g	1-3	1-3	0-0	0	2	2	1	3	1	1	0		15
02 Reece Beekman		2-3	0-0	0-0	0	0	0	1	4	4	0	0	0	28
04 Justin McKoy		4-8	0-1	0-1	1	5 0	6 0	0	8 0	0	1	0	2	21
05 Jayden Nixon 11 Malachi Poindexter		0-0	0-0	0-0	0	0	0	0	0	0	0	0	0	0+ 0+
		1-1	0-0	0-0	0	0	0	1	2	0	0	0	0	0+
		1-1	0-0	0-0	0	0	0	0	2	0	0	1	0	15
13 Casey Morsell 22 Francisco Caffaro		1-4	0-0	2-2	1	2	3	0	4	0	0	0	0	8
24 Austin Katstra		0-0	0-0	0-0	0	2	0	0	0	0	0	0	0	0+
Team		0-0	0-0	0-0	2	0	2	0	0	0	2	0	0	0Ŧ
Totals		23-57	8-22	8-9	8	27	35	8	62	13	8	4	9	200
								-	021	15	Ŭ	•		
FG % 1st Half: 14-29 48.39			-28 32.1			23-57		.4%						Deadball ebounds
3FG % 1st Half: 5-9 55.69 FT % 1st Half: 8-9 88.99			-13 23.1			8-22 8-9		5.4% 8.9%					ĸ	1
	211		0 0.0	Jin Gui	ne.	0 5	00							
Officials: Pat Driscoll, Mike Robe														
Technical fouls: Miami (FL)-Nor Attendance:	ne. vir	ginia-ivone	2.											
2020-21 Men's Basketball. Rou	nd: 0.	Miami (FL	.) vs Viraiı	nia. Plave	d at 1	lohn I	Pau							
		· · ·												
Score by periods	1st		otal			Poin	te	In Paint	Of T/		2nd Chanc		ast eak	Bench
Miami (FL)	30		51			UM	15	26	4		_nanc 6		еак 8	2
Virginia	41	21	52			VA		26	1		4		3	20
Last FG - UM 2nd-00:07, VA 2nd-0	0.15							c.	core ti	od .	4 time	26		
Largest lead - UM by 3 1st-12:43,	VA by 3								ead ch				es.	
UM led for 05:43. VA led for 32:38	. Game	was tied t	for 01:39.											

Last FG - UM 2nd-00:07, VA 2nd-00:15. Largest lead - UM by 3 1st-12:43, VA by 13 2nd-17:29. UM led for 05:43. VA led for 32:38. Game was tied for 01:39.

PAGE 13

## JOHN PAUL JONES ARENA RECORDS

## VIRGINIA PLAYERS

THOMA T EALENO	
Points:	
Most 1st Half Points:	
Most 2nd Half Points:	
Rebounds:	
Field Goals:	
Field Goal Attempts:	
Field Goal Pct.:	
3-Point Field Goals:	
3-Point FG Attempts:	
	12, Sean Singletary vs. Georgia Tech, 2/24/07
3-Point FG Pct.:	1.000 (5-5), Malcolm Brogdon vs. Boston College, 2/3/16
1	1.000 (5-5), Justin Anderson vs. Tennessee State, 11/25/14
	1.000 (4-4), De'Andre Hunter vs. Coppin State, 11/16/18
	1.000 (4-4), London Perrantes vs. Miami, 2/26/14
	1.000 (4-4), Joe Harris vs. Hampton, 11/26/13
Free Throws Made:	
	14, Sylven Landesberg vs. Florida State, 1/24/09
Free Throw Attempts:	
FT Pct.:	.000 (14-14), Sylven Landesberg vs. Florida State, 1/24/09
	1.000 (12-12), Malcolm Brogdon vs. Villanova, 12/19/15
Assists:	
Steals:	
Blocks:	

### VIRGINIA TEAM Most Points:

THOMA TEAM	
Most Points:	108 vs. Gonzaga, 1/3/07
Fewest Points:	
Most 1st Half:	60 vs. Gonzaga, 1/3/07
Fewest 1st Half:	15 vs. Iowa State, 12/30/10
Most 2nd Half:	
Fewest 2nd Half:	
Rebounds:	54 vs. UMES, 11/26/06
Field Goals:	
Field Goal Attempts:	82 vs. UNC, 1/15/09
Field Goal Pct.:	
3-Pt. FG:	18 vs. Gonzaga, 1/3/07
3-Pt. FG Attempts:	
3-Point FG Pct.:	727 (8-11) vs. North Texas, 11/20/12
Free Throws:	
FT Attempted:	
Fewest FT Attempted:	0 vs. Wisconsin, 11/27/17
Free Throw Pct.:	1.000 (19-19) vs. Winthrop, 11/15/11
Assists:	
	24 vs. VMI, 11/16/08
Steals:	
Blocks:	
Most Turnovers:	
	21 vs. Hampton, 12/19/07
Fewest Turnovers:	

## MISCELLANEOUS

Biggest Comeback:	19 points vs. Arizona, 11/12/06
Biggest Lead Given up in a Loss:	14 points vs. Bradley, 3/26/08
Largest Lead:	
	57 points vs. Grambling State, 11/22/16
Biggest Deficit:	
Largest Margin of Victory:	
	56 points vs. Grambling State, 11/22/16
Largest Margin of Defeat:	
Overtime Games (Record): 12 (6-6)	; Last: 71-64 win vs. Kent State, 12/4/20

## **OPPONENT PLAYERS**

Points:	
Most 1st Half Points: .	19, DeWayne Jackson, Morgan State, 12/19/12
Most 2nd Half Points: .	28, Talor Battle, Penn State, 11/30/09
Rebounds:	
Field Goals:	
Field Goal Attempts:	
Field Goal Pct.:	
	15, Malcolm Delaney, Virginia Tech, 2/19/11
	15, Tyler Hansbrough, North Carolina, 1/15/09
	17, Tyler Hansbrough, North Carolina, 1/15/09
FT Pct.:	1.000 (8-8), Tyrese Rice, Boston College, 2/4/09
	1.000 (8-8), Sean Mosley, Maryland, 3/6/10
	1.000 (7-7), Roy Devyn Marble, Iowa, 3/27/13
	11, Cliff Hammonds, Clemson, 2/7/08
	6, Jose Alvarado, Georgia Tech, 1/23/21
Blocks:	6, 2x, last by Gueye Mouhamadou, Stony Brook, 12/18/19

## **OPPONENT TEAM**

Most Points:	7, VMI, 11/16/08
Fewest Points:	, Maine, 11/27/19
Most 1st Half:	Carolina, 1/15/09
Fewest 1st Half:	Harvard, 12/21/14
Most 2nd Half:	
Fewest 2nd Half:	
Rebounds:	
Field Goals:	
Field Goal Attempts:	
Field Goal Pct.:	
3-Pt. FG:	
3-Pt. FG Attempts:	
3-Point FG Pct	
Free Throws:	
FT Attempted:	- · ·
Free Throw Pct.:	
Assists:	, , , ,
Steals:	
Blocks:	
	Carolina, 1/15/09
Most Turnovers:	, , ,
Fewest Turnovers:	

## **RECORD AT JOHN PAUL JONES ARENA**

## LONGEST WINNING STREAKS

24 games from 2/7/15 vs. Louisville through 11/30/16 vs. Ohio State 21 games from 12/21/13 vs. Northern Iowa through 1/22/15 vs. Georgia Tech

## LONGEST ACC WINNING STREAK

21 games from 1/6/13 vs. North Carolina through 1/22/15 vs. Georgia Tech

## LONGEST LOSING STREAK

4 games from 2/6/10 vs. Wake Forest through 3/6/10 vs. Maryland



## **KIHEI CLARK**

Guard • 5-9 • 160 Junior Woodland Hills, Calif. • Taft Charter

## 2020-21 HIGHLIGHTS

All-ACC honorable mention

- Named to Naismith Defensive Player of the Year Watch List
- All-ACC Preseason Second Team
- Bob Cousy Award Watch List
- Scored 14 points, going 9-for-12 from the free throw line, vs. Kent State (12/4/20)
- Scored six points, dished out four assists and had a steal vs. William & Mary (12/22/20)
- Had 19 points and added four assists vs. Gonzaga (12/26/20)
- Tied season high with 19 points, five assists and three rebounds at Notre Dame (12/30/20)
- Scored 10 points and played all 40 minutes vs. Wake Forest (1/6/21)
- Scored 12 points with three rebounds and three assists at Boston College (1/9/21)
- Had 12 points and six assists vs. Notre Dame (1/13/21) • Finished with 12 points and five assists at Clemson (1/16/21)
- Made game-winning basket and had eight assists vs. Georgia Tech (1/23/21)
- Dished out season-high nine assists vs. Syracuse (1/25/21)
- Scored 11 points, hitting a season high three 3-pointers, at Virginia Tech (1/30/21)
- Had 11 points and eight assists vs. Pitt (2/6/21)
- Scored 14 points, matched a career high with four 3-point-
- ers, and had six assists at Georgia Tech (2/10/21)
- Had 15 points and season-high three steals at Duke
- (2/20/21)
- Scored 11 points with seven assists vs. NC State (2/24/21)

2020-2	1 G	AN	ЛE	- <b>B</b> `	Y-(	GΑ	N	1E					
Opponent	GP-GS		3FG	FT		Reb	A	TO		Stl	PF	Min	Pts
Towson	1-1	3-6	0-0	1-1	0-0	0	3	1	0	0	1	26	7
San Francisco	2-2	1-5	0-2	7-10	0-2	2	2	3	0	1	2	32	9
Saint Francis	3-2	0-2	0-1	0-0	0-0	0	3	3	0	0	2	15	0
Kent State	4-2	2-4	1-1	9-12	0-1	1	3	1	0	0	1	38	14
William & Mary	5-3	3-6	0-1	0-0	2-2	2	4	1	0	2	1	34	6
Gonzaga	6-4	7-14	1-3	4-4	0-2	2	4	6	0	0	1	33	19
Notre Dame	7-5	7-12	2-4	3-6	0-3	3	5	0	0	0	0	38	19
Wake Forest	8-6	5-8	0-1	0-0	0-1	1	3	3	0	2	2	40	10
Boston College	9-7	6-8	0-0	0-0	0-3	3	3	1	0	0	0	40	12
Notre Dame	10-8	5-11	1-3	1-1	0-1	1	6	1	0	0	2	37	12
Clemson	11-9	5-7	0-2	2-2	0-0	0	5	0	0	1	0	27	12
Georgia Tech	12-10	1-10	0-3	0-0	1-2	3	8	3	0	0	1	33	2
Syracuse	13-11	2-6	0-1	0-0	1-3	4	9	2	0	2	0	36	4
Virginia Tech	14-12	4-13	3-6	0-0	1-1	2	0	2	0	1	0	34	11
NC State	15-13	2-3	1-2	3-4	0-2	2	6	3	0	2	3	36	8
Pitt	16-14	4-12	1-6	2-2	0-1	1	8	4	0	0	3	37	11
Georgia Tech	17-15	5-13	4-8	0-0	1-2	3	6	1	0	0	1	38	14
North Carolina	18-16	2-8	0-3	2-4	0-2	2	5	4	0	0	1	34	6
Florida State	19-17	5-7	0-0	2-5	0-3	3	4	3	0	1	0	37	12
Duke	20-18	5-15	2-4	3-3	1-3	4	2	3	0	3	1	38	15
NC State	21-19	2-7	1-1	6-6	0-3	3	7	3	0	0	4	39	11
Miami	22-20	1-4	0-0	0-0	0-3	3	5	1	0	1	1	28	2
Louisville	23-21	1-7	0-1	0-0	0-1	1	3	2	0	1	3	32	2

## **CAREER HIGHS**

Points	23 at Louisville (2/8/20)
FGs	8 at Louisville (2/8/20)
3FGs	4, 2x - last at Georgia Tech (2/10/21)
FTs	9 vs. Kent State (12/4/20)
Rebounds	11 at Syracuse (11/6/19)
Assists	13 vs. Navy (12/29/19)
Turnovers	9 at Florida State (1/15/20)
Blocks	1, 3x - last at Purdue (12/4/19)
Steals	3, 7x - last at Duke (2/20/21)
Minutes	45, 2x - last vs. Notre Dame (2/11/20)

Points	19, 2x - last at Notre Dame (12/30/20)
FGs	7, 2x - last at Notre Dame (12/30/20)
3FGs	4 at Georgia Tech (2/10/21)
FTs	9 vs. Kent State (12/4/20)
Rebounds	4 vs. Syracuse (1/25/21)
Assists	9 vs. Syracuse (1/25/21)
Turnovers	6 vs. Gonzaga (12/26/20)
Blocks	-
Steals	3 at Duke (2/20/21)
Minutes	40, 2x - last at Boston College (1/9/21)

CAREE	CAREER STATISTICS															
Year	G-GS	Min-Avg.	FG-FGA	Pct.	3FG-3FGA	Pct.	FT-FTA	Pct.	Off-Def.	Reb-Avg.	PF-DQ	Ast	то	Blk	Stl	Pts-Avg
2018-19	38-20	1018-26.8	55-157	.350	29-85	.341	33-40	.825	16-73	89-2.3	52-0	97	39	0	28	172-4.5
2019-20	30-30	114-37.1	105-280	.375	36-96	.375	78-89	.876	11-114	125-4.2	54-0	177	105	3	37	324-10.8
2020-21	23-21	782-34.0	78-188	.415	17-53	.321	45-60	.750	5-41	46-2.0	30-0	104	51	0	17	218-9.5
TOTAL	91-71	2914-32.0	238-625	.381	82-234	.350	156-189	.825	32-228	260-2.9	136-0	377	195	3	82	714-7.8
		CTATICTIC	-													

CAREER ACC STATISTICS																
Year	G-GS	Min-Avg.	FG-FGA	Pct.	3FG-3FGA	Pct.	FT-FTA	Pct.	Off-Def.	Reb-Avg.	PF-DQ	Ast	то	Blk	Stl	Pts-Avg
2018-19	18-8	433-24.1	21-62	.339	13-35	.371	7-9	.778	7-30	37-2.1	19-0	38	16	0	11	62-3.4
2019-20	20-20	764-38.2	74-199	.372	22-63	.349	62-72	.861	7-77	84-4.2	36-0	118	74	0	30	232-11.6
2020-21	17-17	604-35.5	62-151	.411	15-45	.333	24-33	.727	5-34	39-2.3	22-0	85	36	0	14	163-9.6
TOTAL	55-45	1801-32.7	157-412	.381	50-143	.350	93-114	.816	19-141	160-2.9	77-0	241	126	0	55	457-8.3

CAREE	CAREER ACC TOURNAMENT STATISTICS															
Year	G-GS	Min-Avg.	FG-FGA	Pct.	3FG-3FGA	Pct.	FT-FTA	Pct.	Off-Def.	Reb-Avg.	PF-DQ	Ast	то	Blk	Stl	Pts-Avg
2018-19	2-2	54-27.0	4-10	.400	1-5	.200	2-2	1.000	1-7	8-4.0	5-0	4	1	0	1	11-5.5
TOTAL	2-2	54-27.0	4-10	.400	1-5	.200	2-2	1.000	1-7	8-4.0	5-0	4	1	0	1	11-5.5



## **2 REECE BEEKMAN**

Guard • 6-3 • 174 Freshman Baton Rouge, La. • Scotlandville Magnet

## 2020-21 HIGHLIGHTS

• Made collegiate debut against Towson (11/25/20)

- Scored 11 points vs. San Francisco (11/27/20)
- Made first career start and tallied four assists and three steals vs. Saint Francis (12/1/20)
- Scored six points with four assists vs. William & Mary (12/22/20)
- Recorded career-highs in points (12) and steals (5) vs. Wake Forest (1/6/21)

• Scored seven points with three steals, three assists and four rebounds vs. Notre Dame (1/13/21)

• Had eight points with career highs in rebounds (5) and assists (6) at Clemson (1/16/21)

• Scored 10 points with five rebounds and five assists vs. Syracuse (1/25/21)

 $\bullet$  Had eight points, five rebounds and two blocks at NC State (2/3/21)

• Tallied seven points and matched career highs in rebounds (5) and blocks (2) at Georgia Tech (2/10/21)

• Recorded career highs in rebounds (8) and assists (7) vs. North Carolina (2/13/21)

• Scored six points with four assists and no turnovers at Louisville (3/6/21)

2020-2	1 G	A٢	ИE	- <b>B</b> `	Y-(	GΑ	N	1E					
Opponent	GP-GS	FG	3FG	FT	0-D	Reb	A	T0	Blk	Stl	PF	Min	Pts
Towson	1-0	1-3	1-1	0-0	0-2	2	2	0	0	2	1	20	3
San Francisco	2-0	5-6	1-1	0-0	0-4	4	0	0	1	0	4	27	11
Saint Francis	3-1	1-3	0-1	0-0	0-2	2	4	0	0	3	0	22	2
Kent State	4-2	2-4	0-2	0-0	0-3	3	0	2	0	2	2	31	4
William & Mary	5-2	3-6	0-1	0-0	0-2	2	4	0	0	1	0	11	6
Gonzaga	6-3	1-2	1-1	0-2	0-2	2	4	3	0	0	2	29	3
Notre Dame	7-3	0-2	0-1	0-0	0-1	1	0	1	0	1	1	13	0
Wake Forest	8-4	4-8	1-3	3-4	0-1	1	3	2	0	5	0	37	12
Boston College	9-5	0-4	0-2	4-4	0-3	3	3	0	0	0	1	37	4
Notre Dame	10-6	2-5	1-2	2-2	1-3	4	3	2	0	3	4	36	7
Clemson	11-7	4-7	0-1	0-0	1-4	5	6	1	0	2	0	29	8
Georgia Tech	12-8	2-5	0-0	2-2	0-5	5	3	1	1	1	2	39	6
Syracuse	13-9	2-3	1-1	5-6	1-4	5	5	2	0	2	1	34	10
Virginia Tech	14-10	0-5	0-3	1-2	0-1	1	3	1	0	0	1	33	1
NC State	15-11	2-3	0-0	4-5	0-5	5	1	3	2	0	0	37	8
Pitt	16-12	1-4	1-2	1-2	0-0	0	2	0	0	2	3	27	4
Georgia Tech	17-13	3-7	1-3	0-0	0-5	5	2	4	2	0	1	24	7
North Carolina	18-14	0-3	0-1	1-2	0-8	8	7	1	1	1	2	32	1
Florida State	19-15	0-4	0-1	0-0	0-2	2	3	0	1	0	1	30	0
Duke	20-16	0-1	0-1	0-0	0-1	1	2	2	0	1	3	20	0
NC State	21-17	1-5	0-2	0-0	0-2	2	3	2	0	1	2	30	2
Miami	22-17	2-3	0-0	0-0	0-0	0	4	0	0	0	1	28	4
Louisville	23-18	2-4	0-1	2-2	0-3	3	4	0	0	0	2	37	6

## **CAREER/SEASON HIGHS**

Points	12 vs. Wake Forest (1/6/21)
FGs	5 vs. San Francisco (11/27/20)
3FGs	1, 6x - last at Georgia Tech (2/10/21)
FTs	5 vs. Syracuse (1/25/21)
Rebounds	8 vs. North Carolina (2/13/21)
Assists	7 vs. North Carolina (2/13/21)
Turnovers	4 at Georgia Tech (2/10/21)
Blocks	2, 2x - last at Georgia Tech (2/10/21)
Steals	5 vs. Wake Forest (1/6/21)
Minutes	39 vs. Georgia Tech (1/23/21)

CAREE	CAREER STATISTICS															
Year	G-GS	Min-Avg.	FG-FGA	Pct.	3FG-3FGA	Pct.	FT-FTA	Pct.	Off-Def.	Reb-Avg.	PF-DQ	Ast	то	Blk	Stl	Pts-Avg
2020-21	23-18	663-28.8	38-97	.392	8-31	.258	25-33	.758	3-63	66-2.9	34-0	68	27	8	27	109-4.7
TOTAL	23-18	663-28.8	38-97	.392	8-31	.258	25-33	.758	3-63	66-2.9	34-0	68	27	8	27	109-4.7
CAREE	CAREER ACC STATISTICS															
Year	C CC	NA1 A		-												
rear	G-GS	Min-Avg.	FG-FGA	Pct.	3FG-3FGA	Pct.	FT-FTA	Pct.	Off-Def.	Reb-Avg.	PF-DQ	Ast	то	Blk	Stl	Pts-Avg
2020-21	17-15	523-30.8	<b>FG-FGA</b> 25-73	Pct. .342	<b>3FG-3FGA</b> 5-24	Pct. .208	<b>FT-FTA</b> 25-31	<b>Pct.</b> .806	<b>Off-Def.</b> 3-48	Reb-Avg. 51-3.0	<b>PF-DQ</b> 25-0	<b>Ast</b> 54	<b>TO</b> 22	<b>Blk</b> 7	<u>Stl</u> 19	Pts-Avg 80-4.7



## **4** JUSTIN MCKOY

Forward • 6-8 • 221 Sophomore Cary, N.C. • Panther Creek

## 2020-21 HIGHLIGHTS

All-ACC Academic Team

- Scored career-high 11 points and career-best six rebounds against San Francisco (11/27/20)
- Picked up career-high two steals vs. Saint Francis
- (12/1/20)
- Had five points vs. Gonzaga (12/26/20)
- Scored six points and matched career high with six rebounds at Notre Dame (12/30/20)
- Had six points and five rebounds off the bench vs. Wake Forest (1/6/21)
- Scored five points in six minutes at Florida State (2/15/21) • Tallied four points and three rebounds vs. NC State

(2/24/21)

 Had eight points, six rebounds and two steals vs. Miami (3/1/21) · Scored four points and matched season-high with six rebounds at Louisville (3/6/21)

2020-2	1 G	A٨	ΛE·	- <b>B</b> `	Y-(	GΑ	N	1E					
Opponent	GP-GS	FG	3FG	FT	0-D	Reb	A	T0	Blk	Stl	PF	Min	Pts
Towson	1-1	1-4	0-0	0-0	0-5	5	3	0	0	0	0	22	2
San Francisco	2-2	4-8	1-2	2-2	0-6	6	1	1	0	0	1	18	11
Saint Francis	3-3	2-3	0-0	3-3	1-1	2	1	2	0	2	1	19	7
Kent State	4-4	0-1	0-0	0-0	0-2	2	1	1	0	0	2	11	0
William & Mary	5-4	1-3	0-2	1-2	0-1	1	1	0	0	0	1	7	3
Gonzaga	6-4	1-2	1-2	2-2	0-2	2	0	0	0	0	0	8	5
Notre Dame	7-4	3-5	0-1	0-0	3-3	6	1	0	0	0	4	10	6
Wake Forest	8-4	3-4	0-0	0-0	2-3	5	0	0	0	0	2	14	6
Boston College	9-4	1-5	0-0	0-0	1-3	4	0	0	0	0	2	9	2
Notre Dame	DNP												
Clemson	10-4	0-2	0-0	0-0	1-0	1	0	0	0	0	0	5	0
Georgia Tech	DNP												
Syracuse	11-4	0-0	0-0	0-0	0-0	0	0	0	0	0	0	2	0
Virginia Tech	12-4	1-1	0-0	0-0	0-2	2	0	0	0	0	1	4	2
NC State	13-4	0-0	0-0	0-0	0-1	1	0	0	0	0	0	2	0
Pltt	DNP												
Georgia Tech	DNP												
North Carolina	DNP												
Florida State	14-4	2-4	1-1	0-0	2-0	2	0	0	0	0	0	6	5
Duke	15-4	0-0	0-0	0-0	0-2	2	0	2	0	0	2	8	0
NC State	16-4	2-3	0-0	0-0	3-0	3	1	0	0	0	1	16	4
Miami	17-4	4-8	0-1	0-1	1-5	6	0	1	0	2	0	21	8
Louisville	18-4	2-4	0-0	0-0	2-4	6	0	0	0	0	0	19	4

## **CAREER HIGHS**

Points	11 vs. San Francisco (11/27/20)
FGs	4, 2x - last vs. Miami (3/1/21)
3FGs	1, 2x - last vs. Gonzaga (12/26/20)
FTs	3 vs. Saint Francis (12/1/20)
Rebounds	6, 3x - last vs. Miami (3/1/21)
Assists	3 vs. Towson (11/25/20)
Turnovers	2 vs. Saint Francis (12/1/20)
Blocks	1 vs. Vermont (11/19/19)
Steals	2, 2x - last vs. Miami (3/1/21)
Minutes	22 vs. Towson (11/25/20)

## **SEASON HIGHS**

Points	11 vs. San Francisco (11/27/20)
FGs	4, 2x - last vs. Miami (3/1/21)
3FGs	1, 3x - last at Florida State (2/15/21)
FTs	3 vs. Saint Francis (12/1/20)
Rebounds	6, 4x - last at Louisville (3/6/21)
Assists	3 vs. Towson (11/25/20)
Turnovers	2 vs. Saint Francis (12/1/20)
Blocks	1 vs. Vermont (11/19/19)
lanorens	

CAREE	R STAT	ISTICS														
Year	G-GS	Min-Avg.	FG-FGA	Pct.	3FG-3FGA	Pct.	FT-FTA	Pct.	Off-Def.	Reb-Avg.	PF-DQ	Ast	то	Blk	Stl	Pts-Avg
2019-20	14-0	103-7.4	5-13	.385	0-0	.000	4-6	.667	5-10	15-1.1	11-0	1	3	1	1	14-1.0
2020-21	18-4	201-11.2	27-57	.474	3-9	.333	8-10	.800	16-40	56-3.1	17-0	9	7	0	4	65-3.6
TOTAL	32-4	304-9.5	32-70	.457	3-9	.333	12-16	.750	21-50	71-2.2	28-0	10	10	1	5	79-2.5
CAREE	R ACC S	STATISTICS	:													
Year	G-GS	Min-Avg.	, FG-FGA	Pct.	3FG-3FGA	Pct.	FT-FTA	Pct.	Off-Def.	Reb-Avg.	PF-DQ	Ast	то	Blk	Stl	Pts-Avg
<u>Year</u> 2019-20				<b>Pct.</b> .000	<b>3FG-3FGA</b> 0-0	<b>Pct.</b> .000	<b>FT-FTA</b> 4-6	<b>Pct.</b> .667	<b>Off-Def.</b> 4-3	<b>Reb-Avg.</b> 7-1.2	<b>PF-DQ</b> 6-0	<b>Ast</b> 1	<b>TO</b>	<b>Bik</b> 0	<b>Stl</b> 1	<b>Pts-Avg</b> 4-0.7
	G-GS	Min-Avg.	FG-FGA									<b>Ast</b> 1 2	<b>TO</b> 1 3	<b>Bik</b> 0 0	<b>Stl</b> 1 2	



# **O SAM HAUSER**

Forward • 6-8 • 218 Redshirt Senior Stevens Point, Wis. • SPASH/Marquette

## 2020-21 HIGHLIGHTS

- Julius Erving Award Finalist
- All-ACC First Team
- All-ACC Academic Team
- Wooden Midseason Watch List
- Naismith, Wooden and NABC National Player of the Watch List
- All-ACC Preseason First Team
- Named ACC Player of the Week (Feb. 8)
- Scored season-high 19 points in UVA debut vs. Towson (11/25/20)
- $\bullet$  Tied for team-high with 18 points, added seven rebounds and four assists vs. Kent State (12/4/20)
- Had first double-double (13 points, 10 rebounds) as a Cavalier and added four assists at Notre Dame (12/30/20)

• Recorded second-straight double-double with team-high 16 points and 11 rebounds vs. Wake Forest (1/6/21)

- Had third consecutive double-double with 17 points and 10 rebounds at Boston College (1/9/21)
- Scored 15 points with team-high nine rebounds vs. Notre Dame (1/13/21)
- Scored 22 points with four 3-pointers and had team-high six rebounds vs. Georgia Tech (1/23/21)
- Matched career high with seven 3-pointers for 21 points vs. Syracuse (1/25/21)

• Scored 18 points, making 6-of-6 free throws, at NC State (2/3/21)

• Had season-high 23 points, going 8-for-9 from the floor, and added six rebounds vs. Pitt (2/6/21)

• Recorded team-high 10 rebounds, adding eight points and season-high five assists at Georgia Tech (2/10/21)

• Scored 17 points, going 4-for-6 beyond the arc, vs. North Carolina (2/13/21)

Scored 19 points with eight rebounds at Duke (2/20/21)

Had 21 points, making five 5-pointers, vs. NC State (2/24/21)
 Einiched with 18 points div reheards and two blocks vs. Main

• Finished with 18 points, six rebounds and two blocks vs. Maimi (3/1/21)

• Scored season-high 24 points with eight rebounds and two blocks at Louisville (3/6/21)

2020-2	1 G	A	ΛE	-B	Y-(	GΑ	N	1E					
Opponent	GP-GS	FG	3FG	FT	0-D	Reb	А	T0	Blk	Stl	PF	Min	Pts
Towson	1-1	7-9	3-3	2-2	4-4	8	3	2	0	0	0	26	19
San Francisco	2-2	5-11	0-3	0-0	0-6	6	0	3	1	0	1	34	10
Saint Francis	3-3	5-7	1-3	0-0	0-6	6	0	0	0	0	1	18	11
Kent State	4-4	7-14	3-7	1-2	2-5	7	4	2	1	0	1	41	18
William & Mary	5-5	3-7	3-7	0-0	1-2	3	2	1	0	0	0	35	9
Gonzaga	6-6	3-11	0-4	4-4	1-4	5	1	1	0	1	1	33	10
Notre Dame	7-7	5-13	3-8	0-0	2-8	10	4	1	0	0	1	38	13
Wake Forest	8-8	7-13	1-6	1-2	1-10	11	3	0	0	1	0	35	16
Boston College	9-9	7-16	2-6	1-2	2-8	10	1	2	0	2	2	36	17
Notre Dame	10-10	6-13	1-4	2-2	0-9	9	1	0	0	0	2	36	15
Clemson	11-11	5-7	4-5	0-0	0-8	8	2	2	1	1	0	29	14
Georgia Tech	12-12	9-12	4-5	0-1	0-6	6	0	2	1	1	1	35	22
Syracuse	13-13	7-16	7-13	0-0	1-6	7	3	1	1	1	3	38	21
Virginia Tech	14-14	4-10	2-7	0-0	2-3	5	1	0	0	1	3	34	10
NC State	15-15	5-11	2-6	6-6	2-3	5	1	1	0	0	2	38	18
Pitt	16-16	8-9	3-4	4-4	0-6	6	1	1	0	0	2	38	23
Georgia Tech	17-17	4-7	0-1	0-0	0-10	10	5	1	0	1	1	40	8
North Carolina	18-18	5-14	4-6	3-4	2-3	5	2	1	0	1	1	36	17
Florida State	19-19	3-7	2-5	3-3	0-5	5	0	2	0	1	3	30	11
Duke	20-20	7-11	3-5	2-2	1-7	8	3	1	0	1	1	36	19
NC State	21-21	7-16	5-11	2-2	0-2	2	0	0	0	0	3	37	21
Miami	22-22	7-13	4-9	0-0	0-6	6	1	0	2	1	1	32	18
Louisville	23-23	9-14	2-5	4-4	0-8	8	1	1	2	0	4	30	24

## **CAREER HIGHS**

Points	31 at Georgetown (1/15/19)*
FGs	11 at Butler (1/12/18)*
3FGs	7, 3x - last vs. Syracuse (1/25/21)
FTs	7 at Georgetown (1/15/19)*
Rebounds	14 vs. Wisconsin (12/8/18)*
Assists	8 vs. Xavier (12/27/17)*
Turnovers	4, 2x - last vs. VCU (11/20/17)*
Blocks	3, 2x - last vs. Xavier (2/18/17)*
Steals	4, 2x - last vs. Georgetown (3/9/19)*
Minutes	42, 2x - last at Creighton (1/9/19)*
*at Marquette	

Points	24 at Louisville (3/6/21)
FGs	9, 2x - last at Louisville (3/6/21)
3FGs	7 vs. Syracuse (1/25/21)
FTs	6 at NC State (2/3/21)
Rebounds	11 vs. Wake Forest (1/6/21)
Assists	5 at Georgia Tech (2/10/21)
Turnovers	3 vs. San Francisco (11/27/20)
Blocks	2, 2x - last at Louisville (3/6/21)
Steals	2 at Boston College (1/9/21)
Minutes	41 vs. Kent State (12/4/20)

CAREE	CAREER STATISTICS															
Year	G-GS	Min-Avg.	FG-FGA	Pct.	3FG-3FGA	Pct.	FT-FTA	Pct.	Off-Def.	Reb-Avg.	PF-DQ	Ast	то	Blk	Sti	Pts-Avg
2016-17	32-28	847-26.5	97-205	.473	63-139	.453	24-29	.828	29-130	159-5.0	80-4	42	22	19	25	281-8.8
2017-18	35-35	1141-32.6	174-349	.499	95-195	.487	51-61	.836	35-165	200-5.7	73-1	100	42	16	35	494-14.1
2018-19	34-34	1137-33.4	173-377	.459	88-219	.402	73-79	.924	35-210	245-7.2	70-1	82	46	18	22	507-14.9
2020-21	23-23	785-34.1	135-261	.517	59-133	.444	35-40	.875	21-135	156-6.8	34-0	39	25	9	13	364-15.8
TOTAL	124-120	3910-31.5	578-1192	.485	305-686	.445	183-209	.876	120-640	760-6.1	257-6	263	135	62	95	1646-13.3
CAREE	CAREER ACC STATISTICS															
Year G-GS Min-Avg. FG-FGA Pct. 3FG-3FGA Pct. FT-FTA Pct. Off-Def. Reb-Avg. PF-DQ Ast TO Blk Stl Pts-Avg															Pts-Avg	
2020-21	17-17	598-35.2	105-202	.520	49-106	.462	28-32	.875	13-108	121-7.1	30-0	29	16	7	12	287-16.9
TOTAL	17-17	598-35.2	105-202	.520	49-106	.462	28-32	.875	13-108	121-7.1	30-0	29	16	7	12	287-16.9



## **13 CASEY MORSELL**

Guard • 6-3 • 195 Sophomore Fort Washington, Md. • St. John's College

## 2020-21 HIGHLIGHTS

• Scored five points in season-opener vs. Towson (11/25/20)

• Had seven points vs. Saint Francis (12/1/20) Scored six points with one block and one steal vs. William & Mary (12/22/20)

• Had eight points vs. Gonzaga (12/26/20)

 Scored six points with two steals in a season-high 27 minutes at Notre Dame (12/30/20)

 Scored season-high 15 points, going 3-of-3 from 3-point range, with four rebounds vs. Notre Dame (1/13/21) • Had nine points and matched season-high with four

rebounds in season-high 28 mintues vs. Georgia Tech (1/23/21)

 Scored seven points in seven minutes vs. Syracuse (1/25/21)

• Had seven points with two assists at Duke (2/20/21)

Opponent	<b>GP-GS</b>	FG	3FG	FT	0-D	Reb	Α	T0	Blk	Stl	PF	Min	Pts
Towson	1-1	2-6	1-3	0-0	2-2	4	2	0	0	2	1	18	5
San Francisco	2-2	2-5	0-0	0-0	1-0	1	0	1	1	0	0	13	4
Saint Francis	3-2	3-6	1-3	0-0	0-0	0	2	1	0	0	1	15	7
Kent State	4-2	1-2	0-0	2-2	0-0	0	1	0	0	0	1	11	4
William & Mary	5-2	3-6	0-2	0-0	0-2	2	0	1	1	1	0	14	6
Gonzaga	6-2	3-6	0-3	2-2	0-1	1	0	2	0	0	2	18	8
Notre Dame	7-3	2-9	1-3	1-2	0-2	2	1	0	1	2	3	27	6
Wake Forest	DNP												
Boston College	DNP												
Notre Dame	8-3	6-7	3-3	0-0	0-4	4	0	0	0	0	2	24	15
Clemson	9-3	2-5	1-3	0-0	1-0	1	0	0	0	0	0	22	5
Georgia Tech	10-3	4-8	1-3	0-0	0-4	4	1	0	0	0	2	28	9
Syracuse	11-3	3-5	1-3	0-0	0-2	2	0	1	0	0	0	7	7
Virginia Tech	12-3	2-7	0-4	0-0	0-1	1	2	0	0	1	1	25	4
NC State	13-3	0-3	0-0	0-0	0-0	0	1	2	0	1	1	12	0
Pitt	14-3	0-2	0-1	0-0	0-0	0	0	1	0	0	0	10	0
Georgia Tech	15-3	0-1	0-1	0-0	0-0	0	0	1	0	0	0	2	0
North Carolina	16-3	1-3	0-0	0-0	0-1	1	0	0	0	0	2	8	2
Florida State	17-3	1-3	0-1	1-2	1-1	2	2	1	0	0	3	12	3
Duke	18-3	3-8	0-0	1-3	0-2	2	2	1	1	0	2	26	7
NC State	19-3	0-3	0-1	0-0	0-1	1	0	0	0	1	0	11	0
Miami	20-3	1-4	0-1	0-0	0-0	0	0	0	1	0	0	15	2
Louisville	21-3	0-2	0-1	0-0	0-0	0	0	0	0	0	0	3	0

## **CAREER HIGHS**

Points	19 vs. Arizona St. (11/24/19)
FGs	7 vs. Arizona St. (11/24/19)
3FGs	3 vs. Notre Dame (1/13/21)
FTs	4 vs. Arizona St. (11/24/19)
Rebounds	6 vs. UMass (11/23/19)
Assists	3 vs. UMass (11/23/19)
Turnovers	3 at Purdue (12/4/19)
Blocks	1, 4x - last at Notre Dame (12/30/20)
Steals	3 at North Carolina (2/15/20)
Minutes	38, 2x - last vs. Arizona St. (11/24/19)

## **SEASON HIGHS**

Points	15 vs. Notre Dame (1/13/21)
FGs	6 vs. Notre Dame (1/13/21)
3FGs	3 vs. Notre Dame (1/13/21)
FTs	2, 2x - last vs. Gonzaga (12/26/20)
Rebounds	4, 3x - last vs. Georgia Tech (1/23/21)
Assists	2, 5x - last at Duke (2/20/21)
Turnovers	2 vs. Gonzaga (12/26/20)
Blocks	1, 5x - last vs. Miami (3/1/21)
Steals	2, 2x - last at Notre Dame (12/30/20)
Minutes	28 vs. Georgia Tech (1/23/21)

CAREER STATISTICS																
Year	G-GS	Min-Avg.	FG-FGA	Pct.	3FG-3FGA	Pct.	FT-FTA	Pct.	Off-Def.	Reb-Avg.	PF-DQ	Ast	то	Blk	Stl	Pts-Avg
2019-20	30-13	654-21.8	46-166	.277	15-85	.176	12-14	.857	8-43	51-1.7	49-0	22	26	5	18	119-4.0
2020-21	21-3	321-15.3	39-101	.386	9-36	.250	7-11	.636	5-23	28-1.3	21-0	14	12	5	8	94-4.5
TOTAL	51-16	975-19.1	85-267	.318	24-121	.198	19-25	.760	13-66	79-1.5	70-0	36	38	10	26	213-4.2

CAREE	CAREER ACC STATISTICS															
Year	G-GS	Min-Avg.	FG-FGA	Pct.	3FG-3FGA	Pct.	FT-FTA	Pct.	Off-Def.	Reb-Avg.	PF-DQ	Ast	то	Blk	Stl	Pts-Avg
2019-20	20-6	366-18.3	25-86	.291	9-42	.214	3-3	1.000	5-24	29-1.5	29-0	10	12	4	11	62-3.1
2020-21	15-1	232-15.5	25-70	.357	7-25	.280	3-7	.429	2-18	20-1.3	16-0	9	7	3	5	60-4.0
TOTAL	35-7	598-17.1	50-156	.321	16-67	.239	6-10	.600	7-42	49-1.4	45-0	19	19	7	16	122-3.5



# **21 KADIN SHEDRICK**

Forward • 6-11 • 216 Redshirt Freshman Raleigh, N.C. • Holly Springs

## 2020-21 HIGHLIGHTS

Had two blocks in collegiate debut vs. Towson (11/25/20)
 Scored career-high 12 points with career-best eight

rebounds vs. Saint Francis (12/1/20)

• Had 10 points and team-high seven rebounds vs. William & Mary (12/22/20)

• Grabbed four rebounds and had two assists vs. Gonzaga (12/26/20)

• Missed eight games due to illness

## 2020-21 GAME-BY-GAME

						91		<u>u -</u>					
Opponent	GP-GS	FG	3FG	FT	0-D	Reb	A	T0	Blk	Stl	PF	Min	Pts
Towson	1-0	1-2	0-0	0-0	0-0	0	1	0	2	1	1	10	2
San Francisco	2-0	0-3	0-1	0-0	1-2	3	0	0	1	0	1	8	0
Saint Francis	3-0	5-6	0-0	2-2	4-4	8	0	2	0	0	3	18	12
Kent State	4-0	0-0	0-0	0-2	0-0	0	0	1	0	0	1	6	0
William & Mary	5-0	3-6	0-0	4-5	5-2	7	0	2	1	0	1	16	10
Gonzaga	6-0	0-1	0-0	0-0	2-2	4	2	0	0	1	2	10	0
Notre Dame	7-0	1-1	0-0	0-0	0-1	1	0	1	0	0	0	4	2
Wake Forest	8-0	1-2	0-0	0-0	0-0	0	0	0	0	0	0	3	2
Boston College	DNP												
Notre Dame	DNP												
Clemson	DNP												
Georgia Tech	DNP												
Syracuse	DNP												
Virginia Tech	DNP												
NC State	DNP												
Pitt	DNP												
Georgia Tech	9-0	0-0	0-0	0-0	0-0	0	0	0	0	0	0	2	0
North Carolina	10-0	0-0	0-0	0-0	0-0	0	0	0	0	0	3	6	0
Florida State	11-0	0-0	0-0	0-0	0-1	1	0	0	0	0	2	5	0
Duke	DNP												
NC State	DNP												
Miami	DNP												
Louisville	DNP												

## **CAREER/SEASON HIGHS**

Points	12 vs. Saint Francis (12/1/20)
FGs	5 vs. Saint Francis (12/1/20)
3FGs	-
FTs	4 vs. William & Mary (12/22/20)
Rebounds	8 vs. Saint Francis (12/1/20)
Assists	2 vs. Gonzaga (12/26/20)
Turnovers	2, 2x - last vs. William & Mary (12/22/20)
Blocks	2 vs. Towson (11/25/20)
Steals	1, 2x - last vs. Gonzaga (12/26/20)
Minutes	18 vs. Saint Francis (12/1/20)

CAREE	R STAT	ISTICS														
Year	G-GS	Min-Avg.	FG-FGA	Pct.	3FG-3FGA	Pct.	FT-FTA	Pct.	Off-Def.	Reb-Avg.	PF-DQ	Ast	то	Blk	Stl	Pts-Avg
2020-21	11-0	88-8.0	11-21	.524	0-1	.000	6-9	.667	12-12	24-2.2	14-0	3	6	4	2	28-2.5
TOTAL	11-0	88-8.0	11-21	.524	0-1	.000	6-9	.667	12-12	24-2.2	14-0	3	6	4	2	28-2.5
CAREE	CAREER ACC STATISTICS															
Year	G-GS	Min-Avg.	FG-FGA	Pct.	3FG-3FGA	Pct.	FT-FTA	Pct.	Off-Def.	Reb-Avg.	PF-DQ	Ast	то	Blk	Stl	Pts-Avg
2020-21	5-0	20-4.0	2-3	.667	0-0	.000	0-0	.000	0-2	2-0.4	5-0	0	1	0	0	4-0.8
TOTAL	5-0	20-4.0	2-3	.667	0-0	.000	0-0	.000	0-2	2-0.4	5-0	0	1	0	0	4-0.8



# **22 FRANCISCO CAFFARO**

Center • 7-0 • 244 **Redshirt Sophomore** El Trebo, Santa Fe, Argentina • NBA Global Academy

## 2020-21 HIGHLIGHTS

• Played three minutes vs. Towson (11/25/20) and six minutes vs. Saint Francis (12/1/20)

 Scored two points with two rebounds vs. William & Mary (12/22/20)

• Had an assist vs. Gonzaga (12/26/20)

• Scored three points with one rebound and one assist vs. Notre Dame (1/13/21)

• Played in season-high 13 minutes at Clemson (1/16/21)

• Scored season-high four points with three rebounds vs. Georgia Tech (1/23/21)

• Grabbed two rebounds in three minutes vs. North Carolina (2/13/21)

• Had four points and three rebounds vs. Miami (3/1/21)

2020-2	1 G	A	ИE	- <b>B</b> `	Y-(	GΑ	N	1E					
Opponent	GP-GS		3FG	FT	-	Reb				Stl	PF	Min	Pts
Towson	1-0	0-0	0-0	0-0	0-1	1	0	0	0	0	0	3	0
San Francisco	DNP												
Saint Francis	2-0	0-1	0-0	0-0	0-0	0	0	0	0	0	2	6	0
Kent State	DNP												
William & Mary	3-0	0-0	0-0	2-2	1-1	2	0	0	0	0	1	4	2
Gonzaga	4-0	0-0	0-0	0-0	0-0	0	1	0	0	0	0	5	0
Notre Dame	DNP												
Wake Forest	DNP												
Boston College	5-0	0-0	0-0	0-0	0-0	0	0	0	0	0	1	3	0
Notre Dame	6-0	1-2	0-0	1-1	1-0	1	1	0	0	0	0	12	3
Clemson	7-0	1-1	0-0	0-0	2-0	2	0	3	0	0	4	13	2
Georgia Tech	8-0	1-1	0-0	2-2	2-1	3	0	0	0	0	0	9	4
Syracuse	9-0	1-2	0-0	0-1	1-1	2	0	0	0	0	0	8	2
Virginia Tech	10-0	0-0	0-0	0-0	0-2	2	0	2	0	0	3	5	0
NC State	11-0	0-0	0-0	0-0	0-0	0	0	0	0	0	0	5	0
Pitt	12-0	0-0	0-0	0-0	0-1	1	0	1	0	0	2	7	0
Georgia Tech	DNP												
North Carolina	13-0	0-0	0-0	1-2	1-1	2	0	0	0	0	1	3	1
Florida State	DNP												
Duke	14-0	0-0	0-0	0-0	0-0	0	0	0	0	0	0	2	0
NC State	15-0	1-3	0-0	0-0	0-1	1	0	0	1	0	1	15	2
Miami	16-0	1-2	0-0	2-2	1-2	3	0	0	0	0	0	8	4
Louisville	DNP												

## **CAREER HIGHS**

F

Points	10 vs. North Carolina (12/8/19)
FGs	4 vs. North Carolina (12/8/19)
3FGs	-
FTs	2, 4x - last vs. Georgia Tech (1/23/21)
Rebounds	7 vs. North Carolina (12/8/19)
Assists	1, 2x - last vs. Notre Dame (1/13/21)
Turnovers	3 at Clemson (1/16/21)
Blocks	1, 4x - last vs. NC State (2/24/21)
Steals	1, 2x - last vs. Maine (11/27/19)
Minutes	21 vs. North Carolina (12/8/19)

Points	4, 2x - last vs. Miami (3/1/21)
FGs	1, 4x - last vs. Miami (3/1/21)
3FGs	-
FTs	2, 3x - last vs. Miami (3/1/21)
Rebounds	3, 2x - last vs. Miami (3/1/21)
Assists	1, 2x - last vs. Notre Dame (1/13/21)
Turnovers	3 at Clemson (1/16/21)
Blocks	1 vs. NC State (2/24/21)
Steals	-
Minutes	13 at Clemson (1/16/21)

CAREE	R STAT	ISTICS														
Year	G-GS	Min-Avg.	FG-FGA	Pct.	3FG-3FGA	Pct.	FT-FTA	Pct.	Off-Def.	Reb-Avg.	PF-DQ	Ast	то	Blk	Stl	Pts-Avg
2019-20	20-2	152-7.6	9-17	.529	0-0	.000	10-15	.667	10-14	24-1.2	24-0	0	9	5	2	28-1.4
2020-21	16-0	108-6.8	6-12	.500	0-0	.000	8-10	.800	9-11	20-1.3	15-0	2	6	1	0	20-1.3
TOTAL	36-2	260-7.2	15-29	.517	0-0	.000	18-25	.720	19-25	44-1.2	39-0	2	15	6	2	48-1.3
CAREEI	R ACC S	STATISTICS	5													
Year	G-GS	Min-Avg.	FG-FGA	Pct.	3FG-3FGA	Pct.	FT-FTA	Pct.	Off-Def.	Reb-Avg.	PF-DQ	Ast	то	Blk	Stl	Pts-Avg
2019-20	14-0	105-7.5	8-14	.571	0-0	.000	9-13	.692	6-12	18-1.3	17-0	0	4	4	0	25-1.8
2020-21	12-0	90-7.5	6-11	.545	0-0	.000	6-8	.750	8-9	17-1.4	12-0	1	6	1	0	18-1.5
TOTAL	26-0	195-7.5	14-25	.560	0-0	.000	15-21	.714	14-21	35-1.3	29-0	1	10	5	0	43-1.7



2020-21

TOTAL

1-0

28-5

1-1.0

388-13.9

0-0

26-71

.000

.366

0-0

13-38

.000

.342

## **23 KODY STATTMANN**

Guard • 6-7 • 200

Junior Cairns, Australia • St. Augustine's College

## 2020-21 HIGHLIGHTS

Sidelined for 15 games due to non-COVID-19 related cardiac issue

- Scored eight points in 12 minutes vs. Towson (11/25/20)
- Dished out two assists vs. Saint Francis (12/1/20)

• Returned to lineup, recording one block at Florida State (2/15/21)

## 2020-21 GAME-BY-GAME

Opponent	GP-GS	FG	3FG	FT	0-D	Reb	A	T0	Blk	Stl	PF	Min	Pts
Towson	1-0	4-5	0-1	0-0	0-2	2	0	0	0	0	1	12	8
San Francisco	2-0	1-3	0-0	0-0	0-1	1	0	0	0	1	0	7	2
Saint Francis	3-0	2-4	0-1	0-0	0-4	4	2	0	0	0	0	14	4
Kent State	DNP												
William & Mary	DNP												
Gonzaga	DNP												
Notre Dame	DNP												
Wake Forest	DNP												
Boston College	DNP												
Notre Dame	DNP												
Clemson	DNP												
Georgia Tech	DNP												
Syracuse	DNP												
Virginia Tech	DNP												
NC State	DNP												
Pitt	DNP												
Georgia Tech	DNP												
North Carolina	DNP												
Florida State	4-0	0-0	0-0	0-0	0-0	0	0	0	1	0	0	1	0
Duke	DNP												
NC State	DNP												
Miami	DNP												
Louisville	DNP												

## **CAREER HIGHS**

Points	11 at Boston College (1/7/20)
FGs	5 at Boston College (1/7/20)
3FGs	2 vs. Boston College (2/19/20)
FTs	4, 3x - last vs. JMU (11/10/19)
Rebounds	8 vs. Virginia Tech (1/4/20)
Assists	4 vs. Syracuse (1/11/20)
Turnovers	2, 3x - last at Purdue (12/4/19)
Blocks	3 vs. Columbia (11/16/19)
Steals	3 at North Carolina (2/15/20)
Minutes	39 at Boston College (1/7/20)

## **SEASON HIGHS**

Points	8 vs. Towson (11/25/20)
FGs	4 vs. Towson (11/25/20)
3FGs	-
FTs	-
Rebounds	4 vs. Saint Francis (12/1/20)
Assists	2 vs. Saint Francis (12/1/20)
Turnovers	-
Blocks	1 at Florida State (2/15/21)
Steals	1 vs. Towson (11/25/20)
Minutes	14 vs. Saint Francis (12/1/20)

CAREE	R STAT	ISTICS														
Year	G-GS	Min-Avg.	FG-FGA	Pct.	3FG-3FGA	Pct.	FT-FTA	Pct.	Off-Def.	Reb-Avg.	PF-DQ	Ast	то	Blk	Stl	Pts-Avg
2018-19	18-0	73-4.1	9-21	.429	4-15	.267	8-9	.889	2-9	11-0.6	8-0	2	5	0	1	30-1.7
2019-20	24-10	514-21.4	33-98	.337	14-52	.269	6-9	.667	10-48	58-2.4	24-0	16	21	10	9	86-3.6
2020-21	4-0	34-8.5	7-12	.583	0-2	.000	0-0	.000	0-7	7-1.8	1-0	2	0	1	1	14-3.5
TOTAL	46-10	621-13.5	49-131	.374	18-69	.261	14-18	.778	12-64	76-1.7	33-0	20	26	11	11	130-2.8
CAREE	CAREER ACC STATISTICS															
Year	G-GS	Min-Avg.	FG-FGA	Pct.	3FG-3FGA	Pct.	FT-FTA	Pct.	Off-Def.	Reb-Avg.	PF-DQ	Ast	то	Blk	Stl	Pts-Avg
2018-19	9-0	28-3.1	2-5	.400	2-4	.500	0-1	.000	0-5	5-0.6	4-0	0	3	0	0	6-0.7
2019-20	18-5	359-19.9	24-66	.364	11-34	.324	1-2	.500	7-36	43-2.4	14-0	13	13	5	5	60-3.3

CAREEI	RACCI	OURNAM	ENT STA	TISTI	cs											
Year	G-GS	Min-Avg.	FG-FGA	Pct.	3FG-3FGA	Pct.	FT-FTA	Pct.	Off-Def.	Reb-Avg.	PF-DQ	Ast	то	Blk	Stl	Pts-Avg
2018-19	1-0	2-2.0	1-1	1.000	0-0	.000	0-0	.000	0-0	0-0.0	0-0	0	0	0	0	2-2.0
TOTAL	1-0	2-2.0	1-1	1.000	0-0	.000	0-0	.000	0-0	0-0.0	0-0	0	0	0	0	2-2.0

.000

.333

0-0

7-41

0-0.0

48-1.7

0-0

18-0

0

13

0

16

1

6

0 5 0-0.0

66-2.4

0-0

1-3



# **25 TREY MURPHY III**

Guard • 6-9 • 206

Junior Durham, N.C • Cary Academy/Rice

## 2020-21 HIGHLIGHTS

All-ACC Academic Team

• Scored team-high 21 points, going 6-for-8 from 3-point range, in UVA debut vs. Towson (11/25/20)

• Scored 10 points with season-high four rebounds vs. Saint Francis (12/1/20)

- Tallied season highs with two assists, one block and two steals vs. Kent State (12/4/20)
- Led team with 15 points, adding four rebounds and three assists, vs. William & Mary (12/22/20)

• Scored 15 points, going 4-for-6 from 3-point range, vs. Gonzaga (12/26/20)

• Had 13 points, hitting three 3-pointers, in career-high 38 minutes vs. Wake Forest (1/6/21)

• Scored 10 points with season-high four assists vs. Notre Dame (1/13/21)

• Shot 3-for-3 from 3-point range and 5-for-5 from the floor for 13 points at Clemson (1/16/21)

• Scored 16 points, hitting four 3-pointers, with seasonhighs in rebounds (7) and blocks (2) vs. Syracuse (1/25/21)

 Had 18 points, hitting 6-of-6 free throws, with five rebounds at NC State (2/3/21)

- Led team with 18 points and added five rebounds at Georgia Tech (2/10/21)
- Made 4-of-5 FGs for 12 points with one assist and two steals vs. North Carolina (2/13/21)
- Scored team-high 13 points at Florida State (2/15/21)
- Had 12 points, six rebounds and season-high three steals vs. Miami (3/1/21)
- Scored 17 points with six rebounds at Louisville (3/6/21)

2020-2	1 <b>G</b>	AN	٨E	- <b>B</b> `	Y-(	GΑ	N	1E					
Opponent	GP-GS	FG	3FG	FT	0-D	Reb	A	T0	Blk	Stl	PF	Min	Pts
Towson	1-0	7-9	6-8	1-1	0-3	3	0	2	0	1	1	17	21
San Francisco	2-0	0-6	0-1	4-4	0-1	1	0	0	0	1	1	25	4
Saint Francis	3-0	3-7	1-4	3-3	1-3	4	1	0	0	0	3	17	10
Kent State	4-0	2-4	1-2	3-4	2-2	4	2	0	1	2	1	19	8
William & Mary	5-1	6-9	3-6	0-1	1-3	4	3	0	0	0	1	32	15
Gonzaga	6-1	5-7	4-6	1-2	0-3	3	2	1	0	1	1	27	15
Notre Dame	7-2	2-5	1-4	0-0	1-3	4	1	0	1	0	1	31	5
Wake Forest	8-3	4-8	3-6	2-2	0-1	1	2	0	0	1	2	38	13
Boston College	9-4	3-9	2-6	0-0	0-4	4	0	1	1	0	3	38	8
Notre Dame	10-5	4-6	2-4	0-0	0-0	0	4	1	1	0	3	31	10
Clemson	11-6	5-5	3-3	0-0	0-3	3	1	0	0	0	1	20	13
Georgia Tech	12-7	1-4	1-3	0-0	0-1	1	0	0	0	0	1	25	3
Syracuse	13-8	6-14	4-10	0-0	0-7	7	2	2	2	1	2	31	16
Virginia Tech	14-9	3-7	2-5	2-2	1-5	6	1	1	0	1	3	34	10
NC State	15-10	5-8	2-3	6-6	1-4	5	0	1	0	0	3	34	18
Pitt	16-11	3-8	0-2	2-2	2-2	4	0	1	0	2	0	36	8
Georgia Tech	17-12	7-11	2-4	2-2	1-4	5	1	3	1	0	3	38	18
North Carolina	18-13	4-5	2-3	2-2	0-0	0	1	0	0	2	2	25	12
Florida State	19-14	5-10	3-7	0-0	1-4	5	3	1	0	0	1	32	13
Duke	20-15	2-2	0-0	0-0	0-2	2	1	0	1	1	0	36	4
NC State	21-16	1-5	0-4	0-0	0-1	1	2	2	0	0	5	19	2
Miami	22-17	3-9	2-5	4-4	1-5	6	2	2	0	3	1	29	12
Louisville	23-18	7-12	1-5	2-2	2-4	6	1	0	1	0	2	38	17

## **CAREER HIGHS**

Points	25 at Northwestern State (11/12/19)*
FGs	8, 3x - last vs. FIU (3/11/20)*
3FGs	6, 2x - last vs. Towson (11/25/20)
FTs	9 vs. UAB (1/26/19)*
Rebounds	10, 2x - last at North Texas (1/20/20)*
Assists	6 vs. FIU (1/11/20)*
Turnovers	3, 7x - last vs. Charlotte (2/15/20)*
Blocks	4 vs. Wayland Baptist (11/10/19)*
Steals	4 vs. Charlotte (2/15/20)*
Minutes	38, 2x - last at Boston College (1/9/21)
*at Rice	

Points	21 vs. Towson (11/25/20)
FGs	7, 3x - last at Louisville (3/6/21)
3FGs	6 vs. Towson (11/25/20)
FTs	6 at NC State (2/3/21)
Rebounds	7 vs. Syracuse (1/25/21)
Assists	4 vs. Notre Dame (1/13/21)
Turnovers	3 at Georgia Tech (2/10/21)
Blocks	2 vs. Syracuse (1/25/21)
Steals	3 vs. Miami (3/1/21)
Minutes	38, 4x - last at Louisville (3/6/21)

CAREE	R STAT	ISTICS														
Year	G-GS	Min-Avg.	FG-FGA	Pct.	3FG-3FGA	Pct.	FT-FTA	Pct.	Off-Def.	Reb-Avg.	PF-DQ	Ast	то	Blk	Stl	Pts-Avg
2018-19	32-1	660-20.6	84-190	.442	64-152	.421	37-51	.725	18-64	82-2.6	44-0	22	22	16	15	269-8.4
2019-20	29-23	875-30.2	131-302	.434	75-204	.368	61-74	.824	34-125	159-5.5	74-2	36	41	16	27	398-13.7
2020-21	23-18	672-29.2	88-170	.518	45-101	.446	34-37	.919	14-65	79-3.4	41-1	30	18	9	16	255-11.1
TOTAL	84-42	2207-26.3	303-662	.458	184-457	.403	132-162	.815	65-251	319-3.8	159-2	88	81	41	58	909-10.8
CAREE	RACC	STATISTICS	5													
Year	G-GS	Min-Avg.	FG-FGA	Pct.	3FG-3FGA	Pct.	FT-FTA	Pct.	Off-Def.	Reb-Avg.	PF-DQ	Ast	то	Blk	Stl	Pts-Avg
2020-21	17-17	535-31.5	65-128	.508	30-74	.405	22-22	1.000	10-50	60-3.5	33-1	22	15	8	11	182-10.7
TOTAL	17-17	535-31.5	65-128	.508	30-74	.405	22-22	1.000	10-50	60-3.5	33-1	22	15	8	11	182-10.7



# **30 JAY HUFF**

Forward • 7-1 • 243 **Redshirt Senior** Durham, N.C. • Voyager Academy

## 2020-21 HIGHLIGHTS

- All-ACC Second Team
- All-ACC Defensive Team
- All-ACC Academic Team
- Kareem Abdul-Jabbar Award Watch List
- Scored 14 points and blocked three shots in season-opener vs. Towson (11/25/20)
- Had team-high 13 points with three blocks vs. Saint Francis (12/1/20)
- Recorded 18 points, making a career-high seven free throws, and had 11 rebounds for a double-double vs. Kent State (12/4/20)
- Had three blocks vs. William & Mary (12/22/20) and Gonzaga (12/26/20)
- Scored 15 points, going 7-of-9 from the field, at Notre Dame (12/30/20)

· Scored 18 points, had a season-high five blocks and added eight rebounds at Boston College (1/9/21)

- Had 18 points, making career-high four 3-pointers, and two blocks vs. Notre Dame (1/13/21)
- Dished out career-high five assists and scored 12 points at Clemson (1/16/21)
- Scored 18 points with five blocks vs. Georgia Tech (1/23/21) • Recorded a double-double with career-high 21 points and
- matched career high with 12 rebounds vs. Syracuse (1/25/21)
- Led team with 13 points, going 3-for-3 from 3-point range, at Virginia Tech (1/30/21)

• Had 12 points with six rebounds and season-high two steals at NC State (2/3/21)

 Scored 13 with team-high eight rebounds and two blocks vs. Pitt (2/6/21)

 Grabbed nine rebounds and had four blocks at Georgia Tech (2/10/21)

• Finished with a double-double, 18 points and tied a career-high with 12 rebounds, adding four blocks vs. North Carolina (2/13/21) • Recorded double-double with 20 points and 12 rebounds, adding two blocks at Duke (2/20/21)

• Had a double-double with 19 points and 11 rebounds, and added five blocks and three steals vs. NC State (2/24/21)

• Had 10 points, six rebounds and four blocks at Louisville (3/6/21)

2020-2	1 <b>G</b>	AN	ΛE	-B	Y-(	GΑ	N	1E					
Opponent	GP-GS	FG	3FG	FT	0-D	Reb	A	T0	Blk	Stl	PF	Min	Pts
Towson	1-1	6-8	2-3	0-0	1-3	4	0	0	3	0	3	17	14
San Francisco	2-2	1-2	0-1	2-2	0-7	7	1	0	2	0	1	26	4
Saint Francis	3-3	6-7	0-1	1-2	2-3	5	0	0	3	0	1	14	13
Kent State	4-4	5-9	1-2	7-8	0-11	11	1	1	2	0	0	37	18
William & Mary	5-5	4-7	1-2	0-0	2-2	4	1	1	3	1	1	17	9
Gonzaga	6-6	4-5	1-1	0-0	4-2	6	0	2	3	0	4	13	9
Notre Dame	7-7	7-9	1-3	0-0	0-5	5	1	2	1	0	4	24	15
Wake Forest	8-8	4-7	1-3	2-2	1-2	3	0	1	1	1	2	25	11
Boston College	9-9	7-11	0-1	4-4	2-6	8	0	2	5	1	4	29	18
Notre Dame	10-10	7-14	4-8	0-1	0-5	5	1	1	2	0	4	24	18
Clemson	11-11	5-12	2-6	0-0	1-6	7	5	0	0	0	3	25	12
Georgia Tech	12-12	7-11	2-3	2-2	1-4	5	2	2	5	0	1	30	18
Syracuse	13-13	8-11	1-1	4-4	2-10	12	2	3	2	1	2	32	21
Virginia Tech	14-14	5-7	3-3	0-0	1-3	4	1	2	1	1	4	23	13
NC State	15-15	5-12	1-6	1-1	0-6	6	3	1	1	2	3	33	12
Pitt	16-16	5-6	3-4	0-2	1-7	8	0	2	2	1	5	25	13
Georgia Tech	17-17	3-5	0-2	0-0	1-8	9	1	2	4	1	3	38	6
North Carolina	18-18	6-10	3-5	3-5	2-10	12	0	0	4	0	1	34	18
Florida State	19-19	2-6	0-3	0-0	0-2	2	1	3	2	0	3	31	4
Duke	20-20	9-15	0-1	2-2	6-6	12	1	2	2	0	3	34	20
NC State	21-21	6-12	1-6	6-6	4-7	11	0	1	5	3	3	33	19
Miami	22-22	2-10	1-3	2-2	3-4	7	0	1	1	0	2	24	7
Louisville	23-23	5-6	0-1	0-0	1-5	6	0	2	4	0	2	26	10

## **CAREER HIGHS**

Points	21 vs. Syracuse (1/25/21)
FGs	9 at Duke (2/20/21)
3FGs	4 vs. Notre Dame (1/13/21)
FTs	7 vs. Kent State (12/4/20)
Rebounds	12, 4x - last at Duke (2/20/21)
Assists	5 at Clemson (1/16/21)
Turnovers	4 vs. Syracuse (1/11/20)
Blocks	10 vs. Duke (2/29/20)
Steals	3, 2x - last vs. NC State (2/24/21)
Minutes	41 vs. Syracuse (1/11/20)

## **SEASON HIGHS**

Points	21 vs. Syracuse (1/25/21)
FGs	9 at Duke (2/20/21)
3FGs	4 vs. Notre Dame (1/13/21)
FTs	7 vs. Kent State (12/4/20)
Rebounds	12, 3x - last at Duke (2/20/21)
Assists	5 at Clemson (1/16/21)
Turnovers	3 vs. Syracuse (1/25/21)
Blocks	5, 3x - last vs. NC State (2/24/21)
Steals	3 vs. NC State (2/24/21)
Minutes	38 at Georgia Tech (2/10/21)

CAREE	R STAT	ISTICS														
Year	G-GS	Min-Avg.	FG-FGA	Pct.	3FG-3FGA	Pct.	FT-FTA	Pct.	Off-Def.	Reb-Avg.	PF-DQ	Ast	то	Blk	Stl	Pts-Avg
2017-18	12-0	106-8.8	17-25	.680	2-7	.286	5-8	.625	6-17	23-1.92	14-1	4	4	14	1	41-3.4
2018-19	34-0	318-9.4	58-96	.604	14-31	.452	20-30	.667	19-54	73-2.1	50-0	8	17	25	8	150-4.4
2019-20	30-18	748-24.9	105-184	.571	19-53	.358	27-50	.540	57-129	186-6.2	72-2	24	32	61	11	256-8.5
2020-21	23-23	614-26.7	119-201	.592	28-69	.406	36-43	.837	35-124	159-6.9	59-1	21	31	58	12	302-13.1
TOTAL	99-41	1786-18.0	299-506	.591	63-160	.394	88-131	.672	117-324	441-4.5	195-4	57	84	158	32	749-7.6

## **CAREER ACC STATISTICS**

Year	G-GS	Min-Avg.	FG-FGA	Pct.	3FG-3FGA	Pct.	FT-FTA	Pct.	Off-Def.	Reb-Avg.	PF-DQ	Ast	то	Blk	Stl	Pts-Avg
2017-18	4-0	13-3.3	1-2	.500	0-0	.000	2-3	.667	1-1	2-0.5	3-0	1	0	3	0	4-1.0
2018-19	18-0	199-11.1	39-61	.639	9-17	.529	10-15	.667	9-37	46-2.6	31-0	5	11	16	6	97-5.4
2019-20	20-15	504-25.2	63-116	.543	13-35	.371	18-33	.545	34-93	127-6.4	57-2	16	21	44	5	157-7.9
2020-21	17-17	490-28.8	93-163	.571	23-59	.390	26-31	.839	26-96	122-7.2	49-1	18	27	42	11	235-13.8
TOTAL	59-32	1207-20.5	196-342	.573	45-111	.405	56-82	.683	70-227	297-5.0	140-3	40	59	105	22	493-8.4

CAREE	R ACC 1	<b>FOURNAM</b>	ENT STA	<b>FISTI</b>	CS											
Year	G-GS	Min-Avg.	FG-FGA	Pct.	3FG-3FGA	Pct.	FT-FTA	Pct.	Off-Def.	Reb-Avg.	PF-DQ	Ast	то	Blk	Stl	Pts-Avg
2018-19	2-0	15-7.5	1-4	.250	1-3	.333	1-2	.500	0-0	0-0.0	4-0	0	1	0	0	4-2.0
TOTAL	2-0	15-7.5	1-4	.250	1-3	.333	1-2	.500	0-0	0-0.0	4-0	0	1	0	0	4-2.0



## **53 TOMAS WOLDETENSAE**

Guard • 6-5 • 196

Senior Bologna, Italy • Indian Hills Community College

2020 21 CAME BY CAME

## 2020-21 HIGHLIGHTS

All-ACC Academic Team

• Was perfect from the field (2-for-2) vs. San Francisco (11/27/20)

• Scored eight points with career-high four assists vs. Saint Francis (12/1/20)

- Had season-high two steals vs. Kent State (12/4/20)
- Scored six points and had a steal vs. Gonzaga (12/26/20)
- Hit four 3-pointers, scoring a season-high 14 points with five rebounds and two steals at Clemson (1/16/21)

Matched season-high with 14 points, going 4-for-5 from

3-point range, and added two assists vs. Pitt (2/6/21)

• Scored 12 points, going 3-for-4 from 3-point range, at Florida State (2/15/21)

• Hit a three and matched season-high with two steals vs. Miami (3/1/21)

2020-2	IG	AI	VIE	-В	Y - 4	GA	IN	ΊE					
Opponent	GP-GS	FG	3FG	FT	0-D	Reb	A	T0	Blk	Stl	PF	Min	Pts
Towson	1-0	2-4	1-3	0-0	0-2	2	1	1	0	1	2	12	5
San Francisco	2-0	2-2	1-1	0-0	0-0	0	1	0	0	0	1	10	5
Saint Francis	3-1	2-5	2-4	2-2	0-3	3	4	1	0	0	0	23	8
Kent State	4-2	2-6	1-4	0-0	0-1	1	2	3	0	2	4	31	5
William & Mary	5-3	1-4	1-4	2-2	0-2	2	0	0	0	1	2	16	5
Gonzaga	6-4	2-5	2-4	0-0	0-0	0	0	0	0	1	3	16	6
Notre Dame	7-4	0-2	0-2	0-0	0-1	1	1	0	0	0	1	15	0
Wake Forest	8-4	0-2	0-1	0-0	0-2	2	0	0	0	0	0	8	0
Boston College	9-4	0-0	0-0	0-0	0-0	0	0	0	0	0	2	6	0
Notre Dame	DNP												
Clemson	10-4	5-7	4-6	0-0	0-5	5	1	1	0	2	0	20	14
Georgia Tech	11-4	0-1	0-1	0-0	0-0	0	0	1	0	0	0	1	0
Syracuse	12-4	0-1	0-1	0-0	0-1	1	2	2	0	0	0	9	0
Virginia Tech	13-4	0-2	0-0	0-0	0-0	0	1	0	0	1	0	8	0
NC State	14-4	0-1	0-0	0-0	0-0	0	0	0	0	0	1	3	0
Pitt	15-4	4-6	4-5	2-2	0-2	2	2	0	0	0	0	20	14
Georgia Tech	16-4	2-5	0-1	0-0	0-1	1	1	0	0	0	0	18	4
North Carolina	17-4	1-5	1-4	0-0	0-2	2	1	0	0	0	1	20	3
Florida State	18-4	4-5	3-4	1-2	0-1	1	1	2	0	1	2	13	12
Duke	DNP												
NC State	DNP												
Miami	19-5	1-3	1-3	0-0	0-2	2	1	1	0	2	1	15	3
Louisville	20-5	1-3	0-1	3-3	1-2	3	1	0	1	0	0	15	5

## **CAREER HIGHS**

Points	27 at Louisville (2/8/20)
FGs	10 at Louisville (2/8/20)
3FGs	7, 2x - last at Louisville (2/8/20)
FTs	2, 5x - last vs. William & Mary (12/22/20)
Rebounds	6, 3x - last at Wake Forest (1/26/20)
Assists	4 vs. Saint Francis (12/1/20)
Turnovers	4 vs. Florida State (1/28/20)
Blocks	1, 5x - last at Pitt (2/22/20)
Steals	4 vs. Louisville (3/7/20)
Minutes	43 at Wake Forest (1/26/20)

Points	14, 2x - last vs. Pitt (2/6/21)
FGs	5 at Clemson (1/16/21)
3FGs	4, 2x - last vs. Pitt (2/6/21)
FTs	3 at Louisville (3/6/21)
Rebounds	5 at Clemson (1/16/21)
Assists	4 vs. Saint Francis (12/1/20)
Turnovers	3 vs. Kent State (12/4/20)
Blocks	1 at Louisville (3/6/21)
Steals	2, 3x - last vs. Miami (3/1/21)
Minutes	31 vs. Kent State (12/4/20)

G-FGA Pct.	3FG-3FGA	Pct.	FT-FTA	Pct.	Off-Def.	Reb-Avg.	PF-DQ	Ast	то	Blk	Stl	Pts-Avg
55-187 .348	52-144	.361	8-9	.889	5-58	63-2.2	52-0	33	30	8	23	190-6.6
29-69 .420	21-49	.429	10-11	.909	1-27	28-1.4	20-0	20	12	1	11	89-4.5
94-256 .367	73-193	.378	18-20	.900	6-85	91-1.9	72-0	53	42	9	34	279-5.7
5! 2	5-187 .348 29-69 .420	5-187 .348 52-144 29-69 .420 21-49	5-187 .348 52-144 .361 29-69 .420 21-49 .429	5-187 .348 52-144 .361 8-9 29-69 .420 21-49 .429 10-11	5-187.34852-144.3618-9.88929-69.42021-49.42910-11.909	5-187 .348 52-144 .361 8-9 .889 5-58 29-69 .420 21-49 .429 10-11 .909 1-27	5-187 .348 52-144 .361 8-9 .889 5-58 63-2.2 29-69 .420 21-49 .429 10-11 .909 1-27 28-1.4	5-187         .348         52-144         .361         8-9         .889         5-58         63-2.2         52-0           29-69         .420         21-49         .429         10-11         .909         1-27         28-1.4         20-0	5-187.34852-144.3618-9.8895-5863-2.252-03329-69.42021-49.42910-11.9091-2728-1.420-020	5-187.34852-144.3618-9.8895-5863-2.252-0333029-69.42021-49.42910-11.9091-2728-1.420-02012	5-187         .348         52-144         .361         8-9         .889         5-58         63-2.2         52-0         33         30         8           29-69         .420         21-49         .429         10-11         .909         1-27         28-1.4         20-0         20         12         1	5-187       .348       52-144       .361       8-9       .889       5-58       63-2.2       52-0       33       30       8       23         29-69       .420       21-49       .429       10-11       .909       1-27       28-1.4       20-0       20       12       1       11

CAREE	R ACC S	STATISTICS	5													
Year	G-GS	Min-Avg.	FG-FGA	Pct.	3FG-3FGA	Pct.	FT-FTA	Pct.	Off-Def.	Reb-Avg.	PF-DQ	Ast	то	Blk	Stl	Pts-Avg
2019-20	20-15	558-27.9	51-143	.357	44-115	.383	6-7	.857	4-38	42-2.1	38-0	26	23	6	17	152-7.6
2020-21	14-1	171-12.2	18-43	.419	13-29	.448	6-7	.857	1-19	20-1.4	8-0	12	7	1	6	55-3.9
TOTAL	34-16	729-21.4	69-186	.371	57-144	.396	12-14	.857	5-57	62-1.8	46-0	38	30	7	23	207-6.1



## **JABRI ABDUR-RAHIM**

Guard • 6-7 • 214 Freshman South Orange, N.J. • Blair Academy

## 2020-21 HIGHLIGHTS

- Made collegiate debut, scoring three points vs. Towson (11/25/20)
- Had first career rebound and assist in 11 minutes vs. Saint Francis (12/1/20)
- Scored two points with one rebound and one steal vs. William & Mary (12/22/20)
- Had a block vs. Gonzaga (12/26/20)
- Scored two points with one assist at Clemson (1/16/21)

Opponent	GP-GS	FG	3FG	FT	0-D	Reb	A	T0	Blk	Stl	PF	Min	Pts
Towson	1-0	1-2	1-2	0-0	0-0	0	0	0	0	0	1	4	3
San Francisco	DNP												
Saint Francis	2-0	0-3	0-2	0-0	0-1	1	1	0	0	0	1	11	0
Kent State	DNP												
William & Mary	3-0	0-0	0-0	2-2	0-1	1	0	0	0	1	1	5	2
Gonzaga	4-0	0-1	0-1	0-0	0-0	0	0	0	1	0	4	8	0
Notre Dame	DNP												
Wake Forest	DNP												
Boston College	DNP												
Notre Dame	DNP												
Clemson	5-0	1-2	0-0	0-0	0-0	0	1	0	0	0	0	4	2
Georgia Tech	DNP												
Syracuse	6-0	0-1	0-1	0-0	0-0	0	0	0	0	0	0	2	0
Virginia Tech	DNP												
NC State	DNP												
Pitt	DNP												
Georgia Tech	DNP												
North Carolina	7-0	0-0	0-0	0-0	0-0	0	0	0	0	0	0	1	0
Florida State	8-0	0-1	0-1	0-0	0-0	0	0	1	0	0	0	2	0
Duke	DNP												
NC State	DNP												
Miami	DNP												
Louisville	DNP												

2020-21 GAME-BY-GAME

## **CAREER/SEASON HIGH**

Points	3 vs. Towson (11/25/20)
FGs	1, 2x - last at Clemson (1/16/21)
3FGs	1 vs. Towson (11/25/20)
FTs	2 vs. William & Mary (12/22/20)
Rebounds	1, 2x - last vs. William & Mary (12/22/20)
Assists	1, 2x - last at Clemson (1/16/21)
Turnovers	-
Blocks	1 vs. Gonzaga (12/26/20)
Steals	1 vs. William & Mary (12/22/20)
Minutes	11 vs. Saint Francis (12/1/20)



## **5 JAYDEN NIXON**

Guard • 6-3 • 192 Junior Charlottesville, Va. • Choate Rosemary Hall (Conn.)

## 2020-21 HIGHLIGHTS

• Played two minutes vs. Towson (11/25/20) and William & Mary (12/22/20)

## 2020-21 GAME-BY-GAME

Opponent	GP-GS	FG	3FG	FT	0-D	Reb	A	T0	Blk	Stl	PF	Min	Pt
Towson	1-0	0-0	0-0	0-0	0-1	1	0	0	0	0	1	2	0
San Francisco	DNP												
Saint Francis	DNP												
Kent State	DNP												
William & Mary	2-0	0-0	0-0	0-0	0-0	0	0	0	0	0	0	2	0
Gonzaga	DNP												
Notre Dame	DNP												
Wake Forest	DNP												
Boston College	DNP												
Notre Dame	DNP												
Clemson	DNP												
Georgia Tech	DNP												
Syracuse	DNP												
Virginia Tech	DNP												
NC State	DNP												
Pitt	DNP												
Georgia Tech	DNP												
North Carolina	DNP												
Florida State	DNP												
Duke	DNP												
NC State	DNP												
Miami	3-0	0-0	0-0	0-0	0-0	0	0	0	0	0	0	0+	0
Louisville	DNP												

## **CAREER HIGH**

Points	2, 3x - last at Syracuse (3/4/19)
FGs	1, 3x - last at Syracuse (3/4/19)
3FGs	-
FTs	1, 2x - last vs. Morgan State (12/3/18)
Rebounds	3, 2x - last vs. William and Mary
(12/22/18)	
Assists	1 vs. Pittsburgh (3/2/19)
Turnovers	2 vs. Marshall (1/31/18)
Blocks	1, 2x - last at Syracuse (3/4/19)
Steals	1, 2x - last vs. Pittsburgh (3/2/19)
Minutes	10 vs. Maine (11/27/19)

Points	-
FGs	-
3FGs	-
FTs	-
Rebounds	1 vs. Towson (11/25/20)
Assists	-
Turnovers	-
Blocks	-
Steals	-
Minutes	2, 2x - last vs. William & Mary (12/22/20)



## **MALACHI POINDEXTER**

Guard • 6-2 • 193 Freshman

Mineral, Va. • St. Annes-Belfield School

2020-21 HIGHLIGHTS
• Made collegiate debut vs. Towson (11/25/20)

## 2020-21 GAME-BY-GAME

Opponent	GP-GS	FG	3FG	FT	0-D	Reb	A	T0	Blk	Stl	PF	Min	Pts
Towson	1-0	0-1	0-1	0-0	0-0	0	0	0	0	0	0	2	0
San Francisco	DNP												
Saint Francis	2-0	0-1	0-1	0-0	0-0	0	0	0	0	0	0	1	0
Kent State	DNP												
William & Mary	DNP												
Gonzaga	DNP												
Notre Dame	DNP												
Wake Forest	DNP												
Boston College	DNP												
Notre Dame	DNP												
Clemson	DNP												
Georgia Tech	DNP												
Syracuse	DNP												
Virginia Tech	DNP												
NC State	DNP												
Pitt	DNP												
Georgia Tech	DNP												
North Carolina	DNP												
Florida State	DNP												
Duke	DNP												
NC State	DNP												
Miami	3-0	0-0	0-0	0-0	0-0	0	0	0	0	0	0	0+	0
Louisville	DNP												

CAR	EER	/SEA	SON	HIGH
CAN		JLA	5014	III GII

- Points FGs 3FGs FTs Rebounds Assists Turnovers
- Blocks

Steals Minutes

2 vs. Towson (11/25/20)



## **2 CHASE COLEMAN**

Guard • 5-9 • 154 Sophomore Norfolk, Va. • Maury

## 2020-21 HIGHLIGHTS

• Played two minutes vs. Towson (11/25/20) and William & Mary (12/22/20) • Scored two points vs. Miami (3/1/21)

## 2020-21 GAME-BY-GAME

	<b>^</b>		-D	1 - 1	JA	ΠV		2				
GP-GS	FG	3FG	FT	0-D	Reb	A	T0	Blk	Stl	PF	Min	Pts
1-0	0-0	0-0	0-0	0-1	1	0	0	0	0	0	2	0
DNP												
2-0	0-0	0-0	0-0	0-0	0	0	0	0	0	0	1	0
DNP												
3-0	0-0	0-0	0-0	0-0	0	0	0	0	0	0	2	0
DNP												
DNP												
DNP												
DNP												
DNP												
4-0	0-0	0-0	0-0	0-0	0	0	0	0	0	0	1	0
DNP												
DNP												
DNP												
DNP												
DNP												
DNP												
DNP												
DNP												
DNP												
DNP												
5-0	1-1	0-0	0-0	0-0	0	0	0	0	0	1	0+	2
DNP												
	BP-GS           1-0           DNP           2-0           DNP           3-0           DNP           DNP	GP-GS         FG           1-0         0-0           DNP         -           2-0         0-0           DNP         -           DNP	GP-GS         FG         3FG           1-0         0-0         0-0           DNP         -         -           2-0         0-0         0-0           DNP         -         -           3-0         0-0         0-0           DNP         -         -           DNP         -         -	GP-GS         FG         SIG         FI           1-0         0-0         0-0         0-0           DNP         -         -         -           3-0         0-0         0-0         0-0           DNP         -         -         -           DNP         -         -         -	GP-GS         FG         3-C0         0-D         D-D         D-D </td <td>GP-GS         FG         3FG         FT         0-D         R-D           1-0         0-0         0-0         0-0         0-0         0           2-0         0-0         0-0         0-0         0-0         0           DNP         -         -         -         0         0           DNP         -         -         -         -         0           DNP         -         -         -         -         0           DNP         -         -         -         -         -         0           DNP         -         -         -         -         -         -         -         0<td>GP-GS         FG         3FG         FT         0-D         Reb         A           1-0         0-0         0-0         0-0         0-1         1         0           DNP         -         -         0-0         0-0         0-0         0         0           3-0         0-0         0-0         0-0         0-0         0         0         0           DNP         -         -         -         -         -         0         0           DNP         -         -         -         -         0         0         0           DNP         -         -         -         -         -         -         -         0         0         0           DNP         -         -         -         -         -         -         -         -         0         <td< td=""><td>GP-GS         FG         3FG         FT         0-D         Rev         A         TO           1-0         0-0         0-0         0-0         0-1         1         0         0           DNP         -         -         0-0         0-0         0-0         0         0         0         0           DNP         -         -         0-0         0-0         0-0         0         0         0         0           DNP         -         -         -         0-0         0-0         0         0         0         0           DNP         -         -         -         -         -         -         -         0</td><td>GP-GS         FG         3FG         FT         0-D         Reb         A         TO         BIK           1-0         0-0         0-0         0-0         0-1         1         0         0         0           DNP         -         -         0-0         0-0         0-0         0         0         0         0           JONP         -         -         0         0-0         0-0         0         0         0         0           JONP         -         -         -         0         0         0         0         0         0           DNP         -         -         -         -         -         -         -         -         0&lt;</td><td>GP-GS         FG         3FG         FT         0-D         Reb         A         TO         BIk Still           1-0         0-0         0-0         0-0         0-1         1         0         0         0         0           DNP         -         -         0-0         0-0         0-0         0</td><td>GP-GS         FG         3FG         FI         0-D         Reb         A         TO         Bik         SCI         PT           1-0         0-0         0-0         0-0         0-1         1         0</td><td>GP-GS         FG         3FG         FT         0-D         Reb         A         TO         BIK         SI         PF         Min           1-0         0-0         0-0         0-0         0-1         1         0         0         0         0         2           DNP        </td></td<></td></td>	GP-GS         FG         3FG         FT         0-D         R-D           1-0         0-0         0-0         0-0         0-0         0           2-0         0-0         0-0         0-0         0-0         0           DNP         -         -         -         0         0           DNP         -         -         -         -         0           DNP         -         -         -         -         0           DNP         -         -         -         -         -         0           DNP         -         -         -         -         -         -         -         0 <td>GP-GS         FG         3FG         FT         0-D         Reb         A           1-0         0-0         0-0         0-0         0-1         1         0           DNP         -         -         0-0         0-0         0-0         0         0           3-0         0-0         0-0         0-0         0-0         0         0         0           DNP         -         -         -         -         -         0         0           DNP         -         -         -         -         0         0         0           DNP         -         -         -         -         -         -         -         0         0         0           DNP         -         -         -         -         -         -         -         -         0         <td< td=""><td>GP-GS         FG         3FG         FT         0-D         Rev         A         TO           1-0         0-0         0-0         0-0         0-1         1         0         0           DNP         -         -         0-0         0-0         0-0         0         0         0         0           DNP         -         -         0-0         0-0         0-0         0         0         0         0           DNP         -         -         -         0-0         0-0         0         0         0         0           DNP         -         -         -         -         -         -         -         0</td><td>GP-GS         FG         3FG         FT         0-D         Reb         A         TO         BIK           1-0         0-0         0-0         0-0         0-1         1         0         0         0           DNP         -         -         0-0         0-0         0-0         0         0         0         0           JONP         -         -         0         0-0         0-0         0         0         0         0           JONP         -         -         -         0         0         0         0         0         0           DNP         -         -         -         -         -         -         -         -         0&lt;</td><td>GP-GS         FG         3FG         FT         0-D         Reb         A         TO         BIk Still           1-0         0-0         0-0         0-0         0-1         1         0         0         0         0           DNP         -         -         0-0         0-0         0-0         0</td><td>GP-GS         FG         3FG         FI         0-D         Reb         A         TO         Bik         SCI         PT           1-0         0-0         0-0         0-0         0-1         1         0</td><td>GP-GS         FG         3FG         FT         0-D         Reb         A         TO         BIK         SI         PF         Min           1-0         0-0         0-0         0-0         0-1         1         0         0         0         0         2           DNP        </td></td<></td>	GP-GS         FG         3FG         FT         0-D         Reb         A           1-0         0-0         0-0         0-0         0-1         1         0           DNP         -         -         0-0         0-0         0-0         0         0           3-0         0-0         0-0         0-0         0-0         0         0         0           DNP         -         -         -         -         -         0         0           DNP         -         -         -         -         0         0         0           DNP         -         -         -         -         -         -         -         0         0         0           DNP         -         -         -         -         -         -         -         -         0 <td< td=""><td>GP-GS         FG         3FG         FT         0-D         Rev         A         TO           1-0         0-0         0-0         0-0         0-1         1         0         0           DNP         -         -         0-0         0-0         0-0         0         0         0         0           DNP         -         -         0-0         0-0         0-0         0         0         0         0           DNP         -         -         -         0-0         0-0         0         0         0         0           DNP         -         -         -         -         -         -         -         0</td><td>GP-GS         FG         3FG         FT         0-D         Reb         A         TO         BIK           1-0         0-0         0-0         0-0         0-1         1         0         0         0           DNP         -         -         0-0         0-0         0-0         0         0         0         0           JONP         -         -         0         0-0         0-0         0         0         0         0           JONP         -         -         -         0         0         0         0         0         0           DNP         -         -         -         -         -         -         -         -         0&lt;</td><td>GP-GS         FG         3FG         FT         0-D         Reb         A         TO         BIk Still           1-0         0-0         0-0         0-0         0-1         1         0         0         0         0           DNP         -         -         0-0         0-0         0-0         0</td><td>GP-GS         FG         3FG         FI         0-D         Reb         A         TO         Bik         SCI         PT           1-0         0-0         0-0         0-0         0-1         1         0</td><td>GP-GS         FG         3FG         FT         0-D         Reb         A         TO         BIK         SI         PF         Min           1-0         0-0         0-0         0-0         0-1         1         0         0         0         0         2           DNP        </td></td<>	GP-GS         FG         3FG         FT         0-D         Rev         A         TO           1-0         0-0         0-0         0-0         0-1         1         0         0           DNP         -         -         0-0         0-0         0-0         0         0         0         0           DNP         -         -         0-0         0-0         0-0         0         0         0         0           DNP         -         -         -         0-0         0-0         0         0         0         0           DNP         -         -         -         -         -         -         -         0	GP-GS         FG         3FG         FT         0-D         Reb         A         TO         BIK           1-0         0-0         0-0         0-0         0-1         1         0         0         0           DNP         -         -         0-0         0-0         0-0         0         0         0         0           JONP         -         -         0         0-0         0-0         0         0         0         0           JONP         -         -         -         0         0         0         0         0         0           DNP         -         -         -         -         -         -         -         -         0<	GP-GS         FG         3FG         FT         0-D         Reb         A         TO         BIk Still           1-0         0-0         0-0         0-0         0-1         1         0         0         0         0           DNP         -         -         0-0         0-0         0-0         0	GP-GS         FG         3FG         FI         0-D         Reb         A         TO         Bik         SCI         PT           1-0         0-0         0-0         0-0         0-1         1         0	GP-GS         FG         3FG         FT         0-D         Reb         A         TO         BIK         SI         PF         Min           1-0         0-0         0-0         0-0         0-1         1         0         0         0         0         2           DNP

## **CAREER HIGHS**

Points	3, 2x - last vs. Virginia Tech (1/4/20)
FGs	1, 6x - last vs. Miami (3/1/21)
3FGs	1, 2x - last vs. Virginia Tech (1/4/20)
FTs	-
Rebounds	2 vs. UMass (11/23/19)
Assists	1, 2x - last vs. Virginia Tech (1/4/20)
Turnovers	2 vs. Florida State (1/28/20)
Blocks	-
Steals	1, 4x - last vs. Virginia Tech (1/4/20)
Minutes	12 at Purdue (12/4/19)

FGs 1 vs. Miami (3/1/21)
3FGs -
FTs -
Rebounds 1 vs. Towson (11/25/20)
Assists -
Turnovers -
Blocks -
Steals -
Minutes 2, 2x - last vs. William & Mary (12/22/20)



**24 AUSTIN KATSTRA** 

Forward • 6-6 • 237

Senior Charlottesville, Va. • Albemarle

## 2020-21 HIGHLIGHTS

- Played two minutes vs. Towson (11/25/20)
- Recorded a rebound vs. Saint Francis (12/1/20)
- Scored three points vs. William & Mary (12/22/20)

	I U	~		-	- 1	971							
Opponent	GP-GS	FG	3FG	FT	0-D	Reb	A	T0	Blk	Stl	PF	Min	Pts
Towson	1-0	0-2	0-2	0-0	0-0	0	0	0	0	0	0	2	0
San Francisco	DNP												
Saint Francis	2-0	0-1	0-0	0-0	1-0	1	0	0	0	0	0	1	0
Kent State	DNP												
William & Mary	3-0	1-1	1-1	0-0	0-0	0	0	0	0	0	0	2	3
Gonzaga	DNP												
Notre Dame	DNP												
Wake Forest	DNP												
Boston College	DNP												
Notre Dame	DNP												
Clemson	4-0	0-0	0-0	0-0	0-0	0	0	0	0	0	0	1	0
Georgia Tech	DNP												
Syracuse	DNP												
Virginia Tech	DNP												
NC State	DNP												
Pitt	DNP												
Georgia Tech	DNP												
North Carolina	DNP												
Florida State	DNP												
Duke	DNP												
NC State	DNP												
Miami	5-0	0-0	0-0	0-0	0-0	0	0	0	0	0	0	0+	0
Louisville	DNP												

2020-21 GAME-BY-GAME

## **CAREER HIGHS**

Points	3, 2x - last vs. William & Mary (12/22/20)
FGs	1, 5x - last vs. William & Mary (12/22/20)
3FGs	1, 2x - last vs. William & Mary (12/22/20)
FTs	1 vs. Hampton (12/22/17)
Rebounds	5 vs. JMU (11/10/19)
Assists	
Turnovers	1 vs. Savannah State (12/19/17)
Blocks	_
Steals	1 vs. Austin Peay (11/13/17)
Minutes	4, 2x last vs. Savannah State (12/19/17)

## **SEASON HIGHS**

Points	3 vs. William & Mary (12/22/20)
FGs	1 vs. William & Mary (12/22/20)
3FGs	1 vs. William & Mary (12/22/20)
FTs	-
Rebounds	1 vs. Saint Francis (12/1/20)
Assists	-
Turnovers	-
Blocks	-
Steals	-
Minutes	2, 2x - last vs. William & Mary (12/22/20)



**33 CARSON McCORKLE** 

Guard • 6-2 • 184 Freshman Greensboro, N.C. • Greensboro Day School

## 2020-21 HIGHLIGHTS

Had two assists in collegiate debut vs. Towson (11/25/20)
Scored first career points and tallied two rebounds vs. Saint Francis (12/1/20)

- Had an assist and a steal vs. William & Mary (12/22/20)
- Played two minutes at Boston College (1/9/21)
- Scored career-high three points, hitting first collegiate
- 3-pointer, at Clemson (1/16/21)

## 2020-21 GAME-BY-GAME

Opponent	GP-GS	FG	3FG	FT	0-D	Reb	A	T0	Blk	Stl	PF	Min	Pts
Towson	1-0	0-2	0-2	0-0	1-2	1	2	0	0	0	1	5	0
San Francisco	DNP												
Saint Francis	2-0	1-2	0-1	0-0	0-2	2	0	0	0	0	0	5	2
Kent State	DNP												
William & Mary	3-0	0-0	0-0	0-0	0-0	0	1	0	0	1	0	3	0
Gonzaga	DNP												
Notre Dame	DNP												
Wake Forest	DNP												
Boston College	4-0	0-0	0-0	0-0	0-0	0	0	0	0	0	0	2	0
Notre Dame	DNP												
Clemson	5-0	1-1	1-1	0-0	0-1	1	1	0	0	0	0	4	3
Georgia Tech	DNP												
Syracuse	6-0	0-0	0-0	0-0	0-0	0	0	0	0	0	0	1	0
Virginia Tech	DNP												
NC State	DNP												
Pitt	DNP												
Georgia Tech	DNP												
North Carolina	7-0	0-0	0-0	0-0	0-0	0	0	0	0	0	0	1	0
Florida State	8-0	0-0	0-0	0-0	0-0	0	0	0	0	0	0	1	0
Duke	DNP												
NC State	DNP												
Louisville	DNP												

## **CAREER/SEASON HIGHS**

Points	3 at Clemson (1/16/21)
FGs	1, 2x - last at Clemson (1/16/21)
3FGs	1 at Clemson (1/16/21)
FTs	-
Rebounds	2 vs. Saint Francis (12/1/20)
Assists	2 vs. Towson (11/25/20)
Turnovers	-
Blocks	-
Steals	1 vs. William & Mary (12/22/20)
Minutes	5, 2x - last vs. Saint Francis (12/1/20)



# 2020-21 Virginia Basketball Virginia Combined Team Statistics (as of Mar 06, 2021) All games



Overall record: 17-6 Conf: 13-4 Home: 10-1 Away: 6-3 Neutral: 1-2

					Total		3-Poir	nt	F-Thro	W		Rebou	inds									
##	Player	gp-gs	min	avg	fg-fga	fg%	3fg-fga	3fg%	ft-fta	ft%	off	def	tot	avg	pf	dq	а	to	blk	stl	pts	avg
10	Sam Hauser	23-23	785	34.1	135-261	.517	59-133	.444	35-40	.875	21	135	156	6.8	34	0	39	25	9	13	364	15.8
30	Jay Huff	23-23	614	26.7	119-201	.592	28-69	.406	36-43	.837	35	124	159	6.9	59	1	21	31	58	12	302	13.1
25	Trey Murphy III	23-18	672	29.2	88-170	.518	45-101	.446	34-37	.919	14	65	79	3.4	41	1	30	18	9	16	255	11.1
00	Kihei Clark	23-21	782	34.0	78-188	.415	17-53	.321	45-60	.750	5	41	46	2.0	30	0	104	51	0	17	218	9.5
02	Reece Beekman	23-18	663	28.8	38-97	.392	8-31	.258	25-33	.758	3	63	66	2.9	34	0	68	27	8	27	109	4.7
13	Casey Morsell	21-3	321	15.3	39-101	.386	9-36	.250	7-11	.636	5	23	28	1.3	21	0	14	12	5	8	94	4.5
53	Tomas Woldetensae	20-5	279	14.0	29-69	.420	21-49	.429	10-11	.909	1	27	28	1.4	20	0	20	12	1	11	89	4.5
04	Justin McKoy	18-4	201	11.2	27-57	.474	3-9	.333	8-10	.800	16	40	56	3.1	17	0	9	7	0	4	65	3.6
23	Kody Stattmann	4-0	34	8.5	7-12	.583	0-2	.000	0-0	.000	0	7	7	1.8	1	0	2	0	1	1	14	3.5
21	Kadin Shedrick	11-0	88	8.0	11-21	.524	0-1	.000	6-9	.667	12	12	24	2.2	14	0	3	6	4	2	28	2.5
22	Francisco Caffaro	16-0	108	6.8	6-12	.500	0-0	.000	8-10	.800	9	11	20	1.3	15	0	2	6	1	0	20	1.3
01	Jabri Abdur-Rahim	8-0	37	4.6	2-10	.200	1-7	.143	2-2	1.000	0	2	2	0.3	7	0	2	1	1	1	7	0.9
33	Carson McCorkle	8-0	22	2.8	2-5	.400	1-4	.250	0-0	.000	1	3	4	0.5	1	0	4	0	0	1	5	0.6
24	Austin Katstra	5-0	6	1.2	1-4	.250	1-3	.333	0-0	.000	1	0	1	0.2	0	0	0	0	0	0	3	0.6
12	Chase Coleman	5-0	6	1.2	1-1	1.000	0-0	.000	0-0	.000	0	1	1	0.2	1	0	0	0	0	0	2	0.4
11	Malachi Poindexter	3-0	3	1.0	0-2	.000	0-2	.000	0-0	.000	0	0	0	0.0	0	0	0	0	0	0	0	0.0
05	Jayden Nixon	3-0	4	1.3	0-0	.000	0-0	.000	0-0	.000	0	1	1	0.3	1	0	0	0	0	0	0	0.0
	Team										24	27	51					18				
	Total	23	4625		583-1211	.481	193-500	.386	216-266	.812	147	582	729	31.7	296	2	318	214	97	113	1575	68.5
	Opponents	23	4625		505-1215	.416	153-451	.339	219-296	.740	166	504	670	29.1	285	-	263	216	53	117	1382	60.1

TEAM STATISTICS	VA	OPP	Date	Opponent		Score	Att.
SCORING	1575	1382	11/25/20	vs Towson	W	89-54	0
Points per game	68.5	60.1	11/27/20	vs San Francisco	L	60-61	0
Scoring margin	+8.4	-	12/01/20	SAINT FRANCIS (PA)	W	76-51	250
FIELD GOALS-ATT	583-1211	505-1215	12/04/20	KENT ST.	Wot	71-64	250
Field goal pct	.481	.416	12/22/20	WILLIAM & MARY	W	76-40	250
3 POINT FG-ATT	193-500	153-451	12/26/20	vs Gonzaga	L	75-98	2795
3-point FG pct	.386	.339	* 12/30/20	at Notre Dame	W	66-57	86
3-pt FG made per game	8.4	6.7	* 01/06/21	WAKE FOREST	W	70-61	250
FREE THROWS-ATT	216-266	219-296	* 01/09/21	at Boston College	W	61-49	0
Free throw pct	.812	.740	* 01/13/21	NOTRE DAME	W	80-68	250
F-Throws made per game	9.4	9.5	* 01/16/21	at Clemson	W	85-50	1876
REBOUNDS	729	670	* 01/23/21	GEORGIA TECH	W	64-62	250
Rebounds per game	31.7	29.1	* 01/25/21	SYRACUSE	W	81-58	250
Rebounding margin	+2.6	-	* 01/30/21	at Virginia Tech	L	51-65	250
ASSISTS	318	263	* 02/03/21	at NC State	W	64-57	25
Assists per game	13.8	11.4	* 02/06/21	PITTSBURGH	W	73-66	0
TURNOVERS	214	216	* 02/10/21	at Georgia Tech	W	57-49	1200
Turnovers per game	9.3	9.4	* 02/13/21	NORTH CAROLINA	W	60-48	250
Turnover margin	+0.1	-	* 02/15/21	at Florida St.	L	60-81	2950
Assist/turnover ratio	1.5	1.2	* 02/20/21	at Duke	L	65-66	0
STEALS	113	117	* 02/24/21	NC STATE	L	61-68	0
Steals per game	4.9	5.1	* 03/01/21	MIAMI (FL)	W	62-51	0
BLOCKS	97	53	* 03/06/21	at Louisville	W	68-58	4812
Blocks per game	4.2	2.3					
ATTENDANCE	2000	13994	* - Conference	ce game			
Home games-Avg/Game	11-182	9-1244					
Neutral site-Avg/Game	-	3-932					

Score by Periods	1st	2nd	ОТ	Totals
Virginia	724	842	9	1575
Opponents	606	774	2	1382



## 2020-21 Virginia Basketball Virginia Combined Team Statistics (as of Mar 06, 2021) Conference games



0

0

4812

L

W

W

61-68

62-51

68-58

Overall record: 13-4 Conf: 13-4 Home: 7-1 Away: 6-3 Neutral: 0-0

					Total		3-Poir	nt	F-Thro	W		Rebou	unds									
##	Player	gp-gs	min	avg	fg-fga	fg%	3fg-fga	3fg%	ft-fta	ft%	off	def	tot	avg	pf	dq	а	to	blk	stl	pts	avg
10	Sam Hauser	17-17	598	35.2	105-202	.520	49-106	.462	28-32	.875	13	108	121	7.1	30	0	29	16	7	12	287	16.9
30	Jay Huff	17-17	490	28.8	93-163	.571	23-59	.390	26-31	.839	26	96	122	7.2	49	1	18	27	42	11	235	13.8
25	Trey Murphy III	17-17	535	31.5	65-128	.508	30-74	.405	22-22	1.000	10	50	60	3.5	33	1	22	15	8	11	182	10.7
00	Kihei Clark	17-17	604	35.5	62-151	.411	15-45	.333	24-33	.727	5	34	39	2.3	22	0	85	36	0	14	163	9.6
02	Reece Beekman	17-15	523	30.8	25-73	.342	5-24	.208	25-31	.806	3	48	51	3.0	25	0	54	22	7	19	80	4.7
13	Casey Morsell	15-1	232	15.5	25-70	.357	7-25	.280	3-7	.429	2	18	20	1.3	16	0	9	7	3	5	60	4.0
53	Tomas Woldetensae	14-1	171	12.2	18-43	.419	13-29	.448	6-7	.857	1	19	20	1.4	8	0	12	7	1	6	55	3.9
04	Justin McKoy	12-0	116	9.7	18-36	.500	1-3	.333	0-1	.000	15	23	38	3.2	12	0	2	3	0	2	37	3.1
22	Francisco Caffaro	12-0	90	7.5	6-11	.545	0-0	.000	6-8	.750	8	9	17	1.4	12	0	1	6	1	0	18	1.5
12	Chase Coleman	2-0	1	0.5	1-1	1.000	0-0	.000	0-0	.000	0	0	0	0.0	1	0	0	0	0	0	2	1.0
21	Kadin Shedrick	5-0	20	4.0	2-3	.667	0-0	.000	0-0	.000	0	2	2	0.4	5	0	0	1	0	0	4	0.8
33	Carson McCorkle	5-0	9	1.8	1-1	1.000	1-1	1.000	0-0	.000	0	1	1	0.2	0	0	1	0	0	0	3	0.6
01	Jabri Abdur-Rahim	4-0	9	2.3	1-4	.250	0-2	.000	0-0	.000	0	0	0	0.0	0	0	1	1	0	0	2	0.5
05	Jayden Nixon	1-0	0	0.0	0-0	.000	0-0	.000	0-0	.000	0	0	0	0.0	0	0	0	0	0	0	0	0.0
23	Kody Stattmann	1-0	1	1.0	0-0	.000	0-0	.000	0-0	.000	0	0	0	0.0	0	0	0	0	1	0	0	0.0
24	Austin Katstra	2-0	1	0.5	0-0	.000	0-0	.000	0-0	.000	0	0	0	0.0	0	0	0	0	0	0	0	0.0
11	Malachi Poindexter	1-0	0	0.0	0-0	.000	0-0	.000	0-0	.000	0	0	0	0.0	0	0	0	0	0	0	0	0.0
	Team										17	21	38					16				
	Total	17	3400		422-886	.476	144-368	.391	140-172	.814	100	429	529	31.1	213	2	234	157	70	80	1128	66.4
	Opponents	17	3400		372-887	.419	104-314	.331	166-226	.735	116	381	497	29.2	190	-	186	152	48	86	1014	59.6
	AM STATISTICS			VA	OP				Date	0	ppone	ent							Scor	-		Att.
	CORING			128 6.4	101 59			*	12/30/20		Notre						W		66-5			86
	oints per game coring margin			00.4 •6.7	59	.0		*	01/06/21		AKE F						W		70-6 61-4			250
	ELD GOALS-ATT		422-8		372-88	37		*	01/09/21 01/13/21		Bosto OTRE		5				W W		61-4 80-6			0 250
	ield goal pct			476	.41			*	01/16/21		Clem		L				W		85-5			876
	POINT FĠ-ATT		144-3		104-31			*	01/23/21		EORG		CH				W		64-6			250
	-point FG pct			391	.33			*	01/25/21	S	YRAC	USE					W		81-5	8		250
	-pt FG made per game			8.5	6			*	01/30/21		Virgin		ch				L		51-6			250
	REE THROWS-ATT ree throw pct		140-	172 814	166-22 .73			*	02/03/21		NC S						W		64-5			25
	-Throws made per game			8.2		.8		*	02/06/21 02/10/21		TTSB Georg						W W		73-6 57-4		1	0 200
	BOUNDS			529	49			*	02/10/21		ORTH			1			W		60-4			200
	ebounds per game		3	1.1	29			*	02/15/21		Florid		5 EN 17	•			L		60-8			950
	ebounding margin			1.9		-		*	02/20/21		Duke						L		65-6			0
AS	SISTS			234	18	36		*	02/24/21	NI/	<u>с стл</u>	TE							61 6	0		0

Rebounds per game			31.1	29.2
Rebounding margin			+1.9	-
ASSISTS			234	186
Assists per game			13.8	10.9
TURNOVERS			157	152
Turnovers per game			9.2	8.9
Turnover margin			-0.3	-
Assist/turnover ratio			1.5	1.2
STEALS			80	86
Steals per game			4.7	5.1
BLOCKS			70	48
Blocks per game			4.1	2.8
ATTENDANČE			1250	11199
Home games-Avg/Gan	ne		8-156	9-1244
Neutral site-Avg/Game	!		-	0-0
Score by Periods	1st	2nd	Totals	
Virginia	517	611	1128	
Opponents	473	541	1014	

\* - Conference game

NC STATE

MIAMI (FL)

at Louisville

\* 02/24/21

03/01/21

\* 03/06/21

\*



## 2020-21 Virginia Basketball Virginia Team Game-by-Game Comparison (as of Mar 06, 2021) All games



Opponent	1st	2nd	Score	Mar	Total FG	FG Pct	3-Pointers	3FG Pct	Free Throws	FT Pct	Rebou	unds	Assist	T/Over	Block	Steal	Fouls
Towson	42/19	47/35	89-54	+35	35-63/18-49	.556/.367	15-29/7-16	.517/.438	4-4/11-14	1000/.786	34/26	+8	17/9	6/10	5/0	7/1	14/9
San Francisco	24/21 3	36/40	60-61	(1)	21-51/23-58	.412/.397	3-12/13-28	.250/.464	15-18/2-4	.833/.500	36/32	+4	5/14	8/8	6/3	3/6	12/16
SAINT FRANCIS (PA)	45/13 3	31/38	76-51	+25	30-58/18-50	.517/.360	5-22/7-24	.227/.292	11-12/8-13	.917/.615	38/25	+13	18/10	9/10	3/0	5/5	15/12
KENT ST.	29/22 3	33/40	71-64	+7	21-44/25-63	.477/.397	7-18/9-32	.389/.281	22-30/5-6	.733/.833	32/30	+2	14/12	12/12	4/0	6/8	13/25
WILLIAM & MARY	36/14 4	40/26	76-40	+36	28-55/14-50	.509/.280	9-26/3-17	.346/.176	11-14/9-10	.786/.900	35/29	+6	16/6	7/17	5/0	8/3	9/16
Gonzaga	31/44 4	44/54	75-98	(23)	26-54/35-58	.481/.603	10-25/10-20	.400/.500	13-16/18-23	.813/.783	25/31	(6)	14/26	15/7	4/2	4/8	20/17
Notre Dame	30/24 3	36/33	66-57	+9	27-58/18-45	.466/.400	8-26/5-20	.308/.250	4-8/16-21	.500/.762	35/31	+4	14/13	5/7	3/1	3/3	15/11
WAKE FOREST	34/39 3	36/22	70-61	+9	28-52/23-45	.538/.511	6-20/10-19	.300/.526	8-10/5-11	.800/.455	26/26	-	11/12	6/13	1/1	10/4	8/12
Boston College	29/26 3	32/23	61-49	+12	24-53/17-55	.453/.309	4-15/6-21	.267/.286	9-10/9-15	.900/.600	33/37	(4)	7/9	7/11	6/6	3/3	15/10
NOTRE DAME	37/25 4	43/43	80-68	+12	31-57/22-51	.544/.431	12-24/5-22	.500/.227	6-7/19-20	.857/.950	29/27	+2	16/10	8/7	3/2	3/4	17/8
Clemson	33/17 5	52/33	85-50	+35	34-56/21-52	.607/.404	15-27/5-23	.556/.217	2-2/3-4	1000/.750	33/21	+12	22/7	7/9	1/2	6/2	8/8
GEORGIA TECH	32/36 3	32/26	64-62	+2	25-52/24-53	.481/.453	8-18/9-15	.444/.600	6-7/5-6	.857/.833	32/25	+7	14/12	9/6	7/8	2/8	8/11
SYRACUSE	35/26 4	46/32	81-58	+23	29-59/22-59	.492/.373	14-31/5-24	.452/.208	9-11/9-10	.818/.900	41/28	+13	23/10	13/12	5/2	7/9	8/10
Virginia Tech	29/21 2	22/44	51-65	(14)	19-52/22-44	.365/.500	10-28/9-18	.357/.500	3-4/12-14	.750/.857	24/30	(6)	9/13	9/12	1/4	6/2	16/8
NC State	28/24 3	36/33	64-57	+7	19-41/23-53	.463/.434	6-17/4-14	.353/.286	20-22/7-12	.909/.583	24/31	(7)	12/9	11/12	3/0	5/6	13/16
PITTSBURGH	30/27 4	43/39	73-66	+7	25-47/26-60	.532/.433	12-24/4-14	.500/.286	11-14/10-15	.786/.667	27/33	(6)	13/11	12/9	2/1	5/4	15/11
Georgia Tech	20/26 3	37/23	57-49	+8	24-49/18-50	.490/.360	7-20/4-21	.350/.190	2-2/9-11	1000/.818	35/21	+14	16/11	17/8	7/2	2/6	9/9
NORTH CAROLINA	27/18 3	33/30	60-48	+12	19-48/20-58	.396/.345	10-22/2-16	.455/.125	12-19/6-12	.632/.500	34/41	(7)	16/11	6/8	5/2	4/6	14/18
Florida St.	25/45 3	35/36	60-81	(21)	22-47/29-58	.468/.500	9-23/13-24	.391/.542	7-12/10-13	.583/.769	25/31	(6)	14/17	13/5	4/2	3/9	15/12
Duke	36/39 2	29/27	65-66	(1)	26-52/26-51	.500/.510	5-11/9-23	.455/.391	8-10/5-9	.800/.556	32/22	+10	11/16	13/10	4/7	6/7	12/14
NC STATE	23/29 3	38/39	61-68	(7)	20-54/20-44	.370/.455	7-25/5-12	.280/.417	14-14/23-28	1000/.821	30/31	(1)	13/12	8/9	6/4	5/6	19/12
MIAMI (FL)	41/30 2	21/21	62-51	+11	23-57/20-52	.404/.385	8-22/4-15	.364/.267	8-9/7-8	.889/.875	35/32	+3	13/5	8/11	4/4	9/5	8/11
Louisville	28/21	40/37	68-58	+10	27-52/21-57	.519/.368	3-15/5-13	.200/.385	11-11/11-17	1000/.647	34/30	+4	10/8	5/3	8/0	1/2	13/9

Note: Game totals are displayed in the format TEAM/OPPONENT for each category



## 2020-21 Virginia Basketball Virginia Points-Rebounds-Assists (as of Mar 06, 2021) All games



				00	01	02	04	05	10	11
Opponent	Date	Score		CLARK,KIHE	ABDUR-RAHI	BEEKMAN,RE	MCKOY,JUST	NIXON, JAYD	HAUSER,SAM	POINDEXTER
vs Towson	11/25/20	89-54	W	7-0-3	3-0-0	3-2-2	2-5-3	0-1-0	19-8-3	0-0-0
vs San Francisco	11/27/20	60-61	L	9-2-2	DNP	11-4-0	11-6-1	DNP	10-6-0	DNP
SAINT FRANCIS (PA)	12/01/20	76-51	W	0-0-3	0-1-1	2-2-4	7-2-1	DNP	11-6-0	0-0-0
KENT ST.	12/04/20	71-64	W	14-1-3	DNP	4-3-0	0-2-1	DNP	18-7-4	DNP
WILLIAM & MARY	12/22/20	76-40	W	6-2-4	2-1-0	6-2-4	3-1-1	0-0-0	9-3-2	DNP
vs Gonzaga	12/26/20	75-98	L	19-2-4	0-0-0	3-2-4	5-2-0	DNP	10-5-1	DNP
at Notre Dame	12/30/20	66-57	W	19-3-5	DNP	0-1-0	6-6-1	DNP	13-10-4	DNP
WAKE FOREST	01/06/21	70-61	W	10-1-3	DNP	12-1-3	6-5-0	DNP	16-11-3	DNP
at Boston College	01/09/21	61-49	W	12-3-3	DNP	4-3-3	2-4-0	DNP	17-10-1	DNP
NOTRE DAME	01/13/21	80-68	W	12-1-6	DNP	7-4-3	DNP	DNP	15-9-1	DNP
at Clemson	01/16/21	85-50	W	12-0-5	2-0-1	8-5-6	0-1-0	DNP	14-8-2	DNP
GEORGIA TECH	01/23/21	64-62	W	2-3-8	DNP	6-5-3	DNP	DNP	22-6-0	DNP
SYRACUSE	01/25/21	81-58	W	4-4-9	0-0-0	10-5-5	0-0-0	DNP	21-7-3	DNP
at Virginia Tech	01/30/21	51-65	L	11-2-0	DNP	1-1-3	2-2-0	DNP	10-5-1	DNP
at NC State	02/03/21	64-57	W	8-2-6	DNP	8-5-1	0-1-0	DNP	18-5-1	DNP
PITTSBURGH	02/06/21	73-66	W	11-1-8	DNP	4-0-2	DNP	DNP	23-6-1	DNP
at Georgia Tech	02/10/21	57-49	W	14-3-6	DNP	7-5-2	DNP	DNP	8-10-5	DNP
NORTH CAROLINA	02/13/21	60-48	W	6-2-5	0-0-0	1-8-7	DNP	DNP	17-5-2	DNP
at Florida St.	02/15/21	60-81	L	12-3-4	0-0-0	0-2-3	5-2-0	DNP	11-5-0	DNP
at Duke	02/20/21	65-66	L	15-4-2	DNP	0-1-2	0-2-0	DNP	19-8-3	DNP
NC STATE	02/24/21	61-68	L	11-3-7	DNP	2-2-3	4-3-1	DNP	21-2-0	DNP
MIAMI (FL)	03/01/21	62-51	W	2-3-5	DNP	4-0-4	8-6-0	0-0-0	18-6-1	0-0-0
at Louisville	03/06/21	68-58	W	2-1-3	DNP	6-3-4	4-6-0	DNP	24-8-1	DNP
				12	13	21	22	23	24	25
Opponent	Date	Score		COLEMAN,CH	MORSELL,CA	SHEDRICK,K	CAFFARO,FR	STATTMANN,	KATSTRA,AU	III, TREY M
vs Towson	11/25/20	89-54	W	COLEMAN,CH 0-1-0	MORSELL,CA 5-4-2	SHEDRICK,K 2-0-1	CAFFARO,FR 0-1-0	STATTMANN, 8-2-0	KATSTRA,AU 0-0-0	III,TREY M 21-3-0
vs Towson vs San Francisco	11/25/20 11/27/20	89-54 60-61	W	COLEMAN,CH 0-1-0 DNP	MORSELL,CA 5-4-2 4-1-0	SHEDRICK,K 2-0-1 0-3-0	CAFFARO,FR 0-1-0 DNP	STATTMANN, 8-2-0 2-1-0	KATSTRA,AU 0-0-0 DNP	III,TREY M 21-3-0 4-1-0
vs Towson vs San Francisco SAINT FRANCIS (PA)	11/25/20 11/27/20 12/01/20	89-54 60-61 76-51	W L W	COLEMAN,CH 0-1-0 DNP 0-0-0	MORSELL,CA 5-4-2 4-1-0 7-0-2	SHEDRICK,K 2-0-1 0-3-0 12-8-0	CAFFARO,FR 0-1-0 DNP 0-0-0	STATTMANN, 8-2-0 2-1-0 4-4-2	KATSTRA,AU 0-0-0 DNP 0-1-0	III,TREY M 21-3-0 4-1-0 10-4-1
vs Towson vs San Francisco SAINT FRANCIS (PA) KENT ST.	11/25/20 11/27/20 12/01/20 12/04/20	89-54 60-61 76-51 71-64	W L W W	COLEMAN,CH 0-1-0 DNP 0-0-0 DNP	MORSELL,CA 5-4-2 4-1-0 7-0-2 4-0-1	SHEDRICK,K 2-0-1 0-3-0 12-8-0 0-0-0	CAFFARO,FR 0-1-0 DNP 0-0-0 DNP	STATTMANN, 8-2-0 2-1-0 4-4-2 DNP	KATSTRA,AU 0-0-0 DNP 0-1-0 DNP	III,TREY M 21-3-0 4-1-0 10-4-1 8-4-2
vs Towson vs San Francisco SAINT FRANCIS (PA) KENT ST. WILLIAM & MARY	11/25/20 11/27/20 12/01/20 12/04/20 12/22/20	89-54 60-61 76-51 71-64 76-40	W L W W	COLEMAN,CH 0-1-0 DNP 0-0-0 DNP 0-0-0	MORSELL,CA 5-4-2 4-1-0 7-0-2 4-0-1 6-2-0	SHEDRICK,K 2-0-1 0-3-0 12-8-0 0-0-0 10-7-0	CAFFARO,FR 0-1-0 DNP 0-0-0 DNP 2-2-0	STATTMANN, 8-2-0 2-1-0 4-4-2 DNP DNP	KATSTRA,AU 0-0-0 DNP 0-1-0 DNP 3-0-0	III,TREY M 21-3-0 4-1-0 10-4-1 8-4-2 15-4-3
vs Towson vs San Francisco SAINT FRANCIS (PA) KENT ST. WILLIAM & MARY vs Gonzaga	11/25/20 11/27/20 12/01/20 12/04/20 12/22/20 12/22/20 12/26/20	89-54 60-61 76-51 71-64 76-40 75-98	W W W W	COLEMAN,CH 0-1-0 DNP 0-0-0 DNP 0-0-0 DNP	MORSELL,CA 5-4-2 4-1-0 7-0-2 4-0-1 6-2-0 8-1-0	SHEDRICK,K 2-0-1 0-3-0 12-8-0 0-0-0 10-7-0 0-4-2	CAFFARO,FR 0-1-0 DNP 0-0-0 DNP 2-2-0 0-0-1	STATTMANN,           8-2-0           2-1-0           4-4-2           DNP           DNP           DNP           DNP	KATSTRA,AU 0-0-0 DNP 0-1-0 DNP 3-0-0 DNP	III,TREY M 21-3-0 4-1-0 10-4-1 8-4-2 15-4-3 15-3-2
vs Towson vs San Francisco SAINT FRANCIS (PA) KENT ST. WILLIAM & MARY vs Gonzaga at Notre Dame	11/25/20 11/27/20 12/01/20 12/04/20 12/22/20 12/26/20 12/30/20	89-54 60-61 76-51 71-64 76-40 75-98 66-57	W W W W L W	COLEMAN,CH 0-1-0 DNP 0-0-0 DNP 0-0-0 DNP DNP DNP	MORSELL,CA 5-4-2 4-1-0 7-0-2 4-0-1 6-2-0 8-1-0 6-2-1	SHEDRICK,K 2-0-1 0-3-0 12-8-0 0-0-0 10-7-0 0-4-2 2-1-0	CAFFARO,FR 0-1-0 DNP 0-0-0 DNP 2-2-0 0-0-1 DNP	STATTMANN,           8-2-0           2-1-0           4-4-2           DNP           DNP           DNP           DNP           DNP           DNP           DNP	KATSTRA,AU 0-0-0 DNP 0-1-0 DNP 3-0-0 DNP DNP	III,TREY M 21-3-0 4-1-0 10-4-1 8-4-2 15-4-3 15-3-2 5-4-1
vs Towson vs San Francisco SAINT FRANCIS (PA) KENT ST. WILLIAM & MARY vs Gonzaga at Notre Dame WAKE FOREST	11/25/20 11/27/20 12/01/20 12/04/20 12/22/20 12/26/20 12/30/20 01/06/21	89-54 60-61 76-51 71-64 76-40 75-98 66-57 70-61	W W W W L W	COLEMAN,CH 0-1-0 DNP 0-0-0 DNP 0-0-0 DNP DNP DNP DNP	MORSELL,CA 5-4-2 4-1-0 7-0-2 4-0-1 6-2-0 8-1-0 6-2-1 DNP	SHEDRICK,K 2-0-1 0-3-0 12-8-0 0-0-0 10-7-0 0-4-2 2-1-0 2-0-0	CAFFARO,FR 0-1-0 DNP 0-0-0 DNP 2-2-0 0-0-1 DNP DNP	STATTMANN,           8-2-0           2-1-0           4-4-2           DNP	KATSTRA,AU 0-0-0 DNP 0-1-0 DNP 3-0-0 DNP DNP DNP DNP	III,TREY M           21-3-0           4-1-0           10-4-1           8-4-2           15-4-3           15-3-2           5-4-1           13-1-2
vs Towson vs San Francisco SAINT FRANCIS (PA) KENT ST. WILLIAM & MARY vs Gonzaga at Notre Dame WAKE FOREST at Boston College	11/25/20 11/27/20 12/01/20 12/04/20 12/22/20 12/26/20 12/30/20 01/06/21 01/09/21	89-54 60-61 76-51 71-64 76-40 75-98 66-57 70-61 61-49	W W W W L W W	COLEMAN,CH 0-1-0 DNP 0-0-0 DNP 0-0-0 DNP DNP DNP DNP DNP	MORSELL,CA 5-4-2 4-1-0 7-0-2 4-0-1 6-2-0 8-1-0 6-2-1 DNP DNP	SHEDRICK,K           2-0-1           0-3-0           12-8-0           0-0-0           10-7-0           0-4-2           2-1-0           2-0-0           DNP	CAFFARO,FR 0-1-0 DNP 0-0-0 DNP 2-2-0 0-0-1 DNP DNP 0-0-0	STATTMANN,           8-2-0           2-1-0           4-4-2           DNP	KATSTRA,AU 0-0-0 DNP 0-1-0 DNP 3-0-0 DNP DNP DNP DNP DNP	III,TREY M           21-3-0           4-1-0           10-4-1           8-4-2           15-4-3           15-3-2           5-4-1           13-1-2           8-4-0
vs Towson vs San Francisco SAINT FRANCIS (PA) KENT ST. WILLIAM & MARY vs Gonzaga at Notre Dame WAKE FOREST at Boston College NOTRE DAME	11/25/20 11/27/20 12/01/20 12/04/20 12/22/20 12/26/20 12/30/20 01/06/21 01/09/21 01/13/21	89-54 60-61 76-51 71-64 76-40 75-98 66-57 70-61 61-49 80-68	W W W W L W W W	COLEMAN,CH 0-1-0 DNP 0-0-0 DNP 0-0-0 DNP DNP DNP DNP DNP DNP DNP	MORSELL,CA 5-4-2 4-1-0 7-0-2 4-0-1 6-2-0 8-1-0 6-2-1 DNP DNP DNP 15-4-0	SHEDRICK,K           2-0-1           0-3-0           12-8-0           0-0-0           10-7-0           0-4-2           2-1-0           2-0-0           DNP           DNP	CAFFARO,FR 0-1-0 DNP 0-0-0 DNP 2-2-0 0-0-1 DNP DNP 0-0-0 3-1-1	STATTMANN,           8-2-0           2-1-0           4-4-2           DNP	KATSTRA,AU 0-0-0 DNP 0-1-0 DNP 3-0-0 DNP DNP DNP DNP DNP DNP DNP	III,TREY M           21-3-0           4-1-0           10-4-1           8-4-2           15-4-3           15-3-2           5-4-1           13-1-2           8-4-0           10-0-4
vs Towson vs San Francisco SAINT FRANCIS (PA) KENT ST. WILLIAM & MARY vs Gonzaga at Notre Dame WAKE FOREST at Boston College NOTRE DAME at Clemson	11/25/20 11/27/20 12/01/20 12/04/20 12/22/20 12/26/20 12/30/20 01/06/21 01/09/21 01/13/21 01/16/21	89-54 60-61 76-51 71-64 76-40 75-98 66-57 70-61 61-49 80-68 85-50	W L W W U W W W W W	COLEMAN,CH 0-1-0 DNP 0-0-0 DNP 0-0-0 DNP DNP DNP DNP DNP DNP 0-0-0	MORSELL,CA 5-4-2 4-1-0 7-0-2 4-0-1 6-2-0 8-1-0 6-2-1 0NP 0NP 15-4-0 5-1-0	SHEDRICK,K           2-0-1           0-3-0           12-8-0           0-0-0           10-7-0           0-4-2           2-1-0           2-0-0           DNP           DNP           DNP           DNP	CAFFARO,FR 0-1-0 DNP 0-0-0 DNP 2-2-0 0-0-1 DNP DNP 0-0-0 3-1-1 2-2-0	STATTMANN,           8-2-0           2-1-0           4-4-2           DNP	KATSTRA,AU           0-0-0           DNP           0-1-0           DNP           3-0-0           DNP           DNP           DNP           DNP           DNP           DNP           DNP           DNP           DNP           ONP           DNP           ONP           ONP           ONP           ONP           ONP           ONP	III,TREY M           21-3-0           4-1-0           10-4-1           8-4-2           15-4-3           15-3-2           5-4-1           13-1-2           8-4-0           10-0-4           13-3-1
vs Towson vs San Francisco SAINT FRANCIS (PA) KENT ST. WILLIAM & MARY vs Gonzaga at Notre Dame WAKE FOREST at Boston College NOTRE DAME at Clemson GEORGIA TECH	11/25/20 11/27/20 12/01/20 12/04/20 12/22/20 12/26/20 12/30/20 01/06/21 01/09/21 01/13/21 01/16/21 01/23/21	89-54           60-61           76-51           71-64           76-40           75-98           66-57           70-61           61-49           80-68           85-50           64-62	W L W W L W W W W W	COLEMAN,CH 0-1-0 DNP 0-0-0 DNP 0-0-0 DNP DNP DNP DNP 0-0-0 DNP 0-0-0 DNP	MORSELL,CA 5-4-2 4-1-0 7-0-2 4-0-1 6-2-0 8-1-0 6-2-1 DNP DNP DNP 15-4-0 5-1-0 9-4-1	SHEDRICK,K           2-0-1           0-3-0           12-8-0           0-0-0           10-7-0           0-4-2           2-1-0           2-0-0           DNP           DNP           DNP           DNP           DNP           DNP           DNP	CAFFARO,FR 0-1-0 DNP 0-0-0 DNP 2-2-0 0-0-1 DNP DNP 0-0-0 3-1-1 2-2-0 4-3-0	STATTMANN,           8-2-0           2-1-0           4-4-2           DNP	KATSTRA,AU           0-0-0           DNP           0-1-0           DNP           3-0-0           DNP	III,TREY M           21-3-0           4-1-0           10-4-1           8-4-2           15-4-3           15-3-2           5-4-1           13-1-2           8-4-0           10-0-4           13-3-1           3-1-0
vs Towson vs San Francisco SAINT FRANCIS (PA) KENT ST. WILLIAM & MARY vs Gonzaga at Notre Dame WAKE FOREST at Boston College NOTRE DAME at Clemson GEORGIA TECH SYRACUSE	11/25/20 11/27/20 12/01/20 12/04/20 12/22/20 12/26/20 12/30/20 01/06/21 01/09/21 01/13/21 01/16/21 01/23/21 01/25/21	89-54 60-61 76-51 71-64 76-40 75-98 66-57 70-61 61-49 80-68 85-50 64-62 81-58	W L W W U W W W W W W W	COLEMAN,CH 0-1-0 DNP 0-0-0 DNP 0-0-0 DNP DNP DNP DNP 0-0-0 DNP 0-0-0 DNP 0-0-0 DNP	MORSELL,CA 5-4-2 4-1-0 7-0-2 4-0-1 6-2-0 8-1-0 6-2-1 DNP DNP DNP 15-4-0 5-1-0 9-4-1 7-2-0	SHEDRICK,K           2-0-1           0-3-0           12-8-0           0-0-0           10-7-0           0-4-2           2-1-0           2-0-0           DNP	CAFFARO,FR 0-1-0 DNP 0-0-0 DNP 2-2-0 0-0-1 DNP 0-0-0 3-1-1 2-2-0 4-3-0 2-2-0	STATTMANN,           8-2-0           2-1-0           4-4-2           DNP	KATSTRA,AU           0-0-0           DNP           0-1-0           DNP           3-0-0           DNP	III,TREY M           21-3-0           4-1-0           10-4-1           8-4-2           15-4-3           15-3-2           5-4-1           13-1-2           8-4-0           10-0-4           13-3-1           3-10           16-7-2
vs Towson vs San Francisco SAINT FRANCIS (PA) KENT ST. WILLIAM & MARY vs Gonzaga at Notre Dame WAKE FOREST at Boston College NOTRE DAME at Clemson GEORGIA TECH SYRACUSE at Virginia Tech	11/25/20 11/27/20 12/01/20 12/04/20 12/22/20 12/26/20 12/30/20 01/06/21 01/09/21 01/13/21 01/16/21 01/23/21 01/25/21 01/30/21	89-54 60-61 76-51 71-64 76-40 75-98 66-57 70-61 61-49 80-68 85-50 64-62 81-58 51-65	W W W W W W W W W W W	COLEMAN,CH 0-1-0 DNP 0-0-0 DNP 0-0-0 DNP DNP DNP DNP 0-0-0 DNP 0-0-0 DNP DNP 0-0-0 DNP 0-0-0	MORSELL,CA 5-4-2 4-1-0 7-0-2 4-0-1 6-2-0 8-1-0 6-2-1 DNP DNP DNP 15-4-0 5-1-0 9-4-1 7-2-0 4-1-2	SHEDRICK,K           2-0-1           0-3-0           12-8-0           0-0-0           10-7-0           0-4-2           2-1-0           2-0-0           DNP	CAFFARO,FR 0-1-0 DNP 0-0-0 DNP 2-2-0 0-0-1 DNP 0-0-0 3-1-1 2-2-0 4-3-0 2-2-0 0-2-0	STATTMANN,           8-2-0           2-1-0           4-4-2           DNP	KATSTRA,AU           0-0-0           DNP           0-1-0           DNP           3-0-0           DNP           DNP	III,TREY M           21-3-0           4-1-0           10-4-1           8-4-2           15-4-3           15-3-2           5-4-1           13-1-2           8-4-0           10-0-4           13-3-1           3-1-0           16-7-2           10-6-1
vs Towson vs San Francisco SAINT FRANCIS (PA) KENT ST. WILLIAM & MARY vs Gonzaga at Notre Dame WAKE FOREST at Boston College NOTRE DAME at Clemson GEORGIA TECH SYRACUSE at Virginia Tech at NC State	11/25/20 11/27/20 12/01/20 12/04/20 12/22/20 12/26/20 12/30/20 01/06/21 01/09/21 01/13/21 01/13/21 01/23/21 01/25/21 01/30/21 02/03/21	89-54 60-61 76-51 71-64 76-40 75-98 66-57 70-61 61-49 80-68 85-50 64-62 81-58 51-65 64-57	W U W W U W W W W W W U U U U U	COLEMAN,CH 0-1-0 DNP 0-0-0 DNP 0-0-0 DNP DNP DNP 0-0-0 DNP 0-0-0 DNP DNP DNP DNP DNP DNP DNP DNP	MORSELL,CA 5-4-2 4-1-0 7-0-2 4-0-1 6-2-0 8-1-0 6-2-1 DNP DNP 15-4-0 5-1-0 9-4-1 7-2-0 4-1-2 0-0-1	SHEDRICK,K           2-0-1           0-3-0           12-8-0           0-0-0           10-7-0           0-4-2           2-1-0           2-0-0           DNP	CAFFARO,FR 0-1-0 DNP 0-0-0 DNP 2-2-0 0-0-1 DNP 0-0-0 3-1-1 2-2-0 4-3-0 2-2-0 0-2-0 0-2-0 0-0-0	STATTMANN,           8-2-0           2-1-0           4-4-2           DNP	KATSTRA,AU           0-0-0           DNP           0-1-0           DNP           3-0-0           DNP           DNP	III,TREY M           21-3-0           4-1-0           10-4-1           8-4-2           15-3-2           5-4-1           13-1-2           8-4-0           10-0-4           13-3-1           3-100           16-7-2           10-6-1           18-5-0
vs Towson vs San Francisco SAINT FRANCIS (PA) KENT ST. WILLIAM & MARY vs Gonzaga at Notre Dame WAKE FOREST at Boston College NOTRE DAME at Clemson GEORGIA TECH SYRACUSE at Virginia Tech at NC State PITTSBURGH	11/25/20 11/27/20 12/01/20 12/04/20 12/22/20 12/26/20 12/30/20 01/06/21 01/09/21 01/13/21 01/16/21 01/23/21 01/25/21 01/25/21 01/30/21 02/03/21 02/06/21	89-54 60-61 76-51 71-64 76-40 75-98 66-57 70-61 61-49 80-68 85-50 64-62 81-58 51-65 64-57 73-66	W W W U W W W W W W W U U U U U U	COLEMAN,CH 0-1-0 DNP 0-0-0 DNP 0-0-0 DNP DNP DNP 0-0-0 DNP 0-0-0 DNP 0-0-0 DNP DNP DNP DNP DNP DNP	MORSELL,CA 5-4-2 4-1-0 7-0-2 4-0-1 6-2-0 8-1-0 6-2-1 DNP DNP 15-4-0 5-1-0 9-4-1 7-2-0 4-1-2 0-0-1 0-0-0	SHEDRICK,K           2-0-1           0-3-0           12-8-0           0-0-0           10-7-0           0-4-2           2-1-0           2-0-0           DNP	CAFFARO,FR 0-1-0 DNP 0-0-0 DNP 2-2-0 0-0-1 DNP 0-0-0 3-1-1 2-2-0 4-3-0 2-2-0 0-2-0 0-2-0 0-0-0-0 0-0 0-0-0 0-0 0-0-0 0	STATTMANN,           8-2-0           2-1-0           4-4-2           DNP	KATSTRA,AU           0-0-0           DNP           0-1-0           DNP           3-0-0           DNP           DNP	III,TREY M           21-3-0           4-1-0           10-4-1           8-4-2           15-4-3           15-3-2           5-4-1           13-1-2           8-4-0           10-0-4           13-3-1           3-10           16-7-2           10-6-1           18-5-0           8-4-0
vs Towson vs San Francisco SAINT FRANCIS (PA) KENT ST. WILLIAM & MARY vs Gonzaga at Notre Dame WAKE FOREST at Boston College NOTRE DAME at Clemson GEORGIA TECH SYRACUSE at Virginia Tech at NC State PITTSBURGH at Georgia Tech	11/25/20 11/27/20 12/01/20 12/04/20 12/22/20 12/26/20 12/30/20 01/06/21 01/09/21 01/13/21 01/16/21 01/23/21 01/25/21 01/30/21 02/03/21 02/06/21 02/10/21	89-54 60-61 76-51 71-64 75-98 66-57 70-61 61-49 80-68 85-50 64-62 81-58 51-65 64-57 73-66 57-49	W U W W U W W W W W U U U U U U U U U U	COLEMAN,CH 0-1-0 DNP 0-0-0 DNP 0-0-0 DNP DNP DNP 0-0-0 DNP 0-0-0 DNP DNP DNP DNP DNP DNP DNP DNP DNP	MORSELL,CA           5-4-2           4-1-0           7-0-2           4-0-1           6-2-0           8-1-0           6-2-1           DNP           DNP           5-1-0           9-4-1           7-2-0           4-1-2           0-0-1           0-0-0           0-0-0	SHEDRICK,K           2-0-1           0-3-0           12-8-0           0-0-0           10-7-0           0-4-2           2-1-0           2-0-0           DNP           ONP           ON           ON	CAFFARO,FR 0-1-0 DNP 0-0-0 DNP 2-2-0 0-0-1 DNP 0-0-0 3-1-1 2-2-0 4-3-0 2-2-0 4-3-0 0-2-0 0-2-0 0-0-0 0-0-0 0-1-0 DNP	STATTMANN,           8-2-0           2-1-0           4-4-2           DNP	KATSTRA,AU           0-0-0           DNP           0-1-0           DNP           3-0-0           DNP           DNP	III,TREY M         21-3-0         4-1-0         10-4-1         8-4-2         15-4-3         15-3-2         5-4-1         13-1-2         8-4-0         10-0-4         13-3-1         3-1-0         16-7-2         10-6-1         18-5-0         8-4-0         18-5-1
vs Towson vs San Francisco SAINT FRANCIS (PA) KENT ST. WILLIAM & MARY vs Gonzaga at Notre Dame WAKE FOREST at Boston College NOTRE DAME at Clemson GEORGIA TECH SYRACUSE at Virginia Tech at NC State PITTSBURGH at Georgia Tech NORTH CAROLINA	11/25/20 11/27/20 12/01/20 12/04/20 12/22/20 12/26/20 12/30/20 01/06/21 01/09/21 01/13/21 01/16/21 01/23/21 01/25/21 01/30/21 02/03/21 02/06/21 02/10/21 02/13/21	89-54           60-61           76-51           71-64           76-70           66-57           70-61           61-49           80-68           85-50           64-62           81-58           51-65           64-57           73-66           57-49           60-48	W W W W W W W W W W W W W W W W W W W	COLEMAN,CH 0-1-0 DNP 0-0-0 DNP 0-0-0 DNP DNP 0-0-0 DNP 0-0-0 DNP 0-0-0 DNP 0-0-0 DNP 0-0-0 DNP 0-0-0 DNP 0-0-0 DNP 0-0-0 DNP 0-0-0 0 DNP	MORSELL,CA           5-4-2           4-1-0           7-0-2           4-0-1           6-2-0           8-1-0           6-2-1           DNP           DNP           5-1-0           9-4-1           7-2-0           4-1-2           0-0-1           0-0-0           0-0-0           0-0-0           2-1-0	SHEDRICK,K           2-0-1           0-3-0           12-8-0           0-0-0           10-7-0           0-4-2           2-1-0           2-1-0           DNP           DNP           DNP           DNP           DNP           DNP           DNP           ONP           ONO           ONO           ONO           ONO           ONO           ONO           ONO <t< td=""><td>CAFFARO,FR 0-1-0 DNP 0-0-0 DNP 2-2-0 0-0-1 DNP 0-0-0 3-1-1 2-2-0 4-3-0 2-2-0 4-3-0 0-2-0 0-0-0 0-0-0 0-1-0 DNP 1-2-0</td><td>STATTMANN,           8-2-0           2-1-0           4-4-2           DNP           DNP</td><td>KATSTRA,AU           0-0-0           DNP           0-1-0           DNP           3-0-0           DNP           DNP</td><td>III,TREY M           21-3-0           4-1-0           10-4-1           8-4-2           15-4-3           15-3-2           5-4-1           13-1-2           8-4-0           10-0-4           13-3-1           3-1-0           16-7-2           10-6-1           18-5-0           8-4-0           18-5-1           12-0-1</td></t<>	CAFFARO,FR 0-1-0 DNP 0-0-0 DNP 2-2-0 0-0-1 DNP 0-0-0 3-1-1 2-2-0 4-3-0 2-2-0 4-3-0 0-2-0 0-0-0 0-0-0 0-1-0 DNP 1-2-0	STATTMANN,           8-2-0           2-1-0           4-4-2           DNP	KATSTRA,AU           0-0-0           DNP           0-1-0           DNP           3-0-0           DNP           DNP	III,TREY M           21-3-0           4-1-0           10-4-1           8-4-2           15-4-3           15-3-2           5-4-1           13-1-2           8-4-0           10-0-4           13-3-1           3-1-0           16-7-2           10-6-1           18-5-0           8-4-0           18-5-1           12-0-1
vs Towson vs San Francisco SAINT FRANCIS (PA) KENT ST. WILLIAM & MARY vs Gonzaga at Notre Dame WAKE FOREST at Boston College NOTRE DAME at Olemson GEORGIA TECH SYRACUSE at Virginia Tech at NC State PITTSBURGH at Georgia Tech NORTH CAROLINA at Florida St.	11/25/20 11/27/20 12/01/20 12/04/20 12/22/20 12/26/20 12/30/20 01/06/21 01/09/21 01/13/21 01/16/21 01/23/21 01/25/21 01/30/21 02/03/21 02/06/21 02/10/21 02/13/21 02/15/21	89-54           60-61           76-51           71-64           76-70           75-98           66-57           70-61           61-49           80-68           85-50           64-62           81-58           51-65           64-57           73-66           57-49           60-81	W W W W W W W W W W W W W W W W W	COLEMAN,CH 0-1-0 DNP 0-0-0 DNP 0-0-0 DNP DNP 0-0-0 DNP 0-0 DNP 0-0 DNP 0-0 DNP 0-0 DNP 0-0 DNP 0-0 DNP 0-0 DNP 0-0 DNP	MORSELL,CA           5-4-2           4-1-0           7-0-2           4-0-1           6-2-0           8-1-0           6-2-1           DNP           DNP           5-1-0           9-4-1           7-2-0           4-1-2           0-0-1           0-0-0           0-0-0           2-1-0           3-2-2	SHEDRICK,K           2-0-1           0-3-0           12-8-0           0-0-0           10-7-0           0-4-2           2-1-0           2-0-0           DNP           DNP           DNP           DNP           DNP           DNP           0-0-0           0-0-0           0-0-0           0-0-0           0-0-0           0-0-1-0	CAFFARO,FR         0-1-0         DNP         0-0-0         DNP         2-2-0         0-0-1         DNP         0-0-0         3-1-1         2-2-0         3-1-1         2-2-0         4-3-0         2-2-0         0-2-2-0         0-2-0         0-0-0         0-10         DNP         1-2-0         DNP	STATTMANN,           8-2-0           2-1-0           4-4-2           DNP	KATSTRA,AU           0-0-0           DNP           0-1-0           DNP           3-0-0           DNP           DNP	III,TREY M           21-3-0           4-1-0           10-4-1           8-4-2           15-4-3           15-3-2           5-4-1           13-1-2           8-4-0           10-0-4           13-3-1           3-1-0           16-7-2           10-6-1           18-5-0           8-4-0           18-5-1           12-0-1           13-5-3
vs Towson vs San Francisco SAINT FRANCIS (PA) KENT ST. WILLIAM & MARY vs Gonzaga at Notre Dame WAKE FOREST at Boston College NOTRE DAME at Boston College NOTRE DAME at Clemson GEORGIA TECH SYRACUSE at Virginia Tech at NC State PITTSBURGH at Georgia Tech NORTH CAROLINA at Florida St. at Duke	11/25/20 11/27/20 12/01/20 12/04/20 12/22/20 12/26/20 12/30/20 01/06/21 01/09/21 01/13/21 01/13/21 01/25/21 01/25/21 01/30/21 02/03/21 02/03/21 02/10/21 02/13/21 02/15/21 02/15/21	89-54           60-61           76-51           71-64           76-70           66-57           70-61           61-49           80-68           85-50           64-62           81-58           51-65           64-57           73-66           57-49           60-48           60-81           60-81           65-66	<ul> <li>W</li> <li>W</li></ul>	COLEMAN,CH 0-1-0 DNP 0-0-0 DNP 0-0-0 DNP DNP DNP 0-0-0 DNP 0-0 DNP 0-0-0 DNP 0-0 DNP 0-0 DNP 0-0 DNP 0-0 DNP 0-0 DNP 0-0 DNP 0-0 DNP 0-0 DNP 0-0 DNP 0-0 DNP 0-0 DNP 0-0 DNP 0-0 DNP 0-0 DNP 0-0 DNP 0-0 DNP	MORSELL,CA           5-4-2           4-1-0           7-0-2           4-0-1           6-2-0           8-1-0           6-2-1           DNP           15-4-0           5-1-0           9-4-1           7-2-0           4-1-2           0-0-1           0-0-0           2-1-0           3-2-2           7-2-2	SHEDRICK,K           2-0-1           0-3-0           12-8-0           0-0-0           10-7-0           0-4-2           2-1-0           2-0-0           DNP           DNP           DNP           DNP           DNP           DNP           ONP           ON           ON           ON           O	CAFFARO,FR           0-1-0           DNP           0-0-0           DNP           2-2-0           0-0-1           DNP           0-0-2           0-0-0           3-1-1           2-2-0           4-3-0           2-2-0           0-2-2-0           0-2-0           0-0-0           0-1-0           DNP           0-2-0           0-2-0           0-2-0           0-1-0           DNP           1-2-0           DNP           1-2-0           DNP           0-0-0	STATTMANN,           8-2-0           2-1-0           4-4-2           DNP	KATSTRA,AU           0-0-0           DNP           0-1-0           DNP           3-0-0           DNP           DNP	III,TREY M           21-3-0           4-1-0           10-4-1           8-4-2           15-4-3           15-3-2           5-4-1           13-1-2           8-4-0           10-0-4           13-3-1           3-1-0           16-7-2           10-6-1           18-5-0           8-4-0           18-5-1           12-0-1           13-5-3           4-2-1
vs Towson vs San Francisco SAINT FRANCIS (PA) KENT ST. WILLIAM & MARY vs Gonzaga at Notre Dame WAKE FOREST at Boston College NOTRE DAME at Boston College NOTRE DAME at Clemson GEORGIA TECH SYRACUSE at Virginia Tech at NC State PITTSBURGH at Georgia Tech NORTH CAROLINA at Florida St. at Duke NC STATE	11/25/20 11/27/20 12/01/20 12/04/20 12/22/20 12/26/20 12/30/20 01/06/21 01/09/21 01/13/21 01/13/21 01/25/21 01/25/21 02/03/21 02/06/21 02/06/21 02/13/21 02/15/21 02/15/21 02/20/21 02/24/21	89-54           60-61           76-51           71-64           76-70           66-57           70-61           61-49           80-68           85-50           64-62           81-58           51-65           64-57           73-66           57-49           60-48           60-81           65-66           61-68	<ul> <li>W</li> <li>L</li> <li>W</li> <li>U</li> <li>L</li> <li>L</li> <li>L</li> </ul>	COLEMAN,CH 0-1-0 DNP 0-0-0 DNP 0-0-0 DNP DNP DNP 0-0-0 DNP 0-0-0 DNP 0-0-0 DNP 0-0-0 DNP 0-0-0 DNP 0-0-0 DNP 0-0-0 DNP 0-0-0 DNP 0-0-0 0-0 0-0 0-0 0-0 0-0 0-0	MORSELL,CA           5-4-2           4-1-0           7-0-2           4-0-1           6-2-0           8-1-0           6-2-1           DNP           15-4-2           9-4-1           7-2-0           4-1-2           0-0-1           0-0-2           0-0-1           0-0-0           0-0-0           2-1-0           3-2-2           7-2-2           0-1-0	SHEDRICK,K           2-0-1           0-3-0           12-8-0           0-0-0           10-7-0           0-4-2           2-1-0           2-0-0           DNP           DNP           DNP           DNP           DNP           DNP           ONP           ONP           DNP           DNP <t< td=""><td>CAFFARO,FR         0-1-0         DNP         0-0-0         DNP         2-2-0         0-0-1         DNP         0-0-1         DNP         2-2-0         0-0-1         DNP         0-0-1         0-0-1         0-0-1         0-0-0         3-1-1         2-2-0         0-2-2-0         0-2-0         0-2-0         0-0-0         0-1-0         DNP         0-1-0         DNP         0-1-0         0-1-0         0-0-0</td><td>STATTMANN,         8-2-0         2-1-0         4-4-2         DNP         DNP      <tr< td=""><td>KATSTRA,AU           0-0-0           DNP           0-1-0           DNP           3-0-0           DNP           DNP</td><td>III,TREY M         21-3-0         4-1-0         10-4-1         8-4-2         15-4-3         15-3-2         5-4-1         13-1-2         8-4-0         10-0-4         13-3-1         3-1-0         16-7-2         10-6-1         18-5-0         8-4-0         18-5-1         12-0-1         13-5-3         4-2-1         2-1-2</td></tr<></td></t<>	CAFFARO,FR         0-1-0         DNP         0-0-0         DNP         2-2-0         0-0-1         DNP         0-0-1         DNP         2-2-0         0-0-1         DNP         0-0-1         0-0-1         0-0-1         0-0-0         3-1-1         2-2-0         0-2-2-0         0-2-0         0-2-0         0-0-0         0-1-0         DNP         0-1-0         DNP         0-1-0         0-1-0         0-0-0	STATTMANN,         8-2-0         2-1-0         4-4-2         DNP         DNP <tr< td=""><td>KATSTRA,AU           0-0-0           DNP           0-1-0           DNP           3-0-0           DNP           DNP</td><td>III,TREY M         21-3-0         4-1-0         10-4-1         8-4-2         15-4-3         15-3-2         5-4-1         13-1-2         8-4-0         10-0-4         13-3-1         3-1-0         16-7-2         10-6-1         18-5-0         8-4-0         18-5-1         12-0-1         13-5-3         4-2-1         2-1-2</td></tr<>	KATSTRA,AU           0-0-0           DNP           0-1-0           DNP           3-0-0           DNP           DNP	III,TREY M         21-3-0         4-1-0         10-4-1         8-4-2         15-4-3         15-3-2         5-4-1         13-1-2         8-4-0         10-0-4         13-3-1         3-1-0         16-7-2         10-6-1         18-5-0         8-4-0         18-5-1         12-0-1         13-5-3         4-2-1         2-1-2
vs Towson vs San Francisco SAINT FRANCIS (PA) KENT ST. WILLIAM & MARY vs Gonzaga at Notre Dame WAKE FOREST at Boston College NOTRE DAME at Boston College NOTRE DAME at Clemson GEORGIA TECH SYRACUSE at Virginia Tech at NC State PITTSBURGH at Georgia Tech NORTH CAROLINA at Florida St. at Duke	11/25/20 11/27/20 12/01/20 12/04/20 12/22/20 12/26/20 12/30/20 01/06/21 01/09/21 01/13/21 01/13/21 01/25/21 01/25/21 01/30/21 02/03/21 02/03/21 02/10/21 02/13/21 02/15/21 02/15/21	89-54           60-61           76-51           71-64           76-70           66-57           70-61           61-49           80-68           85-50           64-62           81-58           51-65           64-57           73-66           57-49           60-48           60-81           60-81           65-66	W           L           W           U           U           L           L           L           W	COLEMAN,CH 0-1-0 DNP 0-0-0 DNP 0-0-0 DNP DNP DNP 0-0-0 DNP 0-0 DNP 0-0-0 DNP 0-0 DNP 0-0 DNP 0-0 DNP 0-0 DNP 0-0 DNP 0-0 DNP 0-0 DNP 0-0 DNP 0-0 DNP 0-0 DNP 0-0 DNP 0-0 DNP 0-0 DNP 0-0 DNP 0-0 DNP 0-0 DNP	MORSELL,CA           5-4-2           4-1-0           7-0-2           4-0-1           6-2-0           8-1-0           6-2-1           DNP           15-4-0           5-1-0           9-4-1           7-2-0           4-1-2           0-0-1           0-0-0           2-1-0           3-2-2           7-2-2	SHEDRICK,K           2-0-1           0-3-0           12-8-0           0-0-0           10-7-0           0-4-2           2-1-0           2-0-0           DNP           DNP           DNP           DNP           DNP           DNP           ONP           ON           ON           ON           O	CAFFARO,FR           0-1-0           DNP           0-0-0           DNP           2-2-0           0-0-1           DNP           0-0-2           0-0-0           3-1-1           2-2-0           4-3-0           2-2-0           0-2-2-0           0-2-0           0-0-0           0-1-0           DNP           0-2-0           0-2-0           0-2-0           0-1-0           DNP           1-2-0           DNP           1-2-0           DNP           0-0-0	STATTMANN,           8-2-0           2-1-0           4-4-2           DNP	KATSTRA,AU           0-0-0           DNP           0-1-0           DNP           3-0-0           DNP           DNP	III,TREY M           21-3-0           4-1-0           10-4-1           8-4-2           15-4-3           15-3-2           5-4-1           13-1-2           8-4-0           10-0-4           13-3-1           3-1-0           16-7-2           10-6-1           18-5-0           8-4-0           18-5-1           12-0-1           13-5-3           4-2-1



## 2020-21 Virginia Basketball Virginia Points-Rebounds-Assists (as of Mar 06, 2021) All games

				30	33	53
Opponent	Date	Score		HUFF, JAY	MCCORKLE,C	WOLDETENSA
vs Towson	11/25/20	89-54	W	14-4-0	0-1-2	5-2-1
vs San Francisco	11/27/20	60-61	L	4-7-1	DNP	5-0-1
SAINT FRANCIS (PA)	12/01/20	76-51	W	13-5-0	2-2-0	8-3-4
KENT ST.	12/04/20	71-64	W	18-11-1	DNP	5-1-2
WILLIAM & MARY	12/22/20	76-40	W	9-4-1	0-0-1	5-2-0
vs Gonzaga	12/26/20	75-98	L	9-6-0	DNP	6-0-0
at Notre Dame	12/30/20	66-57	W	15-5-1	DNP	0-1-1
WAKE FOREST	01/06/21	70-61	W	11-3-0	DNP	0-2-0
at Boston College	01/09/21	61-49	W	18-8-0	0-0-0	0-0-0
NOTRE DAME	01/13/21	80-68	W	18-5-1	DNP	DNP
at Clemson	01/16/21	85-50	W	12-7-5	3-1-1	14-5-1
GEORGIA TECH	01/23/21	64-62	W	18-5-2	DNP	0-0-0
SYRACUSE	01/25/21	81-58	W	21-12-2	0-0-0	0-1-2
at Virginia Tech	01/30/21	51-65	L	13-4-1	DNP	0-0-1
at NC State	02/03/21	64-57	W	12-6-3	DNP	0-0-0
PITTSBURGH	02/06/21	73-66	W	13-8-0	DNP	14-2-2
at Georgia Tech	02/10/21	57-49	W	6-9-1	DNP	4-1-1
NORTH CAROLINA	02/13/21	60-48	W	18-12-0	0-0-0	3-2-1
at Florida St.	02/15/21	60-81	L	4-2-1	0-0-0	12-1-1
at Duke	02/20/21	65-66	L	20-12-1	DNP	DNP
NC STATE	02/24/21	61-68	L	19-11-0	DNP	DNP
MIAMI (FL)	03/01/21	62-51	W	7-7-0	DNP	3-2-1
at Louisville	03/06/21	68-58	W	10-6-0	DNP	5-3-1





## 2020-21 Virginia Basketball Virginia Game-by-Game Highs (as of Mar 06, 2021) All games



Opponent	Date	Score	Points	Rebounds	Assists	Steals	Blocked shots
vs Towson	11/25/20	89-54	21-Trey Murphy III	8-Sam Hauser	3-Justin McKoy Kihei Clark Sam Hauser	2-Reece Beekman Casey Morsell	3-Jay Huff
vs San Francisco	11/27/20	60-61	11-Justin McKoy Reece Beekman	7-Jay Huff	2-Kihei Clark	1-Kihei Clark Trey Murphy III Kody Stattmann	2-Jay Huff
SAINT FRANCIS (PA)	12/01/20	76-51	13-Jay Huff	8-Kadin Shedrick	4-Tomas Woldetensa Reece Beekman	3-Reece Beekman	3-Jay Huff
KENT ST.	12/04/20	71-64	18-Sam Hauser Jay Huff	11-Jay Huff	4-Sam Hauser	2-Tomas Woldetensa Trey Murphy III Reece Beekman	2-Jay Huff
WILLIAM & MARY	12/22/20	76-40	15-Trey Murphy III	7-Kadin Shedrick	4-Reece Beekman Kihei Clark	2-Kihei Clark	3-Jay Huff
vs Gonzaga	12/26/20	75-98	19-Kihei Clark	6-Jay Huff	4-Kihei Clark Reece Beekman	1-Tomas Woldetensa Trey Murphy III Sam Hauser Kadin Shedrick	3-Jay Huff
at Notre Dame	12/30/20	66-57	19-Kihei Clark	10-Sam Hauser	5-Kihei Clark	2-Casey Morsell	1-Casey Morsell Jay Huff Trey Murphy III
WAKE FOREST	01/06/21	70-61	16-Sam Hauser	11-Sam Hauser	3-Sam Hauser Kihei Clark Reece Beekman	5-Reece Beekman	1-Jay Huff
t Boston College	01/09/21	61-49	18-Jay Huff	10-Sam Hauser	3-Kihei Clark Reece Beekman	2-Sam Hauser	5-Jay Huff
NOTRE DAME	01/13/21	80-68	18-Jay Huff	9-Sam Hauser	6-Kihei Clark	3-Reece Beekman	2-Jay Huff
at Clemson	01/16/21	85-50	14-Tomas Woldetensa Sam Hauser	8-Sam Hauser	6-Reece Beekman	2-Reece Beekman Tomas Woldetensae	1-Sam Hauser
GEORGIA TECH	01/23/21	64-62	22-Sam Hauser	6-Sam Hauser	8-Kihei Clark	1-Reece Beekman Sam Hauser	5-Jay Huff
SYRACUSE	01/25/21	81-58	21-Jay Huff Sam Hauser	12-Jay Huff	9-Kihei Clark	2-Reece Beekman Kihei Clark	2-Jay Huff Trey Murphy III
at Virginia Tech	01/30/21	51-65	13-Jay Huff	6-Trey Murphy III	3-Reece Beekman	1-Trey Murphy III Jay Huff Casey Morsell Kihei Clark Tomas Woldetensae Sam Hauser	1-Jay Huff
at NC State	02/03/21	64-57	18-Sam Hauser Trey Murphy III	6-Jay Huff	6-Kihei Clark	2-Kihei Clark Jay Huff	2-Reece Beekman
PITTSBURGH	02/06/21	73-66	23-Sam Hauser	8-Jay Huff	8-Kihei Clark	2-Reece Beekman Trey Murphy III	2-Jay Huff
at Georgia Tech	02/10/21	57-49	18-Trey Murphy III	10-Sam Hauser	6-Kihei Clark	1-Sam Hauser Jay Huff	4-Jay Huff
NORTH CAROLINA at Florida St.	02/13/21 02/15/21	60-48 60-81	18-Jay Huff 13-Trey Murphy III	12-Jay Huff 5-Sam Hauser Trey Murphy III	7-Reece Beekman 4-Kihei Clark	2-Trey Murphy III 1-Kihei Clark Tomas Woldetensae Sam Hauser	4-Jay Huff 2-Jay Huff
at Duke	02/20/21	65-66	,	12-Jay Huff	3-Sam Hauser	3-Kihei Clark	2-Jay Huff
NC STATE	02/24/21	61-68	21-Sam Hauser	11-Jay Huff	7-Kihei Clark	3-Jay Huff	5-Jay Huff
MIAMI (FL)	03/01/21	62-51	18-Sam Hauser	7-Jay Huff	5-Kihei Clark	3-Trey Murphy III	2-Sam Hauser
at Louisville	03/06/21	68-58	24-Sam Hauser	8-Sam Hauser	4-Reece Beekman	1-Kihei Clark	4-Jay Huff

## Individual Career History

Jabri Abdur-Rahim



TOTAL 99-41 1786/18.0 299-506 .591 63-160 .394



						J													
			Total		3-Point		F-Throw	s		Rebo	unds								Scoring
Season	gp-gs	min/avg	fg-fga	pct	fg-fga	pct	ft-fta	pct	off	def	tot	avg	pf	fo	ast	to	blk	stl	pts avg
2020-21	8-0	37/4.6	2-10	.200	1-7	.143		1.000	0	2	2	0.3	7 7	0	2	1	1 1	1	7 0.9
TOTAL	8-0	37/4.6	2-10	.200	1-7	.143	2-2	1.000	0	2	2	0.3	1	0	2	1	I	1	7 0.9
							Reece Be	ekmar	า										
		1	Total		3-Point	1	F-Throw	s		Rebo	unds	1							Scoring
Season	qp-qs	min/avg	fg-fga	pct	fg-fga	pct	ft-fta	pct	off	def	tot	avg	pf	fo	ast	to	blk	stl	pts avg
2020-21	23-18	663/28.8	38-97	.392	8-31	.258	25-33	.758	3	63	66	2.9	34	0	68	27	8	27	109 4.7
TOTAL	23-18	663/28.8	38-97	.392	8-31	.258	25-33	.758	3	63	66	2.9	34	0	68	27	8	27	109 4.7
						F	rancisco	Caffar	0										
		1	Total	1	3-Point	1	F-Throw	_		Rebo	unde	1						Ι	Scoring
Season	qp-qs	min/avg	fg-fga	pct	fq-fqa	pct	ft-fta	pct	off	def	tot	avg	pf	fo	ast	to	blk	stl	pts avg
2019-20	<u>99 95</u> 20-2	152/7.6	<u>9-17</u>	.529	0-0	.000	10-15	.667	10	14	24	1.2	24	0	0	9	5	2	28 1.4
2020-21	16-0	108/6.8	6-12	.500	0-0	.000	8-10	.800	9	11	20	1.3	15	0	2	6	1	ō	20 1.3
TOTAL	36-2	260/7.2	15-29	.517	0-0	.000	18-25	.720	19	25	44	1.2	39	0	2	15	6	2	48 1.3
							Kihei C	lark											
			Total		3-Point		F-Throw	s		Rebo	unds	1						I	Scoring
Season	gp-gs	min/avg	fg-fga	pct	fg-fga	pct	ft-fta	pct	off	def	tot	avg	pf	fo	ast	to	blk	stl	pts avg
2018-19	38-20	1018/26.8	55-157	.350	29-85	.341	33-40	.825	16	73	89	2.3	52	0	97	39	0	28	172 4.5
2019-20		1114/37.1	105-280	.375	36-96	.375	78-89	.876	11	114	125	4.2	54	0	176	105	3	37	324 10.8
2020-21	23-21 91-71	782/34.0	78-188 238-625	.415 .381	17-53	.321 .350	45-60 156-189	.750 .825	5 32	41 228	46	2.0 2.9	30 136	0 0	104 377	51 195	0 3	17 82	218 9.5 714 7.8
TOTAL	91-71	2914/32.0	230-020	.301	82-234	.300	100-109	.020	32	220	260	2.9	130	U	377	190	3	ozj	/14 /.0
							Chase Co	lemar	ו										
			Total		3-Point		F-Throw	s		Rebo	unds								Scoring
Season	gp-gs	min/avg	fg-fga	pct	fg-fga	pct	ft-fta	pct	off	def	tot	avg	pf	fo	ast	to	blk	stl	pts avg
2019-20	17-0	87/5.1	5-18	.278	2-8	.250	0-0	.000	0	8	8	0.5	9	0	4	7	0	5	12 0.7
2020-21	5-0	6/1.2		1.000	0-0	.000	0-0	.000	0	1 9	1 9	0.2	1	0	0	0 7	0	0	2 0.4
TOTAL	22-0	93/4.2	6-19	.316	2-8	.250	0-0	.000	0	9	9	0.4	10	0	4	1	0	5	14 0.6
							Sam Ha	user											
			Total		3-Point		F-Throw	s		Rebo	unds								Scoring
Season	gp-gs	min/avg	fg-fga	pct	fg-fga	pct	ft-fta	pct	off	def	tot	avg	pf	fo	ast		blk	stl	pts avg
2020-21	23-23	785/34.1	135-261	.517	59-133	.444	35-40	.875	21	135	156	6.8	34	0	39	25	9	13	364 15.8
TOTAL	23-23	785/34.1	135-261	.517	59-133	.444	35-40	.875	21	135	156	6.8	34	0	39	25	9	13	364 15.8
							Jay H	uff											
			Total		3-Point		F-Throw	s		Rebo	unds								Scoring
Season	gp-gs	min/avg	fg-fga	pct	fg-fga	pct	ft-fta	pct	off	def	tot	avg	pf	fo	ast	to	blk	stl	pts avg
2017-18	12-0	106/8.8	17-25	.680	2-7	.286	5-8	.625	6	17	23	1.9	14	1	4	4	14	1	41 3.4
2018-19 2019-20	34-0 20.18	318/9.4 748/24.9	58-96 105-184	.604 .571	14-31 19-53	.452 .358	20-30 27-50	.667 .540	19 57	54 129	73 186	2.1 6.2	50 72	0	8 24	17 32	25 61	8 11	150 4.4 256 8.5
2019-20	30-18 23-23	748/24.9 614/26.7	105-184 119-201	.571 .592	19-53 28-69	.358	27-50 36-43	.540 .837	57 35	129	186 159	0.2 6.9	72 59	2 1	24 21	32 31	61 58	11 12	256 8.5 302 13.1
ΤΟΤΑΙ		1786/18 0	200-506	501	63-160	201	88-131	672	117		107	15	105	1	57		158	32	7/0 7.6

88-131 .672 117 324 441

4.5 195 4 57 84 158 32 749 7.6



## Individual Career History

ACC

2	7				THG	IVIG	uur ou			5101	y								
							Trey Mur	nhv III											
Season 2020-21 TOTAL	gp-gs 23-18 23-18	min/avg 672/29.2 672/29.2	Total <u>fg-fga</u> 88-170 88-170	pct .518 .518	3-Point fg-fga 45-101 45-101	pct .446 .446	F-Throw ft-fta 34-37 34-37		off 14 14	Rebour def 65 65	nds tot 79 79	avg 3.4 3.4	pf 41 41	fo 1 1	ast 30 30	to 18 18	blk 9 9	stl 16 16	Scoring <u>pts</u> avg 255 11.1 255 11.1
							Austin K	atstra											
Season 2017-18 2018-19 2019-20 2020-21 TOTAL	gp-gs 10-0 11-0 1-0 5-0 27-0	min/avg 19/1.9 29/2.6 3/3.0 6/1.2 57/2.1	Total fg-fga 4-7 4-10 0-2 1-4 9-23	pct .571 .400 .000 .250 .391	3-Point fg-fga 1-4 2-8 0-0 1-3 4-15	pct .250 .250 .333 .267	F-Throw ft-fta 1-2 0-0 0-0 0-0 1-2	pct .500 .000 .000 .000 .500	off 0 1 0 1 2	Rebout def 5 5 5 0 15	nds tot 5 6 5 1 17	avg 0.5 0.5 5.0 0.2 0.6	pf 1 4 0 5	fo 0 0 0 0 0	ast 0 3 0 0 3	to 1 1 0 0 2	blk 0 1 0 0 1	stl 1 0 0 0 1	Scoring           pts         avg           10         1.0           10         0.9           0         0.0           3         0.6           23         0.9
						(	Carson Mo	Corkle	9			1							
Season 2020-21 TOTAL	<u>gp-gs</u> 8-0 8-0	min/avg 22/2.8 22/2.8	Total <u>fg-fga</u> 2-5 2-5	pct .400 .400	3-Point <u>fg-fga</u> 1-4 1-4	pct .250 .250	F-Throw <u>ft-fta</u> 0-0 0-0	s pct .000 .000	off 1 1	Rebound def 3 3	nds tot 4 4	avg 0.5 0.5	pf 1 1	fo 0 0	ast 4 4	to 0 0	blk 0 0	stl 1 1	Scoring pts avg 5 0.6 5 0.6
							Justin M	сКоу											
<u>Season</u> 2019-20 2020-21 TOTAL	gp-gs 14-0 18-4 32-4	min/avg 103/7.4 201/11.2 304/9.5	Total <u>fg-fga</u> 5-13 27-57 32-70	pct .385 .474 .457	3-Point fg-fga 0-0 3-9 3-9	pct .000 .333 .333	F-Throw <u>ft-fta</u> 4-6 8-10 12-16	s <u>pct</u> .667 .800 .750	off 5 16 21	Rebound def 10 40 50	nds tot 15 56 71	avg 1.1 3.1 2.2	pf 11 17 28	fo 0 0 0	ast 1 9 10	to 3 7 10	blk 1 0 1	stl 1 4 5	Scoring           pts         avg           14         1.0           65         3.6           79         2.5
							Casey M	orsell											
Season 2019-20 2020-21 TOTAL	gp-gs 30-13 21-3 51-16	min/avg 654/21.8 321/15.3 975/19.1	Total <u>fg-fga</u> 46-166 39-101 85-267	pct .277 .386 .318	3-Point fg-fga 15-85 9-36 24-121	pct .176 .250 .198	F-Throw ft-fta 12-14 7-11 19-25	s <u>pct</u> .857 .636 .760	off 8 5 13	Rebour def 43 23 66	nds tot 51 28 79	avg 1.7 1.3 1.5	pf 49 21 70	fo 0 0 0	ast 22 14 36	to 26 12 38	blk 5 5 10	stl 18 8 26	Scoring           pts         avg           119         4.0           94         4.5           213         4.2
							Jayden N	Vixon											
Season 2018-19 2019-20 2020-21 TOTAL	gp-gs 14-0 5-0 3-0 22-0	min/avg 43/3.1 18/3.6 4/1.3 65/3.0	Total <u>fg-fga</u> 3-10 1-2 0-0 4-12	pct .300 .500 .000 .333	3-Point fg-fga 0-3 0-1 0-0 0-4	pct .000 .000 .000 .000	F-Throw <u>ft-fta</u> 2-4 0-0 0-0 2-4	s <u>pct</u> .500 .000 .000 .500	off 3 1 0 4	Rebour def 5 1 1 7	nds <u>tot</u> 8 2 1 11	avg 0.6 0.4 0.3 0.5	pf 10 1 1 12	fo 0 0 0 0	ast 1 0 0 1	to 4 2 0 6	blk 2 0 0 2	stl 2 0 0 2	Scoring           pts         avg           8         0.6           2         0.4           0         0.0           10         0.5
						М	alachi Poi	indext	er										
Season 2020-21 TOTAL	gp-gs 3-0 3-0	min/avg 3/1.0 3/1.0	Total <u>fg-fga</u> 0-2 0-2	pct .000 .000	3-Point fg-fga 0-2 0-2	pct .000 .000	F-Throw ft-fta 0-0 0-0 Kadin Sho	pct .000 .000	off 0 0	Rebour def 0 0	nds tot 0 0	avg 0.0 0.0	pf 0 0	fo 0 0	ast 0 0	to 0 0	blk 0 0	stl 0 0	Scoring pts avg 0 0.0 0 0.0
		I	Total	I	3-Point		F-Throw			Rebou	nds	I						I	Scoring
Season 2020-21 TOTAL	gp-gs 11-0 11-0	min/avg 88/8.0 88/8.0	fg-fga 11-21 11-21	pct .524 .524	<u>fg-fga</u> 0-1 0-1	pct .000 .000	<u>ft-fta</u> 6-9 6-9	s _pct .667 .667	off 12 12	def 12 12	<u>tot</u> 24 24	avg 2.2 2.2	pf 14 14	fo 0 0	ast 3 3	to 6 6	blk 4 4	stl 2 2	<u>pts avg</u> 28 2.5 28 2.5



## Individual Career History



							Kody Stat	ttmanı	า											
			Total		3-Point		F-Throw	s		Rebo	unds								Scori	ng
Season	gp-gs	min/avg	fg-fga	pct	fg-fga	pct	ft-fta	pct	off	def	tot	avg	pf	fo	ast	to	blk	stl	pts	avg
2018-19	18-0	73/4.1	9-21	.429	4-15	.267	8-9	.889	2	9	11	0.6	8	0	2	5	0	1	30	1.7
2019-20	24-10	514/21.4	33-98	.337	14-52	.269	6-9	.667	10	48	58	2.4	24	0	16	21	10	9	86	3.6
2020-21	4-0	34/8.5	7-12	.583	0-2	.000	0-0	.000	0	7	7	1.8	1	0	2	0	1	1	14	3.5
TOTAL	46-10	621/13.5	49-131	.374	18-69	.261	14-18	.778	12	64	76	1.7	33	0	20	26	11	11	130	2.8

					Tomas Woldetensae															
			Total		3-Point		F-Throws		Rebounds									Scori	ng	
Season	gp-gs	min/avg	fg-fga	pct	fg-fga	pct	ft-fta	pct	off	def	tot	avg	pf	fo	ast	to	blk	stl	pts	avg
2019-20	29-22	785/27.1	65-187	.348	52-144	.361	8-9	.889	5	58	63	2.2	52	0	33	30	8	23	190	6.6
2020-21	20-5	279/14.0	29-69	.420	21-49	.429	10-11	.909	1	27	28	1.4	20	0	20	12	1	11	89	4.5
TOTAL	49-27	1064/21.7	94-256	.367	73-193	.378	18-20	.900	6	85	91	1.9	72	0	53	42	9	34	279	5.7