2023-24 VIRGINIA MEN'S BASKETBALL · GAME 26 VS. WAKE FOREST · CHARLOTTESVILLE, VA. (JOHN PAUL JONES ARENA)

KG

VIRGINIA ATHLETICS MEDIA RELATIONS 295 Massie Road, Room 154 Charlottesville, VA 22904 Men's Basketball Contact: Erich Bacher 0: (434) 982-5530 C: (720) 318-5538 E-mail: bacher@virginia.edu Web: VirginiaSports.com Twitter: @UVAMensHoops, @ErichJBacher

25 NCAA TOURNAMENT APPEARANCES · 2019 NCAA CHAMPIONS · 3 NCAA FINAL FOURS · 11 ALL-AMERICANS · 27 ALL-ACC FIRST TEAM SELECTIONS

GAME INFORMATION

Date/Time: Saturday. Feb. 17, 2024 / 12 p.m. Site: Charlottesville, Va./John Paul Jones Arena (14,623) TV: ESPN2; Online: WatchESPN.com Jay Alter (pxp), Debbie Antonelli (analyst) Radio: Virginia Sports Radio Network John Freeman (pxp), Jimmy Miller (analyst) Satellite Radio: SiriusXM (106 or 193), SXM App (https://sxm.app.link/955) Live Stats: VirginiaSports.com Twitter: @UVAMensHoops Virginia vs. Wake Forest: 70-72 Charlottesville: 42-22 (7-3 John Paul Jones Arena) Winston-Salem: 18-42 (8-18 Joel Coliseum) Neutral: 10-8 First Meeting: Feb. 22, 1911 (W, 22-12) Last Meeting: Jan. 13, 2024 (L, 66-47 at WF)

Winning Streak: Wake Forest, 1 game

2023-24 SCHEDULE/RESULTS - 19-6. 10-4 ACC

2023-24 5	CHEDULE/RESULIS - 19-	6, 10-4 AC	C
Date	Opponent TV	Time/Res	ult
Nov. 6	[RV] Tarleton State	ACCNX	W, 80-50
Nov. 10	[RV] vs. Florida (RV) #	ACCN	W, 73-70
Nov. 14	[RV] N.C. A&T	ACCNX	W, 80-51
Nov. 16	[RV] Texas Southern	ACCN	W, 62-33
Nov. 20	[24] vs. Wisconsin \$	FS1	L, 65-41
Nov. 22	[24] vs. West Virginia \$	FS1	W, 56-54
Nov. 29	[RV] Texas A&M (14) %	ESPN2	W, 59-47
Dec. 2	[RV] Syracuse *	ESPN2	W, 84-62
Dec. 5	[RV] NCCU	ACCNX	W, 77-47
Dec. 16	[22] Northeastern	ACCN	W, 56-54
Dec. 19	[22] at Memphis (23)	ESPN2	L, 77-54
Dec. 27	[RV] Morgan State	ACCN	W, 77-44
Dec. 30	[RV] at Notre Dame *	ACCN	L, 76-54
Jan. 3	Louisville *	ESPN2	W, 77-53
Jan. 6	at NC State *	ACCN	L, 76-60
Jan. 13	at Wake Forest (RV) *	ESPN2	L, 66-47
Jan. 17	Virginia Tech *	ESPNU	W, 65-57
Jan. 20	at Georgia Tech *	ACCN	W, 75-66
Jan. 24	NC State (RV) *	ACCN W,	59-53 OT
Jan. 27	at Louisville *	The CW	W, 69-52
Jan. 31	[RV] Notre Dame *	ESPN2	W, 65-53
Feb. 3	[RV] at Clemson *	ESPN	W, 66-65
Feb. 5	[RV] Miami *	ESPN	W, 60-38
Feb. 10	[RV] at Florida State *	The CW	W, 80-76
Feb. 13	[21] Pittsburgh *	ACCN	L, 74-63
Feb. 17	[21] Wake Forest *	ESPN2	Noon
Feb. 19	at Virginia Tech *	ESPN	7 p.m.
Feb. 24	North Carolina *	ESPN	4 p.m.
Feb. 28	at Boston College *	ESPN/2/L	J 9 p.m.
Mar. 2	at Duke *	ESPN	6 p.m.
Mar. 9	Georgia Tech *	ACCN	8 p.m.
Mar. 12-16	ACC Tournament **	Washingto	n, D.C.

Home games in Bold

All times Eastern

- # Hall of Fame Series, Charlotte, N.C.
- \$ Fort Myers Tip-Off, Fort Myers, Fla.
- % ACC-SEC Challenge
- * ACC Game

PRONUNCIATION GUIDE

Andrew Rohde Roadie



[21/23] VIRGINIA CAVALIERS (19-6, 10-4 ACC)

Head Coach: Tony Bennett (Green Bay, 1992)

🐱 Virginia: 360-131 (15th season), Career: 429-164 (18th season)



[--/RV) WAKE FOREST (16-8, 8-5 ACC)

Head Coach: Steve Forbes (Southern Arkansas, 1988)

Wake Forest: 66-48 (4th season), Division I Record: 196-91 (9th season) LAST TIME OUT

FOR OPENERS

No. 21 Virginia (19-6) is third in the ACC at 10-4, while Wake Forest (16-8) is fourth at 8-5.

UVA's eight-game win streak 23-game home win streak ended with the loss to Pittsburgh.

• The Cavaliers are one win shy of their 12th (3rd consecutive) 20-win season under Tony Bennett.

·Wake Forest defeated Virginia 66-47 earlier this season. All six of the UVA's six losses have been by 11 or more points.

HOOS IN THE NATIONAL RANKINGS

· UVA ranks first nationally in turnovers per game (8.2) and assist/turnover ratio (1.95), third in scoring defense (58.3 ppg), eighth in turnover margin (4.8), 12th in fouls per game (13.8), 14th in field goal percentage defense (39.6), 19th in 3-point percentage (37.8), 28th in blocks per game (4.9) and 37th in assists per game (16.0).

HOOS IN THE ACC RANKINGS

· Reece Beekman ranks first in the ACC in assists (6.0 apg) and steals (2.3), and second in assist/turnover ratio (3.02). · Ryan Dunn ranks first in blocked shots (2.2 bpg), 10th in rebounding (7.0 rpg) and 12th steals (1.5 spg).

· Isaac Mckneely is first in 3-point percentage (47.3%) and seventh in 3-pointers made per game (2.54).

Andrew Rohde ranks fifth in assist/turnover ratio (2.62).

ALL-TIME VS. WAKE FOREST

Virginia is 70-72 all-time vs. Wake Forest, including a 42-22

- mark in Charlottesville, in the series that dates to 1910-11.
- · UVA has won 11 of the last 13 meetings in the series.

The Cavaliers have scored 65 or more points in eight of their

last 12 games (7-2 in those games) vs. the Demon Deacons. •Tony Bennett is 11-6 vs. Wake Forest as head coach at Virginia.

LAST TIME VS. THE DEMON DEACONS

· Hunter Sallis scored 21 points to lead Wake Forest to a 66-47 win over Virginia on Jan. 13 at Joel Coliseum.

Andrew Carr added 12 points and 12 rebounds as the Demon

Deacons shot 50 percent in the win. · Sallis buried five 3-pointers as Wake Forest finished 10 of 21 from long distance.

· Reece Beekman led UVA with 10 points as the Cavaliers suffered their fifth loss of 16 or more points.

· Jordan Minor had nine points and five rebounds in his first start.

VIRGINIA RANKED NO. 21 IN LATEST AP POLL · Virginia is ranked No. 21 in the latest AP Top-25 poll, returning to the rankings for the first time since a No. 22 ranking from Dec. 11-24.

· UVA is 2-3 as a ranked team.

G

G F OF

F

F G G G. G

· UVA was not ranked in the AP preseason top-25 poll for the first time since 2017-18 when it received votes

VIRGINIA'S STARTING LINEUP VS. PITTSBURGH (2/13/24) Pos. No. Player (Hometown) Yr. Ht. Wt. PPG RPG G G

i	2	Reece Beekman (Milwaukee, Wis.)	Sr.	6-3	194	14.0	6.0(a)	1,058 PTS; 575 AST, 218 STL; 10+ PTS in 21 games
i	4	Andrew Rohde (Milwaukee, Wis.)	So.	6-6	202	4.8	3.0(a)	8 PTS & 4 AST vs. TAMU; 10+ PTS in 3 games;
i	11	Isaac McKneely (Poca, W.Va.)	So.	6-4	188	12.5	3.2	4 20 PT games; 14.1 ppg & 49.4 3FG% in ACC play
i	13	Ryan Dunn (Freeport, N.Y.)	Fr.	6-8	216	9.0	7.0	92 stocks (37 steals + 54 blocks); 10+ REB in 8 games
	22	Jordan Minor (Kingston, Mass.)	Gr.	6-8	242	4.3	2.8	UVA 8-3 with Minor as starter; 31 of 57 FGs last 10 games
FF 1	THE	BENCH						
	34	Jake Groves (Spokane, Wash.)	Gr.	6-9	211	8.0	2.5	12.2 ppg on 17 of 25 3's last 6 games; 10+ points in 11 games
	0	Blake Buchanan (C'oeur d'Alene, Idaho)	Fr.	6-11	225	3.8	3.2	18p, 7r, 10/16 FTs vs. UF; 4 PTS & 5 REB at FSU
i	1	Dante Harris (Washington, D.C.)	R-Jr.	6-0	171	2.4	2.0(a)	2 PTS & 4 AST at Florida State
i	10	Taine Murray (Auckland, N.Z.)	Jr.	6-5	208	3.0	1.3	12 PTS (5-6 FG) vs. Louisville; 11 PTS vs. NCST; 12.9 mpg
i/F	35	Leon Bond III (Wauwatosa, Wis.)	R-Fr.	6-5	200	4.6	3.1	10+ PTS in 4 games; 9 REB vs. NC A&T & NCCU; 47.3 FG%
i	12	Elijah Gertrude (Jersey City, N.J.)	Fr.	6-4	185	3.5	1.3	13 PTS vs. NCCU, 6 PTS, 3 REB, 2 STL at ND; Debut vs. TAMU

NOTES

The Panthers drilled 14 of 32 3-point attempts to end UVA's 48game home streak of limiting ACC foes to less than 70 points. Ishmael Leggett added 13 points and Jaland Lowe chipped in

12. · Reece Beekman led UVA with 19 points and Isaac McKneely

• Blake Hinson scored a game-high 27 points to lead Pittsburgh (16-8, 7-6 ACC) to a 74-63 win over Virginia in ACC action on

added 15. · UVA shot 50 percent (25 of 50) and was 4 of 14 from distance

and 9 of 13 from the free throw line in the loss.

HOO ARE THESE CAVALIERS?

Feb. 13 at John Paul Jones Arena.

We play defense, take quality shots, pass the basketball, limit turnovers and transition points, rebound and play more defense. UVA returns one starter - Reece Beekman (14.0 ppg, 6.0 apg, 3.1 rpg & 2.3 spg) - from last season's ACC regular-season champion and NCAA tournament team that finished 25-8.

Beekman, who earned All-ACC third-team honors last season, needs five steals to pass Othell Wilson (222 steals from 1981-84) for first all-time at UVA.

• Ryan Dunn (9.0 ppg) leads UVA in rebounding (7.0 rpg), and blocked shots (2.2 bpg), and team-high five double-doubles. Isaac McKneely (12.5 ppg) leads the team in 3-pointers (61) and 3-point percentage (47.3%).

· McKneely averaged 6.7 points and shot a team-best 39.2 per-• Mickneety averaged 6.7 points and shot a team-best 39.2 per-cent from 3-point range last year, while Dunn tallied 2.6 points and 2.9 rebounds in 12.9 minutes per game. Jordan Minor (4.3 ppg, 2.8 rpg), Jake Groves (8.0 ppg, 50% 3FG), Andrew Rohde (4.8 ppg & 3.0 apg), Blake Buchanan (3.8 ppg, 3.2 rpg), Dante Harris (2.4 ppg), Taine Murray (3.0 ppg, 46.2% 3FG), Leon Bond III (4.6 ppg, 3.1 rpg) and Elijah Gertrude (3.5 ppg), are main contributors. UIVA is 8-2 in its last 10 games with Minor in the starting linear

· UVA is 8-2 in its last 10 games with Minor in the starting lineup (8-3 overall with Minor as a starter).

Harris missed 10 games with an ankle injury, and Gertrude had

his redshirt lifted against Texas A&M. · UVA is shooting 45.1 percent from the field, 37.8 percent from

3-point range and 65.7 percent from the free throw line.

MCTHREELY DIALED IN FROM DISTANCE

· Isaac McKneely ranks second nationally (first in the ACC) in 3-point percentage at 47.3 percent.

cuse and NCCU (career-best 6 in each game) were the most at UVA in a two-game span since Kyle Guy made 13 in 2019. McKneely added his third six 3-pointer game at Georgia Tech. · McKneely drilled five 3-pointers at Florida State and has made 2 or more 3-pointers in 17 of 24 games and four or more in seven contests.

· McKneely's 12 3-pointers in back-to-back games against Syra-

2023-24 VIRGINIA MEN'S BASKETBALL NOTES

VIRGINIA HEAD COACH TONY BENNETT

· Dean and Markel Families Head Men's Basketball Coach Tony Bennett has a 360-131 mark in 15 seasons at UVA and 429-164 career mark in 18 seasons as a head coach.

· Bennett passed the late Terry Holland (326-173, 16 seasons) as UVA's winningest coach with the win over Syracuse (1/7/23)and recorded his 400th win at Wake Forest (1/21/23) · Bennett has guided the Cavaliers to six ACC regular-season

titles (2014, 2015, 2018, 2019, 2021, 2023), two ACC Tourna-ment titles (2014 and 2018) and one NCAA national championship (2019)

The three-time National (2007, 2015 and 2018) and four-time ACC Coach of the Year (2014, 2015, 2018 and 2019) guided UVA to its 11th consecutive postseason berth in 2022-23. In 2018-19, Bennett led the Cavaliers to their first NCAA national championship, a share of their ninth ACC regular-season

title and a school-record 35 wins. • Bennett is the third coach in ACC men's basketball history to lead his program to 12-straight winning conference seasons, joining North Carolina's Dean Smith (33) and Duke's Mike Krzyzewski (13).

· He has led UVA to outright ACC regular-season and tournament championships in the same season two times (2014 and 2018). · Bennett is the fifth coach in ACC history to win at least three outright ACC regular-season titles (Frank McGuire, Dean Smith, Mike Krzyzewski and Roy Williams).

· UVA is 186-79 (.702) in ACC play (107-26 at home & 79-53 away), 206-39 (.841) at home and 174-52 (.770) in nonconference action (98-10 at JPJ) under Bennett.

Bennett ranks second all-time among ACC coaches in home winning percentage (Smith/UNC .838, Bennett/UVA .806, Krzykzewski/Duke .805, Williams/UNC .783).

· Bennett ranks fourth all-time in winning percentage (.702) among ACC head coaches with 100 or more ACC wins.

OUR DEFENSE NEVER RESTS

UVA ranks third nationally in scoring defense (58.3 ppg), 12th in fouls per game (13.8), 14th in field goal percentage defense (39.6) and 28th in blocks per game (4.9). • The Cavaliers have ranked sixth nationally in scoring defense in

each of the past three seasons.

 UVA has held two foes (Texas Southern & Miami) to fewer than 40 points and five foes (Miami, Morgan State, NC Central, Texas A&M and Texas Southern) to fewer than 50 points.

· UVA has held three opponents (Miami, Texas Southern and NC Central) to less than 30 percent field goal shooting. •The Cavaliers have forced 19 shot clock violations and have

averaged 27.6 shot clock violations since 2018-19. · UVA has been out-rebounded in 13 contests and is 8-5 in

those games. $\cdot\,\text{UVA}$ is 10-0 when out-rebounding its opponents and has limited 22 of its 25 foes to less than 50 percent shooting. · Bennett-coached teams have led the nation in scoring defense seven times and finished in the top-five nationally 11 times.

STOCK UP

· UVA has totaled 318 stocks (195 steals + 123 blocks). · UVA is averaging 12.7 stocks per game (4.9 blocks and 7.8 steals) since 1976 when steals and blocks were first kept at UVA and 1985-86 when recognized by the NCAA.

The school record for stocks in a season is 13.8 in 1998-99. •The school record for blocks is 5.5 bpg in 1979-80, while the

school record for steals is 8.8 spg in 1999-2000. · UVA averaged 11.1 stocks per game last season (6.8 steals +

4.3 blocks). · Ryan Dunn leads UVA with 92 stocks, ranking 22nd nationally

in blocks (2.2 bpg) along with 1.5 steals per game. · Reece Beekman ranks 12th nationally in steals (2.3 spg).

BEEKMAN NETS ACC PLAYER OF THE WEEK HONOR

Reece Beekman was named ACC Player of the Week for Jan. 22 after averaging 17.5 points, 7.5 assists, 5.0 rebounds and 3.0 steals in victories against in-state rival Virginia Tech (65-57) and Georgia Tech (75-66).

· Beekman posted 16 points, four rebounds, four assists and four steals in the Cavaliers' home win against the Hokies on Jan. 17. · Beekman added his fourth career double-double with 19 points and 11 assists at Georgia Tech on Jan. 20 as the Cavaliers earned their first road win of the season.

THERE'S NO PLACE LIKE HOME

· UVA is 244-55 (.816), including a 13-1 mark in 2023-24, in 18 seasons at John Paul Jones Arena.

· Virginia's recent 23-game home win streak (Feb. 28, 2022-Feb. 5, 2024) was the second longest at John Paul Jones Arena. The Cavaliers finished 10-0 at home in ACC league play last season and is 15-1 in its last 16 league home games. · UVA is 206-39 (.841) at JPJ under Bennett.

· UVA has an ACC-leading 94 wins in league home games over the past 11 seasons. Duke is second at 93.

· UVA has won 10+ home games for 15 straight seasons.

NATIONAL DEFENSIVE POINTS PER GAME

RANKINGS UNDER TONY BENNETT Year School Pts/Gm Rank 2006-07 Washington State 59.5 17th 2007-08 Washington State 56.4 3rd 2008-09 Washington State 55.4 1st 2009-10 Virginia 63.6 54th 2010-11 36th Virginia 62.4 2011-12 Virginia 54.2 2nd 2012-13 Virginia 55.6 5th 2013-14 Virginia 55.7 1st 2014-15 Virginia 51 5 1st 2015-16 Virginia 2nd 60.1 2016-17 Virginia 56.4 1st 2017-18 Virginia 54.0 1st 2018-19 Virginia 56.1 1st 2019-20 Virginia 52.4 1st 2020-21 Virginia 60.5 6th 2021-22 6th Virginia 60.1 2022-23 Virginia 60.5 6th 2023-24 Virginia 58.3 3rd

SUPER 70s AND AWESOME 80s

Virginia is 166-11 all-time when scoring 70 or more points under Tony Bennett.

UVA is 9-0 when scoring 70 or more points in 2023-24. Virginia is 46-1 all-time when scoring 80 or more points (4-0 in

2023-24) under Bennett with their lone loss a 93-81 setback at North Carolina in 2012-13.

Bennett was 4-0 when scoring 80+ at Washington State. · UVA scored 100 points against Marshall (2018-19) for the first time under Tony Bennett and added 97 points against Coppin State (2018-19).

· UVA is 4-0 all-time when scoring 90 or more under Bennett.

WATCH OUT FOR REECE

· Senior guard Reece Beekman was named to the Jersey Mike's Naismith Trophy Men's Preseason 50 Watch List and John R. Wooden Award Preseason Top-50 Watch List.

Beekman has averaged 9.0 points, 4.9 assists and 3.2 rebounds in 116 career games (111 starts) for the Cavaliers.

SEASON STORYLINES

The Cavaliers return 28.1 percent of their scoring from last season compared to 91.4 percent from 2021-22

Virginia's roster includes nine newcomers, including transfers Jake Groves (Oklahoma), Jordan Minor (Merrimack) and Andrew Rohde (St. Thomas), and freshmen Blake Buchanan and Elijah Gertrude.

· Leon Bond III and Dante Harris (Georgetown) made their UVA debuts after redshirting last season.

 \cdot Redshirts Anthony Robinson, Christian Bliss and Desmond Roberts, and walk-ons Bryce Walker and Tristan How complete the roster.

· In addition to head coach Tony Bennett (Green Bay), UVA's roster includes Wisconsin natives Reece Beekman (Milwaukee), Bond III (Wauwatosa) and Rohde (Milwaukee).

Associate head coach Ron Sanchez returns to Virginia after serving the last five seasons as head coach at Charlotte from 2018-23. Sanchez served nine seasons on Bennett's staff from 2009-18, the last three as associate head coach.

DID YOU KNOW?

· Reece Beekman tested the NBA waters in the offseason and decided to return to Virginia for his senior season.

· Ryan Dunn is the younger brother of Major League Baseball pitcher Justin Dunn.

Isaac McKneely was named West Virginia Mr. Basketball in 2020 and 2021.

· Taine Murray has competed for the Tall Blacks, New Zealand's national team.

Andrew Rohde was the Summit League Freshman of the Year. Dante Harris earned the Dave Gavitt Trophy as the Most

Outstanding Player of the 2021 BIG EAST Tournament, averaging 11.8 ppg, 4.8 rpg and 3.3 apg in four games.

Leon Bond III won a state high school championship as a junior at Wauwatosa East in Wisconsin.

· Blake Buchanan participated in the 2023 Nike Hoop Summit, collecting eight points, eight rebounds and one steal in Team USA's 90-84 win over the International team.

· Jake Groves' brother, Tanner, played three seasons at Eastern Washington (2018-21) and one at Oklahoma (2022-23). Jordan Minor was the Northeast Conference Co-Player of the Year and NEC Defensive Player of the Year in 2022-23.

HOLDING FOES UNDER 50

· UVA is 114-2, including a 5-0 mark in 2023-24, when limiting foes to fewer then 50 points during the Tony Bennett era. · Bennett-coached teams are 139-3 when holding opponents to fewer than 50 points (25-1 in 3 years at Washington State). The Cavaliers are 29-0 when holding foes to fewer than 40 under Bennett.





EDUCATION

College: Green Bay, 1992

COACHING EXPERIENCE

1999-00	Wisconsin (staff volunteer)
2000-01	Wisconsin (assistant coach)
2003-04	Washington State (assistant coach)
2004-06	Washington State (associate head coach)
2006-09	Washington State (head coach)
2009-	Virginia (head coach)

THE BENNETT RECORD

Year	School	Record (Conf)	Postseason
2006-07	Washington St.	26-8 (13-5)	NCAA 2nd Round
2007-08	Washington St.	26-9 (11-7)	NCAA Sweet 16
2008-09	Washington St.	17-16 (8-10)	NIT 1st Round
2009-10	Virginia	15-16 (5-11)	
2010-11	Virginia	16-15 (7-9)	
2011-12	Virginia	22-10 (9-7)	NCAA 2nd Round
2012-13	Virginia	23-12 (11-7)	NIT Quarterfinals
2013-14	Virginia	30-7 (16-2)	NCAA Sweet 16
2014-15	Virginia	30-4 (16-2)	NCAA Third Round
2015-16	Virginia	29-8 (13-5)	NCAA Elite Eight
2016-17	Virginia	23-11 (11-7)	NCAA 2nd Round
2017-18	Virginia	31-3 (17-1)	NCAA 1st Round
2018-19	Virginia	35-3 (16-2)	NCAA Champions
2019-20	Virginia	23-7 (15-5)	N/A
2020-21	Virginia	18-7 (13-4)	NCAA First Round
2021-22	Virginia	21-14 (12-8)	NIT Quarterfinals
2022-23	Virginia	25-8 (15-5)	NCAA First Round
2023-24	Virginia	19-6 (10-4)	
Total	18 seasons	429-164	
Virginia	15 seasons	360-131	

RENNETT VS 2023-24 OPPONENTS

В	BENNETT VS. 2023-24 UPPUNENTS					
0	pponent	Career	Virginia			
В	oston College	13-6	13-6			
С	lemson	17-4	17-4			
D	uke	6-14	6-14			
FI	orida	1-2	1-2			
FI	orida State	12-11	12-11			
G	eorgia Tech	18-2	18-2			
L	ouisville	19-2	19-2			
Ν	lemphis	1-1	1-1			
Ν	lorgan State	4-0	4-0			
Ν	liami	13-6	13-6			
Ν	orth Carolina	14-11	14-10			
Ν	C A&T	2-0	1-0			
Ν	CCU	2-0	2-0			
Ν	C State	16-6	16-6			
Ν	ortheastern	1-0	1-0			
Ν	otre Dame	14-3	13-3			
Р	itt	12-4	12-3			
S	MU	1-0	1-0			
S	yracuse	13-3	13-3			
Ta	arleton State	1-0	1-0			
	exas A&M	1-0	1-0			
	exas Southern	1-0	1-0			
	irginia Tech	19-9	19-9			
W	lake Forest	11-6	11-6			
	lest Virginia	2-2	2-2			
W	/isconsin	3-2	3-2			

VIRGINIA IN THE POLLS

Date	AP	Coaches	Date	AP	Coaches
Preseason	RV	RV	1/1/24	NR	NR
11/13/23	RV	RV	1/8/24	NR	NR
11/20/23	24	18	1/15/24	NR	NR
11/27/23	RV	RV	1/22/24	NR	NR
12/4/23	RV	23	1/29/24	RV	RV
12/11/23	22	21	2/5/24	RV	RV
12/18/23	22	20	2/12/24	21	23
12/25/23	RV	RV			



2023-24 VIRGINIA MEN'S BASKETBALL NOTES

VIRGINIA PICKED FOURTH IN THE ACC

· Virginia was fourth in the 2023-24 ACC Tipoff Preseason Poll. · Duke is the preseason favorite, followed by Miami, North Carolina, Virginia and Clemson in the top five.

ACC preseason voters selected Wake Forest sixth, followed by NC State, Virginia Tech, Pittsburgh and Syracuse. Florida State was picked 11th, while Boston College, Georgia Tech, Louisville and Notre Dame rounded out the voting.

•The Cavaliers were selected third in the 2022-23 ACC Preseason Poll and finished first (15-5) in the standings. The Cavaliers have finished at or higher than their predicted finish in 13 of the last 15 seasons.

BEEKMAN EARNS PRESEASON ALL-ACC HONORS

· Senior guard Reece Beekman was named to the preseason All-ACC first team.

· In 2022-23, Beekman was named ACC Defensive Player of the Year, All-Defensive Team and All-ACC Third Team. · Beekman ranked second nationally and first in the ACC in assist/turnover ratio (3.36), and ranked second in steals (1.8 spg) and third in assists (5.3 apg).

UVA VS. RANKED OPPONENTS

· UVA is 52-46 against ranked foes in the Tony Bennett era. · UVA is 1-1 vs. ranked opponents in 2023-24, recording a win against then-No. 14 Texas A&M and a loss at No. 23 Memphis. · UVA's 11 ranked wins in 2018-19 marked a school record. · UVA is 164-339 vs. ranked opponents since 1953-54.

· UVA is 1-31 all-time vs. No. 1-ranked opponents (86-73 win vs. No. 1 North Carolina on Jan. 30, 1986).

CAVALIERS IN THE NBA

Malcolm Brogdon (Portland), Anthony Gill (Washington), Sam Hauser (Boston), Jay Huff (Denver), De'Andre Hunter (Atlanta), Ty Jerome (Cleveland), Braxton Key (Denver) and Trey Murphy III (New Orleans) are former Cavaliers who are currently playing in the NBA.

· In addition, Indiana head coach Rick Carlisle is a Virginia alum who led Dallas to an NBA title and helped the Cavaliers to an NCAA Final Four in 1984.

· Mamadi Diakite signed a two-way contract with San Antonio.

CAVALIERS SIGN COFIE AND SHARMA TO NLIS

· Virginia signed Jacob Cofie (Seattle, Wash.) and Ishan Sharma (Milton, Ontario) to National Letters of Intent. Cofie and Sharma will join UVA for the 2024-25 season. · Cofie is a 6-10, 230-pound power forward who averaged 20.9 points, 11 rebounds and 5.2 assists during his junior season at Eastside Catholic School in 2022-23. · Sharma is a 6-5, 185-pound skilled guard who served as team captain for Fort Erie International Academy, which was the second ranked team in Canada in 2022-23.

2023-24 Roster

No.	Name	Year	Pos.	Ht.	Wt.	
0	Blake Buchanan	Fr.	F	6-11	225	
1	Dante Harris	R-Jr.	G	6-0	171	
2	Reece Beekman ***	Sr.	G	6-3	194	
4	Andrew Rohde	So.	G	6-6	202	
5	Desmond Roberts	Fr.	G	6-4	206	
10	Taine Murray **	Jr.	G	6-5	208	
11	Isaac McKneely *	So.	G	6-4	188	
12	Elijah Gertrude	Fr.	G	6-4	185	
13	Ryan Dunn *	So.	G	6-8	216	
21	Anthony Robinson	Fr.	F	6-10	238	
22	Jordan Minor	Gr.	F	6-8	242	
24	Tristan How *	Sr.	F	6-7	210	
30	Christian Bliss	Fr.	G	6-4	198	
34	Jake Groves	Gr.	F	6-9	211	
35	Leon Bond III	R-Fr.	G/F	6-5	203	
42	Bryce Walker	Jr.	G	6-2	200	
* Do	notos lottors won					

* Denotes letters won

Head Coach: Tony Bennett (Green Bay '92/15th season)

Associate Head Coach: Ron Sanchez (SUNY Oneonta'97/10th season) Associate Head Coach: Jason Williford (Virginia '95/15th season) Assistant Coach: Orlando Vandross (AIC '92/9th season) Assistant Coach: Johnny Carpenter (Virginia '13/9th season) Assistant Coach: Isaiah Wilkins (Virginia'18/3rd season) Director of Scouting: Brad Soderberg (UW-Stevens Point '85/9th season) Director of Player Development: Larry Mangino (Montclair State '83/8th season) Graduate Assistant: Chase Coleman (Virginia'23/1st season) Associate AD for Basketball Administration/Operations: Ronnie Wideman (Washington State '06/15th season) Program and Operations Assistant: Stelios Tzoutzis (Liberty '13/4th season) Strength and Conditioning Coach: Mike Curtis (Virginia '98/15th season) Athletic Trainer: Ethan Saliba (Kansas '79/41st season)

ON THE HORIZON

· Virginia plays in-state rival Virginia Tech in a Smithfield Commonwealth Clash on Monday, Feb. 19. Tipoff at Cassell Coliseum is set for 7 p.m. on ESPN.

RECORDS WATCH Ν

2 3

4

5

10.	Name	Career Assists
	Kihei Clark (2019-23)	
2.	John Crotty (1988-91)	683
3.	Jeff Jones (1979-82)	598
ŀ.	Sean Singletary (2005-08)	
i.	Reece Beekman (2021-)	575

No.	Name	Career Steals
1.	Othell Wilson (1981-84)	
2.	Reece Beekman (2021-)	

No.	Name	Season Steals
1.	Reece Beekman (2021-22)	73
2.	Othell Wilson (1983-84)	69
3.	Othell Wilson (1981-82)	61
4.	Sean Singletary (2007-08)	
5.	Reece Beekman (2023-24)	57

No.	Name	Season Blocks
1.	Ralph Sampson (1979-80)	
2.	Ralph Sampson (1982-83)	
	Ralph Sampson (1980-81)	
4.	Ralph Sampson (1981-82)	
5.	Kris Hunter (1998-99)	
6.	Kadin Shedrick (2021-22)	67
7.	Jay Huff (2020-21)	66
8.	Mamadi Diakite (2018-19)	63
9.	Jay Huff (2019-20)	61
10.	Rvan Dunn (2023-24)	55

	Wt.	Hometown/High School/Club/Previous School
1	225	Coeur d'Alene, Idaho/Lake City
)	171	Washington, D.C./Lakeway Christian/Georgetown
3	194	Milwaukee, Wis./Scotlandville Magnet (La.)
6	202	Milwaukee, Wis./Brookfield Central/St. Thomas (Minn.)
1	206	Charlottesville, Va./St. Anne's-Belfield
5	208	Auckland, N.Z./Rosmini College
1	188	Poca, W.Va./Poca
1	185	Jersey City, N.J./Hudson Catholic Regional
3	216	Freeport, N.Y./Perkiomen School
10	238	Peachtree City, Ga./Christ School (N.C.)
3	242	Kingston, Mass./Brimmer and May/Merrimack
7	210	Virginia Beach, Va./Norfolk Collegiate
1	198	Queens, N.Y./George School (Pa.)
)	211	Spokane, Wash./Shadle Park/East. Wash./Oklahoma
5	203	Wauwatosa, Wis./Wauwatosa East
2	200	Beltsville, Md./New Hampton School

UVA UNDER BENNETT

	All	2023-24
Leading at the half	286-33	18-0
Trailing at the half	64-92	1-6
Tied at the half	10-5	0-0
Playing Overtime	13-10	1-0
Shooting 50% or better	138-12	7-1
Shooting between 40-49.9%	178-48	11-1
Shooting less than 40%	45-71	1-4
Opponents shoot 50% or better	27-36	1-2
Opponents shoot less than 50%	333-95	17-4
UVA outrebounds its opponent	246-39	10-0
Opponent outrebounds UVA	104-87	8-5
Teams are tied in rebounds	10-5	1-1
UVA has 10 or more steals	35-5	5-0
UVA shoots 70% FT or better	218-69	7-1
UVA shoots less than 70% FT	141-63	11-5
Scoring less than 50 points	10-23	0-2
Scoring 50-59 points	52-49	4-2
Scoring 60-69 points	132-47	6-2
Scoring 70-79 points	120-10	5-0
Scoring 80-89 points	42-1	4-0
Scoring more than 90 points	4-0	0-0
Allowing fewer than 50 points	114-2	5-0
Allowing fewer than 40 points	29-0	2-0
Playing in John Paul Jones Arena	206-39	13-1
Playing on the road	95-66	4-4
Playing on a neutral court	59-26	2-1
Game decided by 1-4 points	56-50	5-0
Game decided by 5-10 points	91-35	3-1
Game decided by 11+ points	213-46	11-5
Playing at night	250-89	16-3
Playing in the afternoon	110-42	3-3
Playing on Monday	35-16	2-1
Playing on Tuesday	58-16	2-2
Playing on Wednesday	64-17	7-0
Playing on Thursday	23-11	1-0
Playing on Friday	38-11	1-0
Playing on Saturday	104-50	6-3
Playing on Sunday	37-10	0-0
Playing in November	84-16	6-1
Playing in December	62-19	4-2
Playing in January	89-31	6-2
Playing in February	72-38	3-1
Playing in March	51-26	0-0
Playing in April	2-0	0-0

CAVALIERS IN THE PROS

Justin Anderson (2013-15), Valencia Basket (Spain) Darion Atkins (2012-15), Reggio Emilia (Italy) Malcolm Brogdon (2012-16), Portland (NBA) Kihei Clark (2019-23), Milwaukee (G League) Mamadi Diakite (2016-20), San Antonio (NBA/G League) Armaan Franklin (2022-23), Denver (G League) Jayden Gardner (2022-23), Kortrijk(Belgium) Anthony Gill (2014-16), Washington (NBA) Kyle Guy (2017-19), Lenovo Tenerife (Spain) Devon Hall (2015-18), Milano (Italy) Joe Harris (2011-14). Detroit (NBA) Sam Hauser (2021), Boston (NBA) Jay Huff (2018-21), Denver (NBA) De'Andre Hunter (2017-19), Atlanta (NBA) Ty Jerome (2017-19), Cleveland (NBA) Nigel Johnson (2018), Spisski Rytieri Nova Ves (Slovakia) Braxton Key (2019-20), Denver (NBA) Sylvan Landesberg (2009-10), Gran Canaria (Spain) Jerome Meyinsse (2007-10), Ironi Hai (Israel) Laurynas Mikalauskas (2006-08), Neptunas-Akvaservis (Lithuania) Akil Mitchell (2011-14), Ningbo R. (China) Trey Murphy III (2021), New Orleans (NBA) London Perrantes (2014-17), Kolossos HH (Greece) Mike Scott (2008-12), ASVEL Lyon-Villeurbanne (France) Kody Stattmann (2019-22), South East Melbourne (Australia) Mike Tobey (2013-16), KK Crvena Zvezda (Serbia)

Ben Vander Plas (2023), BC Siauliai (Lithuania) Tomas Woldetensae (2020-21), Varese (Italy)

GAME 1 - VIRGINIA 80, TARLETON STATE 50

NC	ZAA					11/06/	Tar 23 Jo	leto hn Pa	n St ul Jone ton Sta	. at es Ari	Virg ena, C	jinia Charlo	ttesvil	le		Offi	cials:	Tony H	enderson, Adan		nce: 14,0
arle	ton St 50		Re	cord: 0-																	
NO	Name		Min	FG M-A	3P M-A	FT M-A	Rel OR			Fou PF	IIS FD	ΤР	AS	то	sт	Blo BS	CKS BA	+/-	Shooti 1 st FG%	ng By Pe 7-22	ariod 31.8%
5	KiAndre Gaddy	F	19:56	2-6	0-0	0-0	2	2	4	3	2	4	2	0	0	0	1	-25	3PT%	1-5	20.0%
6	Jakorie Smith	F	31:27	2-7	0-2	3-5	1	4	5	4	2	7	2	1	3	0	1	-28	FT%	4-7	57.19
4	Lue Williams	G	33:19	2-12	0-3	3-5	0	2	2	4	4	7	0	0	2	0	2	-26	2nd FG%	9-26	34.69
10	Adam Moussa	G	07:17	0-0	0-0	0-0	0	0	0	1	0	0	0	2	0	0	0	-9	2 3PT%	2-8	25.09
11	Bubu Benjamin	G	37:36	3-6	1-1	1-1	0	1	1	4	1	8	3	4	0	2	0	-27	FT%	11-14	78.69
0	Izzy Miles		28:42	4-8	0-2	2-4	2	3	5	5	3	10	0	3	0	0	0	-20	GM FG%	16-48	33.39
9	Emmanuel Innocenti		21:31	1-4	1-3	0-0	0	5	5	4	2	3	1	3	1	1	0	-5	3PT%	3-13	23.19
22	Jalen Thomas		01:55	0-0	0-0	0-0	0	0	0	1	0	0	0	1	0	0	0	0	FT%	15-21	71.49
13	Devon Barnes		15:02	2-4	1-2	6-6	0	1	1	1	5	11	0	0	0	0	0	-6	Dead	Ball Rebo	-
12	Nasan Ayala		03:16	0-1	0-0	0-0	0	1	1	1	0	0	0	1	0	0	1	-4	5540		
Tear	,						2	1	3		-	0	-	1							
Tota	als			16-48	3-13	15-21	7	20	27	28	19	50	8	16	6	3	5	-30			
													Te	chni	cal	Foul	s::N	ONE			
Virgi	nia - 80		Re	cord: 1-	0													=			
				FG	3P	FT	Re	ebou	inds	Fo	uls	тр	AS	то	ST	Blo	ocks	,	Shooti	ng By Pe	eriod
NO.	Name		Min	M-A	M-A	M-A	OR	DR	тот	PF	FD	IP	AS	10	51	BS	BA	+/-	1 st FG%	14-24	58.39
34	Jacob Groves	F	14:42	3-4	3-4	0-0	0	1	1	4	1	9	1	0	1	0	0	20	3PT%	5-9	55.69
2	Reece Beekman	G	27:27	5-9	0-3	6-7	0	4	4	2	7	16	7	0	3	1	0	34	FT%	10-13	76.99
4	Andrew Bohde	G	25:56	2-8	2-5	0-0	0	3	3	0	0	6	1	2	0	0	2	20	2 nd FG%	9-23	39.19
4	Andrew monde	u				a 4	0		4	3	3	15	4	3	1	0	0	12	3PT%	5-13	38.5
	Isaac McKneely	G	28:47	4-8	4-8	3-4	0	4	-	3											53.8
4		-	28:47 21:04	4-8 2-3	4-8 1-2	3-4 4-8	2	4	7	2	6	9	1	0	1	2	0	5	FT%	14-26	33.6
4 11	Isaac McKneely	G	-			- ·						9 1	1 0	0	1 0	2	0	5 13	FT% GM FG%	14-26 23-47	
4 11 13 0	Isaac McKneely Ryan Dunn	G	21:04	2-3	1-2	4-8	2	5	7	2	6	9	· ·	-	· ·		-	-			48.9
4 11 13 0	Isaac McKneely Ryan Dunn Blake Buchanan	G	21:04 16:56	2-3 0-2	1-2 0-0	4-8 1-4	2 0	5 4	7 4	2 2	6 2	9 1	0	1	0	1	1	13	GM FG%	23-47	48.9 45.5
4 11 13 0 35	Isaac McKneely Ryan Dunn Blake Buchanan Leon Bond III Dante Harris Taine Murray	G	21:04 16:56 16:42	2-3 0-2 4-5	1-2 0-0 0-0	4-8 1-4 4-6	2 0 5 1 0	5 4 4	7 4 9 3 1	2 2 0	6 2 3	9 1 12	0	1 0	0	1 0	1 0	13 15	GM FG% 3PT% FT%	23-47 10-22	48.99 45.59 61.59
4 11 13 0 35 1	Isaac McKneely Ryan Dunn Blake Buchanan Leon Bond III Dante Harris	G	21:04 16:56 16:42 23:31	2-3 0-2 4-5 1-3	1-2 0-0 0-0 0-0	4-8 1-4 4-6 5-8	2 0 5 1	5 4 4 2	7 4 9 3	2 2 0 3	6 2 3 5	9 1 12 7	0 0 1	1 0 0	0 2 1 0 0	1 0 0 0	1 0 0	13 15 13 7 9	GM FG% 3PT% FT%	23-47 10-22 24-39	48.9 45.5 61.5
4 11 13 0 35 1 10	Isaac McKneely Ryan Dunn Blake Buchanan Leon Bond III Dante Harris Taine Murray	G	21:04 16:56 16:42 23:31 10:57	2-3 0-2 4-5 1-3 2-2	1-2 0-0 0-0 0-0 0-0	4-8 1-4 4-6 5-8 1-2	2 0 5 1 0 2 0	5 4 4 2 1	7 4 9 3 1	2 2 0 3 2	6 2 3 5 1	9 1 12 7 5 0 0	0 0 1 0	1 0 1 1 0	0 2 1 0	1 0 0	1 0 0	13 15 13 7	GM FG% 3PT% FT%	23-47 10-22 24-39	48.9 45.5 61.5
4 11 13 0 35 1 10 22	Isaac McKneely Ryan Dunn Blake Buchanan Leon Bond III Dante Harris Taine Murray Jordan Minor Tristan How	G	21:04 16:56 16:42 23:31 10:57 11:42	2-3 0-2 4-5 1-3 2-2 0-1	1-2 0-0 0-0 0-0 0-0 0-0 0-0	4-8 1-4 4-6 5-8 1-2 0-0	2 0 5 1 0 2	5 4 4 2 1	7 4 9 3 1 3	2 2 0 3 2 1	6 2 3 5 1 0 0	9 1 12 7 5 0 0 0	0 0 1 0	1 0 1 1	0 2 1 0 0	1 0 0 0	1 0 0 0	13 15 13 7 9	GM FG% 3PT% FT%	23-47 10-22 24-39	48.9% 45.5% 61.5%
4 11 13 0 35 1 10 22 24	Isaac McKneely Ryan Dunn Blake Buchanan Leon Bond III Dante Harris Taine Murray Jordan Minor Tristan How n	G	21:04 16:56 16:42 23:31 10:57 11:42	2-3 0-2 4-5 1-3 2-2 0-1	1-2 0-0 0-0 0-0 0-0 0-0 0-0	4-8 1-4 4-6 5-8 1-2 0-0	2 0 5 1 0 2 0 0	5 4 4 2 1 1 0	7 4 9 3 1 3 0	2 2 0 3 2 1	6 2 3 5 1 0 0	9 1 12 7 5 0 0	0 0 1 0	1 0 1 1 0	0 2 1 0 0	1 0 0 0	1 0 0 0	13 15 13 7 9	GM FG% 3PT% FT%	23-47 10-22 24-39	48.9 45.5 61.5

	ISU	UVA	Points from	TSII	UVA	Period	hu D	aniad C	-
Biggest lead	0 (1st 20.00)	30 (2 nd 0:48)			-	Periou		-	
	,		Turnovers	9	14		1st	2nd	TOT
Best Scoring Run	8(2 nd 11:02)	9(2 nd 8:06)	Paint	22	24	-			
Lead Changes		Ö	Second Chance	7	12	TSU	19	31	50
Times Tied		0	Fast Breaks	4	8	UVA	43	37	80
Time with Lead	00:00	39:38	Bench	24	25	UVA	43	3/	d0

NC	'4 4					11	10/23	Spec	inia a trum C 24 Mer	ente	r, Cha	arlotte,	N.C.					Offi	cials: Pat Adams	, Lee Cas	sel
Virgi	nia - 73		Re	cord: 2-																	
				FG	3P	FT			nds		ouls	ΤР	AS	то	sт		ocks	+/-		ng By P	er
-	Name	-	Min	M-A	M-A	M-A			TOT	-	FD					BS	BA		1 st FG%	17-34	
2	Reece Beekman	G	33:40	5-13	2-4	1-4	1	2	3	1	4	13	5	1	3	1	1	-3	3PT%	4-8	
4	Andrew Rohde	G	35:39	3-6	1-3	0-0	1	1	2	1	2	7	2	1	2	0	0	5	FT%	1-2	
11	Isaac McKneely	G	35:24	3-10	2-4	1-2	0	6	6	2	2	9	1	1	0	1	0	6	2 nd FG%	9-24	
13	Ryan Dunn	G	32:47	3-7	0-3	0-0	1	7	8	2	2	6	2	1	7	0	0	9	3PT%	3-10	
	Jacob Groves	G	16:19	4-7	2-3	2-2	0	0	0	4	1	12	2	0	1	0	1	-8	FT%	13-22	
0	Blake Buchanan		26:52	4-7	0-0	10-16	5	2	7	2	8	18	1	1	0	0	1	8	GM FG%	26-58	
	Dante Harris		15:17	3-5	0-1	0-0	0	0	0	1	0	6	2	0	2	0	0	1	3PT%	7-18	
1			04:02	1-3	0-0	0-0	1	0	1	1	0	2	0	0	0	0	1	-3	FT%	14-24	
1 35	Leon Bond III		•																		
35 Tear	n				= 10		0	3	3		10	0		1					Dead	Ball Reb	ou
35 Tear Tota	n Is			26-58		14-24	0 9	3 21	3 30	14	19	0 73	15 Te	6	15 ical	2 Foul	4 Is::N	3 ONE		Ball Reb	oui
35 Tear Tota	n			26-58 cord: 1-		14-24	9		30	14 Fo		73	Te	6 echn	ical	Foul	Is::N	ONE			
35 Tear Tota	n Is			cord: 1-	1		9 Re	21	30 nds		uls			6 echn	ical	-	Is::N	-		Ball Reb ng By P 14-32	
35 Tear Tota	m als da - 70 Name	F	Re	cord: 1- FG	1 3P	FT	9 Re OR	21 bou	30 nds	Fo	uls FD	73	Te AS	6 echn	ical	Foul	ls::N cks	ONE +/-	Shooti	ng By P	
35 Tear Tota Florid	m ils da - 70 Name Tyrese Samuel		Re Min 31:52	cord: 1- FG M-A	1 3P M-A	FT M-A	9 Re OR 2	21 bou	30 nds TOT	Fo PF 3	uls FD 2	73 TP	Те АS 3	6 echn TO	ical ST	Foul Blo BS	IS::N cks BA	ONE	Shooti 1 st FG%	ng By P 14-32	
35 Tear Tota Florid	m Ils Ja - 70 Name Tyrese Samuel Micah Handlogten	FCG	Re	cord: 1- FG M-A 5-9	1 M-A 0-2	FT M-A 0-0	9 Re OR	21 bou DR 9	30 nds TOT 11	Fo	uls FD	73 TP 10	Te AS	6 echn TO 4	ICAL	Foul Blo BS	CKS BA 0	ONE +/- 3	Shooti 1 st FG% 3PT%	ng By P 14-32 5-14	
35 Tear Tota Florid	m IIS Ida - 70 Name Tyrese Samuel Micah Handlogten Walter Clayton Jr.	C	Re Min 31:52 26:23	FG M-A 5-9 7-10	1 3P M-A 0-2 0-0	FT M-A 0-0 0-0	9 Re 0R 2 8	21 bou DR 9 6	30 nds TOT 11 14	Fo PF 3 5	uls FD 2 0	73 77 10	AS 3 2	6 echn TO 4 1	ST	Blo BS 1 2	cks BA 0 0	ONE +/- 3 7	Shooti 1 st FG% 3PT% FT%	ng By P 14-32 5-14 2-2	
35 Tear Tota Florid NO. 4 3 1	m Ils Ja - 70 Name Tyrese Samuel Micah Handlogten	G	Re Min 31:52 26:23 34:32	cord: 1- FG M-A 5-9 7-10 3-11	1 3P M-A 0-2 0-0 1-6	FT M-A 0-0 0-0 5-6	9 Re 0R 2 8 0	21 bou DR 9 6 4	30 nds TOT 11 14 4	Fo PF 3 5 1	uls FD 2 0 3	73 77 10 14 12	AS 3 2 5	6 echn 4 1 5	ST 1 0	Foul BIO BS 1 2 1	CKS BA 0 0 0	+/- 3 7 -4	Shooti 1 st FG% 3PT% FT% 2 nd FG%	ng By P 14-32 5-14 2-2 12-33	
35 Tear Tota Florid NO. 4 3 1 2	m Is Sa - 70 Name Tyrese Samuel Micah Handlogten Walter Clayton Jr. Riley Kugel Will Richard	G	Re <u>Min</u> 31:52 26:23 34:32 34:32 34:27	FG M-A 5-9 7-10 3-11 6-18	3P M-A 0-2 0-0 1-6 1-6	FT M-A 0-0 0-0 5-6 1-3	9 9 0 8 0 1	21 DR 9 6 4 3	30 nds TOT 11 14 4 4	Fo PF 3 5 1 0	uls FD 2 0 3 3	73 77 10 14 12 14	AS 3 2 5 1	6 chn TO 4 1 5 4	ST 1 1 0	Foul BIO BS 1 2 1 0	Cks BA 0 0 0 1	+/- 3 7 -4 5	Shooti 1 st FG% 3PT% FT% 2 nd FG% 3PT%	ng By P 14-32 5-14 2-2 12-33 2-11	
35 Tear Tota Florid 4 3 1 2 5	n ils - 70 Name Tyrese Samuel Micah Handlogten Walter Clayton Jr. Riley Kugel	G	Re Min 31:52 26:23 34:32 34:32 34:27 31:11	cord: 1- FG M-A 5-9 7-10 3-11 6-18 4-10	3P M-A 0-2 0-0 1-6 1-6 4-7	FT M-A 0-0 0-0 5-6 1-3 4-4	9 9 0R 2 8 0 1 1	21 bour DR 9 6 4 3 0	30 nds TOT 11 14 4 4 1	Fo PF 3 5 1 0 2	Uls FD 2 0 3 3 2	73 77 10 14 12 14 16	AS 3 2 5 1 1	6 echn 4 1 5 4 1	ical ST 1 1 0 1 1	Blo BS 1 2 1 0 0	cks BA 0 0 1 1	+/- 3 7 -4 5 -1	Shooti 1 st FG% 3PT% FT% 2 nd FG% 3PT% FT%	ng By P 14-32 5-14 2-2 12-33 2-11 9-13	
35 Tear Tota Florid NO. 4 3 1 2 5 10	m is is - 70 Name Tyrese Samuel Micah Handlogten Walter Clayton Jr. Riley Kugel Will Richard Thomas Haugh	G	Re Min 31:52 26:23 34:32 34:27 31:11 11:07	FG M-A 5-9 7-10 3-11 6-18 4-10 0-1	1 3P M-A 0-2 0-0 1-6 1-6 4-7 0-0	FT M-A 0-0 0-0 5-6 1-3 4-4 1-2	9 Re 0R 2 8 0 1 1 2	21 bour 9 6 4 3 0 2	30 nds ToT 11 14 4 4 1 4	Fo PF 3 5 1 0 2 4	Uls FD 2 0 3 2 2 2	73 77 10 14 12 14 16 1	AS 3 2 5 1 1 1	6 echn 4 1 5 4 1 0	ical ST 1 1 0 1 1 0	Foul BIO BS 1 2 1 0 0 0	cks BA 0 0 1 1 0	+/- 3 7 -4 5 -1 -6	Shooti 1 st FG% 3PT% FT% 2 nd FG% 3PT% FT% GM FG%	ng By P 14-32 5-14 2-2 12-33 2-11 9-13 26-65	
35 Tear Tota Florid NO. 4 3 1 2 5 10 11	m ils da - 70 Name Tyrese Samuel Micah Handlogten Walter Clayton Jr. Riley Kugel Will Richard Thomas Haugh Denzel Aberdeen	G	Re 31:52 26:23 34:32 34:27 31:11 11:07 09:58	FG M-A 5-9 7-10 3-11 6-18 4-10 0-1 0-1	1 3P M-A 0-2 0-0 1-6 1-6 4-7 0-0 0-1	FT M-A 0-0 5-6 1-3 4-4 1-2 0-0	9 Re 0R 2 8 0 1 1 2 0	21 bou DR 9 6 4 3 0 2 1	30 nds TOT 11 14 4 4 1 4 1 4 1	Fo PF 3 5 1 0 2 4 1	Uls FD 2 0 3 2 2 2 2 2	73 77 10 14 12 14 16 1 0	AS 3 2 5 1 1 1 1	6 echn 4 1 5 4 1 0	ST 1 1 1 1 1 0 1 0 0	Blo BS 1 2 1 0 0 0 0 0	Cks BA 0 0 1 1 0 0	+/- 3 7 -4 5 -1 -6 -7	Shooti 1 st FG% 3PT% F1% 2 nd FG% 3PT% FT% GM FG% 3PT% FT%	ng By P 14-32 5-14 2-2 12-33 2-11 9-13 26-65 7-25 11-15	eri
35 Tear Tota Florid NO. 4 3 1 2 5 10 11 21	m iis iia - 70 Name Tyrese Samuel Micah Handlogten Walter Clayton Jr. Riley Kugel Will Richard Thomas Haugh Denzel Aberdeen Alex Condon Julian Ristwain	G	Re 31:52 26:23 34:32 34:27 31:11 11:07 09:58 10:38	Cord: 1- FG M-A 5-9 7-10 3-11 6-18 4-10 0-1 0-1 0-3	3P M-A 0-2 0-0 1-6 1-6 4-7 0-0 0-1 0-1	FT M-A 0-0 5-6 1-3 4-4 1-2 0-0 0-0	9 Re 0R 2 8 0 1 1 2 0 3	21 bound DR 9 6 4 3 0 2 1 0	30 nds ToT 11 14 4 4 1 4 1 3	Fo PF 3 5 1 0 2 4 1 2	uls FD 2 0 3 3 2 2 2 2 0	73 773 10 14 12 14 16 1 0 0	AS 3 2 5 1 1 1 1 1	6 echn 4 1 5 4 1 0 0 1	ST 1 1 1 0 1 1 0 0 0 0	Blo BS 1 2 1 0 0 0 0 0 0	Cks BA 0 0 1 1 0 0 0	+/- 3 7 -4 5 -1 -6 -7 -10	Shooti 1 st FG% 3PT% F1% 2 nd FG% 3PT% FT% GM FG% 3PT% FT%	ng By P 14-32 5-14 2-2 12-33 2-11 9-13 26-65 7-25	eri

UVA	UF	Dointo from	111/A	LIE				
A CONTRACTOR	o (astar.oa)	Foints Ironi	UVA	. .	Period	by Pe	eriod S	coring
			11	6		1st	2nd	TOT
11(1 st 11:09)	12(2 nd 8:15)	Paint	30	38				
11		Second Chance	11	19	UVA	39	34	73
9		Fast Breaks	6	7		05	05	70
27:09	08:54	Bench	26	4	UF	35	35	70
	11 (2 nd 14:42) 11(1 st 11:09) 11 9	11 (2 nd 14:42) 8 (1 st 15:31) 11(1 st 11:09) 12(2 nd 8:15) 11 9	11 (2 nd 14:42) 8 (1 st 15:31) Turnovers 11(1 st 11:09) 12(2 nd 8:15) Paint 11 Second Chance 9 9 Fast Breaks	Points from UVA 11 (2 nd 14:42) 8 (1 ^{s1} 15:31) Turnovers 11 11(1 ^{s1} 11:09) 12(2 nd 8:15) Paint 30 11 Second Chance 11 9 Fast Breaks 6	Points from UVA UF 11 (2 nd 14:42) 8 (1 ^{s1} 15:31) Turnovers 11 6 11(1 st 11:09) 12(2 nd 8:15) Paint 30 38 1 9 Fast Breaks 6 7	Points from UVA UP Period 111(2 rd 14:42) 8 (1 st 15:31) Turnovers 11 6 11 11(1 st 11:09) 12(2 rd 6:15) Paint 30 38 UVA UVA 11 52(2 rd 6:15) Paint 30 38 UVA UVA 9 Fast Breaks 6 7 11 11	11 (2 rd 14:42) 8 (1 st 15:31) Points from UVA UF Period by PF 11(1 st 11:09) 12(2 rd 8:15) 1 3 3 1 1 3 3 1 3 3 1 3 3 1 3 3 1 3 3 1 3 3 3 1 3 </th <th>11 (2nd 14:42) 8 (1st 15:31) Points from UVA UF Period by Period S 11 (1st 11:09) 12(2nd 8:15) Timovers 11 1st 2nd 11 11 520 Cand Chance 11 19 UVA 39 34 9 Fast Breaks 6 7 UF 5 35</th>	11 (2 nd 14:42) 8 (1 st 15:31) Points from UVA UF Period by Period S 11 (1 st 11:09) 12(2 nd 8:15) Timovers 11 1st 2nd 11 11 520 Cand Chance 11 19 UVA 39 34 9 Fast Breaks 6 7 UF 5 35

	GAME 3	3 - V	/IRC	GIN	IA 8	30), [٥٧	R	Tŀ	1 (CA	R	ЭL	.IN	A	A٤	ŁΤ	51		
NC	ZAA					N /23 J	I Bask I.C. A ohn Pa	A&T a	at V	irg i ena, (inia Charli	ottesvil	le		Offic	siale- 1	Eed Va	lantine	Michael	Game D Attend	ime: 7:00 PM uration: 1:50 ance: 12,905 enna Reneau
N.C.	A&T - 51	Be	cord: 0-	3											Onic	Jais.	ieu va	ICI IUI IC	, michael	HUDEI IS, J	erina Herieau
			FG	3P	FT	Rel	boun	ds I	Fou	ls	ΤР	AS	то	ST	Blo	cks			Shooti	ng By P	eriod
NO.	Name	Min	M-A	M-A	M-A	OR	DR T	тот и	PF I	FD	IP	AS	10	SI	BS	ва	+/-	1 ^{\$}	FG%	6-28	21.4%
1	Jeremy Robinson		1-6	0-3	0-0	0	5			0	2	0	0	0	0	1	-25		3PT%	1-15	6.7%
5	Evan Joyner I		3-6	1-3	0-0	2	3			1	7	1	1	0	0	1	-21		FT%	6-9	66.7%
16	Nikolaos Chitikoudis		3-5	0-0	1-3	0	4			3	7	1	2	2	2	0	-10	2 ⁿ	d FG%	11-25	44.0%
3	Camian Shell 0		0-3	0-2	3-4	0	2			3	3	6	2	0	0	2	-28		3PT%	7-16	43.8%
7	Landon Glasper C		5-16	5-11	3-3	1	0		-		18	1	2	1	0	3	-26		FT%	3-3	100%
0	Kyle Duke	24:25	3-9	0-5	2-2	1	0			1	8	1	3	1	0	2	-19	GI	/ FG%	17-53	32.1%
15	Jalal McKie	16:41	1-5	1-4	0-0	0	-	~	· ·	2	3	0	0	0	0	1	-13		3PT%	8-31	25.8%
10	Uchenna Kellman-Nicholes		1-3	1-3	0-0	0	0			0	3	1	0	0	0	0	-5		FT%	9-12	75.0%
	Ahmad Hamilton	01:10	0-0	0-0	0-0	0	0		0	0	0	0	0	0	0	0	2		Dead	Ball Reb	ounds: 2, 0
Tear						2	4	6			0		1								
Tota	ls		17-53	8-31	9-12	6	18 :	24 1	13	11	51	11	11	4	2	10	-29				
												Te	echn	ical	Foul	Is::N	ONE				
Virgir	nia - 80	Re	cord: 3-								_							_			
			FG	3P	FT		bou		Fo		ΤР	AS	то	ST		ocks	+/-			ng By P	
	Name	Min	M-A	M-A	M-A			TOT		FD					BS	BA		15	FG%	18-28	64.3%
0	Blake Buchanan I Beece Beekman (3-6	0-0	0-0	1	2	3	2	1	6	2	0	1	1	0	6		3PT% FT%	6-8 7-8	75.0% 87.5%
2	Reece Beekman C Andrew Rohde C		2-9	1-3 0-3	0-0	0	4	4	0	1	5 6	7	0	1	0	1	18 17		d FG%		
11	Isaac McKneelv C		3-4	2-2	0-0	0	1	1	1	2	8	1	0	0	1	0	22	2"	3PT%	13-29 0-5	44.8%
	Rvan Dunn C		4-5	0-0	5-6	4	7	11	1	3	13	1	0	2	3	0	25		SP1% FT%	0-5 5-8	0.0%
1	Dante Harris	25:09	0-2	0-0	2-4	0	5	5	2	2	2	3	3	2	2	0	19		A FG%	31-57	54.4%
34	Jacob Groves	20:41	4-6	2-2	1-2	3	6	9	1	2	11	2	1	1	1	0	29	G	3PT%	6-13	46.2%
10	Taine Murray	22:35	2-4	1-2	2-2	0	Ő	0	1	1	7	1	0	0	1	0	10		FT%	12-16	75.0%
-	Leon Bond III	18:47	8-10	0-0	0-0	2	1	3	0	0	16	0	1	0	1	õ	4	_	Dead	Ball Reb	ounds: 1.0
22	Jordan Minor	12:14	2-3	0-0	2-2	1	1	2	2	1	6	0	1	0	0	0	2				
42	Bryce Walker	03:10	0-1	0-1	0-0	0	0	0	0	0	0	0	0	0	0	0	-3				
24	Tristan How	02:27	0-0	0-0	0-0	0	0	0	1	0	0	0	0	0	0	0	-4				
Tear	n					0	1	1			0		0								
															10						
Tota			31-57	6-13	12-16	11	31	42	11	13	80	22	8	7	10	2	29				
Tota			31-57	6-13	12-16	11	31	42	11	13	80	_			Foul	_					
Tota		UVA				11						Te	echn	ical	Foul	ls::N					
	IIS NCT		4	Points	s from	11	NCT	ruv	A			Te by F	echn Perio	ical od S	Foul	ls::N					
Bigg	Is NCT Jest lead 0 (1 st 20:00)	34 (2 nd :	A 5:44)	Points	s from	11	NC1 7	r UV 6	A			Te	echn Perio	ical od S	Foul	ls::N					
Bigg Best	Is NCT 0 (1 st 20:00) Scoring Run 6(2 nd 16:51)	34 (2 nd 8 10(1 st 8	A 5:44)	Points Turno Paint	s from overs		NC1 7 10	r UV 6 40	A	Pe		Te by F	echn Peric	ical od S	Foul	ls::N					
Bigg Best Leac	Is NCT (15120:00) Scoring Run 6(2 nd 16:51) Changes	34 (2 nd 1 10(1 st 8	A 5:44)	Points Turno Paint Secor	s from overs		NC1 7 10 2	F UV 6 40 15	A	Pe	riod	Te by F 1st	echn Peric	ical od So nd	Foul corin	ls::N					
Bigg Best Lead Time	Is NCT 0 (1 st 20:00) Scoring Run 6(2 nd 16:51)	34 (2 nd 1 10(1 st 8	5:44) 1:55)	Points Turno Paint Secor	s from overs nd Cha Breaks		NC1 7 10	r UV 6 40	A	Pe	riod	Te by F 1st	echn Peric	ical Id S Id	Foul corin	ls::N					

GAME 4 - VIRGINIA 62, TEXAS SOUTHERN 33

NC	244					т	exa 3/23 J	I Bask S So ohn Pa 2023-1	uthe ul Jon	ern a	at Vi ena, C	rgii harloi	nia	e						Game Du	me: 7:00 iration: 1 ince: 13,0
Fora	s Southern - 33		Po	cord: 0-													Offic	ials: D	oug Shows, Tre	y Styons, I	saac Barr
exas	s Southern - 33		ne	FG	3P	FT	Re	boun	ds	Fou	ls _	-				Blo	cks	,	Shoot	ing By Pe	eriod
NO.	Name		Min	M-A	M-A	M-A	OR	DR 1	тот	PF	D	P	AS	то	ST	BS	ва	+/-	1 st FG%	5-24	20.89
1	Kenny Hunter	· F	19:58	1-4	0-0	0-0	1	3	4	2	0	2	0	0	1	1	0	-11	3PT%	2-9	22.29
2	Jahmar Young	g Jr. F	28:46	3-7	0-0	1-3	5	0	5	4	4	7	0	4	0	0	2	-21	FT%	2-3	66.7%
з	PJ Henry	G	24:22	3-10	1-3	0-0	1	1	2	1	0	7	1	3	1	0	2	-12	2nd FG%	7-22	31.89
7	Deon Stroud	G	18:53	1-4	0-1	2-2	0	3	3	0	3 .	1	0	3	4	0	1	-6	3PT%	1-7	14.39
11	Jonathan Ciss	se G	21:18	2-5	1-2	1-2	0	1	1	1	2	5	1	1	0	0	2	-16	FT%	4-8	50%
12	Zytarious Mor	rtle	07:55	1-3	0-1	1-2	0	1	1	1	0	3	0	1	0	0	0	-9	GM FG%	12-46	26.19
32	Kehlin Farooq		16:46	1-3	1-3	0-0	1	2	3	4	2	3	0	1	1	0	1	-12	3PT%	3-16	18.89
8	Shaqir O'Neal	1	19:10	0-1	0-1	1-2	0	1	1	0	2	1	0	0	0	2	0	-20	FT%	6-11	54.5%
5	Jaylen Wysing	ger	15:39	0-4	0-2	0-0	0	3	3	1	0)	1	5	0	0	2	-9	Dead	Ball Rebo	ounds: 2
0	Kolby Grange	r	10:46	0-4	0-3	0-0	0	1	1	0	2)	1	1	1	0	0	-12			
4	Chris Craig		16:27	0-1	0-0	0-0	0	2	2	3	0)	1	1	0	0	0	-17			
Tear	n				-		5	3	8)		0							
Tota	ils			12-46	3-16	6-11	13	21	34	17 .	15 3	3	5	20	8	3	10	-29			
/iraiı	nia - 62		Re	cord: 4	.0								Те	chn	ical	Fou	ls::N	ONE			
	nia - 62			cord: 4	-0 3P	FT	1	ebou		Fo	uls	гр					ls::N			ing By Pe	
	Name		Min	FG M-A	3P M-A	M-A	OR	DR	тот	PF	FD	ГР	AS	chn TO	ST	Blo	BA	+/-	Shooti 1 st FG%	ing By Pe 9-22	
NO .	. Name Blake Buchan		Min 22:00	FG M-A 1-2	3P M-A 0-0	M-A 3-5	0R	DR 2	тот 4	PF 2	FD 3	5	AS	TO	ST	Blo BS 3	BA 0	+/-	1 st FG% 3PT%	9-22 3-10	40.9 ⁴
NO. 0 1	Name Blake Buchan Dante Harris	G	Min 22:00 27:03	FG M-A 1-2 2-6	3P M-A 0-0 2-2	M-A 3-5 0-0	0R 2 0	DR 2 4	тот 4 4	PF 2 2	FD	5 6	AS 0 2	TO 1 2	ST 1	Blo BS 3 0	BA 0 0	+/- 6 11	1 st FG% 3PT% FT%	9-22	40.9 30.0
NO .	Name Blake Buchan Dante Harris Reece Beekm	G nan G	Min 22:00 27:03 27:22	FG M-A 1-2 2-6 4-11	3P M-A 0-0	M-A 3-5 0-0 0-0	0R 2 0 0	DR 2 4 3	тот 4 4 3	PF 2 2 3	FD 3 3	5 6 8	AS 0 2 4	TO 1 2 3	ST 1 1 4	Blc BS 3 0 3	BA 0	+/- 6 11 20	1 st FG% 3PT%	9-22 3-10	40.99 30.09 71.49
NO. 0 1	Name Blake Buchan Dante Harris	G nan G le G	Min 22:00 27:03 27:22 28:34	FG M-A 1-2 2-6 4-11 2-5	3P M-A 0-0 2-2 0-4 1-1	M-A 3-5 0-0 0-0 1-2	0R 2 0 0 0	DR 2 4 3 3	тот 4 3 3	PF 2 3 0	FD 3 3 1 1	5 6 8 6	AS 0 2 4 3	TO 1 2 3 3	ST 1 1 4 1	Blc BS 3 0 3 0 3 0	0 0 0 0 1	+/- 6 11 20 21	1 st FG% 3PT% FT%	9-22 3-10 5-7	40.9 30.0 71.4 46.2
NO. 0 1 2	Name Blake Buchan Dante Harris Reece Beekm	G nan G	Min 22:00 27:03 27:22 28:34	FG M-A 1-2 2-6 4-11	3P M-A 0-0 2-2 0-4	M-A 3-5 0-0 0-0	0R 2 0 0	DR 2 4 3	4 4 3 3 5	PF 2 2 3 0 2	FD 3 3 1 1 5	5 6 8 6 15	AS 0 2 4	TO 1 2 3	ST 1 1 4	Blc BS 3 0 3	0 0 0 0	+/- 6 11 20	1 st FG% 3PT% FT% 2 nd FG%	9-22 3-10 5-7 12-26	40.99 30.09 71.49 46.29 33.39
NO. 0 1 2 4	Name Blake Buchan Dante Harris Reece Beekm Andrew Rohd	nan G le G G	Min 22:00 27:03 27:22 28:34 24:47 16:33	FG M-A 1-2 2-6 4-11 2-5 3-5 3-6	3P M-A 0-0 2-2 0-4 1-1 1-3 0-3	M-A 3-5 0-0 0-0 1-2 8-9 1-1	0R 2 0 0 0	DR 2 4 3 3 3 1	TOT 4 4 3 3 5 2	PF 2 3 0	FD 3 3 1 1	5 6 8 6	AS 0 2 4 3	TO 1 2 3 3 0 0	ST 1 1 4 1 3 0	Blc BS 3 0 3 0 4 0	DCKS BA 0 0 0 1 0 0	+/- 6 11 20 21 16 23	1 st FG% 3PT% FT% 2 nd FG% 3PT%	9-22 3-10 5-7 12-26 2-6	40.99 30.09 71.49 46.29 33.39 71.49
NO. 0 1 2 4 13	Name Blake Buchan Dante Harris Reece Beekm Andrew Rohd Ryan Dunn Jacob Groves Taine Murray	nan G le G G	Min 22:00 27:03 27:22 28:34 24:47 16:33 20:52	FG M-A 1-2 2-6 4-11 2-5 3-5 3-6 1-2	3P M-A 0-0 2-2 0-4 1-1 1-3 0-3 1-2	M-A 3-5 0-0 0-0 1-2 8-9 1-1 1-2	0R 2 0 0 2 1 0	DR 2 4 3 3 3 1 3	TOT 4 4 3 3 5 2 3	PF 2 2 3 0 2 1	FD 3 3 1 1 5 2 1	5 6 8 6 15 7 4	AS 0 2 4 3 2	TO 1 2 3 3 0 0 2	ST 1 1 4 1 3 0 0	Blc BS 3 0 3 0 4 0 0	0 0 0 0 0 0 0 0 0 0 0 0 0 0 0 0 0 0 0	+/- 6 11 20 21 16	1 st FG% 3PT% FT% 2 nd FG% 3PT% FT%	9-22 3-10 5-7 12-26 2-6 10-14	40.99 30.09 71.49 46.29 33.39 71.49 43.89
NO. 0 1 2 4 13 34	Name Blake Buchan Dante Harris Recce Beekm Andrew Rohd Ryan Dunn Jacob Groves Taine Murray Leon Bond III	nan G le G G	Min 22:00 27:03 27:22 28:34 24:47 16:33 20:52 20:09	FG M-A 1-2 2-6 4-11 2-5 3-5 3-6 1-2 4-7	3P M-A 0-0 2-2 0-4 1-1 1-3 0-3 1-2 0-0	M-A 3-5 0-0 0-0 1-2 8-9 1-1 1-2 0-0	0R 2 0 0 2 1 0 1 0 1	DR 2 4 3 3 3 1 3 2	TOT 4 4 3 3 5 2 3 3	PF 2 2 3 0 2 1 2 1 2 1 2 1 2 1 2 1 2 1 2 1 2 1 2	FD 3 3 1 1 5 2 1 0	5 6 8 6 15 7 4 8	AS 0 2 4 3 2 0	TO 1 2 3 3 0 0 2 0	ST 1 1 4 1 3 0 0 3	Blc BS 3 0 3 0 4 0 0 0 0	0 0 0 0 0 0 1 0 0 0 0 0 0 0 0	+/- 6 11 20 21 16 23	1 st FG% 3PT% FT% 2 nd FG% 3PT% FT% GM FG%	9-22 3-10 5-7 12-26 2-6 10-14 21-48	40.99 30.09 71.49 46.29 33.39 71.49 43.89 31.39
NO. 0 1 2 4 13 34 10	Name Blake Buchan Dante Harris Reece Beekm Andrew Rohd Ryan Dunn Jacob Groves Taine Murray Leon Bond III Jordan Minor	nan G le G G	Min 22:00 27:03 27:22 28:34 24:47 16:33 20:52 20:09 07:04	FG M-A 1-2 2-6 4-11 2-5 3-5 3-5 3-6 1-2 4-7 1-3	3P M-A 0-0 2-2 0-4 1-1 1-3 0-3 1-2	M-A 3-5 0-0 0-0 1-2 8-9 1-1 1-2	0R 2 0 0 2 1 0	DR 2 4 3 3 3 1 3 2 0	TOT 4 3 3 5 2 3 3 3 3	PF 2 2 3 0 2 1 2 1 1 1 1 1 1 1 1 1 1 1 1 1 1 1 1	FD 3 3 1 1 5 2 1	5 6 8 6 15 7 4 8 2	AS 0 2 4 3 2 0 0	TO 1 2 3 3 0 0 2 0 0	ST 1 1 4 1 3 0 0 3 0	Blc BS 3 0 3 0 4 0 0	0 0 0 0 0 0 0 0 0 0 0 0 0 0 0 0 0 0 0	+/- 6 11 20 21 16 23 27	1 st FG% 3PT% FT% 2 nd FG% 3PT% FT% GM FG% 3PT% FT%	9-22 3-10 5-7 12-26 2-6 10-14 21-48 5-16	40.99 30.09 71.49 46.29 33.39 71.49 43.89 31.39 71.49
NO. 0 1 2 4 13 34 10 35	Name Blake Buchan Dante Harris Reece Beekm Andrew Rohd Ryan Dunn Jacob Groves Taine Murray Leon Bond III Jordan Minor Tristan How	nan G le G s	Min 22:00 27:03 27:22 28:34 24:47 16:33 20:52 20:09 07:04 02:48	FG M-A 1-2 2-6 4-11 2-5 3-5 3-6 1-2 4-7 1-3 0-1	3P M-A 0-0 2-2 0-4 1-1 1-3 0-3 1-2 0-0 0-0 0-0 0-1	M-A 3-5 0-0 0-0 1-2 8-9 1-1 1-2 0-0 0-0 0-0 0-0 0-0	0R 2 0 0 2 1 0 1 3 0	DR 2 4 3 3 3 1 3 2	TOT 4 3 5 2 3 3 3 0	PF 2 2 3 0 2 1 2 1 0 0	FD 3 3 1 1 5 2 1 0	5 6 8 6 15 7 4 8 2 0	AS 0 2 4 3 2 0 0 1 1 1 0	TO 1 2 3 3 0 0 2 0 0 0 0 0 0 0 0	ST 1 1 4 1 3 0 0 3 0 0 3 0 0	Blc BS 3 0 3 0 4 0 0 0 0 0 0 0 0	0 BA 0 0 0 1 0 0 0 0 0 0 0 0 0 0 0 0 0	+/- 6 11 20 21 16 23 27 18	1 st FG% 3PT% FT% 2 nd FG% 3PT% FT% GM FG% 3PT% FT%	9-22 3-10 5-7 12-26 2-6 10-14 21-48 5-16 15-21	40.99 30.09 71.49 46.29 33.39 71.49 43.89 31.39 71.49
NO. 0 1 2 4 13 34 10 35 22	Name Blake Buchan Dante Harris Reece Beekm Andrew Rohd Ryan Dunn Jacob Groves Taine Murray Leon Bond III Jordan Minor	nan G le G s	Min 22:00 27:03 27:22 28:34 24:47 16:33 20:52 20:09 07:04	FG M-A 1-2 2-6 4-11 2-5 3-5 3-5 3-6 1-2 4-7 1-3	3P M-A 0-0 2-2 0-4 1-1 1-3 0-3 1-2 0-0 0-0	M-A 3-5 0-0 0-0 1-2 8-9 1-1 1-2 0-0 0-0 0-0	0R 2 0 0 2 1 0 1 3	DR 2 4 3 3 3 1 3 2 0 0 0 1	TOT 4 4 3 5 2 3 3 3 0 1	PF 2 2 3 0 2 1 2 1 1 1 1 1 1 1 1 1 1 1 1 1 1 1 1	FD 3 3 1 1 5 2 1 0 0	5 6 8 6 15 7 4 8 2 0 1	AS 0 2 4 3 2 0 0 1 1	TO 1 2 3 3 0 0 2 0 0 0 0 0 0 0 0 0 0	ST 1 1 4 1 3 0 0 3 0	Blc BS 3 0 3 0 4 0 0 0 0 0 0	DCks BA 0 0 0 1 0 0 0 0 0 0 0 0 2	+/- 6 11 20 21 16 23 27 18 1	1 st FG% 3PT% FT% 2 nd FG% 3PT% FT% GM FG% 3PT% FT%	9-22 3-10 5-7 12-26 2-6 10-14 21-48 5-16 15-21	40.99 30.09 71.49 46.29 33.39 71.49 43.89 31.39 71.49
NO. 0 1 2 4 13 34 10 35 22 24	Name Blake Buchan Dante Harris Reece Beekm Andrew Rohd Ryan Dunn Jacob Groves Taine Murray Leon Bond III Jordan Minor Tristan How Bryce Walker	nan G le G s	Min 22:00 27:03 27:22 28:34 24:47 16:33 20:52 20:09 07:04 02:48	FG M-A 1-2 2-6 4-11 2-5 3-5 3-6 1-2 4-7 1-3 0-1	3P M-A 0-0 2-2 0-4 1-1 1-3 0-3 1-2 0-0 0-0 0-0 0-1	M-A 3-5 0-0 0-0 1-2 8-9 1-1 1-2 0-0 0-0 0-0 0-0 0-0	0R 2 0 0 2 1 0 1 3 0	DR 2 4 3 3 3 1 3 2 0 0 0	TOT 4 3 5 2 3 3 3 0	PF 2 2 3 0 2 1 2 1 0 0	FD 3 3 1 1 5 2 1 0 0 0 0	5 6 8 6 15 7 4 8 2 0	AS 0 2 4 3 2 0 0 1 1 1 0	TO 1 2 3 3 0 0 2 0 0 0 0 0 0 0 0	ST 1 1 4 1 3 0 0 3 0 0 3 0 0	Blc BS 3 0 3 0 4 0 0 0 0 0 0 0 0	0 BA 0 0 0 1 0 0 0 0 0 0 0 0 0 0 0 0 0	+/- 6 11 20 21 16 23 27 18 1 1	1 st FG% 3PT% FT% 2 nd FG% 3PT% FT% GM FG% 3PT% FT%	9-22 3-10 5-7 12-26 2-6 10-14 21-48 5-16 15-21	40.99 30.09 71.49 46.29 33.39 71.49 43.89 31.39 71.49
NO. 0 1 2 4 13 34 10 35 22 24 42 Tear	Name Blake Buchan Dante Harris Reece Beekn Andrew Rohd Ryan Dunn Jacob Groves Taine Murray Leon Bond III Jordan Minor Tristan How Bryce Walker n	nan G le G s	Min 22:00 27:03 27:22 28:34 24:47 16:33 20:52 20:09 07:04 02:48	FG M-A 1-2 2-6 4-11 2-5 3-5 3-6 1-2 4-7 1-3 0-1	3P M-A 0-0 2-2 0-4 1-1 1-3 0-3 1-2 0-0 0-0 0-0 0-1 0-0	M-A 3-5 0-0 0-0 1-2 8-9 1-1 1-2 0-0 0-0 0-0 0-0 0-0	0R 2 0 0 2 1 0 1 3 0 0 0	DR 2 4 3 3 3 1 3 2 0 0 1 2	TOT 4 4 3 5 2 3 3 3 0 1	PF 2 2 3 0 2 1 2 1 0 0	FD 3 3 1 1 5 2 1 0 0 0 1	5 6 8 6 15 7 4 8 2 0 1	AS 0 2 4 3 2 0 0 1 1 1 0	TO 1 2 3 3 0 0 2 0 0 0 0 0 0 0 0 0 0	ST 1 1 4 1 3 0 0 3 0 0 3 0 0	Blc BS 3 0 3 0 4 0 0 0 0 0 0 0	0 BA 0 0 0 1 0 0 0 0 0 0 0 0 0 0 0 0 0	+/- 6 11 20 21 16 23 27 18 1 1	1 st FG% 3PT% FT% 2 nd FG% 3PT% FT% GM FG% 3PT% FT%	9-22 3-10 5-7 12-26 2-6 10-14 21-48 5-16 15-21	40.99 30.09 71.49 46.29 33.39 71.49 43.89 31.39 71.49
NO. 0 1 2 4 13 34 10 35 22 24 42	Name Blake Buchan Dante Harris Reece Beekn Andrew Rohd Ryan Dunn Jacob Groves Taine Murray Leon Bond III Jordan Minor Tristan How Bryce Walker n	nan G le G s	Min 22:00 27:03 27:22 28:34 24:47 16:33 20:52 20:09 07:04 02:48	FG M-A 1-2 2-6 4-11 2-5 3-5 3-6 1-2 4-7 1-3 0-1 0-0	3P M-A 0-0 2-2 0-4 1-1 1-3 0-3 1-2 0-0 0-0 0-0 0-1 0-0	M-A 3-5 0-0 1-2 8-9 1-1 1-2 0-0 0-0 0-0 0-0 1-2	OR 2 0 0 0 0 2 1 0 1 3 0 0 1 3 0 0 1 1	DR 2 4 3 3 3 1 3 2 0 0 1 2	TOT 4 4 3 5 2 3 3 0 1 3	PF 2 2 3 0 2 2 1 1 0 0 0	FD 3 3 1 1 5 2 1 0 0 0 1 1	5 6 8 6 15 7 4 8 2 0 1 0	AS 0 2 4 3 2 0 0 1 1 1 0 0 0 1 1 3	TO 1 2 3 3 0 0 2 0 0 0 0 0 0 0 11	ST 1 1 1 1 1 1 1 3 0 0 3 0 0 0 0 1 3 1 1 1 1 1 1 1 1 1 1 1 1 1	Blc BS 3 0 3 0 4 0 0 0 0 0 0 0 0 10	BA 0 3	+/- 6 11 20 21 16 23 27 18 1 1 1 1	1 st FG% 3PT% FT% 2 nd FG% 3PT% FT% GM FG% 3PT% FT%	9-22 3-10 5-7 12-26 2-6 10-14 21-48 5-16 15-21	40.99 30.09 71.49 46.29 33.39 71.49 43.89 31.39 71.49
NO. 0 1 2 4 13 34 10 35 22 24 42 Tear Tota	Name Blake Buchan Dante Harris Reece Beekm Andrew Rohd Ryan Dunn Jacob Groves Taine Murray Leon Bond III Jordan Minov Tristan How Bryce Walker n	G nan G le G s	Min 22:00 27:03 27:22 28:34 24:47 16:33 20:52 20:09 07:04 02:48 02:48 02:48	FG M-A 1-2 2-6 4-11 2-5 3-5 3-6 1-2 4-7 1-3 0-1 0-0 21-48	3P M-A 0-0 2-2 0-4 1-1 1-3 0-3 1-2 0-0 0-0 0-1 0-0 5-16	M-A 3-5 0-0 1-2 8-9 1-1 1-2 0-0 0-0 0-0 1-2 15-21	OR 2 0 0 0 0 2 1 0 1 3 0 0 1 3 0 0 1 1	DR 2 4 3 3 3 3 1 3 3 2 0 0 0 1 2 2 4	TOT 4 4 3 5 2 3 3 3 0 1 3 34	PF 2 2 3 0 2 2 1 2 1 0 0 15	FD 3 3 1 1 5 2 1 0 0 0 1 17	5 6 8 6 15 7 4 8 2 0 1 0 62	AS 0 2 4 3 2 0 0 1 1 0 0 1 1 1 3 Te	TO 1 2 3 3 0 0 2 0 0 0 0 0 0 0 0 0 11 chn	ST 1 1 1 1 1 3 0 0 3 0 0 0 1 3 ical	Blc BS 3 0 3 0 4 0 0 0 0 0 0 0 0 0 5 0 0 5 0	BA 0 0 0 1 0 0 0 0 0 0 0 0 0 0 0 0 0 0 1 8 ::N	+/- 6 11 20 21 16 23 27 18 1 1 1 1 29	1 st FG% 3PT% FT% 2 nd FG% 3PT% FT% GM FG% 3PT% FT%	9-22 3-10 5-7 12-26 2-6 10-14 21-48 5-16 15-21	40.99 30.09 71.49 46.29 33.39 71.49 43.89 31.39 71.49
NO. 0 1 2 4 13 34 10 35 22 24 42 Tear Tota	Name Blake Buchan Dante Harris Reece Beekm Andrew Rohd Ryan Dunn Jacob Groves Taine Murray Leon Bond III Jordan Minov Tristan How Bryce Walker n	G nan G le G S	Min 22:00 27:03 27:22 28:34 24:47 16:33 20:52 20:09 07:04 02:48 02:48 02:48	FG M-A 1-2 2-6 4-11 2-5 3-5 3-6 1-2 4-7 1-3 0-1 0-0 21-48	3P M-A 0-0 2-2 0-4 1-1 1-3 0-3 1-2 0-0 0-0 0-1 0-0 5-16	M-A 3-5 0-0 1-2 8-9 1-1 1-2 0-0 0-0 0-0 1-2 15-21 s from	OR 2 0 0 0 0 2 1 0 1 3 0 0 1 3 0 0 1 1	DR 2 4 3 3 3 1 3 2 0 0 1 2	TOT 4 4 3 5 2 3 3 3 0 1 3 34	PF 2 2 3 0 2 2 1 2 1 0 0 15	FD 3 3 1 1 5 2 1 0 0 0 1 17	5 6 8 6 15 7 4 8 2 0 1 0 62	AS 0 2 4 3 2 0 0 1 1 1 0 0 1 1 3 Te by P	TO 1 2 3 3 0 0 2 0 0 0 0 0 0 0 0 0 0 0 0 0	ST 1 1 1 1 1 1 1 1 1 1 1 1 1	Blc BS 3 0 3 0 4 0 0 0 0 0 0 0 0 0 0 0 5 0 0 0 0 0 0	0 0 0 0 0 0 0 0 0 0 0 0 0 0	+/- 6 11 20 21 16 23 27 18 1 1 1 1 29	1 st FG% 3PT% FT% 2 nd FG% 3PT% FT% GM FG% 3PT% FT%	9-22 3-10 5-7 12-26 2-6 10-14 21-48 5-16 15-21	40.9 30.0 71.4 46.2 33.3 71.4 43.8 31.3 71.4
NO. 0 1 2 4 13 34 10 35 22 24 42 Tear Tota Bigg	Name Blake Buchan Dante Harris Reece Beekr Andrew Rohd Ryan Dunn Jacob Groves Taine Murray Leon Bond III Jordan Minor Tristan How Bryce Walker n ais	Gnan G e G G 5	Min 22:00 27:03 27:22 28:34 24:47 16:33 20:52 20:09 07:04 02:48 02:48 02:48	FG M-A 1-2 2-6 4-11 2-5 3-5 3-6 1-2 4-7 1-3 0-1 0-0 21-48 2:23)	3P M-A 0-0 2-2 0-4 1-1 1-3 0-3 1-2 0-0 0-0 0-0 0-1 0-0 5-16 Points	M-A 3-5 0-0 1-2 8-9 1-1 1-2 0-0 0-0 0-0 1-2 15-21 s from	OR 2 0 0 0 0 2 1 0 1 3 0 0 1 3 0 0 1 1	DR 2 4 3 3 3 1 3 2 0 0 1 2 24 TSL	TOT 4 4 3 5 2 3 3 0 1 3 34 UV	PF 2 2 3 0 2 2 1 2 1 0 0 15 /A 1	FD 3 3 1 1 5 2 1 0 0 0 1 1 7 Per	5 6 8 6 15 7 4 8 2 0 1 0 1 0 62 0 0	AS 0 2 4 3 2 0 0 1 1 0 0 1 1 0 0 1 1 5 Te by P	TO 1 2 3 0 0 2 0 0 0 0 0 0 0 0 0 0 0 0 0	ST 1 1 1 1 1 1 3 0 0 0 0 0 0 0 1 1 3 1 0 0 0 0 0 0 0 0 0 0 0 0 0	Bic BS 3 0 3 0 4 0 0 0 0 0 0 0 0 0 0 0 0 0 0 0	0 0 0 0 0 0 0 0 0 0 0 0 0 0	+/- 6 11 20 21 16 23 27 18 1 1 1 1 29	1 st FG% 3PT% FT% 2 nd FG% 3PT% FT% GM FG% 3PT% FT%	9-22 3-10 5-7 12-26 2-6 10-14 21-48 5-16 15-21	40.9 30.0 71.4 46.2 33.3 71.4 43.8 31.3 71.4
NO. 0 1 2 4 13 34 10 35 22 24 42 Tear Tota Bigg	Name Blake Buchan Dante Harris Reece Beekn Andrew Rohd Ryan Dunn Jacob Groves Taine Murray Leon Bond III Jordan Minor Tristan How Bryce Walker n Is Sest lead Scoring Run	Gnan G e G G 5	Min 22:00 27:03 27:22 28:34 24:47 16:33 20:52 20:09 07:04 02:48 02:4	FG M-A 1-2 2-6 4-11 2-5 3-5 3-6 1-2 4-7 1-3 0-1 0-0 21-48 2:23)	3P M-A 0-0 2-2 0-4 1-1 1-3 0-3 1-2 0-0 0-0 0-0 0-1 0-0 5-16 Points Turno Paint	M-A 3-5 0-0 1-2 8-9 1-1 1-2 0-0 0-0 0-0 1-2 15-21 s from	0R 0R 2 0 0 0 2 1 0 1 3 0 0 1 10	DR 2 4 3 3 1 3 2 0 0 1 2 24 TSL 8	TOT 4 4 3 5 2 3 3 5 2 3 3 0 1 3 34 1 UV 2	PF 2 2 3 0 2 2 1 2 1 0 0 15 /A 1 8	FD 3 3 1 1 5 2 1 0 0 0 1 17	5 6 8 6 15 7 4 8 2 0 1 0 1 0 62 0 0	AS 0 2 4 3 2 0 0 1 1 1 0 0 1 1 3 Te by P	TO 1 2 3 3 0 0 2 0 0 0 0 0 0 0 0 0 0 0 0 0	ST 1 1 1 1 1 1 1 3 0 0 0 0 0 0 0 1 1 3 1 0 0 0 0 0 0 0 0 0 0 0 0 0	Blc BS 3 0 3 0 4 0 0 0 0 0 0 0 0 0 0 0 5 0 0 0 0 0 0	0 0 0 0 0 0 0 0 0 0 0 0 0 0	+/- 6 11 20 21 16 23 27 18 1 1 1 1 29	1 st FG% 3PT% FT% 2 nd FG% 3PT% FT% GM FG% 3PT% FT%	9-22 3-10 5-7 12-26 2-6 10-14 21-48 5-16 15-21	40.99 30.09 71.49 46.29 33.39 71.49 43.89 31.39 71.49
NO. 0 1 2 4 13 34 10 35 22 24 42 Tear Tota Bigg Besl Lead	Name Blake Buchan Dante Harris Reece Beekr Andrew Rohd Ryan Dunn Jacob Groves Taine Murray Leon Bond III Jordan Minor Tristan How Bryce Walker n ais	Gnan G le G G 2 (1 st 19:10) (6(2 nd 17:21)	Min 22:00 27:03 27:22 28:34 24:47 16:33 20:52 20:09 07:04 02:48 02:4	FG M-A 1-2 2-6 4-11 2-5 3-5 3-6 1-2 4-7 1-3 0-1 0-0 21-48 2:23)	3P M-A 0-0 2-2 0-4 1-1 1-3 0-3 1-2 0-0 0-0 0-1 0-0 0-1 0-0 5-16 Points Turno Paint Secon	M-A 3-5 0-0 1-2 8-9 1-1 1-2 0-0 0-0 0-0 0-0 1-2 15-21 s from wers	0R 0R 2 0 0 0 2 1 0 1 3 0 0 1 10	DR 2 4 3 3 3 1 3 3 2 0 0 1 2 24 TSL 8 14	Tot 4 4 3 5 2 3 3 0 1 3 34 1 UV 2 2	PF 2 2 3 0 2 2 1 2 1 0 0 15 7 A 1 5 5	FD 3 3 1 1 5 2 1 0 0 0 1 1 7 Per	5 6 8 6 15 7 4 8 2 0 1 0 62 0 0 1 0 0 62 0 0 U	AS 0 2 4 3 2 0 0 1 1 0 0 1 1 0 0 1 1 5 Te by P	TO 1 2 3 0 0 2 0 0 0 0 0 0 0 0 0 0 0 0 0	ST 1 1 1 1 1 3 0 0 3 0 0 0 0 0 13 ical od So d 9	Bic BS 3 0 3 0 4 0 0 0 0 0 0 0 0 0 0 0 0 0 0 0	0 0 0 0 0 0 0 0 0 0 0 0 0 0	+/- 6 11 20 21 16 23 27 18 1 1 1 1 29	1 st FG% 3PT% FT% 2 nd FG% 3PT% FT% GM FG% 3PT% FT%	9-22 3-10 5-7 12-26 2-6 10-14 21-48 5-16 15-21	40.99 30.09 71.49 46.29 33.39 71.49 43.89 31.39 71.49

PAGE 4

GAME 2 - VIRGINIA 73, FLORIDA 70

GAME 5 - WISCONSIN 65 NO 24 VIRGINIA 41

vc	ZAA)				1	1/20/2	١	Visc icoast	onsi Credit 3-24 M	in at Unior	t Vir Aren	gini ia, For	а	s, Fla.							ance: 3
lisc	onsin - 65		Rec	ord: 3-2	!												Of	ficials:	Ted Valentine, I	.ee Casse	II, KB Bur
				FG	3P	FT		ebou			uls	ΤР	AS	то	ST		ocks	+/-		ng By P	
	Name		Min	M-A	M-A	M-A	OR 7		TOT	PF	FD					BS	BA		1 st FG%	10-33	30.3
5	Tyler Wahl	F	25:32	4-13	0-0	1-2		3	10	1	1	9	2	0	1	0	3	8	3PT%	3-8	37.5
22	Steven Crowl	F	27:38	7-10	1-1	0-0	4	6	10	0	0	15	2	3	0	1	2	18	FT%	5-6	83.3
2	AJ Storr	G	21:12	2-6	1-2	2-2	2	4	6	0	1	7	2	2	1	0	1	6	2 nd FG%	15-29	51.7
11	Max Klesmit	G	30:46	4-7	1-3	0-0	0	3	3	1	3	9	1	1	0	0	0	14	3PT%	5-10	50.0
23	Chucky Hepburn	G	29:30	1-8	1-4	0-0	0	0	0	2	2	3	6	0	1	0	1	17	FT%	2-2	100
4	Kamari McGee		14:01	1-3	1-1	0-0	0	0	0	1	0	3	2	0	0	0	0	19	GM FG%	25-62	40.3
14	Carter Gilmore		13:25	2-2	0-0	0-0	1	3	4	0	0	4	0	1	0	0	0	16	3PT%	8-18	44.4
25	John Blackwell		17:45	2-7	2-3	4-4	1	3	4	2	3	10	0	0	0	0	1	18	FT%	7-8	87.5
31	Nolan Winter		11:19	1-3	1-2	0-0	1	2	3	0	0	3	0	0	1	0	0	6	Dead	Ball Reb	ounds:
3	Connor Essegian		04:17	1-3	0-2	0-0	0	2	2	0	0	2	0	0	0	0	0	-2			
10	Isaac Lindsey		01:03	0-0	0-0	0-0	1	0	1	0	0	0	0	0	0	0	0	0			
21	Chris Hodges		01:03	0-0	0-0	0-0	0	0	0	0	0	0	0	0	0	0	0	0			
35	Markus Ilver		01:03	0-0	0-0	0-0	0	0	0	0	0	0	0	0	0	0	0	0			
12	Luke Haertle		00:43	0-0	0-0	0-0	0	1	1	0	0	0	0	0	0	0	0	0			
15	Isaac Gard		00:43	0-0	0-0	0-0	0	0	0	0	0	0	0	0	0	0	0	0			
ear							3	1	4			0		2							
ota	lls			25-62	8-18	7-8	20	28	48	7	10	65	15	9	4	1	8	24			
			_										т	echr	ical	Fou	ls::N	ONE			
irgi	nia - 41		Rec	ord: 4-1 FG	3P	ET.	D	bou	a da	E.c.						DI	alaa .		Oheed	D D	e al e al
	Name		Min	FG M-A	3P M-A	FT M-A		DR		Fo PF	FD	ΤР	AS	то	ST	BIO	CKS BA	+/-	1 st FG%	ng By P 5-21	23.1
	Blake Buchanan	F		0-2	M-A 0-0	M-A	2	1	3	PF	1	0	0	-	0	2	1	-12	15 FG% 3PT%	2-7	
^		G	34:05		2-3	~ ~	2	3	4	1	3	-	7	1	0				3P1% FT%	2-7	28.0
0	Reece Beekman			6-12 2-6		3-3			4			17				0	0	-23			
2	Andrew Rohde	G	30:01 32:34	2-6	1-3 1-1	0-0	0	2	2	1	0	5	3	0	0	0	0	-16	2 nd FG%	10-25	40.
2 4	Is a set Malda sale.					2-2	0	1		1	1	9	0	1	1	0	0	-9	3PT%	2-7 1-1	28.
2 4 11	Isaac McKneely	G				0.0	0	~	~	0	0	0	•						FT%		10
2 4 11 13	Ryan Dunn	G	26:28	3-6	0-2	0-0	0	6	6	3	0	6	0	1	2		-	-5			
2 4 11 13 1	Ryan Dunn Dante Harris		26:28 17:21	3-6 0-3	0-2 0-1	0-0	0	1	1	1	0	0	0	2	0	0	0	-21	GM FG%	15-46	32.6
2 4 11 13 1 22	Ryan Dunn Dante Harris Jordan Minor		26:28 17:21 04:55	3-6 0-3 0-0	0-2 0-1 0-0	0-0 0-0	0	1 0	1 0	1	0	0	0	2	0	0	0	-21 -2	GM FG% 3PT%	15-46 4-14	32.0
2 4 11 13 1 22 34	Ryan Dunn Dante Harris Jordan Minor Jacob Groves		26:28 17:21 04:55 20:47	3-6 0-3 0-0 1-7	0-2 0-1 0-0 0-3	0-0 0-0 2-2	0 0 0	1 0 2	1 0 2	1 1 1	0 1 1	0 0 4	0 0 0	2 0 1	0 0	0 0	0 0 0	-21 -2 -14	GM FG% 3PT% FT%	15-46 4-14 7-7	32.6 28.6 100.0
2 4 11 13 1 22 34 35	Ryan Dunn Dante Harris Jordan Minor Jacob Groves Leon Bond III		26:28 17:21 04:55 20:47 13:21	3-6 0-3 0-0 1-7 0-1	0-2 0-1 0-0 0-3 0-0	0-0 0-0 2-2 0-0	0 0 0	1 0 2 0	1 0 2 0	1 1 1 0	0 1 1 0	0 0 4 0	0 0 0 0	2 0 1 0	0 0 0	0 0 0 1	0 0 0 0	-21 -2 -14 -15	GM FG% 3PT% FT%	15-46 4-14	32. 28. 100.
2 4 11 13 1 22 34 35 10	Ryan Dunn Dante Harris Jordan Minor Jacob Groves Leon Bond III Taine Murray		26:28 17:21 04:55 20:47	3-6 0-3 0-0 1-7	0-2 0-1 0-0 0-3	0-0 0-0 2-2	0 0 0 0 0 0 0	1 0 2 0 0	1 0 2 0 0	1 1 1	0 1 1	0 0 4 0	0 0 0	2 0 1 0	0 0	0 0	0 0 0	-21 -2 -14	GM FG% 3PT% FT%	15-46 4-14 7-7	32.6 28.6 100.0
2 4 11 13	Ryan Dunn Dante Harris Jordan Minor Jacob Groves Leon Bond III Taine Murray m		26:28 17:21 04:55 20:47 13:21	3-6 0-3 0-0 1-7 0-1	0-2 0-1 0-0 0-3 0-0	0-0 0-0 2-2 0-0	0 0 0	1 0 2 0	1 0 2 0	1 1 1 0	0 1 1 0	0 0 4 0	0 0 0 0 0	2 0 1 0	0 0 0	0 0 0 1	0 0 0 0	-21 -2 -14 -15	GM FG% 3PT% FT%	15-46 4-14 7-7	32.6 28.6 100.0

	Wis	UVa							
	-		Points from	Wis	UVa	Period	by P	eriod S	Scoring
	24 (2 nd 3:21)		Turnovers	10	13		1st	2nd	TOT
Best Scoring Run	11(2 nd 9:35)	5(1st 8:21)	Paint	30	14				
Lead Changes	()	Second Chance	12	5	Wis	28	37	65
Times Tied	1		Fast Breaks	0	4	UVa	18	23	41
Time with Lead	39:09	00:00	Bench	22	4	ova	10	23	41

	GAME	2	7 -	VI	RGI	NL	A	59), [١C).	14	1 T	Έ>	(A)	S /	٩8	kΜ	4	7		
NC	ZAA.					11/2	т	ial Bas exas John F 2023	A&	M at nes A	Vir rena,	Charl	a	le							Game Di Attend	me: 7:15 PM uration: 2:03 ance: 14,061
Toyor	A&M - 47		Por	ord: 6-	2											Of	ficials	: Roge	r Ayers	, John Ga	affney, Jar	nes Breeding
Texas	5 AGM - 47		nec	FG	3P	FT	B	ebou	nds	Fo	uls					Blo	cks			Shooti	ng By P	eriod
NO.	Name		Min	M-A	M-A	M-A		DR		PF	FD	TP	AS	то	ST	BS	BA	+/-	1 st		10-27	37.0%
10	Wildens Leveque	F 1	14:04	0-1	0-0	5-6	4	0	4	1	3	5	0	1	0	1	1	-17		ЗРТ%	2-11	18.2%
15		F 3	35:00	8-14	0-0	0-0	7	7	14	1	1	16	1	1	2	0	3	-10		FT%	4-5	80%
0	Jace Carter	G	29:26	3-8	1-4	0-0	0	3	3	0	0	7	0	1	0	0	2	-13	2 nd	FG%	7-29	24.1%
2	Hayden Hefner	G 1	18:04	1-9	1-4	0-0	0	0	0	0	1	з	1	2	0	0	0	-4		ЗРТ%	2-12	16.7%
4	Wade Taylor IV	G 3	35:42	2-10	1-6	4-6	0	4	4	3	5	9	4	5	0	0	1	-9		FT%	5-7	71.4%
11	Andersson Garcia	2	27:52	1-1	0-0	0-0	1	4	5	2	0	2	1	2	2	0	0	6	GM	FG%	17-56	30.4%
5	Eli Lawrence	1	13:07	1-6	1-4	0-0	0	3	3	4	1	з	0	2	0	0	0	-1		3PT%	4-23	17.4%
13	Solomon Washington	1	16:17	1-4	0-3	0-0	1	2	3	0	0	2	0	0	2	0	1	-10		FT%	9-12	75.0%
35	Manny Obaseki	0	08:36	0-3	0-2	0-0	0	0	0	1	0	0	0	1	0	0	0	-2		Dead	Ball Reb	ounds: 1, 0
3	Bryce Lindsay	0	01:52	0-0	0-0	0-0	0	0	0	0	0	0	0	1	1	0	0	0				
Tear	n						5	1	6			0		0								
Tota	ls			17-56	4-23	9-12	18	24	42	12	11	47	7	16	7	1	8	-12				
-													Т	echr	ical	Fou	Is::N	IONE				
Virair	nia - 59		Rec	ord: 6-	1																	
				FG	3P	FT	Re	bour	nds	Fo	JIS	1	• •		~-	Blo	cks			Shooti	ng By P	eriod
NO.	Name		Min	FG M-A	3P M-A	FT M-A			nds TOT	For PF	JIS FD	TΡ	AS	то	sт	Blo BS	CKS BA	+/-	1 st		ng By P 11-26	eriod 42.3%
NO. 2		G	Min 34:30									TP	AS 5	то 1	ST 3			+/- 13	1 st			
-	Reece Beekman			M-A	M-A	M-A	OR	DR	тот	PF	FD					BS	BA		1 st	FG%	11-26	42.3%
2	Reece Beekman Andrew Rohde	G	34:30	M-A 4-8	M-A 0-1	м-а 4-4	о я 0	DR 1	тот 1	PF 2	FD 4	12	5	1	3	вs 2	ВА 0	13		FG% 3PT%	11-26 5-11	42.3% 45.5%
2 4	Reece Beekman Andrew Rohde Isaac McKneely	G :	34:30 37:06	M-A 4-8 5-14	M-A 0-1 3-8	м-а 4-4 0-0	0R 0	DR 1 6	тот 1 6	PF 2 2	FD 4 1	12 13	5	1	3 0	вs 2 0	ва 0 0	13 16		FG% 3PT% FT%	11-26 5-11 0-0	42.3% 45.5% 0%
2 4 11	Reece Beekman Andrew Rohde Isaac McKneely Ryan Dunn	G S G S	34:30 37:06 31:59	M-A 4-8 5-14 4-11	M-A 0-1 3-8 2-7	M-A 4-4 0-0 0-0	0R 0 0	DR 1 6 1	тот 1 6 1	PF 2 2 1	FD 4 1 1	12 13 10	5 3 2	1 3 1	3 0 0	BS 2 0 0	ва 0 0	13 16 2		FG% 3PT% FT% FG%	11-26 5-11 0-0 11-27	42.3% 45.5% 0% 40.7%
2 4 11 13	Reece Beekman Andrew Rohde Isaac McKneely Ryan Dunn	GGGGG	34:30 37:06 31:59 36:07	M-A 4-8 5-14 4-11 4-8	M-A 0-1 3-8 2-7 2-4	M-A 4-4 0-0 0-0 2-2	0R 0 0 0	DR 1 6 1 5	тот 1 6 1 5	PF 2 2 1	FD 4 1 1 1	12 13 10 12	5 3 2 0	1 3 1 1	3 0 0 3	BS 2 0 0 5	BA 0 0 0	13 16 2 9	2 nd	FG% 3PT% FT% FG% 3PT%	11-26 5-11 0-0 11-27 4-14	42.3% 45.5% 0% 40.7% 28.6%
2 4 11 13 34	Reece Beekman Andrew Rohde Isaac McKneely Ryan Dunn Jacob Groves	G	34:30 37:06 31:59 36:07 31:30	M-A 4-8 5-14 4-11 4-8 5-8	M-A 0-1 3-8 2-7 2-4 2-4	M-A 4-4 0-0 2-2 0-0	0R 0 0 0 0 1	DR 1 6 1 5 3	тот 1 6 1 5 4	PF 2 2 1 0 2	FD 4 1 1 1 2	12 13 10 12 12	5 3 2 0 3	1 3 1 1 0	3 0 0 3 0	BS 2 0 0 5 0	BA 0 0 0 0 0	13 16 2 9 12 1 -2	2 nd	FG% 3PT% FT% FG% 3PT% FT%	11-26 5-11 0-0 11-27 4-14 6-6	42.3% 45.5% 0% 40.7% 28.6% 100%
2 4 11 13 34 35	Reece Beekman Andrew Rohde Isaac McKneely Ryan Dunn Jacob Groves Leon Bond III	GGGGGG	34:30 37:06 31:59 36:07 31:30 07:41	M-A 4-8 5-14 4-11 4-8 5-8 0-2	M-A 0-1 3-8 2-7 2-4 2-4 2-4 0-0	M-A 4-4 0-0 2-2 0-0 0-0	0R 0 0 0 0 1 0	DR 1 6 1 5 3 0	тот 1 6 1 5 4 0	PF 2 2 1 0 2 0	FD 4 1 1 1 2 1	12 13 10 12 12 0	5 3 2 0 3 0	1 3 1 1 0 0	3 0 0 3 0 1	BS 2 0 0 5 0 0	BA 0 0 0 0 0 0	13 16 2 9 12 1	2 nd	FG% 3PT% FT% FG% 3PT% FT%	11-26 5-11 0-0 11-27 4-14 6-6 22-53	42.3% 45.5% 0% 40.7% 28.6% 100% 41.5%
2 4 11 13 34 35 0	Reece Beekman Andrew Rohde Isaac McKneely Ryan Dunn Jacob Groves Leon Bond III Blake Buchanan	GGGGGG	34:30 37:06 31:59 36:07 31:30 07:41 05:32	M-A 4-8 5-14 4-11 4-8 5-8 0-2 0-0	M-A 0-1 3-8 2-7 2-4 2-4 0-0 0-0	M-A 4-4 0-0 2-2 0-0 0-0 0-0 0-0	0R 0 0 0 1 0 2	DR 1 6 1 5 3 0 0	1 6 1 5 4 0 2	PF 2 2 1 0 2 0 2	FD 4 1 1 2 1 1	12 13 10 12 12 0 0	5 3 2 0 3 0 0	1 3 1 1 0 0 2	3 0 3 0 1 1	BS 2 0 0 5 0 0 0 0	BA 0 0 0 0 0 1 0	13 16 2 9 12 1 -2	2 nd	FG% 3PT% FT% FG% 3PT% FT% 3PT% FT%	11-26 5-11 0-0 11-27 4-14 6-6 22-53 9-25 6-6	42.3% 45.5% 0% 40.7% 28.6% 100% 41.5% 36.0%
2 4 11 13 34 35 0 12	Reece Beekman Andrew Rohde Isaac McKneely Ryan Dunn Jacob Groves Leon Bond III Blake Buchanan Elijah Gertrude	GGGGG	34:30 37:06 31:59 36:07 31:30 07:41 05:32 07:37	M-A 4-8 5-14 4-11 4-8 5-8 0-2 0-0 0-1	M-A 0-1 3-8 2-7 2-4 2-4 2-4 0-0 0-0 0-0 0-1	M-A 4-4 0-0 2-2 0-0 0-0 0-0 0-0 0-0	0R 0 0 0 1 0 2 0	DR 1 6 1 5 3 0 0 0 1	TOT 1 6 1 5 4 0 2 1	PF 2 2 1 0 2 0 2 1 1 1 1 1 1 1 1 1 1 1 1 1	FD 4 1 1 2 1 1 1 1	12 13 10 12 12 0 0 0	5 3 2 0 3 0 0 0	1 3 1 1 0 2 0 0 0 0 0 0	3 0 0 3 0 1 1 0	BS 2 0 0 5 0 0 0 0 1	BA 0 0 0 0 0 1 0 0	13 16 2 9 12 1 -2 -2	2 nd	FG% 3PT% FT% FG% 3PT% FT% 3PT% FT%	11-26 5-11 0-0 11-27 4-14 6-6 22-53 9-25 6-6	42.3% 45.5% 0% 40.7% 28.6% 100% 41.5% 36.0% 100.0%
2 4 11 13 34 35 0 12 22	Reece Beekman Andrew Rohde Isaac McKneely Ryan Dunn Jacob Groves Leon Bond III Blake Buchanan Elijah Gertrude Jordan Minor Taine Murray	GGGGG	34:30 37:06 31:59 36:07 31:30 07:41 05:32 07:37 02:35	M-A 4-8 5-14 4-11 4-8 5-8 0-2 0-0 0-1 0-0 0-1	M-A 0-1 3-8 2-7 2-4 2-4 0-0 0-0 0-1 0-0 0-1 0-0 0-1 0-0 0-1	M-A 4-4 0-0 2-2 0-0 0-0 0-0 0-0 0-0 0-0	0R 0 0 0 1 0 2 0 0 0	DR 1 6 1 5 3 0 0 0 1 2	TOT 1 6 1 5 4 0 2 1 2	PF 2 2 1 0 2 0 2 1 1 1 1	FD 4 1 1 2 1 1 1 1 1 0	12 13 10 12 12 0 0 0 0 0 0 0	5 3 2 0 3 0 0 0 0	1 3 1 1 0 2 0 0 0	3 0 3 0 1 1 0 0	BS 2 0 5 0 0 0 0 1 0	BA 0 0 0 0 0 1 0 0 0 0	13 16 2 9 12 1 -2 -2 3	2 nd	FG% 3PT% FT% FG% 3PT% FT% 3PT% FT%	11-26 5-11 0-0 11-27 4-14 6-6 22-53 9-25 6-6	42.3% 45.5% 0% 40.7% 28.6% 100% 41.5% 36.0% 100.0%
2 4 11 13 34 35 0 12 22 10	Reece Beekman Andrew Rohde Isaac McKneely Ryan Dunn Jacob Groves Leon Bond III Blake Buchanan Elijah Gertrude Jordan Minor Taine Murray n	GGGGG	34:30 37:06 31:59 36:07 31:30 07:41 05:32 07:37 02:35	M-A 4-8 5-14 4-11 4-8 5-8 0-2 0-0 0-1 0-0	M-A 0-1 3-8 2-7 2-4 2-4 0-0 0-0 0-1 0-0 0-1 0-0 0-1 0-0 0-1	M-A 4-4 0-0 2-2 0-0 0-0 0-0 0-0 0-0 0-0	0R 0 0 0 1 0 2 0 0 0 0 0	DR 1 6 1 5 3 0 0 1 2 1	TOT 1 6 1 5 4 0 2 1 2 1 2 1	PF 2 2 1 0 2 0 2 1 1 1 1	FD 4 1 1 2 1 1 1 1 1 0	12 13 10 12 12 0 0 0 0 0 0	5 3 2 0 3 0 0 0 0	1 3 1 1 0 2 0 0 0 0 0 0	3 0 3 0 1 1 0 0	BS 2 0 5 0 0 0 0 1 0	BA 0 0 0 0 0 1 0 0 0 0	13 16 2 9 12 1 -2 -2 3	2 nd	FG% 3PT% FT% FG% 3PT% FT% 3PT% FT%	11-26 5-11 0-0 11-27 4-14 6-6 22-53 9-25 6-6	42.3% 45.5% 0% 40.7% 28.6% 100% 41.5% 36.0% 100.0%
2 4 11 13 34 35 0 12 22 10 Tear	Reece Beekman Andrew Rohde Isaac McKneely Ryan Dunn Jacob Groves Leon Bond III Blake Buchanan Elijah Gertrude Jordan Minor Taine Murray n	GGGGG	34:30 37:06 31:59 36:07 31:30 07:41 05:32 07:37 02:35	M-A 4-8 5-14 4-11 4-8 5-8 0-2 0-0 0-1 0-0 0-1	M-A 0-1 3-8 2-7 2-4 2-4 0-0 0-0 0-1 0-0 0-1 0-0 0-1 0-0 0-1	M-A 4-4 0-0 2-2 0-0 0-0 0-0 0-0 0-0 0-0 0-0 0-0	0R 0 0 0 1 0 2 0 0 0 0 0 0 4	DR 1 6 1 5 3 0 0 1 2 1 3	TOT 1 6 1 5 4 0 2 1 2 1 7	PF 2 2 1 0 2 0 2 1 1 0 0 2 0 0 0 0 0 0 0 0	FD 4 1 1 2 1 1 1 0 0	12 13 10 12 12 0 0 0 0 0 0 0	5 3 2 0 3 0 0 0 0 1 14	1 3 1 0 0 2 0 0 0 0 2 10	3 0 0 3 0 1 1 0 0 0 8	BS 2 0 5 0 0 0 0 1 0 0 1 8	BA 0 0 0 0 0 0 1 0 0 0 0 0 0 0 1	13 16 2 9 12 1 -2 -2 3 8	2 nd	FG% 3PT% FT% FG% 3PT% FT% 3PT% FT%	11-26 5-11 0-0 11-27 4-14 6-6 22-53 9-25 6-6	42.3% 45.5% 0% 40.7% 28.6% 100% 41.5% 36.0% 100.0%
2 4 11 13 34 35 0 12 22 10 Tear	Reecc Beekman Andrew Rohde Isaac McKneely Ryan Dunn Jacob Groves Leon Bond III Blake Buchanan Elijah Gertrude Jordan Minor Taine Murray n III	GGGGG	34:30 37:06 31:59 36:07 31:30 07:41 05:32 07:37 02:35 05:23	M-A 4-8 5-14 4-11 4-8 5-8 0-2 0-0 0-1 0-0 0-1 22-53	M-A 0-1 3-8 2-7 2-4 2-4 0-0 0-0 0-0 0-1 0-0 0-1 0-0 0-0 9-25	M-A 4-4 0-0 2-2 0-0 0-0 0-0 0-0 0-0 0-0 0-0 0-0	0R 0 0 0 1 0 2 0 0 0 0 0 4 7	DR 1 6 1 5 3 0 0 1 2 1 3 23	TOT 1 6 1 5 4 0 2 1 2 1 7 30	PF 2 2 1 0 2 0 2 1 1 1 1 1 1 1 1 1 1 1 1 1	FD 4 1 1 2 1 1 1 0 0	12 13 10 12 12 0 0 0 0 0 0 0	5 3 2 0 3 0 0 0 0 1 14	1 3 1 0 0 2 0 0 0 0 2 10	3 0 0 3 0 1 1 0 0 0 8	BS 2 0 5 0 0 0 0 1 0 0 1 8	BA 0 0 0 0 0 0 1 0 0 0 0 0 0 0 1	13 16 2 9 12 1 -2 -2 3 8	2 nd	FG% 3PT% FT% FG% 3PT% FT% 3PT% FT%	11-26 5-11 0-0 11-27 4-14 6-6 22-53 9-25 6-6	42.3% 45.5% 0% 40.7% 28.6% 100% 41.5% 36.0% 100.0%
2 4 11 13 34 35 0 12 22 10 Tear Tota	Recc Boekman Andrew Rohdo Isaac McKneely Ryan Dunn Jacob Groves Leon Bond III Biake Buchanan Elijah Gertrude Jordan Minor Taine Murray n Is TAM		34:30 37:06 31:59 36:07 31:30 07:41 05:32 07:37 02:35 05:23	M-A 4-8 5-14 4-11 4-8 5-8 0-2 0-0 0-1 0-0 0-1 22-53	M-A 0-1 3-8 2-7 2-4 2-4 0-0 0-0 0-1 0-0 0-1 0-0 0-0 9-25	м-А 4-4 0-0 2-2 0-0 0-0 0-0 0-0 0-0 0-0 0-0 0-0	0R 0 0 0 1 0 2 0 0 0 0 0 4 7	DR 1 6 1 5 3 0 0 1 2 1 3 23 TAI	TOT 1 6 1 5 4 0 2 1 2 1 7 30 MU	PF 2 2 1 0 2 1 1 1 0 11 VA	FD 4 1 1 2 1 1 1 0 0 0	12 13 10 12 12 0 0 0 0 0 0 0 59	5 3 2 0 3 0 0 0 0 1 14	1 3 1 1 0 2 0 0 0 0 2 10 echn	3 0 3 0 1 1 0 0 0 0 8 8	BS 2 0 0 5 0 0 0 0 1 0 0 0 1 0 0 8 Fou	BA 0 0 0 0 0 0 0 0 0 0 0 0 0 0 1 1 1 1 1	13 16 2 9 12 1 -2 -2 3 8	2 nd	FG% 3PT% FT% FG% 3PT% FT% 3PT% FT%	11-26 5-11 0-0 11-27 4-14 6-6 22-53 9-25 6-6	42.3% 45.5% 0% 40.7% 28.6% 100% 41.5% 36.0% 100.0%
2 4 11 13 34 35 0 12 22 10 Tear Tota Bigg	Recc Boekman Andrew Rohde Isaac McKneely Ryan Dunn Jacob Groves Loon Bond III Biake Buchanan Elijah Gertrude Jordan Minor Taine Murray n Is TAM jest lead 3 (1 st 5.08)	G : G : G : G : G : G : G : G : G : G :	34:30 37:06 31:59 36:07 31:30 07:41 05:32 07:37 02:35 05:23 05:23	M-A 4-8 5-14 4-11 4-8 5-8 0-2 0-0 0-1 0-0 0-1 22-53 (12)	M-A 0-1 3-8 2-7 2-4 2-4 0-0 0-0 0-0 0-1 0-0 0-0 0-0 9-25 Points Turno	м-А 4-4 0-0 2-2 0-0 0-0 0-0 0-0 0-0 0-0 0-0 0-0	0R 0 0 0 1 0 2 0 0 0 0 0 4 7	DR 1 1 1 5 3 0 0 1 2 3 23 TAI 8	TOT 1 6 1 5 4 0 2 1 2 1 7 30 M U	PF 2 2 1 0 2 1 1 0 1 1 VA 10	FD 4 1 1 2 1 1 1 0 0 0	12 13 10 12 12 0 0 0 0 0 0 0 59	5 3 2 0 3 0 0 0 0 1 14	1 3 1 1 0 0 2 0 0 0 0 2 10 2 10 Peric	3 0 3 0 1 1 0 0 0 0 8 8	BS 2 0 0 5 0 0 0 0 1 0 0 0 1 0 0 8 Fou	BA 0 0 0 0 0 0 0 1 0 0 0 0 0 1 1 0 0 0 1	13 16 2 9 12 1 -2 -2 3 8	2 nd	FG% 3PT% FT% FG% 3PT% FT% 3PT% FT%	11-26 5-11 0-0 11-27 4-14 6-6 22-53 9-25 6-6	42.3% 45.5% 0% 40.7% 28.6% 100% 41.5% 36.0% 100.0%
2 4 11 13 34 35 0 12 22 10 Tear Tota Bigg Best	Reece Beekman Andrew Rohde Isaac McKneely Ryan Dunn Jacob Groves Leon Bond III Biake Buchanan Elijah Gertrude Jordan Minor Taine Murray n Is Scoring Run 10(1 ⁴⁵ .508) Scoring Run 10(1 ⁴⁵ .508)	G : G : G : G : G : G : G : G : G : G :	34:30 37:06 31:59 36:07 31:30 07:41 05:32 07:37 02:35 05:23	M-A 4-8 5-14 4-11 4-8 5-8 0-2 0-0 0-1 0-0 0-1 0-0 0-1 22-53 (12) (:40)	M-A 0-1 3-8 2-7 2-4 2-4 0-0 0-0 0-0 0-1 0-0 0-0 0-1 0-0 0-0 9-25 Points Turno Paint	M-A 4-4 0-0 2-2 0-0 0-0 0-0 0-0 0-0 0-0 0-0 0-0	OR 0 0 0 1 0 2 0 0 0 0 0 4 7	DR 1 1 1 1 5 3 0 0 1 2 1 3 23 TAI 8 24	TOT 1 6 1 5 4 0 2 1 2 1 7 30 MU 1 2 1 7 30	PF 2 2 1 0 2 1 1 0 2 1 1 1 0 1 1 VA 0 20	FD 4 1 1 1 2 1 1 1 1 0 0 0 1 1 2 1	12 13 10 12 12 0 0 0 0 0 0 0 59	5 3 2 0 3 0 0 0 0 0 1 1 14	1 3 1 1 0 0 2 0 0 0 2 10 Peric t 2	3 0 0 3 0 1 1 0 0 0 0 0 0 0 8 8 iical	BS 2 0 0 5 0 0 0 0 0 1 0 0 0 1 0 0 8 Fou	BA 0 0 0 0 0 0 0 1 0 0 0 0 0 1 1 0 0 0 1	13 16 2 9 12 1 -2 -2 3 8	2 nd	FG% 3PT% FT% FG% 3PT% FT% 3PT% FT%	11-26 5-11 0-0 11-27 4-14 6-6 22-53 9-25 6-6	42.3% 45.5% 0% 40.7% 28.6% 100% 41.5% 36.0% 100.0%
2 4 11 13 34 35 0 12 22 10 Tear Tota Bigg Best Lead	Recc Boekman Andrew Rohde Isaac McKneely Isaac McKneely Isaac McKneely Jacob Groves Leon Bond III Biake Buchanan Elijah Gertrude Jordan Minor Taine Murray m Is Sooring Run 10(1 ^{af} 5:08) I Sooring Run 10(1 ^{af} 5:08)	G : G : G : G : G : G : G : G : G : G :	34:30 37:06 31:59 36:07 31:30 07:41 05:32 07:37 02:35 05:23 05:23	M-A 4-8 5-14 4-11 4-8 5-8 0-2 0-0 0-1 0-0 0-1 0-0 0-1 22-53 (22-53) (22-55) (2	M-A 0-1 3-8 2-7 2-4 2-4 0-0 0-0 0-1 0-0 0-0 0-0 0-0 0-0 0-0 0-0	M-A 4-4 0-0 0-0 2-2 0-0 0-0 0-0 0-0 0-0 0-0 0-0	0R 0 0 0 0 1 0 0 0 0 0 0 4 7	DR 1 1 1 5 3 0 0 1 2 3 23 TAI 8 24 1 1 1 5 5 1 1 5 1 1 5 3 0 0 0 1 1 2 3 2 3 1 1 5 1 1 5 1 1 5 1 1 5 1 1 5 1 1 5 1 1 1 5 1 1 1 5 1 1 1 5 1 1 1 1 1 1 1 1 1 1 1 1 1	TOT 1 6 1 5 4 0 2 1 2 1 2 1 7 30 M U 1 4 5 5 4 0 2 1 2 1 7 30	PF 2 2 1 0 2 1 1 0 1 1 VA 0 2 0 3	FD 4 1 1 1 2 1 1 1 1 0 0 0 1 1 2 1	12 13 10 12 12 0 0 0 0 0 0 59	5 3 2 0 3 0 0 0 0 0 1 1 4 14 15	1 3 1 1 0 0 2 0 0 0 2 10 Peric t 2	3 0 0 3 0 1 1 0 0 0 0 0 0 0 8 8 iical	BS 2 0 5 0 5 0 1 0 8 Fourier Corriging TOT	BA 0 0 0 0 0 0 0 1 0 0 0 0 0 1 1 0 0 0 1	13 16 2 9 12 1 -2 -2 3 8	2 nd	FG% 3PT% FT% FG% 3PT% FT% 3PT% FT%	11-26 5-11 0-0 11-27 4-14 6-6 22-53 9-25 6-6	42.3% 45.5% 0% 40.7% 28.6% 100% 41.5% 36.0% 100.0%
2 4 11 13 34 35 0 12 22 10 Tear Tota Bigg Best Leac Time	Recc Boekman Andrew Rohde Isaac McKneely Isaac McKneely Isaac McKneely Jacob Groves Leon Bond III Biake Buchanan Elijah Gertrude Jordan Minor Taine Murray m Is Sooring Run 10(1 ^{af} 5:08) I Sooring Run 10(1 ^{af} 5:08)	G : G : G : G : G : G : G : G : G : G :	34:30 37:06 31:59 36:07 31:30 07:41 05:32 07:37 02:35 05:23 05:23	M-A 4-8 5-14 4-11 4-8 5-8 0-2 0-0 0-1 0-0 0-1 22-53 (-2 0-0 0-1 (-1) (-1) (-1) (-1) (-1) (-1) (-1) (-	M-A 0-1 3-8 2-7 2-4 2-4 0-0 0-0 0-0 0-1 0-0 0-0 0-1 0-0 0-0 9-25 Points Turno Paint	M-A 4-4 0-0 0-0 2-2 0-0 0-0 0-0 0-0 0-0 0-0 0-0	0R 0 0 0 0 1 0 0 0 0 0 0 4 7	DR 1 1 1 1 5 3 0 0 1 2 1 3 23 TAI 8 24	TOT 1 6 1 5 4 0 2 1 2 1 2 1 7 30 MU 1 4 2 1 2 1 7 30	PF 2 2 1 0 2 1 1 0 2 1 1 1 0 1 1 VA 0 20	FD 4 1 1 1 1 2 1 1 1 1 1 0 0 0 1 1 2 1 1 1 1	12 13 10 12 12 0 0 0 0 0 0 59	5 3 2 0 3 0 0 0 0 0 1 1 4 14 15	1 3 1 1 0 0 2 0 0 0 2 10 Peric t 21 2	3 0 0 3 0 1 1 0 0 0 0 0 0 0 8 8 iical	BS 2 0 5 0 5 0 1 0 8 Fourier Corriging TOT	BA 0 0 0 0 0 0 0 1 0 0 0 0 0 1 1 0 0 0 1	13 16 2 9 12 1 -2 -2 3 8	2 nd	FG% 3PT% FT% FG% 3PT% FT% 3PT% FT%	11-26 5-11 0-0 11-27 4-14 6-6 22-53 9-25 6-6	42.3% 45.5% 0% 40.7% 28.6% 100% 41.5% 36.0% 100.0%

GAME 6 - NO. 24 VIRGINIA 56, WEST VIRGINIA 54

						(We	st V oast (sketba / irgin Credit L -24 Me	ia a	t Vi Arena	r gin , Fort	ia	i, Fla.		,	Officia	ils: Bria	n Dorsey, Cour	Game Du Attend	me: 6:00 uration: 2 Jance: 3,5 n, KB Burc
Vest	Virginia - 54		Rec	cord: 2-			-			-		_						_			
				FG	3P	FT			nds	Fou		ΤР	AS	то	ST	Blo		+/-		ng By P	
	Name		Min	M-A	M-A	M-A			тот	PF						BS	BA		1 st FG%	9-28	32.19
9	Ofri Naveh	F	26:24	0-2	0-0	0-0	3	4	7	2	1	0	3	2	1	0	0	5	3PT%	1-9	11.19
11	Quinn Slazinski	F		5-14	2-6	5-5	0	5	5	3	2	17	0	1	0	0	-	-11	FT%	4-5	80
22	Josiah Harris	F	31:29	0-5	0-4	0-0	0	4	4	1	0	0	3	1	0	0	0	-1	2 nd FG%	10-23	43.5
7	Jesse Edwards	С	30:55	7-12	0-0	3-6	4	5	9	4	8	17	0	3	1	2	2	-4	3PT%	6-12	50.0
2	Kobe Johnson	G	34:12	3-5	2-3	0-0	1	4	5	0	0	8	6	5	1	0	0	-1	FT%	5-8	62.5
14	Seth Wilson		32:55	3-11	3-8	0-0	1	2	3	0	1	9	0	2	0	0	1	-1	GM FG%	19-51	37.3
24	Pat Suemnick		13:29	1-2	0-0	1-2	2	1	3	3	2	3	0	0	0	0	0	3	3PT%	7-21	33.3
Tear	n						1	4	5			0		2					FT%	9-13	69.2
Tota	ls			19-51	7-21	9-13	12	29	41	13	_	54	12	16	3	2	3	-2	Dead	Ball Reb	ounds: 2
	-		Por		Į	9-13	12	29	41	13	_	-					3 ki 2 nd	-	Dead	Ball Reb	ounds: 2
	ls nia - 56		Rec	ord: 5-	1						Те	chni	cal F	ouls	s:Sla	zins	ki 2 ^{nc}	¹ 6:38			
'irgir	-		Rec		Į	9-13 FT		eboi	41 unds		_	-	cal F		s:Sla	zins		-		Ball Rebi	
'irgir	nia - 56 Name	F	Min	FG M-A	1 3P M-A	FT M-A	R	eboi	unds TOT	Fo	Te uls FD	chni TP	cal F	ouls	SIA	Blc BS	ki 2 nd ocks BA	¹ 6:38 +/-	Shooti 1 st FG%	ng By P 10-27	eriod 37.0'
'irgir NO. 0	nia - 56 Name Blake Buchanan	F	Min 13:55	FG M-A 0-2	1 3Р м-а 0-0	FT M-A 2-2	Ri OR	eboi DR 2	unds TOT 2	Fo PF 5	Te uls FD 2	chni TP 2	AS 0	TO 1	Sla ST	Blo BS 2	ki 2 nd ocks BA	¹ 6:38 +/- 5	Shooti	ng By P	eriod 37.0 27.3
'irgir NO.	nia - 56 Name Blake Buchanan Reece Beekman	G	Min 13:55 35:37	FG M-A 0-2 5-11	1 3Р м-а 0-0 1-4	FT M-A 2-2 1-2	8 0 0 0	eboi	unds TOT	F0 PF 5 0	Te uls FD 2 1	TP 2 12	AS 0 5	TO 1 4	Sla 5 0 4	Blc BS 2 0	ki 2 ^{nc} BA 1 0	+/- 5 -1	Shooti 1 st FG% 3PT% FT%	ng By P 10-27 3-11 3-4	eriod 37.0 27.3 75
NO. 0 2 4	nia - 56 Name Blake Buchanan Reece Beekman Andrew Rohde	G	Min 13:55 35:37 28:30	FG M-A 0-2 5-11 2-4	3P M-A 0-0 1-4 0-1	FT M-A 2-2 1-2 2-4	8 0 0 0 0	eboi DR 2 4	unds TOT 2 4 1	Fo PF 5 0	Te uls FD 2 1 2	TP 2 12 6	AS 0 5 1	TO 1 4 0	5:Sla 5T 0 4 0	Blc BS 2 0 0	ki 2 ^{nc} BA 1 0 0	+/- 5 -1 3	Shootin 1 st FG% 3PT% FT% 2 nd FG%	ng By P 10-27 3-11 3-4 11-25	eriod 37.0 27.3 75 44.0
NO. 0 2 4 11	nia - 56 Name Blake Buchanan Reece Beekman Andrew Rohde Isaac McKneely	G G G	Min 13:55 35:37	FG M-A 0-2 5-11 2-4 2-9	1 3Р м-а 0-0 1-4	FT M-A 2-2 1-2	В он 0 0 0	eboi 2 4 1 5	unds TOT 2 4	Fo PF 5 0 0	Te uls FD 2 1	TP 2 12	AS 0 5	TO 1 4	Sla 5 0 4	Blc BS 2 0	ki 2 ^{nc} BA 1 0	+/- 5 -1	Shootii 1 st FG% 3PT% FT% 2 nd FG% 3PT%	ng By P 10-27 3-11 3-4 11-25 1-7	eriod 37.0 27.3 75 44.0 14.3
NO. 0 2 4 11 13	hia - 56 Name Blake Buchanan Reece Beekman Andrew Rohde Isaac McKneely Ryan Dunn	G G G	Min 13:55 35:37 28:30 35:39 28:58	FG M-A 0-2 5-11 2-4 2-9 5-11	3P M-A 0-0 1-4 0-1 2-5 0-3	FT M-A 2-2 1-2 2-4 2-2 3-6	R 0 0 0 0 0 2	eboi 2 4 1 5 3	иnds тот 2 4 1 5 5	Fo PF 5 0 0 1 3	Ter uls FD 2 1 2 5	TP 2 12 6 8 13	AS 0 5 1 2 0	TO 1 4 0 2 1	SIa ST 0 4 0 1 2	Blc BS 2 0 0 1	ki 2 ^{nc} BA 1 0 0 1 0	+/- 5 -1 3 10 3	Shooti 1 st FG% 3PT% FT% 2 nd FG% 3PT% FT%	ng By P 10-27 3-11 3-4 11-25 1-7 7-12	eriod 37.0 27.3 75 44.0 14.3 58.3
NO. 0 2 4 11 13 22	hia - 56 Name Blake Buchanan Reece Beekman Andrew Rohde Isaac McKneely Ryan Dunn Jordan Minor	G G G	Min 13:55 35:37 28:30 35:39 28:58 01:40	Cord: 5- FG M-A 0-2 5-11 2-4 2-9 5-11 1-1	3P M-A 0-0 1-4 0-1 2-5 0-3 0-0	FT M-A 2-2 1-2 2-4 2-2 3-6 0-0	R 0F 0 0 0 0 0 2 0	eboi 2 4 1 5 3 0	unds <u>TOT</u> 2 4 1 5	Fo PF 5 0 1 3 2	Te uls FD 2 1 2 2 5 0	TP 2 12 6 8 13 2	Cal F AS 0 5 1 2 0 0	TO 1 4 0 2 1 0	ST 0 4 0 1 2 0	Blc BS 2 0 0 0 1 0	ki 2 ^{nc} BA 1 0 1 0 1 0	+/- 5 -1 3 10 3 0	Shootin 1 st FG% 3PT% FT% 2 nd FG% 3PT% FT% GM FG%	ng By P 10-27 3-11 3-4 11-25 1-7 7-12 21-52	eriod 37.0 27.3 75 44.0 14.3 58.3 40.4
NO. 0 2 4 11 13	hia - 56 Name Blake Buchanan Reece Beekman Andrew Rohde Isaac McKneely Ryan Dunn	G G G	Min 13:55 35:37 28:30 35:39 28:58	FG M-A 0-2 5-11 2-4 2-9 5-11	3P M-A 0-0 1-4 0-1 2-5 0-3	FT M-A 2-2 1-2 2-4 2-2 3-6	R 0 0 0 0 0 2	eboi 2 4 1 5 3	иnds тот 2 4 1 5 5	Fo PF 5 0 0 1 3	Ter uls FD 2 1 2 5	TP 2 12 6 8 13	AS 0 5 1 2 0	TO 1 4 0 2 1	SIa ST 0 4 0 1 2	Blc BS 2 0 0 1	ki 2 ^{nc} BA 1 0 0 1 0	+/- 5 -1 3 10 3	Shooti 1 st FG% 3PT% FT% 2 nd FG% 3PT% FT%	ng By P 10-27 3-11 3-4 11-25 1-7 7-12	eriod 37.0 27.3 75 44.0

											Te	chni	cal F	ouls	:Sla	zinsł	ki 2 nd	6:38			
/irgir	nia - 56		Re	cord: 5-	1																
				FG	3P	FT	Re	bou	nds	Fo	uls	тп	AS	то	ст	Blo	cks	+/-	Shoot	ing By Pe	eriod
NO.	Name		Min	M-A	M-A	M-A	OR	DR	тот	PF	FD	IP	AS	10	51	BS	ва	+/-	1 st FG%	10-27	37.0%
0	Blake Buchanan	F	13:55	0-2	0-0	2-2	0	2	2	5	2	2	0	1	0	2	1	5	3PT%	3-11	27.39
2	Reece Beekman	G	35:37	5-11	1-4	1-2	0	4	4	0	1	12	5	4	4	0	0	-1	FT%	3-4	75
4	Andrew Rohde	G	28:30	2-4	0-1	2-4	0	1	1	0	2	6	1	0	0	0	0	3	2 nd FG%	11-25	44.0
11	Isaac McKneely	G	35:39	2-9	2-5	2-2	0	5	5	1	2	8	2	2	1	0	1	10	3PT%	1-7	14.3
13	Ryan Dunn	G	28:58	5-11	0-3	3-6	2	3	5	3	5	13	0	1	2	1	0	3	FT%	7-12	58.3
22	Jordan Minor		01:40	1-1	0-0	0-0	0	0	0	2	0	2	0	0	0	0	0	0	GM FG%	21-52	40.49
35	Leon Bond III		21:05	4-8	0-1	0-0	4	3	7	1	0	8	2	1	0	0	0	0	3PT%	4-18	22.2
34	Jacob Groves		21:01	2-5	1-3	0-0	0	0	0	2	0	5	0	0	1	0	0	-9	FT%	10-16	62.5%
1	Dante Harris		08:35	0-1	0-1	0-0	0	2	2	1	0	0	0	0	0	0	0	-2	Dead	d Ball Rebo	ounds: 2
10	Taine Murray		05:00	0-0	0-0	0-0	0	0	0	0	0	0	0	0	0	0	0	1			
Tear	n						0	2	2			0		0							
Tota	ls			21-52	4-18	10-16	6	22	28	15	12	56	10	9	8	3	2	2			

						Technica	l Foul	l s: Mck	(neely 2	nd 6:38
	WVU	UVa	Points from	WVU	UVa	Period	bv Pe	eriod S	corina	ſ
Biggest lead	3 (1 st 13:52)	10 (2 nd 13:18)	Turnovers	4	18		1st	2nd	TOT	i
Best Scoring Run	9(2nd 8:41)	6(2nd 16:47)	Paint	16	24					
Lead Changes		16	Second Chance	8	7	wvu	23	31	54	1
Times Tied		11	Fast Breaks	8	4	UVa	26	30	56	
Time with Lead	05:10	25:53	Bench	12	15	Uva	26	30	56	

GAME 8 - VIRGINIA 84, SYRACUSE 62

NC	ад					12/02/2	S 23 Jo	l Baske /racu ohn Pau a vs Syr	ISE	at V	irgi ena, (inia Charle	ottesvi	le							ince: 14,6
Svrac	use - 62		Be	cord: 5	-3 (0-1)										Of	ficials	: Jam	ie Lucki	e, Clarence Ar	mstrong, Ra	iymie Styr
<i></i>	000 02			FG	3P	FT	Re	boun	ds	Fou	ıls					Blo	cks		Shoot	ing By Pe	eriod
NO.	Name		Min	M-A	M-A	M-A	OR	DR T	от	PF	FD	ΤР	AS	то	ST	BS	BA	+/-	1 st FG%	8-22	36.4
4	Chris Bell	F	26:55	2-9	1-5	0-0	0	2	2	1	0	5	1	1	1	0	1	-4	3PT%	3-8	37.5
10	Naheem McLe	eod C	15:14	2-2	0-0	2-2	0	2	2	0	1	6	0	2	0	0	0	-13	FT%	5-8	62.5
2	JJ Starling	G	32:27	6-12	2-3	2-2	0	0	0	2	2	16	2	2	1	0	1	-8	2 nd FG%	14-32	43.8
3	Judah Mintz	G	26:51	2-8	0-2	1-2	1		2	1	3	5	1	1	0	0	1	-28	3PT%	2-12	16.7
5	Justin Taylor	G	27:51	1-6	1-6	0-0	0	5	5	2	0	з	3	3	0	0	0	-10	FT%	8-11	72.7
1	Maliq Brown		24:46	4-5	0-0	2-2	3	2	5	4	1	10	0	1	1	0	0	-9	GM FG%	22-54	40.7
13	Benny William		17:07	1-4	0-1	4-8	0		2	3	4	6	1	0	2	2	1	-16	3PT%	5-20	25.0
24	Quadir Copela	and	22:48	3-5	0-0	2-3	4	2	6	1	2	8	2	3	1	0	0	-9	FT%	13-19	68.4
0	Kyle Cuffe, Jr.	-	06:01	1-3	1-3	0-0	0		0	0	0	3	0	1	0	0	0	-13	Dead	d Ball Rebo	ounds: 3
Tear	n						2	1	3			0		0							
Tota	ls			22-54	5-20	13-19	10	17 2	27	14	13	62	10	14	6	2	4	-22			
/i				cord: 7	1 (1 0)								т	echn	ical	Fou	ls::N	ONE			
irgii	nia - 84		ne	FG	3P	FT	De	boun	de	Fo	ule					Blo	cks		Shoot	ing By Pe	ariod
NO.	Name		Min	M-A	M-A	M-A		DR 1			FD	TP	AS	то	ST	BS	BA	+/-	1 st FG%	13-23	56.5
2	Reece Beekm																				
		ian G		5-7	1-1	2.2	0	1	1	0	1	13	8	0	1	1	0	24	3PT%	4.9	44.4
2			25:49 30:54	5-7 4-8	1-1 2-4	2-2	0		1	0	1	13 10	8	0	1	1	0	24 23	3PT% FT%	4-9 7-8	
4	Andrew Rohde	e G	30:54	4-8			000	1 3 5	1 3 5	0	0	10	4	1	1	0	0	23	FT%		87.5
	Andrew Rohde Isaac McKnee	e G			2-4	0-0	0	3	3										FT% 2 nd FG%	7-8 17-32	87.5 53.1
4 11	Andrew Rohde	e G ely G G	30:54 26:26	4-8 8-11	2-4 6-8	0-0	0	3 5	3 5	0 2	0	10 22	4	1 0	1	0	0	23 25	FT%	7-8	87.5 53.1 66.7
4 11 13	Andrew Rohde Isaac McKnee Ryan Dunn	e G ely G G G	30:54 26:26 21:56	4-8 8-11 2-4	2-4 6-8 0-2	0-0 0-0 0-0	0 0 1	3 5 3	3 5 4	0 2 3	0 2 0	10 22 4	4 2 2	1 0 0	1 0 2	0 0 2	0 0 0	23 25 21	FT% 2 nd FG% 3PT% FT%	7-8 17-32 8-12 5-7	87.5 53.1 66.7 71.4
4 11 13 34	Andrew Rohde Isaac McKnee Ryan Dunn Jacob Groves	e G bly G G an	30:54 26:26 21:56 23:06	4-8 8-11 2-4 2-4	2-4 6-8 0-2 1-2	0-0 0-0 0-0 3-4	0 0 1	3 5 3 2	3 5 4 3	0 2 3 1	0 2 0 3	10 22 4 8	4 2 2 1	1 0 0	1 0 2 0	0 0 2 0	0 0 0 0	23 25 21 21	FT% 2 nd FG% 3PT% FT% GM FG%	7-8 17-32 8-12 5-7 30-55	87.5 53.1 66.7 71.4 54.5
4 11 13 34 0	Andrew Rohde Isaac McKnee Ryan Dunn Jacob Groves Blake Buchan	e G bly G G an	30:54 26:26 21:56 23:06 12:41	4-8 8-11 2-4 2-4 2-3	2-4 6-8 0-2 1-2 0-0	0-0 0-0 0-0 3-4 2-2	0 0 1 1	3 5 3 2 0	3 5 4 3 1	0 2 3 1	0 2 0 3 1	10 22 4 8 6	4 2 2 1 0	1 0 0 1	1 0 2 0 1	0 0 2 0	0 0 0 0	23 25 21 21 15	FT% 2 nd FG% 3PT% FT%	7-8 17-32 8-12 5-7 30-55	87.5 53.1 66.7 71.4 54.5 57.1
4 11 13 34 0 12	Andrew Rohde Isaac McKnee Ryan Dunn Jacob Groves Blake Buchan Elijah Gertrude	e G bly G G an	30:54 26:26 21:56 23:06 12:41 18:04	4-8 8-11 2-4 2-4 2-3 2-5	2-4 6-8 0-2 1-2 0-0 0-1	0-0 0-0 0-0 3-4 2-2 2-2	0 0 1 1 1 0	3 5 3 2 0	3 5 4 3 1	0 2 3 1 1	0 2 0 3 1 2	10 22 4 8 6 6	4 2 1 0 1	1 0 1 1 3	1 0 2 0 1 2	0 0 2 0 0 1	0 0 0 0 1	23 25 21 21 15 4	FT% 2 nd FG% 3PT% FT% GM FG% 3PT% FT%	7-8 17-32 8-12 5-7 30-55 12-21 12-15	87.5 53.1 66.7 71.4 54.5 57.1 80.0
4 11 13 34 0 12 35	Andrew Rohde Isaac McKnee Ryan Dunn Jacob Groves Blake Buchan Elijah Gertrude Leon Bond III	e G bly G G an	30:54 26:26 21:56 23:06 12:41 18:04 18:04	4-8 8-11 2-4 2-4 2-3 2-5 2-7	2-4 6-8 0-2 1-2 0-0 0-1 0-0	0-0 0-0 3-4 2-2 2-2 2-2	0 0 1 1 1 0 2	3 5 3 2 0 1 4	3 5 4 3 1 1 6	0 2 3 1 1 1 2	0 2 0 3 1 2 1	10 22 4 8 6 6 6	4 2 1 0 1 2	1 0 1 1 3 2	1 0 2 0 1 2 0	0 0 2 0 0 1	0 0 0 1 0 0	23 25 21 21 15 4 1	FT% 2 nd FG% 3PT% FT% GM FG% 3PT% FT%	7-8 17-32 8-12 5-7 30-55 12-21	87.5 53.1 66.7 71.4 54.5 57.1 80.0
4 11 13 34 0 12 35 10	Andrew Rohde Isaac McKnee Ryan Dunn Jacob Groves Blake Buchan Elijah Gertrude Leon Bond III Taine Murray	e G bly G G an	30:54 26:26 21:56 23:06 12:41 18:04 18:04 11:58	4-8 8-11 2-4 2-3 2-5 2-7 2-3	2-4 6-8 0-2 1-2 0-0 0-1 0-0 2-3	0-0 0-0 0-0 3-4 2-2 2-2 2-2 2-2 1-2	0 0 1 1 1 1 0 2 1	3 5 3 2 0 1 4 1	3 5 4 3 1 1 6 2	0 2 3 1 1 1 2 0	0 2 0 3 1 2 1 3	10 22 4 8 6 6 6 7	4 2 1 0 1 2 0	1 0 1 1 3 2 1	1 0 2 0 1 2 0 1	0 2 0 0 1 0	0 0 0 1 0 0 0 0 0	23 25 21 15 4 1 -3	FT% 2 nd FG% 3PT% FT% GM FG% 3PT% FT%	7-8 17-32 8-12 5-7 30-55 12-21 12-15	87.5 53.1 66.7 71.4 54.5 57.1 80.0
4 11 13 34 0 12 35 10 22	Andrew Rohde Isaac McKnee Ryan Dunn Jacob Groves Blake Buchan Elijah Gertrude Leon Bond III Taine Murray Jordan Minor	e G bly G G an	30:54 26:26 21:56 23:06 12:41 18:04 18:04 11:58 07:19	4-8 8-11 2-4 2-4 2-3 2-5 2-7 2-3 0-2	2-4 6-8 0-2 1-2 0-0 0-1 0-0 2-3 0-0	0-0 0-0 3-4 2-2 2-2 2-2 1-2 0-0	0 1 1 1 2 1 1	3 5 3 2 0 1 4 1 0	3 5 4 3 1 1 6 2	0 2 3 1 1 1 2 0 3	0 2 0 3 1 2 1 3 0	10 22 4 8 6 6 6 7 0	4 2 1 0 1 2 0 0	1 0 1 1 3 2 1 0	1 0 2 0 1 2 0 1 2 0 1 0	0 0 2 0 0 1 0 0 0 0	0 0 0 1 0 0 0 0 0	23 25 21 15 4 1 -3 -11	FT% 2 nd FG% 3PT% FT% GM FG% 3PT% FT%	7-8 17-32 8-12 5-7 30-55 12-21 12-15	87.5 53.1 66.7 71.4 54.5 57.1 80.0
4 11 34 0 12 35 10 22 42 24	Andrew Rohde Isaac McKnee Ryan Dunn Jacob Groves Blake Buchan Elijah Gertrude Leon Bond III Taine Murray Jordan Minor Bryce Walker Tristan How	e G bly G G an	30:54 26:26 21:56 23:06 12:41 18:04 18:04 11:58 07:19 02:13	4-8 8-11 2-4 2-3 2-5 2-7 2-3 0-2 0-0	2-4 6-8 0-2 1-2 0-0 0-1 0-0 2-3 0-0 0-0	0-0 0-0 3-4 2-2 2-2 2-2 1-2 0-0 0-0	0 1 1 1 0 2 1 1 0	3 5 3 2 0 1 4 1 0 0	3 5 4 3 1 1 6 2 1 0	0 2 3 1 1 1 2 0 3 0	0 2 0 3 1 2 1 3 0 0 0	10 22 4 8 6 6 6 7 0 0	4 2 1 0 1 2 0 0 1	1 0 1 1 3 2 1 0 0	1 0 2 0 1 2 0 1 2 0 1 0 1 0 0	0 2 0 1 0 0 1 0 0 0 0	0 0 0 1 0 0 0 0 0 1 0 0	23 25 21 15 4 1 -3 -11 -4	FT% 2 nd FG% 3PT% FT% GM FG% 3PT% FT%	7-8 17-32 8-12 5-7 30-55 12-21 12-15	87.5 53.1 66.7 71.4 54.5 57.1 80.0
4 11 34 0 12 35 10 22 42 24 Tear	Andrew Rohde Isaac McKnee Ryan Dunn Jacob Groves Blake Buchan Elijah Gertrude Leon Bond III Taine Murray Jordan Minor Bryce Walker Tristan How	e G bly G G an	30:54 26:26 21:56 23:06 12:41 18:04 18:04 11:58 07:19 02:13	4-8 8-11 2-4 2-3 2-5 2-7 2-3 0-2 0-0	2-4 6-8 0-2 1-2 0-0 0-1 0-0 2-3 0-0 0-0	0-0 0-0 3-4 2-2 2-2 2-2 1-2 0-0 0-0	0 0 1 1 1 1 0 2 1 1 0 1	3 5 3 2 0 1 4 1 0 0 0 0 5	3 5 4 3 1 1 6 2 1 0 1	0 2 3 1 1 1 1 2 0 3 0 0 0	0 2 0 3 1 2 1 3 0 0 0	10 22 4 8 6 6 6 7 0 0 2	4 2 1 0 1 2 0 0 1	1 0 1 1 3 2 1 0 0 0	1 0 2 0 1 2 0 1 2 0 1 0 1 0 0	0 2 0 1 0 0 1 0 0 0 0	0 0 0 1 0 0 0 0 0 1 0 0	23 25 21 15 4 1 -3 -11 -4	FT% 2 nd FG% 3PT% FT% GM FG% 3PT% FT%	7-8 17-32 8-12 5-7 30-55 12-21 12-15	87.5 53.1 66.7 71.4 54.5 57.1 80.0
4 11 34 0 12 35 10 22 42 24 Tear	Andrew Rohde Isaac McKnee Ryan Dunn Jacob Groves Blake Buchan Elijah Gertrude Leon Bond III Taine Murray Jordan Minor Bryce Walker Tristan How	e G bly G G an	30:54 26:26 21:56 23:06 12:41 18:04 18:04 11:58 07:19 02:13	4-8 8-11 2-4 2-3 2-5 2-7 2-3 0-2 0-0 1-1	2-4 6-8 0-2 1-2 0-0 0-1 0-0 2-3 0-0 0-0 0-0 0-0	0.0 0.0 3.4 2.2 2.2 1.2 0.0 0.0 0.0	0 0 1 1 1 1 0 2 1 1 0 1 0	3 5 3 2 0 1 4 1 0 0 0 0 5	3 5 4 3 1 1 6 2 1 0 1 5	0 2 3 1 1 1 1 2 0 3 0 0 0	0 2 0 3 1 2 1 3 0 0 0 1	10 22 4 8 6 6 6 7 0 2 0	4 2 1 0 1 2 0 0 1 0 1 0 21	1 0 1 1 3 2 1 0 0 0 0	1 0 2 0 1 2 0 1 2 0 1 0 0 0 0 0 8	0 2 0 0 1 0 0 0 0 0 0 0	0 0 0 1 0 0 0 1 0 0 1 0 0 2	23 25 21 21 15 4 1 -3 -11 -4 -6 22	FT% 2 nd FG% 3PT% FT% GM FG% 3PT% FT%	7-8 17-32 8-12 5-7 30-55 12-21 12-15	87.5 53.1 66.7 71.4 54.5 57.1 80.0
4 11 13 34 0 12 35 10 22 42 24 Tear Tota	Andrew Rohda Isaac McKnee Ryan Dunn Jacob Groves Blake Buchan Elijah Gertruda Leon Bond III Taine Murray Jordan Minor Bryce Walker Tristan How n	e G oly G G an e SYR	30:54 26:26 21:56 23:06 12:41 18:04 18:04 11:58 07:19 02:13 01:30	4-8 8-11 2-4 2-3 2-5 2-7 2-3 0-2 0-0 1-1 30-55	2-4 6-8 0-2 1-2 0-0 0-1 0-0 2-3 0-0 0-0 0-0 12-21	0.0 0.0 3.4 2.2 2.2 1.2 0.0 0.0 0.0	0 0 1 1 1 1 0 2 1 1 0 1 0	3 5 3 2 0 1 4 1 0 0 0 0 5	3 5 4 3 1 1 6 2 1 0 1 5 33	0 2 3 1 1 1 1 2 0 3 0 0 0 13	0 2 0 3 1 2 1 3 0 0 1 1 4	10 22 4 8 6 6 6 6 7 0 0 2 0 84	4 2 1 0 1 2 0 0 1 0 0 1 0 0 1 0 2 1 2 1 7 6	1 0 1 1 3 2 1 0 0 0 0 1 1 10 echn	1 0 2 0 1 2 0 1 2 0 1 2 0 1 0 0 0 0 8 ical	0 0 2 0 0 1 0 0 0 0 0 0 0 0 0 0 4	0 0 0 1 0 0 0 1 0 0 0 1 0 0 2 Is:: N	23 25 21 21 15 4 1 -3 -11 -4 -6 22	FT% 2 nd FG% 3PT% FT% GM FG% 3PT% FT%	7-8 17-32 8-12 5-7 30-55 12-21 12-15	87.5 53.1 66.7 71.4 54.5 57.1 80.0
4 11 13 34 0 12 35 10 22 42 24 Tear Tota	Andrew Rohda Isaac McKnee Ryan Dunn Jacob Groves Blake Buchan Elijah Gertruda Leon Bond III Taine Murray Jordan Minor Bryce Walker Tristan How n	e G Sly G G an e	30:54 26:26 21:56 23:06 12:41 18:04 18:04 11:58 07:19 02:13 01:30	4-8 8-11 2-4 2-3 2-5 2-7 2-3 0-2 0-0 1-1 30-55	2-4 6-8 0-2 1-2 0-0 0-1 0-0 2-3 0-0 0-0 0-0 12-21	0.0 0.0 3.4 2.2 2.2 2.2 1.2 0.0 0.0 0.1 12.15	0 0 1 1 1 1 0 2 1 1 0 1 0	3 5 3 2 0 1 4 1 0 0 0 5 25	3 5 4 3 1 1 6 2 1 0 1 5 33	0 2 3 1 1 1 2 0 3 0 0 0 1 3 7 4	0 2 0 3 1 2 1 3 0 0 1 1 4	10 22 4 8 6 6 6 6 7 0 0 2 0 84	4 2 1 0 1 2 0 0 1 2 0 0 1 0 0 1 0 2 1 7 0 0 1 2 1 0 0 1 2 0 0 1 1 2 0 0 1 1 2 0 0 1 1 2 0 0 1 1 0 0 1 1 0 0 1 1 0 0 1 1 0 0 1 1 0 0 1 1 0 0 1 1 0 0 1 1 0 0 1 1 0 0 1 1 0 0 1 1 0 0 1 0 0 1 1 0 0 1 0 1 0 0 1 1 0 0 1 0 0 1 0 0 1 0 0 1 0 0 0 1 0	1 0 1 1 3 2 1 0 0 0 1 10 0 0 0 1 10 Peric	1 0 2 0 1 2 0 1 2 0 1 0 0 0 0 8 ical	0 0 2 0 0 1 0 0 0 0 0 0 0 4 Fou	0 0 0 1 0 0 1 0 0 0 1 0 0 0 1 2 is:: N	23 25 21 21 15 4 1 -3 -11 -4 -6 22	FT% 2 nd FG% 3PT% FT% GM FG% 3PT% FT%	7-8 17-32 8-12 5-7 30-55 12-21 12-15	87.5 53.1 66.7 71.4 54.5 57.1 80.0
4 11 13 34 0 12 35 10 22 42 24 7 Ear Tota Bigg	Andrew Rohde Isaac McKnee Ryan Dunn Jacob Groves Blake Buchane Elijah Gertrude Leon Bond III Taine Murray Jordan Minor Bryce Walker Tristan How n Is est lead	e G oly G G an e 5 (1 st 18:05) 3	30:54 26:26 21:56 23:06 12:41 18:04 11:58 07:19 02:13 01:30 UV/ 33 (2 nd	4-8 8-11 2-4 2-3 2-5 2-7 2-3 0-2 0-0 1-1 30-55 A 7:33)	2-4 6-8 0-2 1-2 0-0 0-1 0-0 2-3 0-0 0-0 0-0 12-21	0.0 0.0 3.4 2.2 2.2 2.2 1.2 0.0 0.0 0.1 12.15	0 0 1 1 1 1 0 2 1 1 0 1 0	3 5 3 2 0 1 4 1 0 0 0 5 25 SYR	3 5 4 3 1 1 6 2 1 0 1 5 33	0 2 3 1 1 1 2 0 3 0 0 1 3 0 0 1 3 0 0 1 1 1 3 0 0 0 1 1 1 3 0 0 0 1 1 1 1 1 1 1 1 1 1 1 1 1	0 2 0 3 1 2 1 3 0 0 1 1 4	10 22 4 8 6 6 6 7 0 0 2 0 84	4 2 1 0 1 2 0 0 1 2 0 0 1 2 1 2 1 7 0 0 1 2 1 7 1 8 1 8 1 8 1 8 1 9 1 1 0 1 2 1 1 0 1 1 2 1 1 1 0 1 1 1 1 1	1 0 0 1 1 3 2 1 0 0 0 1 1 0 0 0 1 1 10 echn echn	1 0 2 0 1 2 0 1 2 0 1 2 0 1 2 0 1 0 0 0 0	0 0 2 0 0 1 0 0 0 0 0 0 0 0 0 0 0 0 0	0 0 0 1 0 0 1 0 0 0 1 0 0 0 1 0 0 0 1 0 0 1 0 0 1 0 0 1 0 0 1 0 0 1 0 0 0 1 0 0 0 1 0 0 0 1 0 0 0 0 1 1 0	23 25 21 21 15 4 1 -3 -11 -4 -6 22	FT% 2 nd FG% 3PT% FT% GM FG% 3PT% FT%	7-8 17-32 8-12 5-7 30-55 12-21 12-15	87.5 53.1 66.7 71.4 54.5 57.1 80.0
4 11 13 34 0 12 35 10 22 42 24 Tear Tota Bigg	Andrew Rohd Isaac McKnee Ryan Dunn Jacob Groves Blake Buchan Elijah Gertrude Leon Bond III Taine Murray Jordan Minor Bryce Walker Tristan How n Is est lead Scoring Run	SYR 5 (1 st 18:05) 3 10(2 nd 4:10) 1	30:54 26:26 21:56 23:06 12:41 18:04 11:58 07:19 02:13 01:30 UV 33 (2 nd 3(2 nd	4-8 8-11 2-4 2-3 2-5 2-7 2-3 0-2 0-0 1-1 30-55 A 7:33)	2-4 6-8 0-2 1-2 0-0 0-1 0-0 2-3 0-0 0-0 0-0 12-21 Points Turno Paint	0.0 0.0 3.4 2.2 2.2 2.2 1.2 0.0 0.0 0.1 12.15 s from	0 0 1 1 1 1 0 2 1 1 0 1 0 8	3 5 3 2 0 1 1 4 1 0 0 0 5 5 25 SYR 14 30	3 5 4 3 1 1 6 2 1 0 1 5 33 3 3 3	0 2 3 1 1 1 2 0 3 0 0 1 3 0 0 1 3 0 0 1 1 1 3 0 0 0 1 1 1 3 0 0 0 1 1 1 1 1 1 1 1 1 1 1 1 1	0 2 0 3 1 2 1 3 0 0 1 1 4	10 22 4 8 6 6 6 6 7 0 0 2 0 84	4 2 1 0 1 2 0 0 1 2 0 0 1 0 0 1 0 2 1 7 0 0 1 2 1 0 0 1 2 0 0 1 1 2 0 0 1 1 2 0 0 1 1 2 0 0 1 1 0 0 1 1 0 0 1 1 0 0 1 1 0 0 1 1 0 0 1 1 0 0 1 1 0 0 1 1 0 0 1 1 0 0 1 1 0 0 1 1 0 0 1 0 0 1 1 0 0 1 0 1 0 0 1 1 0 0 1 0 0 1 0 0 1 0 0 1 0 0 0 1 0	1 0 0 1 1 3 2 1 0 0 0 1 1 0 0 0 1 1 10 echn echn	1 0 2 0 1 2 0 1 2 0 1 0 0 0 0 8 ical	0 0 2 0 0 1 0 0 0 0 0 0 0 4 Fou	0 0 0 1 0 0 1 0 0 0 1 0 0 0 1 0 0 0 1 0 0 1 0 0 1 0 0 1 0 0 1 0 0 1 0 0 0 1 0 0 0 1 0 0 0 1 0 0 0 0 1 1 0	23 25 21 21 15 4 1 -3 -11 -4 -6 22	FT% 2 nd FG% 3PT% FT% GM FG% 3PT% FT%	7-8 17-32 8-12 5-7 30-55 12-21 12-15	87.5 53.1 66.7 71.4 54.5 57.1 80.0
4 11 13 34 0 12 35 10 22 42 24 Tear Tota Bigg Best Leac	Andrew Rohde Isaac McKnee Ryan Dunn Jacob Groves Blake Buchane Elijah Gertrude Leon Bond III Taine Murray Jordan Minor Bryce Walker Tristan How n Is est lead	e G oly G G an e 5 (1 st 18:05) 3	30:54 26:26 21:56 23:06 12:41 18:04 11:58 07:19 02:13 01:30 01:30 UV/ 33 (2 nd 1	4-8 8-11 2-4 2-3 2-5 2-7 2-3 0-2 0-0 1-1 30-55 A 7:33)	2-4 6-8 0-2 1-2 0-0 0-1 2-3 0-0 0-0 2-3 0-0 0-0 0-0 12-21 Point: Turno: Paint: Secon	0.0 0.0 3.4 2.2 2.2 2.2 1.2 0.0 0.0 0.1 12.15	0 0 1 1 1 1 0 2 1 1 0 1 0 8	3 5 3 2 0 1 4 1 0 0 5 5 25 SYR	3 5 4 3 1 1 6 2 1 0 1 5 33 3 3 3	0 2 3 1 1 1 2 0 3 0 0 13 /A 8 0 4	0 2 0 3 1 2 1 3 0 0 1 1 4	10 22 4 8 6 6 6 7 0 0 2 0 84	4 2 1 0 1 2 0 0 1 2 0 0 1 2 1 2 1 7 0 0 1 2 1 7 1 8 1 8 1 8 1 8 1 9 1 1 0 1 2 1 1 0 1 1 2 1 1 1 0 1 1 1 1 1	1 0 1 1 3 2 1 0 0 0 1 1 0 0 0 1 1 0 0 0 1 1 0 0 0 1 1 1 0 0 0 0 1 1 1 3 2 1 0 0 0 0 1 1 1 3 2 1 1 0 0 0 0 1 1 1 1 0 0 0 0 1 1 1 1 0 0 0 0 1 1 1 0 0 0 0 1 1 1 0 0 0 0 1 1 1 0 0 0 0 0 1 1 1 0 0 0 0 0 1 1 1 0 0 0 0 0 1 1 0	1 0 2 0 1 2 0 1 2 0 1 2 0 1 2 0 1 0 0 0 0	0 0 2 0 0 1 0 0 0 0 0 0 0 0 0 0 0 0 0	0 0 0 1 0 0 0 1 0 0 0 1 0 0 0 1 0 0 2 II s::N	23 25 21 21 15 4 1 -3 -11 -4 -6 22	FT% 2 nd FG% 3PT% FT% GM FG% 3PT% FT%	7-8 17-32 8-12 5-7 30-55 12-21 12-15	44.4' 87.5' 53.1' 66.7' 71.4' 54.5' 57.1' 80.0' 2000005: 3

GAME 9 - VIRGINIA 77, NCCU 47

NC	ад						5/23	John I	Centra Paul Jor NC Cer	nes A	rena,	Charl	ottesvi	lle							Attenda	ince: 13,4
LC. 0	Central - 47		Ber	ord: 4-	6		-										Offic	ials: L	amar S	Simpson, J	oe Lindsay	, Bart Len
				FG	3P	FT	B	ebo	unds	Fo	uls					Blo	cks			Shootir	ng By Pe	riod
NO.	Name		Min	M-A	M-A	M-A	OF	DR	тот	PF	FD	TP	AS	то	ST	BS	BA	+/-	150	FG%	7-24	29.29
12	Perry Smith Jr.	F	37:28	6-8	0-1	0-0	1	5	6	2	0	12	0	1	0	2	0	-32		3PT%	1-7	14.39
3	Terrence Crawford	G	06:36	0-1	0-1	0-0	0	0	0	0	0	0	1	0	0	0	0	-5		FT%	2-2	100%
30	Josh Smith	G	29:39	3-12	1-3	3-5	1	3	4	1	4	10	2	4	0	0	2	-29	200	FG%	8-27	29.6%
31	Cobey Harraway	G	19:45	0-3	0-2	1-2	1	2	3	1	1	1	0	0	0	0	0	-18	~	3PT%	2-10	20.0%
35	Po'Boigh King	G	31:35	2-13	0-3	0-0	1	4	5	1	2	4	2	1	2	0	2	-31		FT%	12-19	63.2%
11	Keishon Porter		33:24	2-6	0-1	4-5	3	4	7	3	4	8	0	0	0	1	2	-25	GM	IFG%	15-51	29.4%
5	Timmy Adedire		10:32	0-1	0-1	0-0	0	1	1	0	1	0	1	0	2	0	0	-9		3PT%	3-17	17.6%
1	Guy Fauntleroy		23:39	2-7	2-5	5-5	0	1	1	2	3	11	1	3	0	0	0	-10		FT%	14-21	66.7%
2	Kye Dickson		04:50	0-0	0-0	1-4	0	3	3	1	2	1	1	0	1	0	0	7	L	Dead	Ball Rebr	unds:2
22	Chris Daniels		02:32	0-0	0-0	0-0	0	0	0	0	0	0	0	0	0	0	0	2				
Tean	ı						0	0	0			0		0								
	9			15-51	3-17	14-21	7	23	30	11	17	47	8	9	5	3	6	-30				
Tota	0			13-31	3-17	14-21	1	23	30	11	17	4/	0	5	•	0	0	-00				
	-					14-21	/	23	30	111	17	4/	-	-		-		ONE				
	ia - 77		Rec	ord: 8-	1							47	-	-		Foul	ls::N			<u> </u>		
'irgin	lia - 77			ord: 8-	1 3P	FT	Re	bou	nds	Fou	ıls	TP	Te	echn		Foul	ls::N				ng By Pe	
'irgin NO.	ia - 77 Name		Min	FG M-A	1 3P M-A	FT M-A	Re	bou	nds TOT	Fou	I IS FD	тр	Te AS	echn TO	ical ST	Foul Blo BS	CKS BA	ONE +/-	1 st	FG%	17-29	58.6%
rirgir NO. 2	ia - 77 Name Reece Beekman	G	Min 19:48	FG M-A 3-7	1 3P M-A 0-2	FT M-A 2-2	Re or	bou DR 4	nds TOT 4	Fol PF 0	IIS FD 1	TP 8	AS 4	TO 0	ical ST 4	Foul Blo BS 0	CKS BA	ONE +/- 19	1 st	FG% 3PT%	17-29 7-15	58.6% 46.7%
NO.	lia - 77 Name Reece Beekman Andrew Rohde	G	Min 19:48 21:52	FG M-A 3-7 1-4	1 M-A 0-2 1-3	FT M-A 2-2 0-2	Re or 0	bou DR 4	nds TOT 4 1	Fol PF 0	IIS FD 1	TP 8 3	AS 4 6	TO 0 1	ST 4 0	Foul Blo BS 0 1	cks BA 1 0	+/- 19 25	Ĺ	FG% 3PT% FT%	17-29 7-15 0-2	58.6% 46.7% 0%
<mark>NO.</mark> 2 4 11	lia - 77 Name Reece Beekman Andrew Rohde Isaac McKneely	G	Min 19:48 21:52 25:57	FG M-A 3-7 1-4 8-11	1 M-A 0-2 1-3 6-8	FT M-A 2-2 0-2 0-0	Re 0R 0 0	bou DR 4 1 2	nds TOT 4 1 2	Fοι PF 0 0	IIS FD 1 1	TP 8 3 22	AS 4 6 1	TO 0 1 0	ical ST 4 0	Foul Blo BS 0 1 1	Is::N Is::N I I I I I I I I I I I I I	+/- 19 25 29	Ĺ	FG% 3PT% FT% FG%	17-29 7-15 0-2 15-30	58.6% 46.7% 0% 50.0%
^r irgir 2 4 11 13	ia - 77 Name Reece Beekman Andrew Rohde Isaac McKneely Ryan Dunn	G G G	Min 19:48 21:52 25:57 20:33	FG M-A 3-7 1-4 8-11 3-3	1 3P M-A 0-2 1-3 6-8 0-0	FT M-A 2-2 0-2 0-0 0-0	Re or 0 0 1	bou DR 4 1 2 5	nds TOT 4 1 2 6	Fol PF 0 0 2	IIS FD 1 1 3	TP 8 3 22 6	AS 4 6 1 2	TO 0 1 0 0	ical ST 4 0 1	Blo BS 0 1 1	cks BA 1 0 0	+/- 19 25 29 18	Ĺ	FG% 3PT% FT% FG% 3PT%	17-29 7-15 0-2 15-30 2-6	58.6% 46.7% 0% 50.0% 33.3%
NO. 2 4 11 13 34	ia - 77 Name Recce Beekman Andrew Rohde Isaac McKneely Ryan Dunn Jacob Groves	G	Min 19:48 21:52 25:57 20:33 13:29	FG M-A 3-7 1-4 8-11 3-3 1-3	1 3P M-A 0-2 1-3 6-8 0-0 0-2	FT M-A 2-2 0-2 0-0 0-0 0-0	Re 0R 0 0 1 0	bour DR 4 1 2 5 1	nds TOT 4 1 2 6 1	Fol PF 0 0 2 2	IIS FD 1 1 1 3 0	TP 8 3 22 6 2	AS 4 6 1 2 2	TO 0 1 0 0 0	ical ST 4 0 1 0	Blo BS 0 1 1 1 0	IS::N BA 1 0 0 0 0	+/- 19 25 29 18 12	2 ⁿ	FG% 3PT% FT% FG% 3PT% FT%	17-29 7-15 0-2 15-30 2-6 4-6	58.6% 46.7% 0% 50.0% 33.3% 66.7%
/irgin 2 4 11 13 34 0	la - 77 Name Reece Beekman Andrew Rohde Isaac McKneely Ryan Dunn Jacob Groves Blake Buchanan	G G G	Min 19:48 21:52 25:57 20:33 13:29 25:03	FG M-A 3-7 1-4 8-11 3-3 1-3 4-7	1 3P M-A 0-2 1-3 6-8 0-0 0-2 0-0	FT M-A 2-2 0-2 0-0 0-0 0-0 1-2	Re 0R 0 0 1 0 3	bou DR 4 1 2 5 1 3	nds TOT 4 1 2 6 1 6	Fol PF 0 0 2 2 2	IIS FD 1 1 1 3 0 2	TP 8 3 22 6 2 9	AS 4 6 1 2 2 1	TO 0 1 0 0 0 1	ical ST 4 0 1 0 2	Blo BS 0 1 1 1 0 1	cks BA 1 0 0 0 1	+/- 19 25 29 18 12 15	2 ⁿ	FG% 3PT% FT% FG% 3PT% FT%	17-29 7-15 0-2 15-30 2-6 4-6 32-59	58.6% 46.7% 0% 50.0% 33.3% 66.7% 54.2%
^r irgin 2 4 11 13 34 0 12	Name Reece Beekman Andrew Rohde Isaac McKneely Ryan Dunn Jacob Groves Blake Buchanan Elijah Gertrude	G G G	Min 19:48 21:52 25:57 20:33 13:29 25:03 16:46	FG M-A 3-7 1-4 8-11 3-3 1-3 4-7 6-11	1 3P M-A 0-2 1-3 6-8 0-0 0-2 0-0 1-5	FT M-A 2-2 0-2 0-0 0-0 0-0 1-2 0-0	Re or 0 0 1 0 3 0	bou DR 4 1 2 5 1 3 0	nds TOT 4 1 2 6 1 6 1 6 0	Fol PF 0 0 2 2 2 4	IIS FD 1 1 3 0 2 0	TP 8 3 22 6 2 9 13	AS 4 6 1 2 2 1 1	TO 0 1 0 0 0 1 0 1 0	ical ST 4 0 1 0 2 0	Blo BS 0 1 1 1 0 1 0	cks BA 1 0 0 0 1 0	ONE +/- 19 25 29 18 12 15 14	2 ⁿ	FG% 3PT% FT% 3PT% 5T% FT% FG% 3PT%	17-29 7-15 0-2 15-30 2-6 4-6 32-59 9-21	58.69 46.79 09 50.09 33.39 66.79 54.29 42.99
^r irgin 2 4 11 13 34 0 12 35	lia - 77 Name Reece Beekman Andrew Rohde Isaac McKneely Ryan Dunn Jacob Groves Blake Buchanan Elijah Gertrude Leon Bond III	G G G	Min 19:48 21:52 25:57 20:33 13:29 25:03 16:46 21:18	FG M-A 3-7 1-4 8-11 3-3 1-3 4-7 6-11 6-8	3P M-A 0-2 1-3 6-8 0-0 0-2 0-0 1-5 1-1	FT M-A 2-2 0-2 0-0 0-0 0-0 1-2 0-0 1-2	Re or 0 0 1 0 3 0 1	bou DR 4 1 2 5 1 3 0 8	nds TOT 4 1 2 6 1 6 0 9	Fol PF 0 0 0 2 2 4 3	IIS FD 1 1 1 3 0 2 0 3	TP 8 3 22 6 2 9 13 14	AS 4 6 1 2 2 1 1 3	TO 0 1 0 0 1 0 0 1 0 0	ical ST 4 0 1 0 2 0 0 0	Blo BS 0 1 1 1 0 1 0 2	Cks BA 1 0 0 0 0 1 0 0	ONE +/- 19 25 29 18 12 15 14 21	2 ⁿ	FG% 3PT% FT% 3PT% FT% FG% 3PT% FT%	17-29 7-15 0-2 15-30 2-6 4-6 32-59 9-21 4-8	58.6% 46.7% 50.0% 33.3% 66.7% 54.2% 42.9% 50.0%
⁷ irgin 2 4 11 13 34 0 12 35 10	lia - 77 Name Reece Beekman Andrew Rohde Isaac McKneely Ryan Dunn Jacob Groves Blake Buchanan Elijah Gertrude Leon Bond III Taine Murray	G G G	Min 19:48 21:52 25:57 20:33 13:29 25:03 16:46 21:18 16:43	FG M-A 3-7 1-4 8-11 3-3 1-3 4-7 6-11 6-8 0-0	1 3P M-A 0-2 1-3 6-8 0-0 0-2 0-0 1-5 1-1 0-0	FT M-A 2-2 0-2 0-0 0-0 0-0 1-2 0-0 1-2 0-0	Re or 0 0 0 1 0 3 0 1 0 1 0	bour DR 4 1 2 5 1 3 0 8 4	nds TOT 4 1 2 6 1 6 0 9 9 4	Fol PF 0 0 0 2 2 2 4 3 2	IIS FD 1 1 1 3 0 2 0 3 0 3 0	TP 8 3 22 6 2 9 13 14 0	AS 4 6 1 2 2 1 1 3 1	TO 0 1 0 0 1 0 0 1 0 0 1	ical ST 4 0 1 0 2 0 0 0 0 0	Foul Blo BS 0 1 1 1 0 1 0 2 0	cks BA 1 0 0 0 0 1 0 0 0 0 0	ONE +/- 19 25 29 18 12 15 14 21 6	2 ⁿ	FG% 3PT% FT% 3PT% FT% FG% 3PT% FT%	17-29 7-15 0-2 15-30 2-6 4-6 32-59 9-21	58.6% 46.7% 50.0% 33.3% 66.7% 54.2% 42.9% 50.0%
rirgin 2 4 11 13 34 0 12 35 10 22	lia - 77 Name Reece Beekman Andrew Rohde Isaac McKneely Ryan Dunn Jacob Groves Blake Buchanan Elijah Gertrude Leon Bond III Taine Murray Jordan Minor	G G G	Min 19:48 21:52 25:57 20:33 13:29 25:03 16:46 21:18 16:43 11:41	FG M-A 3-7 1-4 8-11 3-3 1-3 4-7 6-11 6-8 0-0 0-4	1 3P M-A 0-2 1-3 6-8 0-0 0-2 0-0 1-5 1-1 0-0 0-0 0-0	FT M-A 2-2 0-2 0-0 0-0 1-2 0-0 1-2 0-0 0-0 0-0	Re OR 0 0 0 1 0 3 0 1 0 0 1 0 0 0 1 0 0 0 1 0 0 0 0 0 0 0 0 0 0 0 0 0	bou DR 4 1 2 5 1 3 0 8 4 3	nds TOT 4 1 2 6 1 6 0 9 4 3	Fol PF 0 0 2 2 4 3 2 2 4 3 2 2	IIS FD 1 1 1 3 0 2 0 3 0 0 0 0	TP 8 3 22 6 2 9 13 14 0 0	AS 4 6 1 2 2 1 1 3 1 2	TO 0 1 0 0 0 1 0 0 1 0 0 1 2	ical ST 4 0 1 0 2 0 0 0 0 0 0 0	Foul Blo BS 0 1 1 1 1 0 1 0 2 0 0 0	cks BA 1 0 0 0 0 1 0 0 1 0 0 1 0 1 0 1 0 1 0 1 0 1 0 0 1 0 0 1 0 1 0 1 0 0 0 1 0 0 0 1 0 0 0 1 0 0 0 0 1 0 0 0 0 0 0 1 0 0 0 0 0 0 1 0 0 0 0 0 0 0 0 0 0 0 0 0	+/- 19 25 29 18 12 15 14 21 6 -3	2 ⁿ	FG% 3PT% FT% 3PT% FT% FG% 3PT% FT%	17-29 7-15 0-2 15-30 2-6 4-6 32-59 9-21 4-8	58.69 46.79 09 50.09 33.39 66.79 54.29 42.99 50.09
Virgin 2 4 11 13 34 0 12 35 10 22 24	ia - 77 Name Reece Beekman Andrew Rohde Isaac McKneely Ryan Dunn Jacob Groves Blake Buchanan Elijah Gertrude Leon Bond III Taine Murray Jordan Minor Tristan How	G G G	Min 19:48 21:52 25:57 20:33 13:29 25:03 16:46 21:18 16:43 11:41 03:25	FG M-A 3-7 1-4 8-11 3-3 1-3 4-7 6-11 6-8 0-0 0-4 0-0	1 3P M-A 0-2 1-3 6-8 0-0 0-2 0-0 1-5 1-1 0-0 0-0 0-0 0-0 0-0 0-0	FT M-A 2-2 0-2 0-0 0-0 1-2 0-0 1-2 0-0 0-0 0-0 0-0 0-0	Re or 0 0 1 0 3 0 1 0 1 0 0 0 0 0	bou DR 4 1 2 5 1 3 0 8 4 3 0 8 4 3 0	nds TOT 4 1 2 6 1 6 0 9 4 3 0	Fol PF 0 0 0 2 2 4 3 2 2 0	IIS FD 1 1 1 3 0 2 0 3 0 0 0 0 0	TP 8 3 22 6 2 9 13 14 0 0 0	AS 4 6 1 2 2 1 1 3 1 2 1 2 1	TO 0 1 0 0 1 0 0 1 0 0 1 2 0	ical ST 4 0 1 0 2 0 0 0 0 0 0 0 0 0	Foul Blo BS 0 1 1 1 1 0 1 0 2 0 0 0 0 0	cks BA 1 0 0 0 0 1 0 0 0 1 0 0 1 0 0 1 0 0 0 0 0 0 0 0 0 0 0 0 0	+/- 19 25 29 18 12 15 14 21 6 -3 -3	2 ⁿ	FG% 3PT% FT% 3PT% FT% FG% 3PT% FT%	17-29 7-15 0-2 15-30 2-6 4-6 32-59 9-21 4-8	58.69 46.79 09 50.09 33.39 66.79 54.29 42.99 50.09
rirgin NO. 2 4 11 13 34 0 12 35 10 22 24 42	ia - 77 Name Reece Bekman Andrew Rohde Isaac McKneely Ryan Dunn Jacob Groves Blake Buchanan Elijah Gertrude Leon Bond III Zaine Murray Jordan Minor Tristan How Bryce Walker	G G G	Min 19:48 21:52 25:57 20:33 13:29 25:03 16:46 21:18 16:43 11:41	FG M-A 3-7 1-4 8-11 3-3 1-3 4-7 6-11 6-8 0-0 0-4	1 3P M-A 0-2 1-3 6-8 0-0 0-2 0-0 1-5 1-1 0-0 0-0 0-0	FT M-A 2-2 0-2 0-0 0-0 1-2 0-0 1-2 0-0 0-0 0-0	Re or 0 0 0 1 0 1 0 0 1 0 0 0 0 0 0 0 0	bou DR 4 1 2 5 1 3 0 8 4 3 0 8 4 3 0 0 0	nds TOT 4 1 2 6 1 6 0 9 4 3 0 0	Fol PF 0 0 2 2 4 3 2 2 4 3 2 2	IIS FD 1 1 1 3 0 2 0 3 0 0 0 0	TP 8 3 22 6 2 9 13 14 0 0 0 0	AS 4 6 1 2 2 1 1 3 1 2	TO 0 1 0 0 1 0 0 1 0 0 1 2 0 0 0	ical ST 4 0 1 0 2 0 0 0 0 0 0 0	Foul Blo BS 0 1 1 1 1 0 1 0 2 0 0 0	IS::N CKS BA 1 0 0 0 0 1 0 0 0 1 0 0 1 0 1 0 0 1 0 1 0 1 0 0 1 0 0 1 0 1 0 0 1 0 0 0 1 0 0 0 1 0 0 0 0 0 1 0 0 0 0 0 1 0 0 0 0 0 0 0 1 0 0 0 0 0 0 0 0 0 0 0 0 0	+/- 19 25 29 18 12 15 14 21 6 -3	2 ⁿ	FG% 3PT% FT% 3PT% FT% FG% 3PT% FT%	17-29 7-15 0-2 15-30 2-6 4-6 32-59 9-21 4-8	58.69 46.79 09 50.09 33.39 66.79 54.29 42.99 50.09
NO. 2 4 11 34 0 12 35 10 22 24	ia - 77 Name Reece Bekman Andrew Rohde Isaac McKneely Ryan Dunn Jacob Groves Blake Buchanan Elijah Gertrude Leon Bond III Zaine Murray Jordan Minor Tristan How Bryce Walker	G G G	Min 19:48 21:52 25:57 20:33 13:29 25:03 16:46 21:18 16:43 11:41 03:25	FG M-A 3-7 1-4 8-11 3-3 1-3 4-7 6-11 6-8 0-0 0-4 0-0	1 3P M-A 0-2 1-3 6-8 0-0 0-2 0-0 1-5 1-1 0-0 0-0 0-0 0-0 0-0 0-0	FT M-A 2-2 0-2 0-0 0-0 1-2 0-0 1-2 0-0 0-0 0-0 0-0 0-0	Re or 0 0 1 0 3 0 1 0 1 0 0 0 0 0	bou DR 4 1 2 5 1 3 0 8 4 3 0 8 4 3 0	nds TOT 4 1 2 6 1 6 0 9 4 3 0	Fol PF 0 0 0 2 2 4 3 2 2 0	IIS FD 1 1 1 3 0 2 0 3 0 0 0 0 0	TP 8 3 22 6 2 9 13 14 0 0 0	AS 4 6 1 2 2 1 1 3 1 2 1 2 1	TO 0 1 0 0 1 0 0 1 0 0 1 2 0	ical ST 4 0 1 0 2 0 0 0 0 0 0 0 0 0	Foul Blo BS 0 1 1 1 1 0 1 0 2 0 0 0 0 0	cks BA 1 0 0 0 0 1 0 0 0 1 0 0 1 0 0 1 0 0 0 0 0 0 0 0 0 0 0 0 0	+/- 19 25 29 18 12 15 14 21 6 -3 -3	2 ⁿ	FG% 3PT% FT% 3PT% FT% FG% 3PT% FT%	17-29 7-15 0-2 15-30 2-6 4-6 32-59 9-21 4-8	58.6 46.7 50.0 33.3 66.7 54.2 42.9 50.0

							Iee	cnnica	I Fouls:
	NCC	UVA	Points from	NCC	UVA	Period	hu D	and a st C	
Biggest lead	0 (1 st 20:00)	39 (2 nd 5:22)	Turnovers	6	15	Period	Dy Pe 1st	-	TOT
Best Scoring Run	6(2 nd 4:20)	12(1 st 5:25)	Paint	22	32		131		
Lead Changes		0	Second Chance	8	6	NCC	17	30	47
Times Tied	1	0	Fast Breaks	10	22	UVA	44	36	77
Time with Lead	00:00	38:52	Bench	20	36	UVA	41	30	<i>''</i>

NC	ZAA.					12/	No 16/23	rthe John F	sketba aste Paul Jo Northe	ern a	at Vi Arena,	irgir Char	nia lottesv				official	le Boo	er Ayers, Tony F	Game Du Attenda	me: 6:00 l iration: 1: ince: 13,6
North	eastern - 54		Rec	cord: 4-	7												meia	is. nog	er Ayers, rony r	iender som	, Audin Fis
				FG	3P	FT	Re	bou	nds	Fo	uls	тр	AS	то	ST	Blo	cks	+/-	Shooti	ng By Pe	eriod
	Name		Min	M-A	M-A	M-A		DR			FD					BS	BA		1 st FG%	13-27	48.19
33	Chris Doherty	F	35:22	6-10	0-0	0-0	2	7	9	1	2	12	5	6	0	0	2	6	3PT%	4-13	30.89
0	Joe Pridgen	G	32:51	5-12	1-4	0-2	1	12	13	4	1	11	4	5	0	1	2	-5	FT%	0-3	0'
1	Masai Troutman	G	26:12	4-7	1-3	0-0	2	3	5	5	2	9	2	1	1	0	0	12	2 nd FG%	11-24	45.8
9	Luka Sakota	G	28:04	3-9	1-7	0-0	0	0	0	0	2	7	4	0	1	0	0	4	3PT%	2-10	20.04
13	Jared Turner	G	31:54	3-7	3-7	0-0	0	2	2	3	2	9	0	1	0	0	0	7	FT%	0-0	04
4	Rashad King		14:02	0-1	0-1	0-0	0	1	1	1	0	0	1	0	1	1	0	-8	GM FG%	24-51	47.19
10	Harold Woods		22:27	2-4	0-1	0-1	1	1	2	1	1	4	1	1	0	0	0	-9	3PT%	6-23	26.19
45	Collin Metcalf		02:38	0-0	0-0	0-0	0	0	0	2	0	0	1	2	0	0	0	-3	FT%	0-3	0.0
2	Glen McClintock		01:58	0-0	0-0	0-0	0	0	0	0	0	0	0	1	0	0	0	-6	Dead	Ball Rebo	ounds: 1
21	Bryce Johnson		04:32	1-1	0-0	0-0	0	1	1	0	0	2	0	0	0	0	0	-8			
Tear	n						1	1	2			0		0							
Tota	ls			24-51	6-23	0-3	7	28	35	17	10	54	18	17	3	2	4	-2			
/irgir	nia - 56		Rec	cord: 9-									т	echr	ical		-	ONE			
				FG	3P	FT	1		unds	1.1.1	ouls	TP	AS	то	ST	-	cks	+/-		ng By Pe	
NO.	Name		Min	M-A	M-A	M-A			TOT	PF	FD		-	-	-	BS	BA		1 st FG%	10-26	38.5
2	Reece Beekman		33:45	9-18	0-2	3-4	2	4	6	1	3	21	5	1	2	0	0	-4	3PT%	0-3	0.0
4	Andrew Rohde	G	31:28	0-5	0-3	0-1	0	2	2	1	1	0	6	0	0	0	0	-4	FT%	4-9	44.4
11	Isaac McKneely	G	36:44	3-12	2-6	0-0	1	3	4	2	2	8	0	1	2	0	1	-5	2 nd FG%	12-27	44.4
13	Ryan Dunn			2-5	0-1	1-2	1	3	4	1	2	5	1	2	0	2	1	-7	3PT%	2-11	18.2
34	Jacob Groves	G	21:32	3-5	0-2	2-2	0	1	1	3	2	8	0	1	0	1	0	15	FT%	6-9	66.7
0	Blake Buchanan		16:05	1-1	0-0	1-4	1	0	1	0	2	3	1	0	2	0	0	-16	GM FG%	22-53	41.5
35	Leon Bond III		13:38	3-4	0-0	0-0	0	1	1	1	0	6	0	0	0	0	0	12	3PT%	2-14	14.3
12	Elijah Gertrude		14:47	1-3	0-0	3-5	0	5	5	1	4	5	0	0	2	1	0	12	FT%	10-18	55.6
10	Taine Murray		03:16	0-0	0-0	0-0	0	0	0	0	1	0	0	0	0	0	0	7	Dead	Ball Rebo	ounds: 2
Tear	n						1	3	4			0		0							
					a			-	-	-		-		1	1	r					

 1.3.
 1.3.
 0.3.
 0.3.
 0.3.
 1.4.
 3.6.
 0.2.
 1.6.
 1.2.

 03:16
 0.0
 0.0
 0.0
 0.0
 0.1.
 0.0
 0.0
 0.0
 0.7.

 13.3
 4
 0
 0
 0.0
 0.0
 0.7.
 0.7.

 22:53
 2:14
 10:18
 6.22
 28
 10.17
 56
 13.5
 8
 4.2
 2

Technical Fouls::NONE

1	NUH	UVA	Points from	NUH	UVA	Period	by De	ariod S	coring
Biggest lead	13 (2 nd 17:56)	3 (2 nd 5:43)	Turnovers	10	19	i criou	1st	2nd	TOT
Best Scoring Run	9(1 st 1:34)	11(1 st 4:32)	Paint	32	32				
Lead Changes	7		Second Chance	4	6	NUH	30	24	54
Times Tied	5		Fast Breaks	6	5	UVA	04	32	56
Time with Lead	32:15	04:02	Bench	6	14	UVA	24	32	90

Totals

				c	V	al Basi /irgir /19/23 2023-	nia a FedEx	t Me	n, Me	his mphis								Game Du	me: 6:00 PN iration: 2:00 ince: 13,553
	Re	cord: 9-	2											Of	ficials	: Joe L	indsay, Steven A	Anderson, I	Ron Groover
		FG		FT	Be	bour	ds	For	ıls					Blo	cks		Shooti	na By Pe	eriod
	Min	M-A	M-A	M-A					-	TP	AS	то	ST	BS	BA	+/-	1 st FG%	13-26	50.0%
G	33:08	5-8	2-3	1-1	0	5	5	2	2	13	4	5	1	0	0	-22	3PT%	3-9	33.3%
G	22:21	0-5	0-4	0-0	0	2	2	3	1	0	4	1	1	0	0	-27	FT%	3-5	60%
G	32:05	1-8	0-5	4-4	0	1	1	1	3	6	2	4	0	0	0	-15	2nd FG%	9-30	30.0%
G	26:20	5-14	0-1	1-3	8				3	11	0	1		2	1	-22	3PT%	1-10	10.0%
G		÷ .		~ ~	~	-	~				-	~	- 1		0		FT%	3-5	60%
		~ ~		~ ~															39.3%
																			21.1%
																			60.0%
			~ -			-	- 1	-	~		-		~				Dead	Ball Rebo	ounds: 1, 2
	03:18	1-1	0-0	0-1				0	1		0		0	0	0	-4			
		00.50	1.10	0.40			-	10		•			0	0	0				
		22-56	4-19	6-10		21	32	10	14	54					-	-			
	_										Т	echn	lical	Fou	Is::N	ONE			
	Re			FT				E.		-	-	1	1	DI			Cheeti	n n Du Da	and and
	Min		-							ΤР	AS	то	ST			+/-			46.4%
E								_		2	2	0	3			8			45.5%
						4	-		-										43.5% 87.5%
	21:04	3-4	0-0	3-5	2	6	8	2	4	9	2	1	3	0	0	26	2nd FG%	14-29	48.3%
G	26:24	3-8	0-3	0-0	2	3	5	1	2	6	1	2	2	0	0	18	3PT%	4-12	33.3%
G	31:57	3-7	3-6	0-0	0	4	4	2	1	9	5	3	2	0	0	24	FT%	7-9	77.8%
	07:06	2-3	2-3	0-0	0	1	1	0	0	6	0	1	0	0	0	-4	GM FG%	27-57	47.4%
	25:59	4-7	2-3	1-2	0	0	0	3	2	11	0	1	2	1	0	14	3PT%	9-23	39.1%
	17:44	1-5	0-1	0-0	1	2	3	2	0	2	0	0	1	0	1	3	FT%	14-17	82.4%
	14:30		0-2	2-2	0	1	1	0	1	4	0	1	0	0	0	-2	Dead	Ball Rebo	ounds: 4, 0
	02:19	0-0	0-0	0-0	0	0	0	0	0	0	0	0	1	0	0	1			
						-										1			
	01:40	0-0	0-0	0-0			- ·	0	0		0		0	0	0	1			
						_				_									
		27-57	9-23	14-17	6	26	32	14	16	77				-	_				
											Те	echr	ical	Fou	Is::N	ONE			
VA	MEN	ſ	Points	from		UVA	M	M	Do	riod	by I	Doric	2 6	orir	201				
/		~/	Turno	vers	-	8	_		1.6	iiou									
13:41) 1	3(2 nd 8	:54)	Paint			30	3	4	L		-	-	-	-					
0	_				nce	4		· .	1	νA	32	- -	~	54					
0			Fast B	roake	_	8	1												
			1 431 5	loans		0		· .		IEM	38		39	77					
	G G G G G G G G G G G G G G G G G G G	Min G 33.08 G 22.05 G 26.20 C 25.42 Z 21.341 0.6:00 11.22 18:00 03:18 0 63.05 Z 21.30 0 31.15 F 28.07 C 21.04 G 31.57 O'7.06 25.59 17.44 14.30 0 13.41 0 0 0 0	Min FG Min #A G 33.08 5.8 G 22.21 0.5 G 32.05 1.8 G 26.20 1.8 G 26.20 5.7 21:41 3.5 11:22 2.5 13:00 0.2 03:18 1.1 22:56 1.1 22:56 8.0 Min FQ 20:03:18 1.1 22:56 4.3 G 26:50 4.3 5 C 21:04 4 G 28:24 3.8 G 31:57 21:04 3.4 G 28:24 G 31:57 21:04 3.4 G 28:27 13:02:19 0.0 01:40 0.1 01:40 0.1 01:40 0.1	Min FG 3P Min Ma Ma Ma G 33:08 5.8 2.3 G 22:21 0.5 0.4 G 22:20 1.8 0.5 G 22:20 1.8 0.5 G 26:20 5.14 0.1 G 25:45 5.7 2.3 21:41 3.5 0.0 0.0 06:00 0.1 0.0 1.12 22:56 4.19 0.2 0.2 03:18 1.1 0.0 0.2 0.2 03:18 1.1 0.0 0.2 0.2 03:18 1.3 0.1 Record: 9.2 Min FG 3P 6.6 3P C 21:04 3.4 0.0 0.2 2.3 C 21:04 3.4 0.0 0.2 2.3 2.5 9.2 3.3 17.44 1.5 0.1 0.1 0	Mn FG PF PF Mn M A MA MA MA G 3306 5-8 2.3 1-1 G 2221 0-5 0.4 0.0 G 250 5-1 0.5 4.4 G 2620 5-14 0.5 4.4 G 255.5 7 2.3 0.0 C 25.55 5-7 2.3 0.0 0.60:00 0.1 0.0 0.0 0.0 0.60:00 0.1 0.0 0.0 0.0 03:18 1.1 0.0 0.1 1.3 1122 2.56 0.1 0.1 1.3 122.56 4-19 6-10 0.1 1.2 123 1.3 0.1 0.0 0.1 122.56 3.8 0.3 0.0 0.2 2.2 121.4 3.4 0.3 0.0 0.2 2.2 2.3 1.2	Min FG 3P FT Res G 33:06 58 2.3 1.1 0 G 22:21 0.5 0.4 0.0 0 G 22:21 0.5 0.4 0.0 0 G 22:21 0.5 0.4 0.0 0 G 22:20 1.8 0.5 4.4 0 G 26:20 5.14 0.1 1.3 8 G 25:45 5.7 2.3 0.0 0 21:41 3:5 0.4 0.0 0 11:22 2:5 0.1 0.1 0.0 0 03:18 1.1 0.0 0.1 11 0.0 0 03:18 1.1 0.0 0.1 11 0.0 0 11 Record: 9-2 Min MG 3P P P 0.0 0 C 21:0 1.3 0.1 <td< td=""><td>Min FG 3P FT Rebour G 33:06 5.8 2.3 1.1 0 5 G 22:21 0.5 0.4 0.0 0 2 G 22:21 0.5 0.4 0.0 0 2 G 22:20 1.8 0.5 5.4 0 0 2 G 22:62 5.14 0.1 1.3 8 3 2 2:54 0.0 0 2 1 1 0.0 0 2 1 0.0 0</td><td>Min FG 3P FT Rebounds Min Min</td></td<> <td>FG 3P FT Rebounds For G 33.08 5.6 2.3 1.1 0 5.5 2 G 22.21 0.5 0.4 0.0 0.7 7 G 33.08 5.6 2.3 1.1 0 5.5 2 G 22.21 0.5 0.4 0.0 0.1 1.1 1 G 26.20 5.14 0.5 4.4 0 1 1 1 G 26.25 5.7 2.0 0.0 0 3 2 2 1.1 2 2 1.1 1 1 0 0.0 0 2 2 1.1 2 2 1.1 1 1 1 2 0 0.0 0 2 2 0.318 1.1 2 1 1 1 2 2 0.318 1.1 2 1 1 1 2 1 1 <</td> <td>HI FG PF Rebounds Four Four Rebounds Four G 3308 5.6 2.3 1.1 0 5.5 2 2 G 2221 0.5 0.4 0.0 0.7 7 7 7 7 7 7 1 1 3 1 1 3 1 1 3 1 1 3 6 2.65 1.4 0.5 1 1 3 1 2 3 1 1 3 G 2.65 5.7 2.3 0.0 0.3 3 1 2 2 0 0.0 0 0 2 2 0 0.0 0 0 0 2 2 0 0.0 0 0 2 2 0 0.0 0 2 2 0 0 0 1 1 1 1 1 1 1 1 1 1</td> <td>$\begin{array}{c c c c c c c c c c c c c c c c c c c$</td> <td>Min FG 38 FT Rebounds Fouls Fouls<</td> <td>Mn FG 3P FT Rebounds Fouls Fouls TO AS TO G 33.08 5-8 2-3 1-1 0 5 2 2 13 4 5 G 22.21 0-5 0-4 0-0 0 2 2 3 1 0 4 5 G 22.21 1-8 0.5 4-0 0 1 1 3 6 2 4 1 1 1 1 6 2 4 5 1 0 0 3 3 1 2 3 1 0 4 1 0 1 2 1 1 0 1</td> <td>$\begin{array}{c c c c c c c c c c c c c c c c c c c$</td> <td>Mn FG 3P FT Rebounds Foul TP AB TO ST Boounds Foul TP AB TO ST Bio G 33.08 5.6 2.3 1.1 0 5.5 2 2 13 4 5 1 0 G 32.08 5.6 2.3 1.1 0 5 5 2 2 13 4 5 1 0 G 20.55 7.4 0.0 0 3 3 2 1 12 0 0 0 2 1 1 0 0 2 2 0 1 1 0 0 2 2 0 0 0 2 2 0</td> <td>$\begin{array}{ c c c c c c c c c c c c c c c c c c c$</td> <td>$\begin{array}{ c c c c c c c c c c c c c c c c c c c$</td> <td>Mn FG 3P FT Rebounds Founds Founds Founds Strong G 33.08 5.6 2.3 1.1 0 5 2 2 13 4 5 1 0 0 22 3 1 0 0 2 2 3 1 0 0 2 2 3 1 0 0 0 2 2 3 1 0 1 0<td>Min FG 3P FT Rebounds Fouls To ST ST</td></td>	Min FG 3P FT Rebour G 33:06 5.8 2.3 1.1 0 5 G 22:21 0.5 0.4 0.0 0 2 G 22:21 0.5 0.4 0.0 0 2 G 22:20 1.8 0.5 5.4 0 0 2 G 22:62 5.14 0.1 1.3 8 3 2 2:54 0.0 0 2 1 1 0.0 0 2 1 0.0 0	Min FG 3P FT Rebounds Min Min	FG 3P FT Rebounds For G 33.08 5.6 2.3 1.1 0 5.5 2 G 22.21 0.5 0.4 0.0 0.7 7 G 33.08 5.6 2.3 1.1 0 5.5 2 G 22.21 0.5 0.4 0.0 0.1 1.1 1 G 26.20 5.14 0.5 4.4 0 1 1 1 G 26.25 5.7 2.0 0.0 0 3 2 2 1.1 2 2 1.1 1 1 0 0.0 0 2 2 1.1 2 2 1.1 1 1 1 2 0 0.0 0 2 2 0.318 1.1 2 1 1 1 2 2 0.318 1.1 2 1 1 1 2 1 1 <	HI FG PF Rebounds Four Four Rebounds Four G 3308 5.6 2.3 1.1 0 5.5 2 2 G 2221 0.5 0.4 0.0 0.7 7 7 7 7 7 7 1 1 3 1 1 3 1 1 3 1 1 3 6 2.65 1.4 0.5 1 1 3 1 2 3 1 1 3 G 2.65 5.7 2.3 0.0 0.3 3 1 2 2 0 0.0 0 0 2 2 0 0.0 0 0 0 2 2 0 0.0 0 0 2 2 0 0.0 0 2 2 0 0 0 1 1 1 1 1 1 1 1 1 1	$ \begin{array}{c c c c c c c c c c c c c c c c c c c $	Min FG 38 FT Rebounds Fouls Fouls<	Mn FG 3P FT Rebounds Fouls Fouls TO AS TO G 33.08 5-8 2-3 1-1 0 5 2 2 13 4 5 G 22.21 0-5 0-4 0-0 0 2 2 3 1 0 4 5 G 22.21 1-8 0.5 4-0 0 1 1 3 6 2 4 1 1 1 1 6 2 4 5 1 0 0 3 3 1 2 3 1 0 4 1 0 1 2 1 1 0 1	$ \begin{array}{c c c c c c c c c c c c c c c c c c c $	Mn FG 3P FT Rebounds Foul TP AB TO ST Boounds Foul TP AB TO ST Bio G 33.08 5.6 2.3 1.1 0 5.5 2 2 13 4 5 1 0 G 32.08 5.6 2.3 1.1 0 5 5 2 2 13 4 5 1 0 G 20.55 7.4 0.0 0 3 3 2 1 12 0 0 0 2 1 1 0 0 2 2 0 1 1 0 0 2 2 0 0 0 2 2 0	$ \begin{array}{ c c c c c c c c c c c c c c c c c c c$	$ \begin{array}{ c c c c c c c c c c c c c c c c c c c$	Mn FG 3P FT Rebounds Founds Founds Founds Strong G 33.08 5.6 2.3 1.1 0 5 2 2 13 4 5 1 0 0 22 3 1 0 0 2 2 3 1 0 0 2 2 3 1 0 0 0 2 2 3 1 0 1 0 <td>Min FG 3P FT Rebounds Fouls To ST ST</td>	Min FG 3P FT Rebounds Fouls To ST ST

GAME 12 - VIRGINIA 79, MORGAN STATE 44	
Official Basketball Box Score - Final	Game Time: 7:00 PM

NC	таа						7/23	John	pan S Paul Jo Morgan	nes A	rena,	Charl	iottesv	ile								iration: 1:4 ince: 14,63
Mora	an St 44		Re	cord: 4-												Offi	cials:	Roger /	Ayers, I	Clarence	Armstrong	, Adam Flor
norg				FG	3P	FT	Be	boi	unds	Fo	uls					Blo	cks			Shooti	ng By Pe	priod
NO.	Name		Min	M-A	M-A	M-A	OR	DR	тот	PF		TP	AS	то	ST	BS	BA	+/-	1st	FG%	6-23	26.1%
13	Trent Edwards	F	32:24	3-4	0-1	2-3	3	2	5	3	2	8	0	1	0	0	0	-21	1	3PT%	1-3	33.3%
24	Allen Udemadu	F	25:14	0-1	0-0	0-0	1	5	6	1	1	0	0	6	0	0	1	-14		FT%	3-5	60%
0	Kamron Hobbs	G	36:39	5-11	2-4	1-2	1	1	2	1	1	13	1	3	1	0	0	-32	2nd	FG%	9-21	42.9%
3	Rob Lawson	G	37:43	4-16	2-2	4-6	1	3	4	1	3	14	4	3	0	0	6	-31	-	3PT%	4-9	44.4%
11	Amahrie Simpkins	G	31:30	1-6	0-2	2-4	0	6	6	3	2	4	0	3	2	0	0	-37		FT%	6-10	60%
21	Christian Oliver		25:00	2-5	1-2	0-0	1	3	4	0	0	5	0	2	1	2	0	-20	GM	FG%	15-44	34.1%
15	Marvin Brimage		11:30	0-1	0-1	0-0	0	2	2	1	0	0	0	0	0	0	0	-20		3PT%	5-12	41.7%
Tear	n						3	1	4			0		1						FT%	9-15	60.0%
Tota	ls			15-44	5-12	9-15	10	23	33	10	9	44	5	19	4	2	7	-35		Dead	Ball Rebo	ounds: 3, 0
													т	echr	ical	Fou	Is::N	ONE				
/irgiı	nia - 79		Re	cord: 10	-2																	
				FG	3P	FT	R	ebo	unds	Fo	ouls	тр	AS	TO	ST	Blo	ocks			Shooti	ng By Pe	eriod
NO.	Name		Min	M-A	M-A	M-A	OF	R DF	тот я	PF	FD		AS	10	51	BS	BA	+/-	1 st	FG%	18-34	52.9%
2	Reece Beekman	G	29:40	8-12	1-3	0-1	0	2	2	0	1	17	7	1	1	2	0	19		3PT%	5-11	45.5%
4	Andrew Rohde	G	30:36	4-8	2-5	0-0	0	5	5	0	0	10	4	1	3	0	0	34		FT%	2-6	33.3%
11	Isaac McKneely	G	25:15	2-7	2-6	0-0	0	2	2	0	0	6	4	0	2	0	0	18	2nd	FG%	14-34	41.2%
13	Ryan Dunn	G	24:23	3-9	0-0	2-6	5	5	10	2	5	8	0	1	2	1	1	14		3PT%	5-12	41.7%
34	Jacob Groves	G	14:36	3-6	3-4	1-2	1	0	1	2	1	10	0	0	2	0	0	5		FT%	3-5	60%
0	Blake Buchanan		13:06	0-3	0-0	0-0	3	2	5	1	1	0	1	1	0	1	0	13	GM	FG%	32-68	47.1%
10	Taine Murray		16:27	1-4	1-4	0-0	0		1	1	0	3	2	0	1	0	0	14		3PT%	10-23	43.5%
35	Leon Bond III		18:42	4-9	0-0	2-2	2	5	7	1	1	10	2	0	1	1	1	22		FT%	5-11	45.5%
22	Jordan Minor		11:49	3-5	0-0	0-0	2	0	2	0	1	6	1	1	11	0	0	18		Dead	Ball Rebr	ounds:2.0

Tota	ls			32-68	10-23	5-11	17	22	39	9	10	79	22	5	13	7	2	35
Tear							3	0	3			0		0				
	Bryce Walker		01:17	1-1	1-1	0-0	0	0	0	0	0	3	0	0	0	0	0	5
24	Tristan How		01:17	1-1	0-0	0-0	0	0	0	0	0	2	0	0	0	0	0	5
12	Elijah Gertrude		12:52	2-3	0-0	0-0	1	0	1	2	0	4	1	0	0	2	0	ε
22	Jordan Minor		11:49	3-5	0-0	0-0	2	0	2	0	1	6	1	1	1	0	0	1
35	Leon Bond III		18:42	4-9	0-0	2-2	2	5	7	1	1	10	2	0	1	1	1	2
10	Taine Murray		16:27	1-4	1-4	0-0	0	1	1	1	0	з	2	0	1	0	0	1
0	Blake Buchanan		13:06	0-3	0-0	0-0	3	2	5	1	1	0	1	1	0	1	0	13
34	Jacob Groves	G	14:36	3-6	3-4	1-2	1	0	1	2	1	10	0	0	2	0	0	5
13	Ryan Dunn	G	24:23	3-9	0-0	2-6	5	5	10	2	5	8	0	1	2	1	1	1
11	Isaac McKneely	G	25:15	2-7	2-6	0-0	0	2	2	0	0	6	4	0	2	0	0	18
4	Andrew Rohde	G	30:36	4-8	2-5	0-0	0	5	5	0	0	10	4	1	3	0	0	3.

	MSU	UVA							
		-	Points from	MSU	UVA	Period	by Pr	ariod S	Scoring
		35 (2 nd 0:15)	Turnovers	6	22		1st	2nd	TOT
Best Scoring Run	8(2 nd 17:46)	11(1 st 0:48)	Paint	12	38				-
Lead Changes		0	Second Chance	10	22	MSU	16	28	44
Times Tied		0	Fast Breaks	1	4	UVA	43	36	79
Time with Lead	00:00	38:46	Bench	5	28	UVA	43	30	79

GAME 10 - NO. 22 VIRGINIA 56, NORTHEASTERN 54

GAME 13 - NOTRE DAME 76. VIRGINIA 54

		Gri			10		0.1	`-			•••	_	10		• • •		111	•••	0	· · ·		
								Vir	ginia	ketball a at M	lot	re D	am	е							Game D	ne: 12:00 PM uration: 2:05 dance: 7.784
NC	744					12	/30/23 Pu			on at th 24 Men				, Notre	Dame	9						
Virai	nia - 54			Be	cord: 1	0-3 (1-1)												JILICI	als: Jar	nie Luckie, Tei	valentine,	Isaac Barnett
g					FG	3P	FT	Re	bou	nds	Fou	uls			-		Blo	cks		Shoo	ting By P	eriod
NO.	Name			Min	M-A	M-A	M-A	OR	DR	тот	PF	FD	TP	AS	то	ST	BS	ва	+/-	1 st FG%	9-25	36.0%
2	Reece Beekn	nan	G	33:35	5-15	0-4	5-8	1	2	3	1	5	15	4	5	0	0	0	-20	3PT%	1-6	16.7%
4	Andrew Rohd	е	G	29:31	2-8	1-4	0-1	0	2	2	1	1	5	1	0	0	0	0	-18	FT%	5-7	71.4%
11	Isaac McKnee			33:24	2-7	1-3	2-3	0	4	4	2	1	7	2	1	2	0	0	-25	2nd FG%	12-30	40.0%
13	Ryan Dunn		G	24:09	6-9	0-0	1-2	4	1	5	3	2	13	1	2	1	0	0	-13	3PT%	1-5	20.0%
34	Jacob Groves	3	G	18:13	2-3	0-0	0-0	0	1	1	3	0	4	0	0	1	0	0	-11	FT%	5-11	45.5%
35	Leon Bond III			19:17	0-3	0-0	0-0	1	2	3	0	2	0	2	0	2	0	0	-8	GM FG%	21-55	38.2%
0	Blake Buchan	an		08:34	0-3	0-0	0-0	0	1	1	3	0	0	0	0	0	1	0	1	3PT%	2-11	18.2%
10	Taine Murray			14:06	1-1	0-0	0-2	1	0	1	1	1	2	0	0	0	0	0	-8	FT%	10-18	55.6%
12	Elijah Gertrud	e		10:34	2-4	0-0	2-2	0	3	3	0	1	6	0	2	2	0	0	-4	Dea	d Ball Reb	ounds: 2, 0
22	Jordan Minor			08:37	1-2	0-0	0-0	2	0	2	0	1	2	0	1	0	0	1	-4			
Tear	n							1	1	2			0		0							
Tota	als				21-55	2-11	10-18	10	17	27	14	14	54	10	11	8	1	1	-22			
														Te	echn	ical	Foul	ls::N	ONE			
Notre	Dame - 76			Re	cord: 6	-7 (1-1)																
					FG	3P	FT	R	ebou	unds	Fc	ouls	тр	AS	то	ST	Blo	ocks		Shoo	ting By P	eriod
NO.	Name			Min	M-A	M-A	M-A	OF	DR	тот	PF	FD	IP	AS	10	51	BS	BA	+/-	1 st FG%	16-23	69.6%
0	Carey Booth		F	22:48	6-9	2-5	3-5	2	7	9	3	3	17	0	2	2	0	0	23	3PT%	7-10	70.0%
13	Tae Davis		F	12:56	1-1	0-0	0-0	2	3	5	0	1	2	1	1	1	0	0	1	FT%	2-4	50%
14	Kebba Njie		F	30:36	3-5	0-0	4-4	2	4	6	3	3	10	1	1	0	1	0	23	2 nd FG%	10-28	35.7%
3	Markus Burto	n	G	33:29	6-10	2-3	1-1	0	3	3	2	1	15	8	4	1	0	0	25	3PT%	4-13	30.8%
20	J.R. Konieczn	y	G	31:59	6-8	4-5	1-2	1	7	8	1	2	17	1	2	0	0	0	25	FT%	11-13	84.6%
1	Julian Roper I	i		17:08	1-4	1-2	0-0	0	1	1	3	2	3	0	0	1	0	0	6	GM FG%	26-51	51.0%
2	Logan Imes			13:48	0-2	0-1	2-2	0	1	1	0	1	2	0	0	1	0	0	14	3PT%	11-23	47.8%
11	Braeden Shre	wsberry		17:04	1-4	1-4	2-3	0	0	0	1	1	5	1	1	2	0	0	6	FT%	13-17	76.5%
25	Matt Zona			06:42	1-3	0-0	0-0	2	1	3	0	0	2	1	0	0	0	0	2	Dea	d Ball Reb	ounds: 2, 0
4	Alex Wade			02:42	0-0	0-0	0-0	0	0	0	0	0	0	1	1	0	0	0	-3			
5	Raheem Brait	on		02:42	0-0	0-0	0-0	0	0	0	0	0	0	0	0	0	0	0	-3			
12	Tony Sanders	Jr.		01:51	1-2	1-2	0-0	0	1	1	0	0	3	0	0	0	0	0	0			
22	Thomas Crow	re		02:42	0-1	0-0	0-0	0	0	0	1	0	0	0	0	0	0	1	-3			
23	Zane Harbaug	h		01:51	0-1	0-1	0-0	0	1	1	0	0	0	0	0	0	0	0	0			
10	JT Kelly			00:51	0-0	0-0	0-0	0	0	0	0	0	0	0	0	0	0	0	-3			
15	Thomas Hatta	ın		00:51	0-1	0-0	0-0	1	0	1	0	0	0	0	0	0	0	0	-3			
Tear	n							0	1	1			0		2							
Tota	lls				26-51	11-23	13-17	10	30	40	14	14	76	14	14	8	1	1	22			
														Te	chn	ical	Foul	s::N	ONE			
		UVA	Т	ND				_			-							_				
Bigg	jest lead	0 (1 st 20:00)	28	8 (2 nd 1	1:43)	Points Turnov			12	A NI 10	-	Pe	riod	by F				•				
Best	t Scoring Run		-	3(1 st 15	- /	Paint	/ers	_	30	22				1st	2r	Id	TOT	r.				
	d Changes	J(L 17.22	0	0(1 1)		Secon	d Char	ice	8	5	_	U	٧A	24	3	0	54					
	es Tied		0			Fast B			6	3	_	⊢		-	-	_		-				
	e with Lead	00:00	Ť	39:3	5	Bench			10	15		N	D	41	3	5	76					
		23.00	1	20.0	~						-	L		I	1							

										ville											Game Du Attenda	
N	24						01/0			aul Jor					ille							
	e							virgir	na vs I	Louisv	ne Me	enis B	lasket	Dail				0	fficials	Ron Groover. F	aul Szelc	. Lee C
ouis	ville - 53			Re	cord: 5	-8 (0-2)												-			,====	, ,,,,,,,,,,,,,,,,,,,,,,,,,,,,,,,,,,,,,
					FG	3P	FT	Re	bour	nds	Fo	uls	TP	AS	то	ST	Blo	cks	,	Shootii	ng By Pe	eriod
NO.	Name			Min	M-A	M-A	M-A	OR	DR	тот	PF	FD	IP	AS	10	SI	BS	ва	+/-	1 st FG%	9-22	40.
0	Mike James		F :	29:12	4-10	0-4	3-4	0	4	4	4	2	11	2	2	0	0	1	-14	3PT%	2-13	15
5	Brandon Huntle	ey-Hatfield	F :	33:02	3-6	0-1	3-4	1	4	5	2	7	9	2	1	0	1	2	-13	FT%	2-3	66.
13	Danilo Jovanov	rich	F 2	24:44	2-5	0-2	0-0	3	1	4	1	0	4	2	0	1	0	1	-17	2nd FG%	10-25	40
4	Ty-Laur Johnso	on	G	25:56	2-5	0-2	2-3	1	2	3	2	4	6	1	4	0	1	0	-20		4-12	33
55	Skyy Clark		G	34:34	3-8	2-6	0-0	0	5	5	1	1	8	2	1	0	0	0	-19	FT%	7-10	
1	Curtis Williams		1	26:04	5-12	4-10	0-0	0	0	0	0	0	14	0	0	0	0	0	-14	GM FG%	19-47	40
10	Kaleb Glenn			16:35	0-1	0-0	0-0	0	3	3	0	0	0	0	0	1	0	0	-11	3PT%	6-25	24
23	Alexander Payr	ne		04:00	0-0	0-0	0-0	0	2	2	0	0	0	0	0	0	0	0	-6	FT%	9-13	69
15	Hercy Miller			03:53	0-0	0-0	1-2	0	0	0	1	1	1	1	0	0	0	0	-5	Dead	Ball Rebo	ounds
33	Aidan McCool			02:00	0-0	0-0	0-0	0	0	0	0	0	0	0	0	0	0	0	-1			
Tear	n							0	1	1			0		0							
Tota	ls				19-47	6-25	9-13	5	22	27	11	15	53	10	8	2	2	4	-24			
	nia - 77			110	FG	1-3 (2-1) 3P	FT	B	ebou	inds	Fc	ouls					Blo	ocks		Shooti	ng By Pe	eriod
NO.	Name			Min	M-A	M-A	M-A		DR			FD	TP	AS	то	ST	BS	BA	+/-	1 st FG%	16-31	51
2	Reece Beekma	an	G	30:46	4-7	1-3	2-3	0	1	1	1	3	11	8	2	3	0	0	16	3PT%	5-12	41
4	Andrew Rohde		G	30:33	3-9	2-6	0-0	0	2	2	2	1	8	2	0	0	0	1	27	FT%	0-2	
11	Isaac McKneel	у	G	19:25	7-11	4-7	0-0	0	2	2	4	0	18	2	0	0	0	0	20	2 nd FG%	14-27	51
13	Ryan Dunn		G	31:02	7-8	0-0	1-3	2	8	10	1	4	15	1	1	1	3	0	24	3PT%	5-14	35
34	Jacob Groves		G	33:43	2-8	1-5	2-2	3	6	9	3	1	7	1	0	0	0	0	18	FT%	7-8	87
0	Blake Buchana	n	ŀ	19:14	2-5	0-0	2-2	1	4	5	3	2	6	1	0	0	1	1	7	GM FG%	30-58	51
10	Taine Murray		-	18:15	5-6	2-3	0-0	0	0	0	0	0	12	2	0	1	0	0	7	3PT%	10-26	38
12	Elijah Gertrude		(07:06	0-3	0-2	0-0	0	0	0	1	0	0	1	0	0	0	0	-2	FT%	7-10	70
35	Leon Bond III		(07:56	0-1	0-0	0-0	3	1	4	0	0	0	2	0	1	0	0	2	Dead	Ball Rebo	ounds
22	Jordan Minor		(02:00	0-0	0-0	0-0	0	0	0	0	0	0	0	0	0	0	0	1			
Tear	n							0	1	1			0		0							
																			0.4			
Tota	ls				30-58	10-26	7-10	9	25	34	15	11	77	20	3	6	4	2	24			
Tota	ls				30-58	10-26	7-10	9	25	34	15	11	77						0NE			
Tota	ls	LOU		UVA				9						Т	echr	ical	Foul	Is::N				
		LOU 3 (1 st 18:52)	24	-	1	Points	from	9	25 LO		/A			T by F	echr Peric	ical		ls::N				

GAME 14 - VIRGINIA 77, LOUISVILLE 53 Official Basketball Box Score - Final

	LOU	UVA							
-		-	Points from	LOU	UVA	Period	by D	ariod S	coring
	- ()	24 (2 nd 6:02)	Turnovers	5	11	i chou	1st	2nd	TOT
Best Scoring Run	5(2 nd 5:19)	9(1 st 0:41)	Paint	22	30				
Lead Changes		1	Second Chance	4	10	LOU	22	31	53
Times Tied		2	Fast Breaks	5	2	UVA	37	40	77
Time with Lead	01:30	36:22	Bench	15	18	UVA	37	40	

/irginia - 60 NO. Name 0 Blake Buchan 2 Reece Beekn 4 Andrew Rohd 11 Isaac McKnee 13 Ryan Dunn 34 Jacob Groves 10 Taine Murray 35 Leon Bond III 12 Elijah Gertrud 22 Jordan Minor Team Team	e ely	G G G	Min 23:24 33:04 30:59 31:54 32:11	FG M-A 2-3 4-7 1-6 6-13 7-9	1-4 (2-2 3P M-A 0-0 0-0 0-3 4-7 1-2	FT M-A 0-2 4-4 0-0 2-2			Inds TOT 5 2 3 3	2 2 0	uls FD 2 3 0	TP 4 12 2	0 10	TO 0 1	ST	Blo BS 0 0	Cks BA 0 1	+/- -4 -13	1 st	Shooti FG% 3PT% FT%	ng By Pe 11-27 1-8 5-7	40.7 12.5
0 Blake Buchan 2 Reece Beekm 4 Andrew Rohd 11 Isaac McKnee 13 Ryan Dunn 34 Jacob Groves 10 Taine Murray 35 Leon Bond III 12 Elijah Gertrud 22 Jordan Minor	e ely	G G G G	23:24 33:04 30:59 31:54 32:11	M-A 2-3 4-7 1-6 6-13	M-A 0-0 0-0 0-3 4-7	M-A 0-2 4-4 0-0 2-2	0R 1 0	DR 4 2 3	тот 5 2 3	2 2 0	FD 2 3	4 12	0 10	-	1 1	BS 0	ВА 0	-4 -13	1 st	FG% 3PT%	11-27 1-8	40.7 12.5
2 Reece Beekm 4 Andrew Rohd 11 Isaac McKnee 13 Ryan Dunn 34 Jacob Groves 10 Taine Murray 35 Leon Bond III 12 Elijah Gertrud 22 Jordan Minor	e ely	G G G G	33:04 30:59 31:54 32:11	4-7 1-6 6-13	0-0 0-3 4-7	4-4 0-0 2-2	0	2	2 3	2 0	3	12	10	0	1	-	-	-13	ľ	3PT%		12.5
 Andrew Rohd Isaac McKnee Ryan Dunn Jacob Groves Taine Murray Leon Bond III Elijah Gertrud Jordan Minor 	e ely	G G G	30:59 31:54 32:11	1-6 6-13	0-3 4-7	0-0 2-2	0	3	3	0				1	1	0	1			FT%	5-7	71.4
11Isaac McKneet13Ryan Dunn34Jacob Groves10Taine Murray35Leon Bond III12Elijah Gertrud22Jordan Minor	ely	G G	31:54 32:11	6-13	4-7	2-2			~		0	2	-					10				
 Ryan Dunn Jacob Groves Taine Murray Leon Bond III Elijah Gertrud Jordan Minor 		G	32:11				0	3	0				2	3	0	0	0	-13	2nd	d FG%	12-26	46.2
 34 Jacob Groves 10 Taine Murray 35 Leon Bond III 12 Elijah Gertrud 22 Jordan Minor 	\$	-		7-9	1.0				3	2	1	18	0	3	2	0	0	-28	-	3PT%	4-7	57.1
 Taine Murray Leon Bond III Elijah Gertrud Jordan Minor 	3				1-2	1-3	2	5	7	3	2	16	1	1	1	1	0	-12		FT%	4-6	66.7
35 Leon Bond III 12 Elijah Gertrud 22 Jordan Minor			12:00	1-6	0-2	0-0	0	1	1	0	0	2	0	0	0	0	0	-12	GN	IFG%	23-53	43.4
12 Elijah Gertrud 22 Jordan Minor			17:47	0-2	0-0	0-0	1	3	4	0	0	0	1	0	1	0	0	0		3PT%	5-15	33.3
22 Jordan Minor			03:38	0-3	0-0	0-0	0	0	0	1	0	0	0	0	0	0	0	-7		FT%	9-13	69.2
	e		07:32	0-2	0-1	0-0	0	1	1	1	0	0	0	0	0	1	1	5		Dead	Ball Rebo	unds: 2
Team			07:31	2-2	0-0	2-2	1	2	3	0	1	6	0	0	0	0	0	4				
							0	2	2			0		0								
Totals				23-53	5-15	9-13	5	26	31	11	9	60	14	8	6	2	2	-16				
													т	echn	ical	Fou	ls::N	ONE				
NC State - 76		-	Ree	cord: 11						1-		-	-	1	-			_	_			
NO. Name			Min	FG M-A	3P M-A	FT M-4			DUND:		oul: F FI		AS	то	ST	BIC BS	BA BA	+/-		Shooti FG%	ng By Pe	
30 D.J. Burns Jr.		E.	21:58	M-A 3-6	M-A 0-0	0-1	_		2 2	2		6	4	1		0	<u>ва</u> 0	15	12	3PT%	15-30 5-15	50.0 ⁴ 33.3 ⁴

GAME 15 - NC STATE 76, VIRGINIA 60

				FG	3P	FT	Re	bou	Inds	Fo	uls	тв	40	то	ст	Blo	cks	+/-		Shootin	ng By Pe	riod
NO.	Name		Min	M-A	M-A	M-A	OR	DR	тот	PF	FD		AS	10	31	BS	BA	+/-	1 st	FG%	15-30	50.0%
30	D.J. Burns Jr.	F	21:58	3-6	0-0	0-1	0	2	2	2	1	6	4	1	1	0	0	15		3PT%	5-15	33.3%
0	DJ Horne (G	31:33	5-11	2-7	2-2	0	6	6	3	1	14	з	0	2	0	0	15		FT%	0-2	0%
1	Jayden Taylor (G	31:57	4-9	2-5	5-5	0	1	1	0	3	15	0	2	0	1	1	11	2 nd	FG%	13-27	48.1%
11	Dennis Parker, Jr.	G	24:00	5-8	3-5	2-2	1	3	4	1	3	15	0	2	1	0	0	11		3PT%	5-13	38.5%
14	Casey Morsell	G	32:54	2-9	1-7	0-0	0	2	2	0	1	5	2	1	1	0	1	12		FT%	10-10	100%
12	Michael O'Connell		26:56	2-5	1-2	1-2	0	3	3	1	2	6	5	0	0	0	0	11	GN	IFG%	28-57	49.1%
34	Ben Middlebrooks		18:03	4-4	0-0	0-0	1	6	7	2	0	8	0	0	0	1	0	1		3PT%	10-28	35.7%
23	Mohamed Diarra		02:37	0-1	0-0	0-0	1	2	3	0	0	0	0	0	0	0	0	1		FT%	10-12	83.3%
3	MJ Rice		10:03	3-4	1-2	0-0	2	2	4	0	0	7	0	0	1	0	0	3		Dead I	Ball Rebo	unds: 0, 0
Tea	m						0	0	0			0		0								
Tota	als			28-57	10-28	10-12	5	27	32	9	11	76	14	6	6	2	2	16				
													Те	chni	ical	Foul	s::N	ONE				

	UVA	ST									
		-		Points from	UVA	ST	Peri	od	by Pe	eriod S	coring
	. ,	21 (2 nd 11:49)		Turnovers	3	9		-	1st	2nd	TOT
Best Scoring Run	7(2nd 3:40)	8(1 st 2:16)		Paint	34	30					
Lead Changes		5	T	Second Chance	6	9	UV	A	28	32	60
Times Tied		2	T	Fast Breaks	2	7	S	-	35	41	76
Time with Lead	10:31	27:17	T	Bench	8	21	5		35	41	76

GAME 16 - WAKE FOREST 66, VIRGINIA 47

~	ад							2023	-24 Me	n's Ba	skett	ball					Officia	de: Jar	nie I u	ckie, A.J. E	esai Jem	el Spearm
/irgiı	nia - 47		Re	cord: 1	1-5 (2-3)																	
				FG	3P	FT			nds	Fo		ΤР	AS	то	ST	Blo		+/-			ng By Pe	
	Name		Min	M-A	M-A	M-A		DR	-		FD		-	-	~	BS	BA		1 ^s	t FG%	8-24	33.39
22	Jordan Minor	F	22:18	3-8	0-0	3-5	1	4	5	2	4	9	0	1	1	1	1	-14		3PT%	1-4	25.0%
2	Reece Beekman	G	30:25	3-12	2-5	2-2	0	2	2	3	4	10	4	1	1	0	1	-5		FT%	4-8	50%
11	Isaac McKneely	G	35:43	2-10	0-2	4-4	0	5	5	2	3	8	0	0	0	0	1	-25	2 ⁿ	d FG%	8-33	24.29
13	Ryan Dunn	G	23:02	1-4	0-0	2-2	0	1	1	0	2	4	0	1	3	1	1	-11		3PT%	3-8	37.59
34	Jacob Groves	G	17:25	1-4	1-1	0-0	2	2	4	3	0	3	1	1	0	0	1	-14		FT%	7-7	100%
0	Blake Buchanan		07:57	0-3	0-0	0-0	0	1	1	0	0	0	0	0	0	1	0	-3	GI	I FG%	16-57	28.19
4	Andrew Rohde		30:41	3-7	0-3	0-0	0	1	1	2	0	6	2	1	1	0	2	-14		3PT%	4-12	33.3%
10	Taine Murray		09:11	1-1	1-1	0-0	0	1	1	1	0	3	1	0	0	0	0	-5		FT%	11-15	73.39
35	Leon Bond III		20:52	2-7	0-0	0-2	2	2	4	2	2	4	0	1	1	0	1	-3		Dead	Ball Rebo	unds: 3,
12	Elijah Gertrude		02:26	0-1	0-0	0-0	0	0	0	0	0	0	1	1	0	0	0	-1				
Tear	n						2	1	3			0		0								
	1-																					
lota	IS			16-57	4-12	11-15	7	20	27	15	15	47	9	7	7	3	8	-19				
	Forest - 66		Re		2-4 (4-1)	11-15	7	20	27	15	15	47						-19 ONE				
	-		Re			11-15		20 bou		15 Fo			Т	echn	ical	Fou		ONE		Shootin	ng By Pe	riod
Vake	-		Ree Min	cord: 1	2-4 (4-1)		Re		nds	Fo		47 TP		echn		Fou	ls::N		1 ⁵	Shootii FG%	ng By Pe 11-24	
Vake	Forest - 66	F	Min	FG	2-4 (4-1) 3P	FT	Re	bou	nds	Fo	uls		Т	echn	ical	Fou	ls::N	ONE	1 ^{\$}			45.89
Vake	Forest - 66 Name	F	Min	FG M-A	2-4 (4-1) 3P M-A	FT M-A	Re	bou DR	nds тот	Fo	uls FD	ТР	T(echn TO	ical ST	Fou Blo BS	IS::N	ONE +/-	1 ⁵	FG%	11-24	45.89 45.59
Vake NO.	Forest - 66 Name Andrew Carr		Min 34:15	FG M-A 4-9	2-4 (4-1) 3P M-A 1-2	FT M-A 3-4	Re OR 2	DR 10	nds TOT 12	For PF 3	JIS FD 3	TP 12	те АS 0	TO 3	ical ST 0	Blc BS	IS::N DCKS BA	ONE +/- 24	Ľ	FG% 3PT%	11-24 5-11	45.89 45.59 09
Vake NO. 11 4	Forest - 66 Name Andrew Carr Efton Reid	C	Min 34:15 32:15	FG M-A 4-9 4-6	2-4 (4-1) 3P M-A 1-2 1-1	FT M-A 3-4 0-0	Re OR 2	bou DR 10 7	nds TOT 12 8	For PF 3 3	JIS FD 3 1	TP 12 9	AS 0 1	TO 3 5	ical ST 0	Blo BS 1 5	Is::N ocks BA 1 1	+/- 24 18	Ľ	FG% 3PT% FT%	11-24 5-11 0-0	45.89 45.59 09 53.89
Vake NO. 11 4 0	Forest - 66 Name Andrew Carr Efton Reid Kevin Miller	C	Min 34:15 32:15 37:56	FG M-A 4-9 4-6 5-10	2-4 (4-1) 3P M-A 1-2 1-1 1-3	FT M-A 3-4 0-0 3-3	Re 0R 2 1 0	bou DR 10 7 0	nds ToT 12 8 0	For PF 3 3 3	JIS FD 3 1 6	TP 12 9 14	AS 0 1 7	TO 3 5 2	ical ST 0 2	Blc BS 1 5 0	Is::N BA 1 1 1	+/- 24 18 16	Ľ	FG% 3PT% FT% FG%	11-24 5-11 0-0 14-26	45.89 45.59 09 53.89 50.09
NO. 11 4 0 2	Forest - 66 Name Andrew Carr Efton Reid Kevin Miller Cameron Hildreth	G	Min 34:15 32:15 37:56 35:11	FG M-A 4-9 4-6 5-10 3-11	2-4 (4-1) 3P M-A 1-2 1-1 1-3 1-6	FT M-A 3-4 0-0 3-3 0-0	Re 0R 2 1 0 0	bou DR 10 7 0 4	nds ToT 12 8 0 4	For PF 3 3 3 4	JIS FD 3 1 6 3	TP 12 9 14 7	AS 0 1 7 2	TO 3 5 2 2	ical ST 0 2 0	Bio BS 1 5 0	Is::N BA 1 1 1 0	+/- 24 18 16 22	2 ⁿ	FG% 3PT% FT% FG% 3PT%	11-24 5-11 0-0 14-26 5-10	45.89 45.59 09 53.89 50.09 85.79
NO. 11 4 0 2 23	Forest - 66 Name Andrew Carr Efton Reid Kevin Miller Cameron Hildreth Hunter Sallis	G	Min 34:15 32:15 37:56 35:11 34:57	FG M-A 4-9 4-6 5-10 3-11 8-13	2-4 (4-1) 3P M-A 1-2 1-1 1-3 1-6 5-8	FT M-A 3-4 0-0 3-3 0-0 0-0	Re OR 2 1 0 1 1	bou DR 10 7 0 4 8	nds ToT 12 8 0 4 9	Fo PF 3 3 3 4 1	JIS FD 3 1 6 3 1	TP 12 9 14 7 21	AS 0 1 7 2 2	TO 3 5 2 2 1	ical ST 0 2 0 1	Bio BS 1 5 0 1 1	DCks BA 1 1 1 0 0	+/- 24 18 16 22 21	2 ⁿ	FG% 3PT% FT% FG% 3PT% FT%	11-24 5-11 0-0 14-26 5-10 6-7	45.89 45.59 09 53.89 50.09 85.79 50.09
NO. 11 4 0 23 25	Forest - 66 Name Andrew Carr Efton Reid Kevin Miller Cameron Hildreth Hunter Sallis Zach Keller	G	Min 34:15 32:15 37:56 35:11 34:57 11:08	FG M-A 4-9 4-6 5-10 3-11 8-13 0-0	2-4 (4-1) 3P M-A 1-2 1-1 1-3 1-6 5-8 0-0	FT M-A 3-4 0-0 3-3 0-0 0-0 0-0	Re 0R 2 1 0 0 1 1	DR 10 7 0 4 8 3	nds ToT 12 8 0 4 9 4	For PF 3 3 3 4 1 1	JIS FD 3 1 6 3 1 1 1	TP 12 9 14 7 21 0	AS 0 1 7 2 2 0	TO 3 5 2 1 2	ical ST 0 2 0 1 0	Bio BS 1 5 0 1 1 0	DCks BA 1 1 1 0 0 0	+/- 24 18 16 22 21 0	2 ⁿ	FG% 3PT% FT% FG% 3PT% FT% M FG%	11-24 5-11 0-0 14-26 5-10 6-7 25-50	45.89 45.59 09 53.89 50.09 85.79 50.09 47.69
NO. 11 4 2 23 25 20 1	Forest - 66 Name Andrew Carr Efton Reid Kevin Miller Cameron Hildreth Hunter Sallis Zach Keller Parker Friedrichsen Marqus Marion	G	Min 34:15 32:15 37:56 35:11 34:57 11:08 11:56	FG M-A 4-9 4-6 5-10 3-11 8-13 0-0 1-1	2-4 (4-1) 3P M-A 1-2 1-1 1-3 1-6 5-8 0-0 1-1	FT M-A 3-4 0-0 3-3 0-0 0-0 0-0 0-0	Re OR 2 1 0 1 1 0	DR 10 7 0 4 8 3 1	nds ToT 12 8 0 4 9 4 1	For PF 3 3 3 4 1 1 0	JIS FD 3 1 6 3 1 6 3 1 0	TP 12 9 14 7 21 0 3	AS 0 1 7 2 2 0 1	TO 3 5 2 1 2 1 2	ical ST 0 2 0 1 0 1 0	Bio BS 1 5 0 1 1 0 0	Is::N BA 1 1 1 0 0 0 0	+/- 24 18 16 22 21 0 -2	2 ⁿ	FG% 3PT% FT% d FG% 3PT% FT% 3PT% FT%	11-24 5-11 0-0 14-26 5-10 6-7 25-50 10-21	45.89 45.59 09 53.89 50.09 85.79 50.09 47.69 85.79
NO. 11 4 0 23 25 20	Forest - 66 Name Andrew Carr Efton Reid Kevin Miller Cameron Hildreth Hunter Sallis Zach Keller Parker Friedrichsen Marker Friedrichsen M	G	Min 34:15 32:15 37:56 35:11 34:57 11:08 11:56	FG M-A 4-9 4-6 5-10 3-11 8-13 0-0 1-1	2-4 (4-1) 3P M-A 1-2 1-1 1-3 1-6 5-8 0-0 1-1 0-0	FT M-A 3-4 0-0 3-3 0-0 0-0 0-0 0-0 0-0 0-0	Re OR 2 1 0 1 1 0 0 1 0 0	DR 10 7 0 4 8 3 1 0	nds ToT 12 8 0 4 9 4 1 1 0	For PF 3 3 4 1 1 0 0	JIS FD 3 1 6 3 1 6 3 1 0	TP 12 9 14 7 21 0 3 0	AS 0 1 7 2 2 0 1	TO 3 5 2 1 2 1 2 1 0	ical ST 0 2 0 1 0 1 0	Bio BS 1 5 0 1 1 0 0	Is::N BA 1 1 1 0 0 0 0	+/- 24 18 16 22 21 0 -2	2 ⁿ	FG% 3PT% FT% d FG% 3PT% FT% 3PT% FT%	11-24 5-11 0-0 14-26 5-10 6-7 25-50 10-21 6-7	45.89 45.59 09 53.89 50.09 85.79 50.09 47.69 85.79
NO. 11 4 2 23 25 20 1 Tear	Forest - 66 Name Andrew Carr Efton Reid Kevin Miller Cameron Hildreth Hunter Sallis Zach Keller Parker Friedrichsen Marker Friedrichsen M	G	Min 34:15 32:15 37:56 35:11 34:57 11:08 11:56	FG M-A 4-9 4-6 5-10 3-11 8-13 0-0 1-1 0-0	2-4 (4-1) 3P M-A 1-2 1-1 1-3 1-6 5-8 0-0 1-1 0-0	FT M-A 3-4 0-0 3-3 0-0 0-0 0-0 0-0 0-0 0-0	Re OR 2 1 0 1 1 0 0 0 0 0 0	bou DR 10 7 0 4 8 3 1 0 2	nds ToT 12 8 0 4 9 4 1 0 2	For PF 3 3 4 1 1 0 0	JIS FD 3 1 6 3 1 1 0 0	TP 12 9 14 7 21 0 3 0 0	AS 0 1 7 2 2 0 1 0 1 3	TO 3 5 2 1 2 1 2 1 0 1 17	ical ST 0 0 2 0 1 0 1 0 1 0 4	Bic BS 1 5 0 1 1 1 0 0 0 8	Is::N ocks BA 1 1 1 1 0 0 0 0 0 0 3	+/- 24 18 16 22 21 0 -2 -4	2 ⁿ	FG% 3PT% FT% d FG% 3PT% FT% 3PT% FT%	11-24 5-11 0-0 14-26 5-10 6-7 25-50 10-21 6-7	45.89 45.59 09 53.89 50.09 85.79 50.09 47.69 85.79
NO. 11 4 0 2 23 25 20 1 Tear	Forest - 66 Name Andrew Carr Efton Reid Kevin Miller Cameron Hildreth Hunter Sallis Zach Keller Parker Friedrichsen Marker Friedrichsen M	GGG	Min 34:15 32:15 37:56 35:11 34:57 11:08 11:56	FG M-A 4-9 4-6 5-10 3-11 8-13 0-0 1-1 0-0 25-50	2-4 (4-1) 3P M-A 1-2 1-1 1-3 1-6 5-8 0-0 1-1 0-0 10-2	FT M-A 3-4 0-0 3-3 0-0 0-0 0-0 0-0 0-0 0-0 0-0	Re OR 2 1 0 1 1 0 0 0 0 0 0	bou DR 10 7 0 4 8 3 1 0 2 35	nds TOT 12 8 0 4 9 4 1 0 2 40	For PF 3 3 4 1 1 0 0 15	uls FD 3 1 6 3 1 1 0 0 1 5	TP 12 9 14 7 21 0 3 0 0 66	AS 0 1 7 2 2 0 1 0 1 0 13 Te	TO 3 5 2 2 1 2 1 0 1 17 echn	ST 0 0 2 0 1 0 1 0 1 0 4 ical	Bic Bic Bic Bic Bic Bic Bic Bic Bic Bic Bic Bic Bic Bic Bic Bic Bic C C C C C C C C	Is::N BA 1 1 1 1 1 0 0 0 0 0 0 0 1 5 ::N	<pre>>>>>>>>>>>>>>>>>>>>>>>>>>>>>>>>>>>></pre>	2 ⁿ	FG% 3PT% FT% d FG% 3PT% FT% 3PT% FT%	11-24 5-11 0-0 14-26 5-10 6-7 25-50 10-21 6-7	45.89 45.59 09 53.89 50.09 85.79 50.09 47.69 85.79
NO. 11 4 23 25 20 1 Tear Tota	Forest - 66 Name Andrew Carr Efton Reid Kevin Miller Cameron Hidreth Hunter Sallis Zach Keller Parker Friedrichsen Marqus Marion n Is UV/	GGG	Min 34:15 32:15 37:56 35:11 34:57 11:08 11:56 02:22 WAK	FG M-A 4-9 4-6 5-10 3-11 8-13 0-0 1-1 0-0 25-50 E	2-4 (4-1) 3P M-A 1-2 1-1 1-3 1-6 5-8 0-0 1-1 0-0 10-2 Points	FT M-A 3-4 0-0 3-3 0-0 0-0 0-0 0-0 0-0 0-0 0-0 0-0	Re OR 2 1 0 1 1 0 0 0 0 0 0	bou DR 10 7 0 4 8 3 1 0 2 35	nds TOT 12 8 0 4 9 4 1 0 2 40 A W	For PF 3 3 4 1 1 0 0 15 AKE	uls FD 3 1 6 3 1 1 0 0 1 5	TP 12 9 14 7 21 0 3 0 0 66	AS 0 1 7 2 2 0 1 0 1 3	TO 3 5 2 1 2 1 0 1 17 Per	ST 0 0 2 0 1 0 1 0 1 0 4 ical	Bic Bic Bic Bic Bic Bic Bic Bic Bic Bic Bic Bic Bic Bic Bic Bic Bic C D D D D D D D D	IS::N BA 1 1 1 1 0 0 0 0 0 0 0 0 0 1 5::N	<pre>>>>>>>>>>>>>>>>>>>>>>>>>>>>>>>>>>>></pre>	2 ⁿ	FG% 3PT% FT% d FG% 3PT% FT% 3PT% FT%	11-24 5-11 0-0 14-26 5-10 6-7 25-50 10-21 6-7	45.89 45.59 09 53.89 50.09 85.79 50.09 47.69 85.79
Vake NO. 11 4 0 2 23 25 20 1 Tear Tota Bigg	Forest - 66 Name Andrew Carr Elton Reid Kevin Millor Cameron Hidreth Hunter Saillis Zach Keller Parker Friedrichsen Marqus Marion n Is	C G G G 0 0 0 0 0 0 1	Min 34:15 32:15 37:56 35:11 34:57 11:08 11:56 02:22 WAK	FG M-A 4-9 4-6 5-10 3-11 8-13 0-0 1-1 0-0 25-50 E 2:26)	2-4 (4-1) 3P M-A 1-2 1-1 1-3 1-6 5-8 0-0 1-1 0-0 10-2	FT M-A 3-4 0-0 3-3 0-0 0-0 0-0 0-0 0-0 0-0 0-0 0-0	Re OR 2 1 0 1 1 0 0 0 0 0 0	bou DR 10 7 0 4 8 3 1 0 2 35	nds TOT 12 8 0 4 9 4 1 0 2 40 A W	For PF 3 3 4 1 1 0 0 15	uls FD 3 1 6 3 1 1 0 0 1 5	TP 12 9 14 7 21 0 3 0 0 66	AS 0 1 7 2 2 0 1 0 1 0 13 Te	TO 3 5 2 2 1 2 1 0 1 17 echn	ST 0 0 2 0 1 0 1 0 1 0 4 ical	Bic Bic Bic Bic Bic Bic Bic Bic Bic Bic Bic Bic Bic Bic Bic Bic Bic C D D D D D D D D	Is::N BA 1 1 1 1 1 0 0 0 0 0 0 0 1 5 ::N	<pre>>>>>>>>>>>>>>>>>>>>>>>>>>>>>>>>>>>></pre>	2 ⁿ	FG% 3PT% FT% d FG% 3PT% FT% 3PT% FT%	11-24 5-11 0-0 14-26 5-10 6-7 25-50 10-21 6-7	45.89 45.59 09 53.89 50.09 85.79 50.09 47.69 85.79

Biggest I	and	a (481 aa aa)	to condio oou	t.	Points from		WAKE	Period b	y Per	iod S	coring
55					Turnovers	16	5		1st	2nd	TOT
Best Sco	ring Run	6(1st 5:50)	9(2nd 17:31)		Paint	10	28		~		17
Lead Cha	nges		0	I	Second Chance	5	5	UVA	21	26	47
Times Tie	d		1	I	Fast Breaks	4	4	WAKE	27	39	66
Time with	Lead	00:00	37:01	Ι	Bench	13	3	WAKE	21	39	00

Game Time: 7:00 PM

							Virg 7/24 J	ginia ohn P	iketbal a Tec aul Jor Men's	ch a les Ar	t Vin ena, i	rgin Chark	ia ottesvi			icials:	Bill Co	wingto	n, Jr., Brian O'Co	Game Du Attenda	me: 7:00 P iration: 1:5 ince: 14,54 y Henderso
irgiı	nia Tech - 57		Red	FG	-7 (2-4) 3P	FT	Po	bou	nde	Fou	ulo					Blo	oko		Shooti	ng By P	ariad
NO.	Name		Min	M-A	M-A	M-A			TOT	PF		TP	AS	то	ST	BS	BA	+/-	1 st FG%	6-22	27.3%
31	Robbie Beran	F	18:39	4-7	2-4	0-0	0	6	6	4	1	10	0	2	0	1	0	-3	3PT%	4-12	33.3%
15	Lynn Kidd	С	16:13	1-3	0-0	0-0	0	2	2	0	0	2	2	1	0	0	0	-8	FT%	2-2	100%
0	Hunter Cattoor	G	38:23	5-10	2-5	0-0	0	4	4	4	3	12	3	1	2	0	0	-6	2 nd FG%	15-32	46.9%
2	MJ Collins	G	33:59	1-3	1-3	0-0	0	1	1	2	0	3	2	0	1	0	0	-3	- 3PT%	7-18	38.9%
3	Sean Pedulla	G	32:47	6-16	4-9	2-2	1	5	6	2	2	18	5	7	0	0	2	-4	FT%	2-2	100%
4	Mekhi Long		08:39	1-3	0-1	0-0	0	2	2	0	0	2	0	0	0	0	0	-3	GM FG%	21-54	38.9%
23	Tyler Nickel		23:57	2-8	2-7	2-2	0	4	4	0	2	8	1	3	0	0	0	-6	3PT%	11-30	36.7%
34	Mylyjael Poteat		20:10	1-3	0-0	0-0	3	2	5	2	3	2	1	1	0	0	0	-3	FT%	4-4	100.0%
10	Brandon Rechsteiner		07:13	0-1	0-1	0-0	0	2	2	0	0	0	0	0	0	0	0	-4	Dead	Ball Reb	ounds: 0, 0
ear	n						0	0	0			0		0							
Tota	ls			21-54	11-30	4-4	4	28	32	14	11	57	14	15	3	1	2	-8			
										-	_		_								
irgiı	nia - 65		Red	cord: 12			B	shar	mda	Fe			Te	echn	ical	Foul		ONE		ng Pu D	viad
Ū				FG	3P	FT M-A			Inds	Fo		ТР	Te AS	1	ical ST	Blo	cks	ONE +/-	Shooti	ng By P	
٩0.	nia - 65 Name	F	Min	FG M-A		FT M-A 6-8	OR	DR	тот	PF	FD		AS	1	ST		cks BA			ng By P 10-30 4-10	33.3%
٩0.	Name Jordan Minor	FG	Min 26:29	FG M-A 5-8	3P M-A 0-0	M-A 6-8	0R			PF 3	FD 4	16	AS 2	TO	ST 2	Blo BS 0	cks BA	+/- 4	Shooti 1 st FG%	10-30	
10 . 22	Name	F G G	Min	FG M-A	3P M-A	M-A	OR	DR 3	тот 5	PF	FD		AS	то	ST	Blo	cks BA	+/-	Shooti 1 st FG% 3PT%	10-30 4-10	33.3% 40.0% 50%
NO . 22 2 4	Name Jordan Minor Reece Beekman Andrew Rohde	G	Min 26:29 37:48	FG M-A 5-8 6-13	3P M-A 0-0 2-3	M-A 6-8 2-3	0R 2 0	DR 3 4	тот 5 4	PF 3 0	FD 4 3	16 16	AS 2 4 3	TO 1 4	ST 2 4	Blo BS 0	Cks BA 1 0	+/- 4 3	Shooti 1 st FG% 3PT% FT%	10-30 4-10 1-2 15-24	33.3% 40.0% 50% 62.5%
NO . 22 2 4 11	Name Jordan Minor Reece Beekman	G	Min 26:29 37:48 24:59	FG M-A 5-8 6-13 0-4	3P M-A 0-0 2-3 0-3	M-A 6-8 2-3 0-0	0R 2 0 0	DR 3 4 2	тот 5 4 2	PF 3 0 1	FD 4 3 1	16 16 0	AS 2 4	TO 1 4 0	ST 2 4 1	Blo BS 0 0 0	Cks BA 1 0 0	+/- 4 3 6	Shooti 1 st FG% 3PT% FT% 2 nd FG%	10-30 4-10 1-2	33.3% 40.0% 50%
NO. 22 2	Name Jordan Minor Reece Beekman Andrew Rohde Isaac McKneely	G G	Min 26:29 37:48 24:59 34:21	FG M-A 5-8 6-13 0-4 3-8	3P M-A 0-0 2-3 0-3 0-2	M-A 6-8 2-3 0-0 2-2	0R 2 0 0 0	DR 3 4 2 2	тот 5 4 2 2	PF 3 0 1	FD 4 3 1	16 16 0 8	AS 2 4 3 3	TO 1 4 0 1	ST 2 4 1	Blo BS 0 0 0 0	Cks BA 1 0 0 0	+/- 4 3 6 7	Shooti 1 st FG% 3PT% FT% 2 nd FG% 3PT%	10-30 4-10 1-2 15-24 0-4	33.3% 40.0% 50% 62.5% 0.0%
NO. 22 2 4 11 13	Name Jordan Minor Reece Beekman Andrew Rohde Isaac McKneely Ryan Dunn	G G	Min 26:29 37:48 24:59 34:21 25:46	FG M-A 5-8 6-13 0-4 3-8 3-4	3P M-A 0-0 2-3 0-3 0-3 0-2 0-0	M-A 6-8 2-3 0-0 2-2 0-0	0R 2 0 0 0 1	DR 3 4 2 2 6	TOT 5 4 2 2 7	PF 3 0 1 1 2	FD 4 3 1 1 2	16 16 0 8 6	AS 2 4 3 0	TO 1 4 0 1 1	ST 2 4 1 1 1	Blo BS 0 0 0 0 1	Cks BA 1 0 0 0 0	+/- 4 3 6 7 3	Shooti 1 st FG% 3PT% FT% 2 nd FG% 3PT% FT%	10-30 4-10 1-2 15-24 0-4 10-14	33.3% 40.0% 50% 62.5% 0.0% 71.4%
NO . 22 4 11 13 1 0	Name Jordan Minor Reece Beekman Andrew Rohde Isaac McKneely Ryan Dunn Dante Harris	G G	Min 26:29 37:48 24:59 34:21 25:46 16:57	FG M-A 5-8 6-13 0-4 3-8 3-4 2-5	3P M-A 0-0 2-3 0-3 0-3 0-2 0-0 0-2	M-A 6-8 2-3 0-0 2-2 0-0 1-3	0R 2 0 0 0 1 0	DR 3 4 2 2 6 2	TOT 5 4 2 2 7 2	PF 3 0 1 1 2 3	FD 4 3 1 1 2 2	16 16 0 8 6 5	AS 2 4 3 0 5	TO 1 4 0 1 1 0 0	ST 2 4 1 1 1 1	Blo BS 0 0 0 0 1 1	Cks BA 1 0 0 0 0 0	+/- 4 3 6 7 3 5	Shooti 1 st FG% 3PT% FT% 2 nd FG% 3PT% FT% GM FG%	10-30 4-10 1-2 15-24 0-4 10-14 25-54	33.3% 40.0% 50% 62.5% 0.0% 71.4% 46.3%
NO. 22 2 4 11 13 1 0 34	Name Jordan Minor Reece Beekman Andrew Rohde Isaac McKneely Ryan Dunn Dante Harris Blake Buchanan	G G	Min 26:29 37:48 24:59 34:21 25:46 16:57 11:22	FG M-A 5-8 6-13 0-4 3-8 3-4 2-5 4-5	3P M-A 0-0 2-3 0-3 0-2 0-0 0-2 0-0	M-A 6-8 2-3 0-0 2-2 0-0 1-3 0-0	0R 2 0 0 0 1 0 1 0	DR 3 4 2 2 6 2 2 2	TOT 5 4 2 2 7 2 3	PF 3 0 1 1 2 3 0	FD 4 3 1 1 2 2 1	16 16 0 8 6 5 8	AS 2 4 3 0 5 1	TO 1 4 0 1 1 0 0	ST 2 4 1 1 1 1 0	Blo BS 0 0 0 0 1 1 0	Cks BA 1 0 0 0 0 0 0 0	+/- 4 3 6 7 3 5 7	Shooti 1 st FG% 3PT% FT% 2 nd FG% 3PT% FT% GM FG% 3PT% FT%	10-30 4-10 1-2 15-24 0-4 10-14 25-54 4-14 11-16	33.3% 40.0% 50% 62.5% 0.0% 71.4% 46.3% 28.6%
NO. 22 2 4 11 13 1 0	Name Jordan Minor Reece Beekman Andrew Rohde Isaac McKneely Ryan Dunn Dante Harris Blake Buchanan Jacob Groves	G G	Min 26:29 37:48 24:59 34:21 25:46 16:57 11:22 14:49	FG M-A 5-8 6-13 0-4 3-8 3-4 2-5 4-5 2-5	3P M-A 0-0 2-3 0-3 0-2 0-0 0-0 0-0 2-4	M-A 6-8 2-3 0-0 2-2 0-0 1-3 0-0 0-0	0R 2 0 0 1 0 1 1 1 1	DR 3 4 2 2 6 2 2 2 2 2	TOT 5 4 2 2 7 2 3 3 1 0	PF 3 0 1 1 2 3 0 1 1 2 3 0 1	FD 4 3 1 1 2 2 1 0	16 16 0 8 6 5 8 6 0 0	AS 2 4 3 0 5 1 0	TO 1 4 0 1 1 1 0 0 0 0 0 0 0 0	ST 2 4 1 1 1 1 0 0	Blo BS 0 0 0 0 1 1 1 0 0	Cks BA 1 0 0 0 0 0 0 0 0 0	+/- 4 3 6 7 3 5 7 2	Shooti 1 st FG% 3PT% FT% 2 nd FG% 3PT% FT% GM FG% 3PT% FT%	10-30 4-10 1-2 15-24 0-4 10-14 25-54 4-14 11-16	33.3% 40.0% 50% 62.5% 0.0% 71.4% 46.3% 28.6% 68.8%
VO. 22 2 4 11 13 1 0 34 35	Name Jordan Minor Reece Beekman Andrew Rohde Isaac McKneely Ryan Dunn Dante Harris Biake Buchanan Jacob Groves Leon Bond III Taine Murray	G G	Min 26:29 37:48 24:59 34:21 25:46 16:57 11:22 14:49 04:54	FG M-A 5-8 6-13 0-4 3-8 3-4 2-5 4-5 2-5 0-1	3P M-A 0-0 2-3 0-3 0-2 0-0 0-2 0-0 0-2 0-0 0-2 0-0 0-2 0-0 0-2 0-0 2-4 0-0	M-A 6-8 2-3 0-0 2-2 0-0 1-3 0-0 0-0 0-0 0-0	0R 2 0 0 1 1 0 1 1 0	DR 3 4 2 2 6 2 2 2 2 1	TOT 5 4 2 7 2 7 2 3 3 3 1	PF 3 0 1 1 2 3 0 1 0 1 0	FD 4 3 1 2 2 1 0 0	16 16 0 8 6 5 8 6 0	AS 2 4 3 0 5 1 0 0	TO 1 4 0 1 1 1 0 0 0 0 0	ST 2 4 1 1 1 1 0 0 0	Blo BS 0 0 0 0 1 1 1 0 0 0	Cks BA 1 0 0 0 0 0 0 0 0 0 0 0	+/- 4 3 6 7 3 5 7 2 6	Shooti 1 st FG% 3PT% FT% 2 nd FG% 3PT% FT% GM FG% 3PT% FT%	10-30 4-10 1-2 15-24 0-4 10-14 25-54 4-14 11-16	33.3% 40.0% 50% 62.5% 0.0% 71.4% 46.3% 28.6% 68.8%

			Points from	VAT	UVA	Period	have D.	mind C	- and man
Biggest lead	4 (45140.04)	to cond to on	i onto nom		0.17	Periou	Dy Pe	stion a	coring
			Turnovers	6	6		1st	2nd	TOT
Best Scoring Run	8(2 nd 13:34)	9(2 nd 16:25)	Paint	20	36				
Lead Changes		3	Second Chance	6	8	VAT	18	39	57
Times Tied		3	Fast Breaks	17	4	UVA	25	40	65
Time with Lead	05:48	31:41	Bench	12	19	UVA	25	40	60

GAME 18 - VIRGINIA 75, GEORGIA TECH 66

Official Basketball Box Score - Final Virginia at Georgia Tech 01/20/24 McCamish Pavilon, Atlanta 2023-24 Men's Basketbal Becord: 13-5 (4-3)

NC44

Game Time: 6:00 PM Game Duration: 1:58 Attendance: 6,380

ne: 12:06 PM

Officials: Bert Smith, Raymie Styons, Jeff Pon

				FG	3P	FT	R	hou	inds	Fo	uls					Blo	ocks		11	Shooti	ng By Pe	riod
NO	Name		Min	M-A	M-A	M-A			тот		FD	TP	AS	то	ST	BS	BA	+/-	II.	1 st FG%	13-26	50.0
22	Jordan Minor	F	24:07	4-5	0-0	3-6	1	1	2	4	3	11	0	1	1	0	0	4	11	3PT%	5-9	55.6
2	Reece Beekman		33:27	7-16	2-6	3-3	0	6	6	1	5	19	11	3	2	0	0	13	н	FT%	2-4	50
4	Andrew Rohde		31:05	2-6	1-3	0-0	0	0	0	2	0	5	4	0	1	0	1	8		ond FG%	16-32	50.0
11	Isaac McKneelv	G	37:30	7-13	6-9	0-0	0	5	5	1	2	20	1	2	0	0	0	10	ľ	3PT%	6-14	42.9
13	Ryan Dunn	G	32:11	4-4	1-1	0-2	5	5	10	2	2	9	2	1	0	3	0	15	Ш	FT%	4-7	57.
0	Blake Buchanan		05:35	0-1	0-0	0-0	0	1	1	0	0	0	0	0	0	0	0	-5	6	GM FG%	29-58	50.
1	Dante Harris		10:48	2-6	0-2	0-0	0	1	1	0	1	4	0	0	0	0	0	-6	Ш	3PT%	11-23	47.8
34	Jacob Groves		12:56	2-5	1-2	0-0	1	0	1	2	0	5	0	1	0	0	1	-4	Ш	FT%	6-11	54.
35	Leon Bond III		09:27	0-1	0-0	0-0	0	0	0	2	0	0	1	0	0	0	0	3	1	Dead	Ball Rebo	unds:
10	Taine Murray		02:54	1-1	0-0	0-0	0	0	0	0	0	2	0	0	0	0	0	7				
							2	1	3			0		1					1			
Tear	11																					
Tota	ls		Be			6-11	9	20	29	14	13	75	19 Te	9 echn	4 ical	3 Foul	2 I s: :N	9 ONE	1			
Tota			Re	cord: 9-	9 (2-5)								Te	echn	ical	Foul	ls::N	ONE	і 1 г	Shooti	na By Pr	riod
Tota	ls		Re			6-11 FT M-A	Re	bou		14 Fo	uls	75 TP	Te	÷	ical	-	ls::N		1 F	Shootin 1 st FG%	ng By Pe 11-25	
Tota	lls gia Tech - 66	F		cord: 9- FG	9 (2-5) 3P	FT	Re	bou	nds	Fo	uls		Te	echn	ical	Foul	ls::N cks	ONE	1 F			44.
Tota Georg	lls gia Tech - 66 Name		Min	cord: 9- FG M-A	9 (2-5) 3P M-A	FT M-A	Re	bou DR	nds TOT	Fo	uls FD	тр	Te	echn TO	ical ST	Foul Blo BS	IS::N CKS BA	ONE +/-	1 F	1 st FG%	11-25	44. 41.
NO.	l is gia Tech - 66 Name Baye Ndongo		Min 28:19	cord: 9- FG M-A 6-7	9 (2-5) 3P M-A 0-0	FT M-A 3-4	Re OR	bou DR 4	nds TOT 5	Fo PF 3	uls FD 2	TP 15	те АS 0	TO 3	ical ST	Blo BS 2	CKS BA 1	•/-	1	1 st FG% 3PT%	11-25 5-12	44. 41. 5
NO. 11	lis gia Tech - 66 Name Baye Ndongo Ebenezer Dowuona	C	Min 28:19 07:12	FG M-A 6-7 0-0	9 (2-5) 3P M-A 0-0 0-0	FT M-A 3-4 0-0	Re 0R 1 0	bou DR 4 0	nds тот 5 0	Fo PF 3 0	uls FD 2 0	TP 15 0	AS 0 0	TO 3 0	ical ST 1 0	Foul Blo BS 2 0	CKS BA 1 0	+/- -10 2	1	1 st FG% 3PT% FT%	11-25 5-12 2-4	44. 41. 5 46.
NO. 11 10 2	ls gla Tech - 66 Name Baye Ndongo Ebenezer Dowuona Naithan George	CG	Min 28:19 07:12 33:09	FG M-A 6-7 0-0 4-8	9 (2-5) 3P M-A 0-0 0-0 1-4	FT M-A 3-4 0-0 6-6	Re 0R 1 0 0	2000 DR 4 0	nds тот 5 0 1	Fo PF 3 0 3	uls FD 2 0 4	TP 15 0 15	AS 0 9	TO 3 3 3	ical ST 1 0 0	Blo BS 2 0 0	cks BA 1 0 0	+/- -10 2 1	1	1 st FG% 3PT% FT% 2 nd FG%	11-25 5-12 2-4 12-26	44. 41. 5 46. 26.
NO. 11 10 2 13	ls Jia Tech - 66 Name Baye Ndongo Ebenezer Dowuona Naithan George Miles Kelly	C G G	Min 28:19 07:12 33:09 30:09	Cord: 9- FG M-A 6-7 0-0 4-8 3-11	9 (2-5) 3P M-A 0-0 0-0 1-4 2-7	FT M-A 3-4 0-0 6-6 0-0	Re or 1 0 0	bou DR 4 0 1 5	nds тот 5 0 1 5	Fo PF 3 0 3 3	uls FD 2 0 4 0	TP 15 0 15 8	AS 0 9 1	TO 3 0 3 2	ical ST 1 0 1	Blo BS 2 0 0 0	cks BA 1 0 1	+/- -10 2 1 -17	1	1 st FG% 3PT% FT% 2 nd FG% 3PT%	11-25 5-12 2-4 12-26 4-15	44. 41. 5 46. 26. 81.
NO. 11 10 2 13 14	Is Jia Tech - 66 Name Baye Ndongo Ebenezer Dowuona Naithan George Miles Kelly Kowacie Reeves Kyle Sturdivant Tyzhaun Claude	C G G	Min 28:19 07:12 33:09 30:09 30:24	Cord: 9- FG M-A 6-7 0-0 4-8 3-11 2-7 3-9 2-2	9 (2-5) 3P M-A 0-0 0-0 1-4 2-7 2-6	FT M-A 3-4 0-0 6-6 0-0 0-0	Re or 1 0 0 1	bou DR 4 0 1 5 2	nds TOT 5 0 1 5 3	Fo PF 3 0 3 3 1	uls FD 2 0 4 0 0	TP 15 0 15 8 6 8 6	AS 0 0 9 1 0	TO 3 0 3 2 3	ical ST 1 0 1 1	Blo BS 2 0 0 0 0	cks BA 1 0 0 1 1	+/- -10 2 1 -17 -15	1	1 st FG% 3PT% FT% 2 nd FG% 3PT% FT%	11-25 5-12 2-4 12-26 4-15 9-11	44. 41. 5 46. 26. 81. 45.
NO. 11 10 2 13 14 1	Is Jia Tech - 66 Name Baye Ndongo Ebenezer Dowuona Naithan George Miles Kelly Kowacie Reeves Kyle Sturdivant	C G G	Min 28:19 07:12 33:09 30:09 30:24 23:37	Cord: 9- FG M-A 6-7 0-0 4-8 3-11 2-7 3-9	9 (2-5) 3P M-A 0-0 0-0 1-4 2-7 2-6 2-6	FT M-A 3-4 0-0 6-6 0-0 0-0 0-0 0-0	Re OR 1 0 0 1 1 1	bou DR 4 0 1 5 2 3	nds ToT 5 0 1 5 3 4	Fo PF 3 0 3 3 1 2	FD 2 0 4 0 0 1	TP 15 0 15 8 6 8	AS 0 0 9 1 0 0	TO 3 0 3 2 3 0	ical ST 1 0 1 1 1	Blo BS 2 0 0 0 0 0 0 0 0	cks BA 1 0 1 1 0	+/- -10 2 1 -17 -15 1	1	1 st FG% 3PT% FT% 2 nd FG% 3PT% FT% GM FG%	11-25 5-12 2-4 12-26 4-15 9-11 23-51	44. 41. 5 46. 26. 81. 45. 33.
NO. 11 10 2 13 14 1 12 3 5	Is Jia Tech - 66 Name Baye Ndongo Ebenezer Dowuona Naithan George Miles Kelly Kowacie Reeves Kyle Sturdivant Tyzhaun Claude Dallan "Deebo" Coleman Tafara Gapare	C G G	Min 28:19 07:12 33:09 30:09 30:24 23:37 22:37 12:58 09:28	Cord: 9- FG M-A 6-7 0-0 4-8 3-11 2-7 3-9 2-2 2-5 1-2	9 (2-5) 3P M-A 0-0 0-0 1-4 2-7 2-6 2-6 0-0 1-2 1-2	FT M-A 3-4 0-0 6-6 0-0 0-0 0-0 0-0 2-3 0-2 0-0	Re OR 1 0 0 1 1 3	bou DR 4 0 1 5 2 3 1	nds TOT 5 0 1 5 3 4 4	Fo PF 3 0 3 3 1 2 1	uls FD 2 0 4 0 0 1 2	TP 15 0 15 8 6 8 6	AS 0 0 9 1 0 0 1	TO 3 0 3 2 3 0 1	ical ST 1 0 1 1 1 1 0	Blo BS 2 0 0 0 0 0 0 0 0 0 0 0 0 0	cks BA 1 0 1 1 1 0 0	+/- -10 2 1 -17 -15 1 -7	1	1 st FG% 3PT% FT% 2 nd FG% 3PT% FT% 3PT% FT%	11-25 5-12 2-4 12-26 4-15 9-11 23-51 9-27	44. 41. 5 46. 26. 81. 45. 33. 73.
NO. 11 10 2 13 14 1 12 3	is pia Tech - 66 Name Baye Ndongo Ebenezer Dowuona Naithan George Miles Kelly Kowacie Reeves Kyle Sturdivant Tyzhaun Claude Dallan "Deebo" Coleman	C G G	Min 28:19 07:12 33:09 30:09 30:24 23:37 22:37 12:58	Cord: 9- FG M-A 6-7 0-0 4-8 3-11 2-7 3-9 2-2 2-5	9 (2-5) 3P M-A 0-0 0-0 1-4 2-7 2-6 2-6 0-0 1-2	FT M-A 3-4 0-0 6-6 0-0 0-0 0-0 2-3 0-2	Re OR 1 0 0 1 1 3 1	bou DR 4 0 1 5 2 3 1 1 1 1 1	nds TOT 5 0 1 5 3 4 4 2 1 1 1	Fo PF 3 0 3 3 1 2 1 0	uls FD 2 0 4 0 0 1 2 3	TP 15 0 15 8 6 8 6 8 6 5 3 0	AS 0 0 9 1 0 1 0 1 0	TO 3 0 3 2 3 0 1 1 0 0	ical ST 1 0 0 1 1 1 1 0 0	Blo BS 2 0 0 0 0 0 0 0 0 0 0 0 0 0	Cks BA 1 0 1 1 0 0 0 0 0 0	+/- -10 2 1 -17 -15 1 -7 4	1	1 st FG% 3PT% FT% 2 nd FG% 3PT% FT% 3PT% FT%	11-25 5-12 2-4 12-26 4-15 9-11 23-51 9-27 11-15	44. 41. 5 46. 26. 81. 45. 33. 73.
NO. 11 10 2 13 14 1 12 3 5	Is Ja Tech - 66 Name Baye Ndongo Ebenezer Dowuona Naithan George Miles Kelly Kowacie Reeves Kyle Sturdivant Tyzhaun Claude Dallan "Deebo" Coleman Tafara Gapare Ibrahima Sacko	C G G	Min 28:19 07:12 33:09 30:09 30:24 23:37 22:37 12:58 09:28	Cord: 9- FG M-A 6-7 0-0 4-8 3-11 2-7 3-9 2-2 2-5 1-2	9 (2-5) 3P M-A 0-0 0-0 1-4 2-7 2-6 2-6 0-0 1-2 1-2	FT M-A 3-4 0-0 6-6 0-0 0-0 0-0 0-0 2-3 0-2 0-0	Re OR 1 0 0 1 1 3 1 0	bou DR 4 0 1 5 2 3 1 1 1	nds TOT 5 0 1 5 3 4 4 2 1	Fo PF 3 0 3 1 2 1 0 0	uls FD 2 0 4 0 4 0 1 2 3 2	TP 15 0 15 8 6 8 6 5 3	AS 0 0 9 1 0 0 1 0 1 0	TO 3 0 3 2 3 0 1 1 1 0	ical ST 1 0 1 1 1 1 0 0 0 0 0	Bio BS 2 0 0 0 0 0 0 0 0 0 0 0 0 0 0 0 0	cks BA 1 0 0 1 1 1 0 0 0 0 0	+/- -10 2 1 -17 -15 1 -7 4 -3	1	I st FG% 3PT% FT% 2 nd FG% 3PT% FT% 3PT% FT%	11-25 5-12 2-4 12-26 4-15 9-11 23-51 9-27 11-15	44.0 41.1 50 46.1 81.8 45.1 33.3 73.3

	UVA	GaTech	Points from	111/4	GaTech		_		
Biggest lead	15 (2 nd 7:45)	11 (1 st 0.51)		-		Period by			
	,	()	runiovera	21	9		1st	2nd	TOT
Best Scoring Run	17(2 nd 18:10)	9(2 nd 1:39)	Paint	34	18	UVA	33	42	75
Lead Changes	1		Second Chance	11	6	UVA	33	42	/5
Times Tied	1		Fast Breaks	9	4	GaTech	29	37	66
Time with Lead	20:34	17:31	Bench	11	22	Galech	29	3/	00

NC	244)	GAI						Offici 1 24/24 -	al Basi NC S John Pa	ketba tate tul Jo	all Box at Vi	Score - rginia na, Cha	Final a								Game D	ime: 7:00 F uration: 2: ance: 13,9
	R							Virgi	nia vs M	AC St	ate Men	's Baske	stball				Off	icials:	Ted V	alentine, Le	e Cassel	, Keith Kimb
NC St	ate - 53		1	Rec	ord: 13 FG	-6 (5-3) 3P	FT	Del	oun	4	Foul					Die	cks			Shootii		
NO	Name		м	in l	M-A	3P M-A	M-A	-		OT OT	PF FI	TP	AS	то	ST	BIO	RA	+/-		t FG%	6-24	25.0%
30	D.J. Burns Jr.	F			5-12	0-0	1-2	1		3	2 1	-	1	2	2	2	1	2	1.	3PT%	0-24	25.0%
0	DJ Horne				3-12	3-7	0-0	0		2	3 2		2	2	2	2	0	2		3P1% FT%	3-4	0.0%
		-			2-6	-	~ ~				2 0				0	2	0					
1	Jayden Taylor					0-1	0-0	1	-	4			1	0				-12	2 ⁿ	d FG%	14-30	46.7%
11	Dennis Parker				0-2	0-1	0-0	1		4	1 0		0	2	1	0	0	-5 8		3PT%	2-6	33.3%
14	Casey Morsell						2-2	-		- 1			2	2	-	1	-	-		FT%	2-2	100%
12	Michael O'Con		28		4-6	0-1	2-2	1		4	2 2		1	0	1	1	0	-8	:0	TFG%	2-9	22.2%
23	Mohamed Diar		20		2-4	0-0	0-0	0		8	1 0		0	0	1	0	2	0		3PT%	2-5	40.0%
34	Ben Middlebro	oks	17:		1-4	0-0	0-0	2		3	2 1		0	0	0	0	2	-8		FT%	0-0	0%
10	Breon Pass		02		0-1	0-1	0-0	0	-	0	0 0		0	0	0	0	0	-5	GI	MFG%	22-63	34.9%
2	Kam Woods		04		0-1	0-0	0-0	0		0	0 0		0	0	0	0	1	-10		3PT%	4-14	28.6%
4	LJ Thomas		02	:43	0-1	0-0	0-0	0		1	0 0		0	0	1	0	1	5		FT%	5-6	83.3%
Tear	n							1	0	1		0		1						Dead	Ball Reb	ounds: 1, 0
	-				22-63	4-14		7	25 3	32	16 8	53	7 T	9 echr	10 nical	7 Fou	9 Is: :N	-6 ONE				
	ls iia - 59			Rec	22-63				25 3		16 8	s	т	echr	nical	Fou		ONE		Shooti	na Bv P	eriod
/irgir	-		м		ord: 14	-5 (5-3)		Re		nds		S TP				Fou	ls::N		15	Shootii	ng By P 12-34	eriod 35.3%
/irgir	ia - 59	F		in	ord: 14 FG	-5 (5-3) 3P	FT	Re	bour	nds	Foul	s D TP	т	echr	nical	Fou Blo	ls::N	ONE	1 ⁵			
/irgir NO.	iia - 59 Name		30:	in 22	FG M-A	-5 (5-3) 3P M-A	FT M-A	Re	boun DR 1	nds TOT	Foul PF F	s D TP	T AS	TO	nical ST	Fou Blo BS	IS::N	ONE +/-	1 ⁵	t FG%	12-34	35.3%
/irgir NO.	ia - 59 Name Jordan Minor	an G	30: 39:	in 22 46	FG M-A 5-9	-5 (5-3) 3P M-A 0-0	FT M-A 0-2	Re OR 6	boun DR 1 3	nds TOT 9	Foul PF F	s D 1 10 7 11	т АS 0	TO 1	ST 1	Fou Blo BS	Is::N cks BA 1	ONE +/-	ľ	t FG% 3PT%	12-34 2-11	35.3% 18.2%
/irgir NO. 22 2	ia - 59 Name Jordan Minor Reece Beekma	an G 9 G	30: 39: 311:	in 22 46 55	FG M-A 5-9 4-12	-5 (5-3) 3P M-A 0-0 0-1	FT M-A 0-2 3-5	Re OR 6	boun DR 1 3 2	nds ToT 9 4	Foul PF F 2	s TP 1 10 7 11 1 0	T AS 0 6	TO 1 3	ST 1 3	Fou Blo BS 1 1	Is::N BA 1 2	+/- 1 12	ľ	FG% 3PT% FT%	12-34 2-11 1-3 9-27	35.3% 18.2% 33.3% 33.3%
/irgir NO. 22 2 4	ia - 59 Name Jordan Minor Reece Beekma Andrew Rohde	an G 9 G	30: 39: 39: 30: 30: 30: 30: 30: 30: 30: 30: 30: 30	in 22 46 55 57	FG M-A 5-9 4-12 0-2	-5 (5-3) 3P M-A 0-0 0-1 0-2	FT M-A 0-2 3-5 0-0	Re 0R 6 2 0	boun DR 1 3 2 1 2	nds TOT 9 4 1	Foul PF F 2 1 1 1	s D TP 1 10 7 11 1 0 1 10	AS 0 6 0	TO 1 3 2	ST 1 3 0	Blo BS 1 1 0	Is::N BA 1 2 0	+/- 1 12 -5	ľ	fG% 3PT% FT%	12-34 2-11 1-3	35.3% 18.2% 33.3%
/irgir NO. 22 2 4 11	ia - 59 Name Jordan Minor Reece Beekma Andrew Rohde Isaac McKneel	an G G Iy G G	30: 39: 39: 30: 30: 30: 30: 30: 30: 30: 30: 30: 30	in 22 46 55 57 30	FG M-A 5-9 4-12 0-2 4-16	-5 (5-3) 3P M-A 0-0 0-1 0-2 2-9	FT M-A 0-2 3-5 0-0 0-0	Re 0R 6 2 0	boun DR 1 3 2 1 2	ids тот 9 4 1 2	Foul PF F 2 1 1 1 1 1 0 1	s D TP 1 10 7 11 1 0 1 10 1 10	T AS 0 6 0 2	TO 1 3 2 3	ST 1 3 0 0	Fou BIO BS 1 1 0 0	Is::N BA 1 2 0 2	+/- 1 12 -5 5	2 ^{rr}	FG% 3PT% FT% FG% 3PT% FT%	12-34 2-11 1-3 9-27 1-5 1-1	35.3% 18.2% 33.3% 33.3% 20.0% 100%
/irgir NO. 22 2 4 11 13	ia - 59 Name Jordan Minor Reece Beekma Andrew Rohde Isaac McKneel Ryan Dunn	an G G Iy G G	30: 39: 311: 341: 35:	in 22 46 55 57 30 07	FG M-A 5-9 4-12 0-2 4-16 6-10	-5 (5-3) 3P M-A 0-0 0-1 0-2 2-9 0-1	FT M-A 0-2 3-5 0-0 0-0 1-2	Re 0R 6 2 0 0 4	boun DR 1 3 2 1 2 8	nds rot 9 4 1 2 12	Foul PF F 1 1 1 1 1 1 1 1 1 1	s D TP 1 10 1	T AS 0 6 0 2 1 0	TO 1 3 2 3 1	ST 1 3 0 0 0	Fou Blo BS 1 1 0 0 6	Is::N BA 1 2 0 2 0	+/- 1 12 -5 5 14	2 ^{rr}	* FG% 3PT% FT% * FG% 3PT% FT% TFG%	12-34 2-11 1-3 9-27 1-5 1-1 3-4	35.3% 18.2% 33.3% 20.0% 100% 75.0%
/irgir 22 2 4 11 13 0 1	iia - 59 Name Jordan Minor Reece Beekma Andrew Rohde Isaac McKneel Ryan Dunn Blake Buchana Dante Harris	an G G Iy G G	30: 339: 34 39: 34 11: 34 41: 34 35: 14: 19:	in 22 46 55 57 30 07 30	FG M-A 5-9 4-12 0-2 4-16 6-10 2-5 0-5	-5 (5-3) 3P M-A 0-0 0-1 0-2 2-9 0-1 0-0 0-1	FT M-A 0-2 3-5 0-0 0-0 1-2 0-0 0-0	Re OR 6 2 0 0 4 3 0	boun 3 2 1 2 8 5 3	1 1 1 12 12 8 3	Foul PF F 1 1 1 1 1 1 1 2 2 1	s D TP 1 10 7 11 1 0 1 10 1 10 1 13 2 4 1 0	T AS 0 6 0 2 1 0 2	TO 1 3 2 3 1 0 1	ST 1 3 0 0 0 0 0 0	Fou BS 1 1 0 0 6 1 0	Is::N BA 1 2 0 2 0 1 1	+/- 1 12 -5 5 14 4 -11	2 ^{rr}	FG% 3PT% FT% 4 FG% 3PT% FT% 5 FG% 3PT%	12-34 2-11 1-3 9-27 1-5 1-1 3-4 1-1	35.3% 18.2% 33.3% 33.3% 20.0% 100% 75.0% 100.0%
/irgir 22 2 4 11 13 0 1 34	ia - 59 Jordan Minor Reece Beekmi Andrew Rohde Isaac McKneel Ryan Dunn Blake Buchana Dante Harris Jacob Groves	an G G Iy G G	30: 39: 311: 341: 35: 14: 19: 09:	in 22 46 55 57 30 07 30 57	FG M-A 5-9 4-12 0-2 4-16 6-10 2-5 0-5 0-1	-5 (5-3) 3P M-A 0-0 0-1 0-2 2-9 0-1 0-0 0-1 0-1 0-1	FT M-A 0-2 3-5 0-0 0-0 1-2 0-0 0-0 0-0 0-0	Re OR 6 2 0 4 3 0 0 0	boun DR 2 1 2 8 5 3 1	12 12 12 12 12 12 12 12 12	Foul PF F 1 1 1 1 1 2 2 1 0 0	s b TP 1 10 7 11 1 0 1 10 1 10 1 10 1 10 1 10 1 10 1 0 1	T AS 0 6 0 2 1 0 2 1	TO 1 3 2 3 1 0 1 0	ST 1 3 0 0 0 0 0 0 0 0 0 0 0 0 0	Blo BS 1 1 0 0 6 1 0 0 0	Is::N BA 1 2 0 2 0 1 1 0	+/- 1 12 -5 5 14 4 -11 -8	2" :0	* FG% 3PT% FT% * FG% 3PT% FT% 3PT% FT%	12-34 2-11 1-3 9-27 1-5 1-1 3-4 1-1 5-9	35.3% 18.2% 33.3% 20.0% 100% 75.0% 100.0% 55.6%
/irgir 22 2 4 11 13 0 1 34 35	ia - 59 Name Jordan Minor Reece Beekma Andrew Rohde Isaac McKneel Ryan Dunn Blake Buchana Dante Harris Jacob Groves Leon Bond III	an G G Iy G G	30: 39: 311: 341: 35: 14: 19: 09: 03:	in 22 46 55 57 30 07 30 57 19	FG M-A 5-9 4-12 0-2 4-16 6-10 2-5 0-5 0-1 0-1	-5 (5-3) 3P M-A 0-0 0-1 0-2 2-9 0-1 0-0 0-1 0-1 0-1 0-0	FT M-A 0-2 3-5 0-0 0-0 1-2 0-0 0-0 0-0 0-0 0-0	Re 0R 2 0 0 4 3 0 0 0 0 0	boun 3 2 1 2 8 5 3 1 2 2 8 5 3 1 2	nds TOT 9 4 1 2 12 8 3 1 2	Foul PF F 1 1 1 1 1 2 2 1 1 2 2 1 0 0 0 0	s D TP 1 10 7 11 10 1 10 1 10 1 10 10 10 1	AS 0 6 0 2 1 0 2 1 0 2	TO 1 3 2 3 1 0 1 0 2	ST 1 3 0 0 0 0 0 0 0 0 0 0 0 0 0	Fou BIO BS 1 1 0 0 6 1 0 0 0 0	Is::N BA 1 2 0 2 0 1 1 0 0 0	+/- 1 12 -5 5 14 4 -11 -8 -1	2" :0	* FG% 3PT% FT% d FG% 3PT% FT% 3PT% FT% M FG%	12-34 2-11 1-3 9-27 1-5 1-1 3-4 1-1 5-9 24-65	35.3% 18.2% 33.3% 20.0% 100% 75.0% 100.0% 55.6% 36.9%
/irgir NO. 22 2 4 11 13 0 1 34 35 10	ia - 59 Name Jordan Minor Reece Beekma Andrew Rohde Isaac McKneel Ryan Dunn Blake Buchana Dante Harris Jacob Groves Leon Bond III Taine Murray	an G G Iy G G	30: 39: 311: 341: 35: 14: 19: 09:	in 22 46 55 57 30 07 30 57 19	FG M-A 5-9 4-12 0-2 4-16 6-10 2-5 0-5 0-1	-5 (5-3) 3P M-A 0-0 0-1 0-2 2-9 0-1 0-0 0-1 0-1 0-1	FT M-A 0-2 3-5 0-0 0-0 1-2 0-0 0-0 0-0 0-0	Re or 2 0 0 4 3 0 0 0 0 0 0 0 0 0	DR 3 2 1 2 8 5 3 1 2 2 2 2 2	nds TOT 9 4 1 2 12 8 3 1 2 2	Foul PF F 1 1 1 1 1 2 2 1 1 2 2 1 0 0 0 0	s p 1 10 7 11 1 0 1 10 1 10 1 10 1 10 1 10	T AS 0 6 0 2 1 0 2 1	TO 1 3 2 3 1 0 1 0 2 0	ST 1 3 0 0 0 0 0 0 0 0 0 0 0 0 0	Blo BS 1 1 0 0 6 1 0 0 0	Is::N BA 1 2 0 2 0 1 1 0	+/- 1 12 -5 5 14 4 -11 -8	2" :0	* FG% 3PT% FT% * FG% 3PT% FT% 3PT% FT%	12-34 2-11 1-3 9-27 1-5 1-1 3-4 1-1 5-9	35.3% 18.2% 33.3% 20.0% 100% 75.0% 100.0% 55.6%
Virgin NO. 22 2 4 11 13 0 1 34 35 10 Tear	Name Jordan Minor Reece Beekma Isaac McKneel Ryan Dunn Blake Buchana Dante Harris Jacob Groves Leon Bond III Taine Murray	an G G Iy G G	30: 39: 311: 341: 35: 14: 19: 09: 03:	in 22 46 55 57 30 07 30 57 19 37	FG M-A 5-9 4-12 0-2 4-16 6-10 2-5 0-5 0-1 0-1 3-4	-5 (5-3) 3P M-A 0-0 0-1 0-2 2-9 0-1 0-0 0-1 0-1 0-0 2-2	FT M-A 0-2 3-5 0-0 0-0 1-2 0-0 0-0 0-0 0-0 0-0 3-4	Re 0R 6 2 0 4 3 0 0 0 0 5	DR 1 3 2 1 2 8 5 3 1 2 2 5	nds ror 9 4 1 2 12 8 3 1 2 2 10	Foul PF F 1 1 1 1 1 2 2 1 0 0 0 0 0 0	s p 1 10 7 11 1 0 1 10 1 10 1 10 1 10 1 10	AS 0 6 0 2 1 0 2 1 0 2 1	TO 1 3 2 3 1 0 1 0 2 0 2	ST 1 3 0 0 0 0 0 0 0 0 0 0 0 0 0	Blo BS 1 1 0 0 6 1 0 0 0 0 0 0	Is::N BA 1 2 0 2 0 1 1 0 0 0 0	ONE +/- 1 12 -5 5 14 4 -11 -8 -1 19	2" :0	FG% SPT% FT% SPT% FT% SPT% FT% SPT% FT%	12-34 2-11 1-3 9-27 1-5 1-1 3-4 1-1 5-9 24-65 4-17 7-13	35.3% 18.2% 33.3% 20.0% 100% 75.0% 100.0% 55.6% 36.9% 23.5% 53.8%
/irgir NO. 22 2 4 11 13 0 1 34 35 10	Name Jordan Minor Reece Beekma Isaac McKneel Ryan Dunn Blake Buchana Dante Harris Jacob Groves Leon Bond III Taine Murray	an G G Iy G G	30: 39: 311: 341: 35: 14: 19: 09: 03:	in 22 46 55 57 30 07 30 57 19 37	FG M-A 5-9 4-12 0-2 4-16 6-10 2-5 0-5 0-1 0-1	-5 (5-3) 3P M-A 0-0 0-1 0-2 2-9 0-1 0-0 0-1 0-1 0-1 0-0	FT M-A 0-2 3-5 0-0 0-0 1-2 0-0 0-0 0-0 0-0 0-0	Re 0R 6 2 0 4 3 0 0 0 0 5	DR 1 3 2 1 2 8 5 3 1 2 2 5	nds TOT 9 4 1 2 12 8 3 1 2 2	Foul PF F 1 1 1 1 1 2 2 1 1 2 2 1 0 0 0 0	s p 1 10 7 11 1 0 1 10 1 10 1 10 1 10 1 10	AS 0 6 0 2 1 0 2 1 0 2 1 0 1 1 3	TO 1 3 2 3 1 0 1 0 2 0 2 15	ST 1 3 0 0 0 0 0 0 0 0 0 0 0 0 0	Blo BS 1 1 0 0 0 0 0 0 0 9	Is::N BA 1 2 0 2 0 1 1 0 0 1 1 0 0 0 7	+/- 1 12 -5 5 14 4 -11 -8 -1	2" :0	FG% SPT% FT% SPT% FT% SPT% FT% SPT% FT%	12-34 2-11 1-3 9-27 1-5 1-1 3-4 1-1 5-9 24-65 4-17 7-13	35.3% 18.2% 33.3% 20.0% 100% 75.0% 100.0% 55.6% 36.9% 23.5% 53.8%
Virgin NO. 22 2 4 11 13 0 1 34 35 10 Tear	Name Jordan Minor Reece Beekma Isaac McKneel Ryan Dunn Blake Buchana Dante Harris Jacob Groves Leon Bond III Taine Murray	an G G Iy G G	30: 339: 311: 341: 35: 14: 19: 09: 03: 18:	in 22 46 55 57 30 07 30 57 19 37	FG MA 5-9 4-12 0-2 4-16 6-10 2-5 0-5 0-1 0-1 3-4 24-65	-5 (5-3) 3P M-A 0-0 0-1 0-2 2-9 0-1 0-0 0-1 0-1 0-1 0-1 0-1 0-1	FT M-A 0-2 3-5 0-0 0-0 1-2 0-0 0-0 0-0 0-0 0-0 3-4 7-13	Re or 0 0 4 3 0 0 0 0 5 20	boun 3 2 1 2 8 5 3 1 2 2 5 34	nds TOT 9 4 1 2 12 8 3 1 2 2 10 54	Foul PF F 2 1 1 1 2 2 0 0 0 0 0 0 0 2 2 0 0 0 0 2 0 0 0 0 2 0 0 0 0 2 0	s D TP 1 10 1 10 1 10 1 10 1 10 1 10 1 10 1 10 1 10 1 10 1 10 1 10 1 10 1 10 1 10 1 10 1 10 1 10 1 10 1 10 1 10 1 10 1 10 1 13 2 4 1 0 0 0 0 0 0 2 111 13 2 4 10 0 0 0 0 0 0 0 	T 0 6 0 2 1 0 2 1 0 1 1 1 3 T	TO 1 3 2 3 1 0 1 0 2 0 2 15 echr	ST 1 3 0 0 0 0 0 0 0 0 0 0 0 0 0 0 4 1 1 3 0 0 0 0 0 0 0 0 0 0 0 0 0 0 0 0 0	Blo BS 1 1 0 6 1 0 0 0 0 9 Fou	IS::N BA 1 2 0 2 0 1 1 0 0 0 1 1 0 0 0 7 7 IS::N	ONE +/- 1 12 -5 5 14 4 -11 -8 -1 19 6	2" :0	FG% SPT% FT% SPT% FT% SPT% FT% SPT% FT%	12-34 2-11 1-3 9-27 1-5 1-1 3-4 1-1 5-9 24-65 4-17 7-13	35.3% 18.2% 33.3% 20.0% 100% 75.0% 100.0% 55.6% 36.9% 23.5% 53.8%
/irgir NO. 22 2 4 11 13 0 1 34 35 10 Tear Tota	Name Jordan Minor Reece Beekm Andrew Rohde Isaac McKneel Isaac McKneel Ryan Dunn Blake Buchana Dante Harris Jacob Groves Leon Bond III Taine Murray n Is	an G by G an R NCS	30: 339: 3411: 341: 35: 14: 19: 09: 03: 18: 18:	in 22 46 55 57 30 07 30 57 19 37	FG M-A 5-9 4-12 0-2 4-16 6-10 2-5 0-1 0-1 3-4 24-65	-5 (5-3) 3P M-A 0-0 0-1 0-2 2-9 0-1 0-0 0-1 0-0 0-1 0-1 0-0 2-2 4-17 Point	FT M-A 0-2 3-5 0-0 0-0 0-0 0-0 0-0 0-0 0-0 0-0 3-4 7-13	Re OR 2 0 0 4 3 0 0 0 5 20 m	boun DR 3 2 1 2 8 5 3 1 2 5 34 NC	nds TOT 9 4 1 2 12 8 3 1 2 10 54 S	Foul PF F 2 1 1 1 2 2 1 2 2 0 0 0 0 0 0 0 2 2 2 0 0 0 0	s p 1 10 7 11 1 0 1 10 1 10 1 10 1 10 1 10	T AS 0 6 0 2 1 0 2 1 0 1 1 13 T od by	TO 1 3 2 3 1 0 1 0 2 0 2 15 echr	ST 1 3 0 0 0 0 0 0 0 0 0 0 0 0 0	Fou BIO BS 1 1 0 0 6 1 0 0 0 0 0 9 Fou Scor	IS::N BA 1 2 0 2 0 1 1 0 0 1 1 0 0 0 1 1 1 0 0 0 1 1 1 0 0 0 1 1 1 0 0 1 1 1 0 1 1 0 0 1 1 1 0 0 0 1 1 1 0 0 0 0 1 1 1 0 0 0 0 1 1 1 0 0 0 0 0 1 1 1 0 0 0 0 0 1 1 1 0 0 0 0 0 1 1 1 0 0 0 0 0 0 1 1 1 0 0 0 0 0 0 1 1 1 0 0 0 0 0 0 0 1 1 1 0 0 0 0 0 0 0 0 0 0 0 0 0	ONE +/- 1 12 -5 5 14 4 -11 -8 -1 19 6	2" :0	FG% SPT% FT% SPT% FT% SPT% FT% SPT% FT%	12-34 2-11 1-3 9-27 1-5 1-1 3-4 1-1 5-9 24-65 4-17 7-13	35.3% 18.2% 33.3% 20.0% 100% 75.0% 100.0% 55.6% 36.9% 23.5% 53.8%
/irgir NO. 22 4 11 13 0 1 34 35 10 Tear Tota Bigg	ia - 59 Name Jordan Minor Reece Beekm: Andrew Rohde Isaac McKneel Ryan Dunn Blake Buchana Dante Harris Jacob Groves Jacob Groves Jacob Groves Leon Bond III Taine Murray n Ester State	an G b G ly G an <u>NCS</u> 4 (1 st 18:10)	30: 339: 339: 3411: 35: 14: 19: 09: 03: 18: 14: 14: 14: 19: 09: 03: 18: 14: 14: 14: 14: 14: 14: 14: 14	in 22 46 55 57 30 07 30 57 19 37 JVA	FG M-A 5-9 4-12 0-2 4-16 6-10 2-5 0-1 0-1 3-4 24-65 4:53)	-5 (5-3) 3P M-A 0-0 0-1 0-2 2-9 0-1 0-0 0-1 0-1 0-1 0-1 0-1 0-1	FT M-A 0-2 3-5 0-0 0-0 0-0 0-0 0-0 0-0 0-0 0-0 3-4 7-13 s fro	Re OR 2 0 0 4 3 0 0 0 5 20 m	boun 3 2 1 2 8 5 3 1 2 5 34 NC	ads TOT 9 4 1 2 12 8 3 1 2 2 10 54 S I	Foul PF F 2 1 1 1 2 2 0 0 0 0 0 0 8 1 2 2 0 0 0 0 0 2 1 2 2 1 1 1 2 1 1 1 2 1 1 1 1	s D TP 1 10 1 10 1 10 1 10 1 10 1 10 1 10 1 10 1 10 1 10 1 10 1 10 1 10 1 10 1 10 1 10 1 10 1 10 1 10 1 10 1 10 1 10 1 10 1 13 2 4 1 0 0 0 0 0 0 2 111 13 2 4 10 0 0 0 0 0 0 0 	T 0 6 0 2 1 0 2 1 0 1 1 1 3 T	TO 1 3 2 3 1 0 1 0 2 15 echr	ST 1 3 0 0 0 0 0 0 0 0 0 0 0 0 0	Fou BIO BS 1 1 0 0 6 1 0 0 0 0 0 9 Fou Scor	IS::N BA 1 2 0 2 0 1 1 0 0 0 1 1 0 0 0 7 7 IS::N	ONE +/- 1 12 -5 5 14 4 -11 -8 -1 19 6	2" :0	FG% SPT% FT% SPT% FT% SPT% FT% SPT% FT%	12-34 2-11 1-3 9-27 1-5 1-1 3-4 1-1 5-9 24-65 4-17 7-13	35.3% 18.2% 33.3% 20.0% 100% 75.0% 100.0% 55.6% 36.9% 23.5% 53.8%
/irgir NO. 22 2 4 11 13 0 1 34 35 10 Tear Tota Bigg	ia - 59 Name Jordan Minor Recce Beekm Andrew Rohde Isaac McKnee Ryan Dunn Blake Buchana Dunne Harris Jacob Groves Leon Bond III Taine Murray n Is sceit lead / Scoring Run	an G b G ly G an NCS 4 (1 st 18:10) 9(2 nd 4:27)	30: 339: 339: 311: 341: 35: 14: 19: 09: 03: 18: 14: 11: 14: 19: 09: 14: 14: 19: 09: 14: 14: 11: 14: 14: 14: 14: 14	in 22 46 55 57 30 07 30 57 19 37	FG M-A 5-9 4-12 0-2 4-16 6-10 2-5 0-1 0-1 3-4 24-65 4:53)	-5 (5-3) 3P M-A 0-0 0-1 0-2 2-9 0-1 0-0 0-1 0-1 0-1 0-1 0-1 0-1 0-1 0-2 2-2 4-17 Point Turn Paint	FT M-A 0-2 3-5 0-0 0-0 0-0 0-0 0-0 0-0 0-0 0-0 3-4 7-13	Re OR 2 0 0 4 3 0 0 0 0 5 20 m	boun 3 2 1 2 8 5 3 1 2 2 5 34	nds TOT 9 4 1 2 12 8 3 1 2 2 10 54 CS I 4 0	Foul PF F 2 1 1 1 2 - 0 0 0 0 0 0 0 1 2 - 0 0 0 0 1 2 - 0 0 0 0 1 2 - 0 0 0 0 1 - 1 - 1 - - - - - - - - - - - - -	s D TP 1 10 1 10 1 10 1 10 1 10 1 10 1 10 1 10 1 10 1 10 1 10 1 10 1 10 1 10 1 10 1 10 1 10 1 10 1 10 1 10 1 10 1 10 1 10 1 13 2 4 1 0 0 0 0 0 0 2 111 13 2 4 10 0 0 0 0 0 0 0 	T AS 0 6 0 2 1 0 2 1 0 2 1 1 0 1 1 3 T 0 d by 1 1 st	TO 1 3 2 3 1 0 1 0 2 0 2 15 echr	ST 1 3 0 0 0 0 0 0 0 0 0 0 0 0 0	Fou BIO BS 1 1 0 0 6 1 0 0 0 0 9 Fou Scor 1 1	IS::N BA 1 2 0 2 0 1 1 0 0 1 1 0 0 0 1 1 1 0 0 0 1 1 1 0 0 0 1 1 1 0 0 1 1 1 0 1 0 1 1 0 0 0 1 1 1 0 0 0 0 1 1 1 0 0 0 0 0 1 1 1 0 0 0 0 0 1 1 1 0 0 0 0 0 1 1 1 0 0 0 0 0 1 1 1 0 0 0 0 0 0 1 1 1 0 0 0 0 0 0 1 1 1 0 0 0 0 0 0 0 0 0 0 0 0 0	ONE +/- 1 12 -5 5 14 4 -11 -8 -1 19 6	2" :0	FG% SPT% FT% SPT% FT% SPT% FT% SPT% FT%	12-34 2-11 1-3 9-27 1-5 1-1 3-4 1-1 5-9 24-65 4-17 7-13	35.3% 18.2% 33.3% 20.0% 100% 75.0% 100.0% 55.6% 36.9% 23.5% 53.8%
NO. 22 2 4 11 13 0 1 34 35 10 Tear Tota Bigg Best Leac	ia - 59 Name Jordan Minor Reece Beekm: Andrew Rohde Isaac McKneel Ryan Dunn Blake Buchana Dante Harris Jacob Groves Jacob Groves Jacob Groves Leon Bond III Taine Murray n Ester State	an G b G ly G an <u>NCS</u> 4 (1 st 18:10) 9(2 nd 4:27)	30: 339: 339: 3411: 35: 14: 19: 09: 03: 18: 14: 14: 14: 19: 09: 03: 18: 14: 14: 14: 14: 14: 14: 14: 14	in 22 46 55 57 30 07 30 57 19 37 JVA	FG M-A 5-9 4-12 0-2 4-16 6-10 2-5 0-1 0-1 3-4 24-65 4:53)	-5 (5-3) 3P M-A 0-0 0-1 0-2 2-9 0-1 0-0 0-1 0-1 0-1 0-1 0-1 0-1	FT M-A 0-2 3-5 0-0 0-0 0-0 0-0 0-0 0-0 0-0 0-0 3-4 7-13 7-13	Re OR 2 0 4 3 0 0 0 0 0 5 20 m hance	boun 3 2 1 2 8 5 3 1 2 2 5 34	ads TOT 9 4 1 2 12 8 3 1 2 2 10 54 CS I 4 0 5 CS I 5 CS I 5 CS I C C C C C C C C	Foul PF F 2 1 1 1 2 2 0 0 0 0 0 0 8 1 2 2 0 0 0 0 0 2 1 2 2 1 1 1 2 1 1 1 2 1 1 1 1	S TP 1 10 7 11 0 100 1 100 1 100 2 4 0 0 2 111 0 0 0 0 0 6 59	T AS 0 6 0 2 1 0 2 1 0 1 1 0 1 1 1 3 T T od by 1 st 1 5	TO 1 3 2 3 1 0 1 0 2 15 echr Per 2nd	ST 1 3 0 0 0 0 0 0 0 0 0 0 0 0 0	Fou BIO BS 1 1 0 0 6 1 0 0 0 0 9 Fou Scor 1 1	IS::N BA 1 2 0 2 0 1 1 0 0 0 1 1 0 0 0 7 IS::N IS::N	ONE +/- 1 12 -5 5 14 4 -11 -8 -1 19 6	2" :0	FG% SPT% FT% SPT% FT% SPT% FT% SPT% FT%	12-34 2-11 1-3 9-27 1-5 1-1 3-4 1-1 5-9 24-65 4-17 7-13	35.3% 18.2% 33.3% 20.0% 100% 75.0% 100.0% 55.6% 36.9% 23.5%

GAME 20 - VIRGINIA 69, LOUISVILLE 52	
Official Basketball Box Score - Final	Game Ti

									nia a												ance: 11,38
NC	744						01/2		-24 Me				/110								
<u> </u>																	Of	ficials:	Jamie Luckie, /	A.J. Desai,	Jerry Hea
irgi	nia - 69		Re	cord: 15	5-5 (6-3)															
				FG	3P	FT	Re	bou	nds	Fo	uls	ΤР	AS	то	ST	Blo	cks		Shooti	ing By Pe	eriod
NO.	Name		Min	M-A	M-A	M-A	OR	DR	тот	PF	FD	IP	AS	10	51	BS	BA	+/-	1 st FG%	16-28	57.1%
22	Jordan Minor	F	09:44	2-4	0-0	0-0	0	4	4	4	0	4	0	1	0	0	0	5	3PT%	4-9	44.49
2	Reece Beekman	G	30:15	3-9	0-3	3-4	0	0	0	2	6	9	9	2	5	1	1	31	FT%	5-6	83.3%
4	Andrew Rohde	G	28:28	2-6	2-4	1-2	0	2	2	0	1	7	4	4	3	0	0	13	2nd FG%	11-26	42.3%
11	Isaac McKneely	G	30:15	3-8	3-4	0-0	0	2	2	3	1	9	1	1	1	0	1	25	3PT%	4-8	50.0%
13	Ryan Dunn	G	29:20	8-10	0-0	3-4	2	9	11	1	2	19	1	1	0	2	0	27	FT%	2-4	50%
0	Blake Buchanan		13:50	2-2	0-0	0-0	0	1	1	5	1	4	0	1	2	1	0	4	GM FG%	27-54	50.0%
35	Leon Bond III		13:20	2-4	0-0	0-0	2	1	3	1	0	4	0	0	2	0	0	-6	3PT%	8-17	47.1%
1	Dante Harris		08:39	0-2	0-0	0-0	0	1	1	1	0	0	2	1	0	0	0	-4	FT%	7-10	70.0%
10	Taine Murray		17:27	1-2	0-1	0-0	0	2	2	1	2	2	1	0	0	1	0	-9	Dead	Ball Rebo	ounds: 2,
34	Jacob Groves		12:03	3-4	3-4	0-0	1	0	1	4	0	9	0	0	1	0	0	10			
12	Elijah Gertrude		04:56	1-3	0-1	0-0	0	0	0	0	0	2	0	0	0	0	0	-5			
24	Tristan How		01:43	0-0	0-0	0-0	0	0	0	0	0	0	0	0	0	0	0	-6			
Tear	n						0	1	1			0		0							
Tota	ls			27-54	8-17	7-10	5	23	28	22	13	69	18	11	14	5	2	17			
											-		Т	echn	ical	Fou	eN	ONE			
ouic	sville - 52		Po	cord: 6-	14 /1-0	•												0.112			
Joura	svine - 52		ne	FG	3P	FT	D,	abou	unds	Eo	uls			r –		Blo	cke		Shooti	ing By Pe	oriod
NO.	Name		Min	M-A	M-A	M-A	1		тот	PF		TP	AS	то	ST	BS	BA	+/-	1 st FG%	4-20	20.0%
0	Mike James	F	32:47	1-8	0-2	6-6	0	2	2	0	4	8	1	4	0	1	1	-25	3PT%	1-5	20.0%
5	Brandon Huntley-Hatfiel	ld F	26:47	3-6	0-0	2-5	3	7	10	0	6	8	0	3	1	0	2	-24	FT%	4-7	57.1%
1	Curtis Williams	G	21:51	2-5	2-5	0-0	1	2	3	2	0	6	0	4	0	0	0	-13	2nd FG%	11-22	50.0%
22	Tre White	G	27:19	3-8	1-2	3-4	0	0	0	2	2	10	0	1	1	0	0	-19		2-6	33.3%
55	Skyy Clark	G	35:33	1-6	0-2	4-5	0	3	3	3	6	6	2	2	1	0	1	-15	FT%	15-17	88.2%
4	Ty-Laur Johnson		13:55	1-4	0-0	2-2	0	1	1	5	3	4	1	2	1	0	1	-1	GM FG%	15-42	35.7%
10	Kaleb Glenn		18:55	2-3	0-0	0-0	2	5	7	0	0	4	0	1	0	0	0	-4	3PT%	3-11	27.39
23	Alexander Payne		09:41	0-0	0-0	0-0	0	0	0	1	0	0	1	0	0	0	0	4	FT%	19-24	79.29
13	Danilo Jovanovich		03:07	0-0	0-0	0-0	1	0	1	0	0	0	0	0	0	0	0	4	Dead	Ball Rebo	ounds: 0.
34	Emmanuel Okorafor		10:05	2-2	0-0	2-2	1	3	4	1	1	6	0	0	1	1	0	8			
Tear	n						0	0	0			0		1							
Tota	als			15-42	3-11	19-24	8	23	31	14	22	52	5	18	5	2	5	-17			
		-	-						51	1.54							-	st 5:24			
												echi	ncai	гou	is:Jo	onns	011	5:24			
	UVA		LOU	J			_				_						_				

	UVA	LOU	Points from	111/4	LOU				
Biggest lead	30 (1 st 1:20)	a (4 st aa aa)		UVA	LUU	Period	by Pe	eriod S	coring
	()	- ()	Turnovers	24	9		1st	2nd	TOT
Best Scoring Run	11(1st 15:04)	11(2 nd 8:21)	Paint	30	18				
Lead Changes	()	Second Chance	5	2	UVA	41	28	69
Times Tied	()	Fast Breaks	2	2	LOU	13	39	52
Time with Lead	38:33	00:00	Bench	21	14	100	13	39	52

PAGE 8

GAME 21 - VIRGINIA 65, NOTRE DAME 53

								_			,								-		
									sketba Dan												me: 7:00 uration: 1
						04.0							lottesv							Attend	ance: 13
NC	аа								Votre D					nie							
																	Off	cials:	Pat Driscoll, T	im Cloughert	y, Matt Pe
Votre	Dame - 53		Re	cord: 7-																	
				FG	3P	FT		bour		Fo		ΤР	AS	то	ST	Blo		+/-		oting By P	
	Name		Min	M-A	M-A	M-A	••••	DR		· · ·	FD		-			BS	BA		1 st FG%		42.9
13	Tae Davis	F		1-4	0-0	0-0	0	2	2	0	0	2	1	2	0	0	2	-4	3PT%		50.0
14	Kebba Njie	F		0-1	0-0	0-0	3	1	4	1	1	0	0	4	0	0	1	-11	FT%	0-0	C
2	Logan Imes	G		1-4	1-2	0-0	0	5	5	1	1	3	3	1	1	0	1	-9	2 nd FG%	11-22	50.0
3	Markus Burton	G		6-10	1-2	4-5	0	2	2	1	5	17	4	3	4	0	2	-7	3PT9		50.0
20	J.R. Konieczny	G		1-6	1-3	0-0	2	5	7	1	0	3	0	1	0	0	0	-12	FT%	4-6	66.7
11	Braeden Shrews	berry	32:59	6-11		0-0	0	1	1	0	0	16	1	2	1	0	0	-3	GM FG%		46.5
25	Matt Zona		19:00	1-1		0-0	0	1	1	0	0	3	0	2	1	0	0	-5	3PT		50.0
0	Carey Booth		09:42	2-3	0-0	0-1	1	0	1	1	1	4	1	0	0	0	0	-1	FT%	4-6	66.7
1	Julian Roper II		15:28	2-3	1-2	0-0	0	2	2	1	1	5	0	0	1	0	0	-8	Dea	ad Ball Reb	ounds:
Tear	n						2	1	3			0		3							
Tota	ls			20-43	9-18	4-6	8	20	28	6	9	53	10	18	8	0	6	-12			
													т	echr	nical	Fou	ls::N	ONE			
/irgir	nia - 65		Re	cord: 16			-			1 -		_	_	-							
				FG	3P	FT			Inds		ouls	TP	AS	то	ST		ocks	+/-		oting By P	
	Name		Min	M-A	M-A	M-A			TOT	PF		_	-		-	BS	BA		1 st FG%		51.9
22	Jordan Minor	F		2-4	0-0	1-2	3	3	6	2	1	5	0	0	2	1	0	15	3PT		60.0
2	Reece Beekman	-		7-13	4-7	3-4	0	0	0	1	3	21	6	5	4	0	0	11	FT%		50
4	Andrew Rohde	G		0-3	0-2	0-0	0	0	0	0	0	0	3	0	0	0	0	-1	2 nd FG%		38.5
11	Isaac McKneely	G		4-10	3-5	0-0	0	2	2	1	0	11	2	0	0	0	0	4	3PT9		40.0
13	Ryan Dunn	G		0-1	0-0	0-0	2	3	5	1	0	0	0	1	1	2	0	3	FT%		75
0	Blake Buchanan		09:07	1-2	0-0	0-0	3	2	5	0	0	2	1	1	0	0	0	1	GM FG%		45.3
	Taine Murray		20:03	2-6	0-2	0-0	0	1	1	1	0	4	4	1	0	1	0	6	3PT		52.0
10							0	4	4	2	1	18	2	1	1	1	0	12	FT%	4-6	66.7
34	Jacob Groves		22:28	6-10	6-8	0-0															
34 1	Jacob Groves Dante Harris		22:28 12:36	6-10 2-4	6-8 0-1	0-0	0	0	0	1	1	4	3	0	0	1	0	9	Dea	ad Ball Reb	ounds:
34 1 Tear	Jacob Groves Dante Harris n			2-4	0-1	0-0	0	0	0	1		4		1					Dea	ad Ball Reb	ounds:
34 1	Jacob Groves Dante Harris n					0-0	0	0	0		1	4	3 21		0 8	1	0	9 12	Dea	ad Ball Reb	ounds: '
34 1 Tear	Jacob Groves Dante Harris n			2-4	0-1	0-0	0	0	0	1		4	21	1 10	8	6		12	Dea	ad Ball Reb	ounds: 1
34 1 Tear	Jacob Groves Dante Harris n	UND		2-4	0-1	0-0	0 2 10	0	0 2 25	1		4	21	1 10	8	6	0	12	Dea	ad Ball Reb	ounds: '

a cost a a a a	a condio am	i onto nom	-	0.17	Period	Dy Pe	erioù a	scoring
0 (15, 20:00)	16 (2.17)	Turnovers	13	20		1st	2nd	TOT
4(2 nd 18:19)	6(1 st 12:55)	Paint	18	16				
	0	Second Chance	7	9	UND	23	30	53
	1	Fast Breaks	7	4	111/4	20	07	65
00:00	38:59	Bench	28	28	UVA	30	21	60
	4(2 nd 18:19)	4(2 nd 18:19) 6(1 st 12:55) 0 1	0 Second Chance 1 Fast Breaks	0 (1 st 20:00) 16 (2 nd 2:17) 4(2 nd 18:19) 6(1 st 12:55) 0 Second Chance 7 Fast Breaks 7	0 (1 st 20:00) 16 (2 nd 2:17) 4(2 nd 18:19) 6(1 st 12:55) Paint 18 16 0 Second Chance 7 9 1 Fast Breaks 7 4	0 (1 ⁴² 20:00) 16 (2 nd 2:17) 4(2 nd 18:19) 6(1 ⁴¹ 12:55) 0 5econd Chance 7 9 1 Fast Breaks 7 4 1 1 1 1 1 1 1 1 1 1 1 1 1	0 (1 ^{ss} 20:00) 16 (2 ^{sb} 2:17) 4(2 rd 18:19) 6(1 st 12:5) 0 5 Second Chance 7 1 Fast Breaks 7 4 UND 23 1 UVA 28	0 (1 ⁴² 20:00) 16 (2 nd 2:17) 4(2 nd 18:19) 6(1 ⁴¹ 12:55) 0 Paint 18 16 Second Chance 7 9 1 Fast Breaks 7 4

																				Clark, Jen	e
Virgi	nia - 66		Re	cord: 17	-5 (8-3)															
				FG	3P	FT	Rel	ooun	ds	Fo	uls	ΤР	AS	то	ST	Blo	cks	+/-	Shooti	ng By P	er
NO.	Name		Min	M-A	M-A	M-A	OR	DR '	тот	PF	FD	IP	AS	10	51	BS	BA	+/-	1 st FG%	13-31	
22	Jordan Minor	F	29:31	4-7	0-0	1-2	4	5	9	5	1	9	0	1	0	2	0	-1	3PT%	3-9	
2	Reece Beekm	an G	35:36	5-17	0-4	4-4	0	0	0	0	3	14	4	0	3	0	1	0	FT%	5-6	
4	Andrew Rohde	e G	20:30	1-3	1-2	0-0	0	1	1	0	0	3	1	2	0	0	0	-6	2 nd FG%	13-28	
11	Isaac McKnee	ely G	33:22	6-15	1-5	1-1	0	3	3	2	1	14	2	0	0	0	1	-3	3PT%	2-6	
13	Ryan Dunn	G	27:21	2-5	0-0	1-2	4	6	10	3	2	5	0	1	0	1	0	-4	FT%	4-7	
0	Blake Buchana	an	11:34	1-2	0-0	0-0	2	0	2	2	1	2	0	0	0	0	0	5	GM FG%	26-59	
10	Taine Murray		08:47	0-0	0-0	2-2	0	2	2	1	1	2	1	0	0	0	0	9	3PT%	5-15	
34	Jacob Groves		27:46	7-9	3-4	0-1	0	4	4	4	1	17	0	1	0	1	0	9	FT%	9-13	
1	Dante Harris		05:34	0-1	0-0	0-1	0	1	1	0	1	0	1	0	0	0	0	-4	Dead	Ball Reb	<u></u>
Tear	n						5	1	6			0		1							ou
Tota	ls			26-59			5 15	<u> </u>	-	17	11	0 66	9 Te	6	3 ical	4 Foul	2 s::N	1 ONE			00
Tota			Re	cord: 14	-7 (4-6)	15	23	38			66	Te	6 echn	ical	Foul	s: :N	<u> </u>		na By P	
Tota Clem	lls son - 65			cord: 14 FG	-7 (4-6 3P) FT	15 Re	23 bou	38 nds	Fo	uls		Te	6	ical	Foul	s::N	<u> </u>	Shooti	ng By P	
Tota Clem NO.	ls son - 65 Name	F	Min	Cord: 14 FG M-A	-7 (4-6 3P M-A) FT M-A	15 Re OR	23 bou DR	38 nds TOT	Fo	uls FD	66 TP	Te AS	6 echn	ical ST	Foul Blc BS	s::N cks BA	•/-	Shooti 1 st FG%	11-31	
Tota Clem NO. 4	ls son - 65 Name Ian Schieffelin	F roins F	Min 33:16	Cord: 14 FG M-A 4-7	-7 (4-6 3P M-A 1-1) FT M-A 4-5	15 Re or 4	23 bou DR 5	38 nds	Fo PF 3	uls FD 5	66 TP 13	Те АS 3	6 echn TO 0	ical ST	Foul Blc BS 0	s::N ocks BA 0	+/-	Shooti		
Tota Clem NO.	Is son - 65 Name Ian Schieffelin Chauncey Wig		Min 33:16 17:36	Cord: 14 FG M-A	-7 (4-6 3P M-A) FT M-A	15 Re or 4 0	23 bou DR	38 nds тот 9	Fo	uls FD	66 TP 13 2	Te AS	6 echn	ical ST	Foul Blc BS	s::N cks BA	+/- -2 -5	Shooti 1 st FG% 3PT% FT%	11-31 3-9 1-1	
Clem NO. 4 21	Is son - 65 Name Ian Schieffelin Chauncey Wig PJ Hall	igins F F	Min 33:16 17:36 34:28	Cord: 14 FG M-A 4-7 1-5	-7 (4-6 3P M-A 1-1 0-2 1-6) FT M-A 4-5 0-0	15 Re 0R 4 0 2	23 bou DR 5 1	38 nds TOT 9 1	Fo PF 3 1	uls FD 5 0 7	66 TP 13 2 19	AS 3 1 1	6 echn 0 0 1	ical ST 1 1 0	Foul Blc BS 0	s::N cks BA 0 2	+/-	Shooti 1 st FG% 3PT% FT% 2 nd FG%	11-31 3-9 1-1 9-25	
Tota Clem NO. 4 21 24 1	Is son - 65 Name Ian Schieffelin Chauncey Wig PJ Hall Chase Hunter	igins F F G	Min 33:16 17:36 34:28 28:05	Cord: 14 FG M-A 4-7 1-5 4-16 4-8	-7 (4-6 3P M-A 1-1 0-2 1-6 0-2) FT M-A 4-5 0-0 10-12	15 Re or 4 0 2 0	23 bou DR 5 1 4	38 38 107 9 1 6	F0 PF 3 1 1	FD 5 0 7 2	66 TP 13 2 19 12	AS 3 1	6 echn TO 0 0	ICAL	Foul Blc BS 0 0	IS::No	+/- -2 -5 -2	Shooti 1 st FG% 3PT% FT%	11-31 3-9 1-1 9-25 4-11	
Tota Clem NO. 4 21 24	Is son - 65 Name Ian Schieffelin Chauncey Wig PJ Hall Chase Hunter Joseph Girard	igins F F G	Min 33:16 17:36 34:28 28:05 31:32	Cord: 14 FG M-A 4-7 1-5 4-16	-7 (4-6 3P M-A 1-1 0-2 1-6	FT M-A 4-5 0-0 10-12 4-4	15 Re 0R 4 0 2 0 0 0	23 bou DR 5 1 4 2	38 10 1 1 2	F0 PF 3 1 1 1	FD 5 0 7 2 0	66 TP 13 2 19 12 14	AS 3 1 1 0 1	6 echn 0 0 1 2 1	ical ST 1 1 0 0 0	Blo BS 0 1 1	0 0 2 0 1	+/- -2 -5 -2 -1 1	Shooti 1 st FG% 3PT% FT% 2 nd FG% 3PT% FT%	11-31 3-9 1-1 9-25 4-11 17-20	
Tota Clem 4 21 24 1 11	Is son - 65 Name Ian Schieffelin Chauncey Wig PJ Hall Chase Hunter	igins F F G	Min 33:16 17:36 34:28 28:05 31:32 16:08	cord: 14 FG M-A 4-7 1-5 4-16 4-8 5-8	-7 (4-6 3P M-A 1-1 0-2 1-6 0-2 4-6) FT M-A 4-5 0-0 10-12 4-4 0-0	15 Re or 4 0 2 0	23 bou DR 5 1 4 2 1	38 1 6 2 1	F0 PF 3 1 1	FD 5 0 7 2	66 TP 13 2 19 12 14 5	AS 3 1 1 0	6 chn 0 1 2 1 0	ical ST 1 1 0 0	Blc BS 0 1 1 0	s::N BA 0 2 0	+/- -2 -5 -2 -1	Shooti 1 st FG% 3PT% FT% 2 nd FG% 3PT%	11-31 3-9 1-1 9-25 4-11 17-20 20-56	
Tota Clem 4 21 24 1 11 0 2	Is son - 65 Name Ian Schieffelin Chauncey Wig PJ Hall Chase Hunter Joseph Girard Josh Beadle Dillon Hunter	igins F F G	Min 33:16 17:36 34:28 28:05 31:32 16:08 09:19	FG M-A 4-7 1-5 4-16 4-8 5-8 2-4 0-0	-7 (4-6 3P M-A 1-1 0-2 1-6 0-2 4-6 1-1 0-0	FT M-A 4-5 0-0 10-12 4-4 0-0 0-0	15 Re or 4 0 2 0 0 0 0	23 bou DR 5 1 4 2 1 1	38 38 107 9 1 6 2 1 1	F0 PF 3 1 1 1 1 2 0	FD 5 0 7 2 0 0	66 TP 13 2 19 12 14 5 0	AS 3 1 1 0 1 0 0	6 echn 0 0 1 2 1 0 0	ical 1 1 0 0 0 1 1	Foul BIC BS 0 0 1 1 1 0 0 0	s::N BA 0 0 2 0 1 0	+/- -2 -5 -2 -1 1 -3 4	Shooti 1 st FG% 3PT% FT% 2 nd FG% 3PT% GM FG% 3PT%	11-31 3-9 1-1 9-25 4-11 17-20 20-56 7-20	
NO. 4 21 24 1 11 0 2 5	Is son - 65 Name Ian Schieffelin Chauncey Wig PJ Hall Chase Hunter Joseph Girard Josh Beadle Dillon Hunter Jack Clark	igins F F G	Min 33:16 17:36 34:28 28:05 31:32 16:08	FG M-A 4-7 1-5 4-16 4-8 5-8 2-4	-7 (4-6 3P M-A 1-1 0-2 1-6 0-2 4-6 1-1) FT M-A 4-5 0-0 10-12 4-4 0-0 0-0 0-0 0-0	15 Re OR 4 0 2 0 0 0 0 0 0	23 bou DR 5 1 4 2 1 1 0	nds 38 101 9 1 6 2 1 1 1 0	F0 PF 3 1 1 1 1 2	FD 5 0 7 2 0 0 0 0	66 TP 13 2 19 12 14 5	AS 3 1 1 0 1 0	6 chn 0 1 2 1 0	ical ST 1 0 0 0 0	Bio BS 0 1 1 0 0	CKS BA 0 0 2 0 1 0 0	+/- -2 -5 -2 -1 1 -3	Shooti 1 st FG% 3PT% FT% 2 nd FG% 3PT% FT% GM FG% 3PT% FT%	11-31 3-9 1-1 9-25 4-11 17-20 20-56 7-20 18-21	eri
NO. 4 21 24 1 11 0 2 5	Is son - 65 Name Ian Schieffelin Chauncey Wig PJ Hall Chase Hunter Joseph Girard Josh Beadle Dillon Hunter Diack Clark RJ Godfrey	igins F F G	Min 33:16 17:36 34:28 28:05 31:32 16:08 09:19 18:27	Cord: 14 FG M-A 4-7 1-5 4-16 4-8 5-8 2-4 0-0 0-5	-7 (4-6 3P M-A 1-1 0-2 1-6 0-2 4-6 1-1 0-0 0-2	FT M-A 4-5 0-0 10-12 4-4 0-0 0-0 0-0 0-0 0-0	15 Re OR 4 0 2 0 0 0 0 0 4	23 bou DR 5 1 4 2 1 1 1 0 4	nds TOT 9 1 6 2 1 1 0 8	F0 PF 3 1 1 1 2 0 2	FD 5 0 7 2 0 0 0 0 1	66 13 2 19 12 14 5 0 0	AS 3 1 1 0 1 0 2	6 echn 0 0 1 2 1 0 0 0 0	ical 1 1 0 0 0 1 0	Foul BS 0 0 1 1 0 0 0 0 0 0	8::N BA 0 0 2 0 1 0 0 1 0 1	+/- -2 -5 -2 -1 1 -3 4 2	Shooti 1 st FG% 3PT% FT% 2 nd FG% 3PT% FT% GM FG% 3PT% FT%	11-31 3-9 1-1 9-25 4-11 17-20 20-56 7-20	eri
Tota Clem 4 21 24 1 11 0 2 5 10	Is son - 65 Name lan Schieffelin Chauncey Wig PJ Hall Chase Hunter Joseph Girard Josh Beadle Dillon Hunter Jack Clark RJ Godfrey n	igins F F G	Min 33:16 17:36 34:28 28:05 31:32 16:08 09:19 18:27	FG M-A 4-7 1-5 4-16 4-8 5-8 2-4 0-0 0-5 0-3	-7 (4-6 3P M-A 1-1 0-2 1-6 0-2 4-6 1-1 0-0 0-2 0-0	FT M-A 4-5 0-0 10-12 4-4 0-0 0-0 0-0 0-0 0-0	15 Re OR 4 0 2 0 0 0 0 0 4 0 3	23 bou DR 5 1 4 2 1 1 2 1 0 4 1	nds TOT 9 1 6 2 1 1 0 8 1	F0 PF 3 1 1 1 2 0 2	FD 5 0 7 2 0 0 0 0 1	66 13 2 19 12 14 5 0 0 0	AS 3 1 1 0 1 0 2	6 echn 0 0 1 2 1 0 0 0 0 0 0 0	ical 1 1 0 0 0 1 0	Foul BS 0 0 1 1 0 0 0 0 0 0	8::N BA 0 0 2 0 1 0 0 1 0 1	+/- -2 -5 -2 -1 1 -3 4 2	Shooti 1 st FG% 3PT% FT% 2 nd FG% 3PT% FT% GM FG% 3PT% FT%	11-31 3-9 1-1 9-25 4-11 17-20 20-56 7-20 18-21	er

GAME 22 - VIRGINIA 66, CLEMSON 65

reash blook on	o ustaour		-	00	Period	Dy Pe	erioa s	coring
/	3 (1** 16:47)	Turnovers	9	4		1st	2nd	TOT
9(1 st 5:39)	8(1 st 2:47)	Paint	30	22				
4		Second Chance	10	13	UVA	34	32	66
2		Fast Breaks	4	6	C 11	00	20	65
35:10	02:40	Bench	21	5	CU	26	- 39	co
	9(1 st 5:39) 4 2	9(1 st 5:39) 8(1 st 2:47) 4 2	12 (2 nd 18:37) 3 (1 st 16:47) 9(1 st 5:39) 8(1 st 2:47) 4 Second Chance 2 Fast Breaks	12 (2 nd 18:37) 3 (1 st 16:47) Turnovers 9 9(1 st 5:39) 8(1 st 2:47) Paint 30 4 Second Chance 10 2 Fast Breaks 4	12 (2 nd 18:37) 3 (1 st 16:47) 9(1 st 5:39) 8(1 st 2:47) 4 Paint 30 2 Fast Breaks 4	12 (2 nd 18:37) 3 (1 st 16:47) Turnovers 9 4 9(1 st 5:39) 8(1 st 2:47) Paint 30 22 4 Second Chance 10 13 UVA 2 Fast Breaks 4 6 CII	12 (2 rd 18:37) 3 (1 st 16:47) Turnovers 9 4 9(1 st 5:39) 8(1 st 2:47) Paint 30 22 1st 4 Second Chance 10 13 2 UVA 34 2 Fast Breeks 4 6 CII 26	12 (2/d 81:37) 3 (1 st 16:47) Turnovers 9 4 9(1 st 5:39) 8(1 st 2:47) Faint 30 22 4 Faint 30 22 4 Faint 11 13 2 Fast Breaks 4 6

			GA	ME	23	- \	/IF	RG	iIN	IA	6	60,	, N	IIA	١V	11 3	38	;				
NC	ад					02/	N 05/24	lian John	asketba ni (FL Paul Jo vs Miar	.) at	Vir	ginia , Charl	a lottesvi	le			0"	iciale-	Bor		Game Du Attenda	me: 7:00 PM iration: 1:43 ince: 14,165
Miam	i (FL) - 38		F	ecord: 1	5-8 (6-6))											01	iciais.	non	GIOOVEI, BE	nt Siniur, s	onn Ganney
				FG	3P	FT	Re	ebou	unds	Fo	uls	ΤР	AS	то	ST	Blo	cks	+/-	Γ	Shooti	ng By Pe	eriod
NO.	Name		Min	M-A	M-A	M-A	OR	DR	тот	PF	FD	115	A3	10	31	BS	BA	+/-	1	st FG%	7-25	28.0%
15	Norchad Omi		F 29:1		0-2	1-3	4	9	13	1	3	11	1	3	1	0	1	-14		3PT%	2-10	20.0%
0	Matthew Clev		G 29:3		0-1	0-0	2	5	7	0	0	2	1	3	1	1	1	-23		FT%	1-2	50%
5	Wooga Poplar		G 30:4		2-7	0-0	0	1	1	0	1	8	1	1	0	0	2	-14	2	nd FG%	7-24	29.2%
7	Kyshawn Geo		G 03:4		0-0	0-0	0	0	0	0	0	0	0	0	0	0	0	0		3PT%	0-10	0.0%
24	Nijel Pack		G 32:5		0-5	2-2	0	1	1	1	3	2	5	1	0	0	1	-25		FT%	7-13	53.8%
4	Bensley Jose		33:2		0-3	1-2	0	2	2	2	2	7	1	1	0	2	2	-25	G	M FG%	14-49	28.6%
1	Michael Nwok	0	07:0		0-0	2-4	1	2	3	1	2	6	0	0	0	0	0	-8		3PT%	2-20	10.0%
10	Paul Djobet		16:0		0-1	2-4	0	3	3	1	2	2	0	1	1	1	0	-7	L	FT%	8-15	53.3%
3	Christian Wat		09:5		0-1	0-0	0	1	1	0	0	0	0	0	0	0	0	4		Dead	Ball Rebo	ounds: 3, 0
13	Jakai Robinso	n	03:4		0-0	0-0	0	0	0	0	0	0	0	0	0	0	1	2				
23	AJ Casey		03:4	0-0	0-0	0-0	0	1	1	0	0	0	0	0	0	0	0	0				
Tear				1			-	1				0		÷								
Tota	ls			14-49	2-20	8-15	9	26	35	6	13	38	9	11	3	4	8	-22				
													Т	echn	ical	Fou	ls::N	ONE				
Virgi	nia - 60		F	ecord: 18	8-5 (9-3))																
										-	_	_	_		_	-		_				
				FG	3P	FT			nds	Fo		тр	AS	то	ST		cks	+/-	Γ		ng By Pe	
	Name		Mir	M-A	M-A	M-A	OR	DR	тот	PF	FD	TP	AS	то	ST	BS	BA	+/-	1	st FG%	12-25	48.0%
22	Jordan Minor		F 16:2	M-A 4 1-4	M-A	м-а 0-0	OR 0	DR 1	тот 1	PF 2	FD 0	2	0	0	0	BS 0	ва 1	-1	1	st FG% 3PT%	12-25 3-4	48.0% 75.0%
22 2	Jordan Minor Reece Beekn	nan (F 16:2 G 26:3	M-A 4 1-4 9 6-11	M-A 0-0 1-1	м-а 0-0 3-4	0R 0	DR 1 4	тот 1 4	PF 2 2	FD 0 3	2 16	0 7	0	0	вs 0 1	ва 1 1	-1 15	ľ	st FG% 3PT% FT%	12-25 3-4 2-4	48.0% 75.0% 50%
22 2 4	Jordan Minor Reece Beekn Andrew Rohd	nan (F 16:2 G 26:3 G 15:4	M-A 4 1-4 9 6-11 4 1-4	M-A 0-0 1-1 0-2	M-A 0-0 3-4 0-0	0R 0 0	DR 1 4 1	тот 1 4 1	PF 2 2 1	FD 0 3 0	2 16 2	0 7 2	0 1 1	0 0 0	BS 0 1 0	ва 1 1 0	-1 15 2	ľ	st FG% 3PT% FT% nd FG%	12-25 3-4 2-4 14-29	48.0% 75.0% 50% 48.3%
22 2 4 11	Jordan Minor Reece Beekn Andrew Rohd Isaac McKnee	nan i le i ely i	F 16:2 G 26:3 G 15:4 G 30:0	M-A 4 1-4 9 6-11 4 1-4 3 4-9	M-A 0-0 1-1 0-2 1-3	M-A 0-0 3-4 0-0 0-0	0R 0 0 2	DR 1 4 1 4	тот 1 4 1 6	PF 2 2 1 2	FD 0 3 0 2	2 16 2 9	0 7 2 4	0 1 1 0	0 0 0 2	BS 0 1 0 0	BA 1 1 0 0	-1 15 2 27	ľ	st FG% 3PT% FT% nd FG% 3PT%	12-25 3-4 2-4 14-29 2-7	48.0% 75.0% 50% 48.3% 28.6%
22 2 4 11 13	Jordan Minor Reece Beekn Andrew Rohd Isaac McKnee Ryan Dunn	nan i le i ely i	F 16:2 3 26:3 3 15:4 3 30:0 3 28:2	M-A 4 1-4 9 6-11 4 1-4 3 4-9 9 4-5	M-A 0-0 1-1 0-2 1-3 0-0	M-A 0-0 3-4 0-0 0-0 0-0	0R 0 0 2 2	DR 1 4 1 4 6	тот 1 4 1 6 8	PF 2 2 1 2 0	FD 0 3 0 2 0	2 16 2 9 8	0 7 2 4 0	0 1 1 0 0	0 0 0 2 2	BS 0 1 0 0 2	BA 1 1 0 0 0	-1 15 2 27 29	2	st FG% 3PT% FT% nd FG% 3PT% FT%	12-25 3-4 2-4 14-29 2-7 1-2	48.0% 75.0% 50% 48.3% 28.6% 50%
22 2 4 11 13 0	Jordan Minor Reece Beekn Andrew Rohd Isaac McKnee Ryan Dunn Blake Buchan	nan i le i ely i nan	F 16:2 3 26:3 3 15:4 3 30:0 3 28:2 22:2	M-A 4 1-4 9 6-11 4 1-4 3 4-9 9 4-5 5 3-7	M-A 0-0 1-1 0-2 1-3 0-0 0-0	M-A 0-0 3-4 0-0 0-0 0-0 0-0	0R 0 0 2 2 0	DR 1 4 1 4 6 2	тот 1 4 1 6 8 2	PF 2 2 1 2 0 3	FD 0 3 0 2 0 0	2 16 2 9 8 6	0 7 2 4 0 0	0 1 1 0 0 0	0 0 2 2 1	BS 0 1 0 0 2 2	BA 1 1 0 0 0 0	-1 15 2 27 29 25	2	** FG% 3PT% FT% and FG% 3PT% FT% iM FG%	12-25 3-4 2-4 14-29 2-7 1-2 26-54	48.0% 75.0% 50% 48.3% 28.6% 50% 48.1%
22 2 4 11 13 0 34	Jordan Minor Reece Beekm Andrew Rohd Isaac McKnee Ryan Dunn Blake Buchan Jacob Groves	nan i le i ely i nan	F 16:2 3 26:3 3 15:4 3 30:0 3 28:2 22:2 17:3	M-A 4 1-4 9 6-11 4 1-4 3 4-9 9 4-5 5 3-7 0 5-9	M-A 0-0 1-1 0-2 1-3 0-0 0-0 2-4	M-A 0-0 3-4 0-0 0-0 0-0 0-0 0-0 0-2	0R 0 0 2 2 0 0	DR 1 4 1 4 6 2 1	TOT 1 4 1 6 8 2 1	PF 2 2 1 2 0 3 0	FD 0 3 0 2 0 0 1	2 16 2 9 8 6 12	0 7 2 4 0 0 0	0 1 1 0 0 0 0	0 0 2 2 1 0	BS 0 1 0 2 2 1	BA 1 1 0 0 0 1 0	-1 15 2 27 29 25 4	2	** FG% 3PT% FT% aPT% 3PT% FT% iM FG% 3PT%	12-25 3-4 2-4 14-29 2-7 1-2 26-54 5-11	48.0% 75.0% 50% 48.3% 28.6% 50% 48.1% 45.5%
22 2 4 11 13 0 34 1	Jordan Minor Reece Beekn Andrew Rohd Isaac McKnee Ryan Dunn Blake Buchan Jacob Groves Dante Harris	nan i le i ely i nan	F 16:2 3 26:3 3 15:4 3 30:0 3 28:2 22:2 17:3 13:5	M-A 4 1-4 9 6-11 4 1-4 3 4-9 9 4-5 5 3-7 0 5-9 2 0-1	M-A 0-0 1-1 0-2 1-3 0-0 0-0 2-4 0-0	M-A 0-0 3-4 0-0 0-0 0-0 0-0 0-0 0-2 0-2	0R 0 0 2 2 0 0 0 0	DR 1 4 1 4 6 2 1 2	TOT 1 4 1 6 8 2 1 2	PF 2 2 1 2 0 3 0 1	FD 0 3 0 2 0 0 1 0	2 16 2 9 8 6 12 0	0 7 2 4 0 0 0 3	0 1 1 0 0 0 0 0 0	0 0 2 2 1 0 1	BS 0 1 0 2 2 1 1	BA 1 1 0 0 0 1 0 1 0	-1 15 2 27 29 25 4 7	2	** FG% 3PT% FT% 4FG% 3PT% FT% 3PT% FT%	12-25 3-4 2-4 14-29 2-7 1-2 26-54 5-11 3-6	48.0% 75.0% 50% 48.3% 28.6% 50% 48.1% 45.5% 50.0%
22 2 4 11 13 0 34 1 10	Jordan Minor Reece Beekn Andrew Rohd Isaac McKnee Ryan Dunn Blake Buchan Jacob Groves Dante Harris Taine Murray	nan (le) ely (nan S	F 16:2 3 26:3 3 15:4 3 30:0 3 28:2 22:2 17:3 13:5 19:1	M-A M-A 1-4 0-11 4 1-4 3 4-9 0 4-5 5 3-7 0 5-9 2 0-1 2 1-1	M-A 0-0 1-1 0-2 1-3 0-0 2-4 0-0 1-1	M-A 0-0 3-4 0-0 0-0 0-0 0-0 0-2 0-0 0-0 0-0	0R 0 0 2 2 0 0 0 0 0 0	DR 1 4 1 4 6 2 1 2 3	TOT 1 4 1 6 8 2 1 2 3	PF 2 2 1 2 0 3 0 1 0 1 0 0 0 0 0 0 0 0 0 0 0 0 0 0	FD 0 3 0 2 0 0 1 0 0	2 16 2 9 8 6 12 0 3	0 7 2 4 0 0 0 3 4	0 1 1 0 0 0 0 0 0 0 0	0 0 2 2 1 0 1 1	BS 0 1 0 2 2 1 1 0	BA 1 1 0 0 0 1 0 1 0 1 0	-1 15 2 27 29 25 4 7 10	2	** FG% 3PT% FT% 4FG% 3PT% FT% 3PT% FT%	12-25 3-4 2-4 14-29 2-7 1-2 26-54 5-11 3-6	48.0% 75.0% 50% 48.3% 28.6% 50% 48.1% 45.5%
22 2 4 11 13 0 34 1 10 12	Jordan Minor Reece Beekm Andrew Rohd Isaac McKnee Ryan Dunn Blake Buchan Jacob Groves Dante Harris Taine Murray Elijah Gertrud	nan (le) ely (nan S	F 16:2 3 26:3 3 15:4 3 30:0 3 28:2 22:2 17:3 13:5 19:1 03:4	M-A 4 1-4 9 6-11 4 1-4 3 4-9 9 4-5 5 3-7 0 5-9 2 0-1 2 1-1 0 1-2	M-A 0-0 1-1 0-2 1-3 0-0 2-4 0-0 1-1 0-0	M-A 0-0 3-4 0-0 0-0 0-0 0-0 0-2 0-0 0-0 0-0 0-0	0R 0 0 2 2 0 0 0 0 0 0 0	DR 1 4 1 4 6 2 1 2 3 2	TOT 1 4 1 6 8 2 1 2 3 2	PF 2 2 1 2 0 3 0 1 0 1	FD 0 3 0 2 0 0 1 0 0 0 0	2 16 2 9 8 6 12 0 3 2	0 7 2 4 0 0 0 3 4 0	0 1 1 0 0 0 0 0 0 0 0 1	0 0 2 2 1 0 1 1 0	BS 0 1 0 2 2 1 1 0 1 0 1	BA 1 1 0 0 0 1 0 1 0 1 0 0	-1 15 2 27 29 25 4 7 10 -2	2	** FG% 3PT% FT% 4FG% 3PT% FT% 3PT% FT%	12-25 3-4 2-4 14-29 2-7 1-2 26-54 5-11 3-6	48.0% 75.0% 50% 48.3% 28.6% 50% 48.1% 45.5% 50.0%
22 2 4 11 13 0 34 1 10 12 35	Jordan Minor Reece Beekn Andrew Rohd Isaac McKnee Ryan Dunn Blake Buchan Jacob Groves Dante Harris Taine Murray Elijah Gertrud Leon Bond III	nan (le) ely (nan S	F 16:2 3 26:3 3 15:4 3 30:0 3 28:2 22:2 17:3 13:5 19:1 03:4 03:4	M-A M-A 4 0 6-11 4 1-4 9 6-11 4 1-4 3 4-9 9 4-5 5 3-7 0 5-9 2 0-1 2 1-1 0 1-2 0 0	M-A 0-0 1-1 0-2 1-3 0-0 2-4 0-0 1-1 0-0 2-4 0-0 1-1 0-0 2-4 0-0 1-1 0-0	M-A 0-0 3-4 0-0 0-0 0-0 0-0 0-2 0-0 0-0 0-0 0-0 0-0	0R 0 0 2 2 0 0 0 0 0 0 0 0 0 0	DR 1 4 1 4 6 2 1 2 3 2 2 2	TOT 1 4 1 6 8 2 1 2 3 2 2 2	PF 2 2 1 2 0 3 0 1 1 1 1	FD 0 3 0 2 0 0 1 0 0 1 0 0 0 0 0	2 16 2 9 8 6 12 0 3 2 0	0 7 2 4 0 0 0 3 4 0 0	0 1 1 0 0 0 0 0 0 0 0 0 1 0	0 0 2 2 1 0 1 1 0 0	BS 0 1 0 2 2 1 1 0 1 0	BA 1 1 0 0 1 0 1 0 0 0 0 0 0 0	-1 15 2 27 29 25 4 7 10 -2 -2	2	** FG% 3PT% FT% 4FG% 3PT% FT% 3PT% FT%	12-25 3-4 2-4 14-29 2-7 1-2 26-54 5-11 3-6	48.0% 75.0% 50% 48.3% 28.6% 50% 48.1% 45.5% 50.0%
22 2 4 11 13 0 34 1 10 12 35 24	Jordan Minor Reece Beekn Andrew Rohd Isaac McKnee Ryan Dunn Blake Buchan Jacob Groves Dante Harris Taine Murray Elijah Gertrud Leon Bond III Tristan How	nan (le) ely (nan S	F 16:2 3 26:3 3 15:4 3 30:0 3 28:2 22:2 17:3 13:5 19:1 03:4 03:4 01:1	M-A 4 1-4 9 6-11 4 1-4 3 4-9 9 4-5 5 3-7 0 5-9 2 0-1 2 1-1 0 1-2 0 0-1 1 0-0	M-A 0-0 1-1 0-2 1-3 0-0 2-4 0-0 1-1 0-0 2-4 0-0 1-1 0-0 1-1 0-0 1-1 0-0 1-1 0-0 0-0	M-A 0-0 3-4 0-0 0-0 0-0 0-0 0-2 0-0 0-0 0-0 0-0 0-0	0R 0 2 2 0 0 0 0 0 0 0 0 0 0 0 0 0 0 0 0	DR 1 4 1 4 6 2 1 2 3 2 2 2 0	TOT 1 4 1 6 8 2 1 2 3 2 2 0	PF 2 2 1 2 0 3 0 1 0 1 1 0 1 0 1 0 1 0 1 0 0 0 0 0	FD 0 3 0 2 0 0 1 0 0 0 0 0 0 0 0 0 0 0 0 0 0 0	2 16 2 9 8 6 12 0 3 2 0 0	0 7 2 4 0 0 0 3 4 0 0 0 0 0	0 1 1 0 0 0 0 0 0 0 0 1 0 0 0 0 0 0 0 0	0 0 2 2 1 0 1 1 0 0 0 0	BS 0 1 0 2 2 1 1 1 0 1 0 0	BA 1 1 0 0 0 1 0 1 0 0 0 0 0 0 0	-1 15 2 27 29 25 4 7 10 -2 -2 -2 -2	2	** FG% 3PT% FT% 4FG% 3PT% FT% 3PT% FT%	12-25 3-4 2-4 14-29 2-7 1-2 26-54 5-11 3-6	48.0% 75.0% 50% 48.3% 28.6% 50% 48.1% 45.5% 50.0%
22 2 4 11 13 0 34 1 10 12 35 24 42	Jordan Minor Reece Beekn Andrew Rohd Isaac McKnee Ryan Dunn Blake Buchan Jacob Groves Dante Harris Taine Murray Elijah Gertrud Leon Bond III Tristan How Bryce Walker	nan (le) ely (nan S	F 16:2 3 26:3 3 15:4 3 30:0 3 28:2 22:2 17:3 13:5 19:1 03:4 03:4	M-A 4 1-4 9 6-11 4 1-4 3 4-9 9 4-5 5 3-7 0 5-9 2 0-1 2 1-1 0 1-2 0 0-1 1 0-0	M-A 0-0 1-1 0-2 1-3 0-0 2-4 0-0 1-1 0-0 2-4 0-0 1-1 0-0 2-4 0-0 1-1 0-0	M-A 0-0 3-4 0-0 0-0 0-0 0-0 0-2 0-0 0-0 0-0 0-0 0-0	08 0 0 2 2 0 0 0 0 0 0 0 0 0 0 0 0 0 0 0	DR 1 4 1 4 6 2 1 2 3 2 2 0 0 0	TOT 1 4 1 6 8 2 1 2 3 2 2 0 0 0	PF 2 2 1 2 0 3 0 1 1 1 1	FD 0 3 0 2 0 0 1 0 0 1 0 0 0 0 0	2 16 2 9 8 6 12 0 3 2 0 0 0	0 7 2 4 0 0 0 3 4 0 0	0 1 1 0 0 0 0 0 0 0 0 0 0 0 1 0 0 0 0 0	0 0 2 2 1 0 1 1 0 0	BS 0 1 0 2 2 1 1 0 1 0	BA 1 1 0 0 1 0 1 0 0 0 0 0 0 0	-1 15 2 27 29 25 4 7 10 -2 -2	2	** FG% 3PT% FT% 4FG% 3PT% FT% 3PT% FT%	12-25 3-4 2-4 14-29 2-7 1-2 26-54 5-11 3-6	48.0% 75.0% 50% 48.3% 28.6% 50% 48.1% 45.5% 50.0%
22 2 4 11 13 0 34 1 10 12 35 24 42 Tear	Jordan Minor Reece Beekn Andrew Rohd Isaac McKnee Ryan Dunn Blake Buchan Jacob Groves Dante Harris Taine Murray Elijah Gertrud Leon Bond III Tristan How Bryce Walker n	nan (le) ely (nan S	F 16:2 3 26:3 3 15:4 3 30:0 3 28:2 22:2 17:3 13:5 19:1 03:4 03:4 01:1	M-A 4 1-4 9 6-11 4 1-4 3 4-9 9 4-5 5 3-7 0 5-9 2 0-1 2 1-1 0 1-2 0 0-1 1 0-0	M-A 0-0 1-1 0-2 1-3 0-0 2-4 0-0 1-1 0-0 2-4 0-0 1-1 0-0 1-1 0-0 1-1 0-0 0-0 0-0	M-A 0-0 3-4 0-0 0-0 0-0 0-0 0-2 0-0 0-0 0-0 0-0 0-0	08 0 0 2 2 2 0 0 0 0 0 0 0 0 0 0 0 0 0 0	DR 1 4 1 4 6 2 1 2 3 2 2 0 0 0 2	ToT 1 4 1 6 8 2 1 2 3 2 2 0 0 2 2	PF 2 2 1 2 0 3 0 1 0 1 1 0 0 0	FD 0 3 0 2 0 0 1 0 0 0 0 0 0 0 0 0 0 0 0 0	2 16 2 9 8 6 12 0 3 2 0 0 0 0	0 7 2 4 0 0 0 3 4 0 0 0 0 0 0	0 1 1 0 0 0 0 0 0 0 0 0 0 0 1 0 0 0 0 0	0 0 2 2 1 0 1 1 0 0 0 0 0 0	BS 0 1 0 2 2 1 1 0 0 1 0 0 0 0	BA 1 1 1 0 0 0 1 0 1 0 0 0 0 0 0 0 0 0 0 0 0 0	-1 15 2 7 29 25 4 7 10 -2 -2 -2 -2 -2	2	** FG% 3PT% FT% 4FG% 3PT% FT% 3PT% FT%	12-25 3-4 2-4 14-29 2-7 1-2 26-54 5-11 3-6	48.0% 75.0% 50% 48.3% 28.6% 50% 48.1% 45.5% 50.0%
22 2 4 11 13 0 34 1 10 12 35 24 42	Jordan Minor Reece Beekn Andrew Rohd Isaac McKnee Ryan Dunn Blake Buchan Jacob Groves Dante Harris Taine Murray Elijah Gertrud Leon Bond III Tristan How Bryce Walker n	nan (le) ely (nan S	F 16:2 3 26:3 3 15:4 3 30:0 3 28:2 22:2 17:3 13:5 19:1 03:4 03:4 01:1	M-A 4 1-4 9 6-11 4 1-4 3 4-9 9 4-5 5 3-7 0 5-9 2 0-1 2 1-1 0 1-2 0 0-1 1 0-0	M-A 0-0 1-1 0-2 1-3 0-0 2-4 0-0 1-1 0-0 2-4 0-0 1-1 0-0 1-1 0-0 1-1 0-0 0-0 0-0	M-A 0-0 3-4 0-0 0-0 0-0 0-0 0-2 0-0 0-0 0-0 0-0 0-0	08 0 0 2 2 0 0 0 0 0 0 0 0 0 0 0 0 0 0 0	DR 1 4 1 4 6 2 1 2 3 2 2 0 0 0	TOT 1 4 1 6 8 2 1 2 3 2 2 0 0 0	PF 2 2 1 2 0 3 0 1 0 1 1 0 1 0 1 0 1 0 1 0 1 0 0 0 0	FD 0 3 0 2 0 0 1 0 0 0 0 0 0 0 0 0 0 0 0 0 0 0	2 16 2 9 8 6 12 0 3 2 0 0 0	0 7 2 4 0 0 0 3 4 0 0 0 0 0 0 0 0 20	0 1 1 0 0 0 0 0 0 0 0 0 0 0 0 0 0 0 0 3	0 0 2 2 1 0 1 1 1 0 0 0 0 0 7	BS 0 1 0 2 2 1 1 0 0 0 0 0 0 8	BA 1 1 1 0 0 0 1 0 1 0 0 0 0 0 0 0 0 0 0 0 0 0	-1 15 2 27 29 25 4 7 10 -2 -2 -2 -2 2 22	2	** FG% 3PT% FT% 4FG% 3PT% FT% 3PT% FT%	12-25 3-4 2-4 14-29 2-7 1-2 26-54 5-11 3-6	48.0% 75.0% 50% 48.3% 28.6% 50% 48.1% 45.5% 50.0%
22 2 4 11 13 0 34 1 10 12 35 24 42 Tear	Jordan Minor Reece Beekn Andrew Rohd Isaac McKnee Ryan Dunn Blake Buchan Jacob Groves Dante Harris Taine Murray Elijah Gertrud Leon Bond III Tristan How Bryce Walker n	nan i le le l man s le	F 16:2 G 26:3 G 15:4 G 30:0 G 28:2 22:2 17:3 13:5 19:1 03:4 03:4 01:1	M-A 4 1-4 9 6-11 4 1-4 3 4-9 9 4-5 5 3-7 0 5-91 2 0-11 0 1-2 0 0-1 1 0-0 1 0-0 26-54	M-A 0-0 1-1 0-2 1-3 0-0 2-4 0-0 1-1 0-0 2-4 0-0 1-1 0-0 1-1 0-0 1-1 0-0 0-0 0-0	M-A 0-0 3-4 0-0 0-0 0-0 0-0 0-2 0-0 0-0 0-0 0-0 0-0	08 0 0 2 2 2 0 0 0 0 0 0 0 0 0 0 0 0 0 0	DR 1 4 1 4 6 2 1 2 3 2 2 0 0 0 2	ToT 1 4 1 6 8 2 1 2 3 2 2 0 0 2 2	PF 2 2 1 2 0 3 0 1 0 1 1 0 0 0	FD 0 3 0 2 0 0 1 0 0 0 0 0 0 0 0 0 0 0 0 0	2 16 2 9 8 6 12 0 3 2 0 0 0 0	0 7 2 4 0 0 0 3 4 0 0 0 0 0 0 0 0 20	0 1 1 0 0 0 0 0 0 0 0 0 0 0 0 0 0 0 0 3	0 0 2 2 1 0 1 1 1 0 0 0 0 0 7	BS 0 1 0 2 2 1 1 0 0 0 0 0 0 8	BA 1 1 1 0 0 0 1 0 1 0 0 0 0 0 0 0 0 0 0 0 0 0	-1 15 2 7 29 25 4 7 10 -2 -2 -2 -2 -2	2	** FG% 3PT% FT% 4FG% 3PT% FT% 3PT% FT%	12-25 3-4 2-4 14-29 2-7 1-2 26-54 5-11 3-6	48.0% 75.0% 50% 48.3% 28.6% 50% 48.1% 45.5% 50.0%
22 2 4 11 13 0 34 1 10 12 35 24 42 Tear Tota	Jordan Minor Reece Beekm Andrew Rohd Isaac McKner Ryan Dunn Blake Buchan Jacob Groves Dante Harris Taine Murray Elijah Gertrud Leon Bond III Tristan How Bryce Walker n IIS	nan i le i lan s le <u>MIA</u>	F 16:2 G 26:3 G 15:4 G 30:0 G 28:2 22:2 17:3 13:5 19:1 03:4 03:4 01:1 01:1	MA 4 1-4 9 6-11 4 1-4 3 4-9 9 4-55 5 3-7 0 5-9 2 0-1 2 1-1 0 0-0 1 0-0 2 0-54 2 0-1 2 1-1 0 0-0 1 0-0 2 26-54	M-A 0-0 1-1 0-2 1-3 0-0 2-4 0-0 1-1 0-0 2-4 0-0 1-1 0-0 5-11	M-A 0-0 3-4 0-0 0-0 0-0 0-0 0-0 0-0 0-0 0-0 0-0 0	OR 0 0 0 2 2 0 0 0 0 0 0 0 0 0 0 0 0 0	DR 1 4 1 4 6 2 1 2 3 2 2 0 0 2 30	TOT 1 4 1 6 8 2 1 2 3 2 2 0 0 0 2 34 MIA	PF 2 2 1 2 1 2 0 3 0 1 1 0 1 1 1 0 0 1 1 3	FD 0 3 0 2 0 0 1 0 0 0 0 0 0 6	2 16 2 9 8 6 12 0 3 2 0 0 0 0 0 0 0 0 0 0	0 7 2 4 0 0 0 3 4 0 0 0 0 0 0 0 0 20	0 1 1 0 0 0 0 0 0 0 0 0 0 0 0 0 0 0 0 0	0 0 2 2 1 0 1 1 0 0 0 0 0 0 7	BS 0 1 0 2 2 1 1 0 0 0 0 0 8 Fou	BA 1 1 0 0 0 1 0 0 0 0 0 0 0 0 0 0 1 1 1 1 0 0 0 1 0 0 1 0 0 1 0 1 1 0 0 0 1 1 0 0 0 1 0 0 0 1 0 0 0 1 0 0 0 0 1 0 0 0 0 1 0 0 0 0 1 0 0 0 0 1 0 0 0 0 0 0 0 1 0 0 0 0 0 0 0 0 0 0 0 0 0	-1 15 2 27 29 25 4 7 10 -2 -2 -2 -2 2 22	2	** FG% 3PT% FT% 4FG% 3PT% FT% 3PT% FT%	12-25 3-4 2-4 14-29 2-7 1-2 26-54 5-11 3-6	48.0% 75.0% 50% 48.3% 28.6% 50% 48.1% 45.5% 50.0%
22 2 4 11 13 0 34 1 10 12 35 24 42 Tear Tota	Jordan Minor Reece Beekm Andrew Rohd Isaac McKnee Ryan Dunn Blake Buchan Jacob Grovee Dante Harris Taine Murray Elijah Gertrud Leon Bond III Tristan How Bryce Walker n Is Bryce Walker	nan () le () le () lan s 5 (1 st 14:48)	F 16:2 3 26:3 3 15:4 3 30:0 3 28:2 22:2 17:3 13:5 19:1 03:4 01:1 01:1 26 (2 ⁿ⁰	MA 4 1-4 9 6-11 4 1-4 3 4-9 9 4-5 5 3-7 0 5-9 2 0-1 2 1-1 0 0-0 1 0-0 1 0-0 2 26-54 12:09) 1	M-A 0-0 1-1 0-2 1-3 0-0 0-0 2-4 0-0 2-4 0-0 1-1 0-0 0-0 1-1 0-0 0-0 1-1 0-0 0-0 1-1 0-0 0-0 0-0 0-0 0-0 0-0 0-0 0-0 0-0 0-0 0-0	M-A 0-0 3-4 0-0 0-0 0-0 0-0 0-0 0-0 0-0 0-0 0-0 0	OR 0 0 0 2 2 0 0 0 0 0 0 0 0 0 0 0 0 0	DR 1 4 1 4 6 2 1 2 3 2 2 0 0 2 30 I	TOT 1 4 1 6 8 2 1 2 3 2 2 0 0 0 2 34 MIA 1 3	PF 2 2 1 2 1 2 0 3 0 1 0 1 1 0 0 1 1 3 UVA 15	FD 0 3 0 2 0 0 1 0 0 0 0 0 0 6	2 16 2 9 8 6 12 0 3 2 0 0 0 0 0 0 0 0 0 0	0 7 2 4 0 0 0 3 3 4 0 0 0 0 0 0 0 0 0 20	0 1 1 0 0 0 0 0 0 0 0 0 1 0 0 0 0 0 0 0	0 0 2 2 1 0 1 1 0 0 0 0 0 0 7	BS 0 1 0 2 2 1 1 0 0 0 0 0 8 Fou	BA 1 1 0 0 0 1 0 0 1 0 0 0 0 0 0 0 0 0 0 0 1 1 0 0 0 0 1 0 0 0 1 0 0 0 1 1 0 0 0 0 0 1 0 0 0 0 0 1 0 0 0 0 0 0 0 0 0 0 0 0 0	-1 15 2 27 29 25 4 7 10 -2 -2 -2 -2 2 22	2	** FG% 3PT% FT% 4FG% 3PT% FT% 3PT% FT%	12-25 3-4 2-4 14-29 2-7 1-2 26-54 5-11 3-6	48.0% 75.0% 50% 48.3% 28.6% 50% 48.1% 45.5% 50.0%
22 2 4 11 13 0 34 1 10 12 35 24 42 Tear Tota Bigg	Jordan Minor Reece Beekn Andrew Rohd Isaac McKne Ryan Dunn Blake Buchan Jacob Groves Dante Harris Taine Murray Elijah Gertrud Leon Bond III Tristan How Bryce Walker n Is Scoring Run	nan i le i lan s le <u>MIA</u>	F 16:2 3 26:3 3 15:4 3 30:0 3 28:2 22:2 17:3 13:5 19:1 03:4 01:1 01:1 26 (2 ⁿ⁰ 12(1 ^s	MA 4 1-4 9 6-11 4 1-4 3 4-9 9 4-5 5 3-7 0 5-9 2 0-1 2 1-1 0 0-0 1 0-0 1 0-0 2 26-54 12:09) 1	M-A 0-0 1-1 0-2 1-3 0-0 0-0 0-0 2-4 0-0 1-1 0-0 0-0 0-0 0-0 0-0 0-0 0-0 0-0	M-A 0-0 3-4 0-0 0-0 0-0 0-0 0-0 0-0 0-0 0-0 0-0 0	OR 0 0 0 2 2 0 0 0 0 0 0 0 0 0 0 0 0 0	DR 1 4 1 4 6 2 1 2 3 2 2 0 0 2 30 1 1 1 4 1 4 1 4 1 4 1 4 1 2 3 2 2 0 0 0 1 1 1 1 1 1 1 1 1 1 1 1 1	TOT 1 4 1 6 8 2 1 2 2 3 2 2 0 0 0 2 3 4 1 1 1 4 1 1 6 8 2 1 2 2 3 3 2 2 3 3 3 3 4 1 1 1 1 1 1 1 1 1 1 1 1 1	PF 2 2 1 2 0 3 0 1 0 1 1 0 1 1 0 0 1 1 3 UVA 15 32	FD 0 3 0 2 0 0 1 0 0 0 0 0 0 6	2 16 2 9 8 6 12 0 3 2 0 0 0 0 0 0 0 0 0 0	0 7 2 4 0 0 0 3 4 0 0 0 0 0 0 0 0 0 0 0 0 0 0	0 1 1 0 0 0 0 0 0 0 0 0 0 0 0 0 0 0 0 0	0 0 2 2 1 0 1 1 0 0 0 0 0 0 7 7 iical	BS 0 1 0 2 1 0 2 1 0 1 0 1 0 0 1 0	BA 1 1 0 0 0 1 0 0 1 0 0 0 0 0 0 0 0 0 0 0 1 0 0 0 0 1 0 0 0 1 0 0 0 1 0 0 0 0 1 0 0 0 0 1 0 0 0 0 0 0 0 0 0 0 0 0 0	-1 15 2 27 29 25 4 7 10 -2 -2 -2 -2 2 22	2	** FG% 3PT% FT% 4FG% 3PT% FT% 3PT% FT%	12-25 3-4 2-4 14-29 2-7 1-2 26-54 5-11 3-6	48.0% 75.0% 50% 48.3% 28.6% 50% 48.1% 45.5% 50.0%
22 2 4 11 13 0 34 1 10 12 35 24 42 Tear Tota Bigg Bess Lead	Jordan Minor Reece Beekn Andrew Rohd Isaac McKne Ryan Dunn Blake Buchan Jacob Grove: Dante Harits Taine Murray Elijah Gertudu Leon Bond III Tristan How Bryce Walker n Is Scoring Run I Changes	nan () le () le () lan s 5 (1 st 14:48)	F 16:2 2 26:3 3 15:4 3 30:0 3 28:2 17:3 13:5 19:1 13:5 19:1 03:4 03:4 01:1 01:1 26 (2 ^{nc} 12(1 ^s) 1	MA 4 1-4 9 6-11 4 1-4 3 4-9 9 4-5 5 3-7 0 5-9 2 0-1 2 1-1 0 0-0 1 0-0 1 0-0 2 26-54 12:09) 1	M-A 0-0 1-1 0-2 1-3 0-0 0-0 2-4 0-0 1-1 0-0 0-0 0-0 0-0 0-0 0-0 0-0 0-0	M-A 0-0 3-4 0-0 0-0 0-0 0-0 0-0 0-0 0-0 0-0 0-0 0	0R 0 0 2 2 2 0 0 0 0 0 0 0 0 0 0 0 0 0 0	DR 1 4 1 4 6 2 1 2 3 2 2 0 0 2 30 1 1 1 4 1 4 1 4 1 4 1 4 1 2 3 2 2 0 0 0 1 1 1 1 1 1 1 1 1 1 1 1 1	TOT 1 4 1 6 8 2 1 2 2 2 0 0 0 2 34 WIA 1 3 1 3 1 3 7	PF 2 2 1 2 1 2 0 3 0 1 0 1 1 0 1 1 0 0 1 1 3 2 3 2 3	FD 0 3 0 2 0 0 1 0 0 0 0 0 0 6	2 16 2 9 8 6 12 0 3 2 0 0 0 0 0 0 0 60	0 7 2 4 0 0 0 3 4 0 0 0 0 0 0 0 0 0 0 0 0 0 0	0 1 1 0 0 0 0 0 0 0 0 0 0 0 0 0 0 0 0 0	0 0 2 2 1 0 1 1 1 0 0 0 0 0 0 7 iical	BS 0 1 0 2 1 0 2 1 0 1 0 2 1 0	BA 1 1 0 0 0 1 0 0 1 0 0 0 0 0 0 0 0 0 0 0 1 0 0 0 0 1 0 0 0 1 0 0 0 1 0 0 0 0 1 0 0 0 0 1 0 0 0 0 0 0 0 0 0 0 0 0 0	-1 15 2 27 29 25 4 7 10 -2 -2 -2 -2 2 22	2	** FG% 3PT% FT% 4FG% 3PT% FT% 3PT% FT%	12-25 3-4 2-4 14-29 2-7 1-2 26-54 5-11 3-6	48.0% 75.0% 50% 48.3% 28.6% 50% 48.1% 45.5% 50.0%
22 2 4 11 13 0 34 1 10 12 35 24 42 Tear Tota Bigg Bess Leac Time	Jordan Minor Reece Beekn Andrew Rohd Isaac McKne Ryan Dunn Blake Buchan Jacob Groves Dante Harris Taine Murray Elijah Gertrud Leon Bond III Tristan How Bryce Walker n Is Scoring Run	nan () le () le () lan s 5 (1 st 14:48)	F 16:2 3 26:3 3 15:4 3 30:0 3 28:2 22:2 17:3 13:5 19:1 03:4 01:1 01:1 26 (2 ⁿ⁰ 12(1 ^s	MA 4 1-4 9 6-11 4 1-4 9 6-12 3 4-9 9 4-55 5 3-7 0 1-2 0 1-2 0 1-2 0 0-1 1 0-0 26-54 9339)	M-A 0-0 1-1 0-2 1-3 0-0 0-0 0-0 2-4 0-0 1-1 0-0 0-0 0-0 0-0 0-0 0-0 0-0 0-0	M-A 0-0 3-4 0-0 0-0 0-0 0-0 0-0 0-0 0-0 0-0 0-0 0	0R 0 0 2 2 2 0 0 0 0 0 0 0 0 0 0 0 0 0 0	DR 1 4 1 4 6 2 1 2 3 2 2 0 0 2 30 1 1 2 2 2 0 0 2 30 1 1 2 2 2 0 0 0 2 30 2 2 2 0 0 0 0 1 1 1 1 1 1 1 1 1 1 1 1 1	TOT 1 4 1 6 8 2 1 2 2 3 2 2 0 0 0 2 3 4 1 1 1 4 1 1 6 8 2 1 2 2 3 3 2 2 3 3 3 3 4 1 1 1 1 1 1 1 1 1 1 1 1 1	PF 2 2 1 2 0 3 0 1 0 1 1 0 1 1 0 0 1 1 3 UVA 15 32	FD 0 3 0 2 0 0 1 0 0 0 0 0 0 0 0 0 0 0 0 0	2 16 2 9 8 6 12 0 3 2 0 0 0 0 0 0 0 60	0 7 2 4 0 0 0 3 3 4 0 0 0 0 0 0 0 0 0 0 0 0 0	0 1 1 0 0 0 0 0 0 0 0 0 0 0 0 0 0 0 0 0	0 0 2 2 1 0 1 1 1 0 0 0 0 0 0 7 iical	BS 0 1 0 2 1 0 2 1 0 1 0 2 1 0	BA 1 1 0 0 0 1 0 0 1 0 0 0 0 0 0 0 0 0 1 1 0 0 0 0 1 0 0 0 1 0 0 0 1 0 0 0 1 0 0 0 0 1 0 0 0 0 1 0 0 0 0 0 0 0 0 0 0 0 0 0	-1 15 2 27 29 25 4 7 10 -2 -2 -2 -2 2 22	2	** FG% 3PT% FT% 4FG% 3PT% FT% 3PT% FT%	12-25 3-4 2-4 14-29 2-7 1-2 26-54 5-11 3-6	48.0% 75.0% 50% 48.3% 28.6% 50% 48.1% 45.5% 50.0%

GAME 24 - VIRGINIA 80, FLORIDA STATE 76

NC	ад					02/10/	/irg 24 Do	inia mald L	at Flo	iox Sco orida r Cente Basket	State , Tallal	е	,			0	fficials	r: Jamie Luckie,		ance: 8,5
irgin	ia - 80		Re	cord: 19					. 1		-			-			_			
				FG	3P	FT		bou		Fouls		AS	то	sт		cks	+/-		ng By Pe	
	Name	F	Min 11:31	M-A 1-2	M-A 0-0	M-A			-	PF FC					BS	BA		1 st FG%	12-28	42.9
	Jordan Minor					0-0	1	0	1	3 0	2	0	0	0	0	-	8	3PT%	4-10	40.0
	Reece Beekm		36:14	7-16	0-3	7-11	1	3	4	4 9	21	5	3	2	0	2	-3	FT%	6-7	85.7
	Andrew Rohde	• •		2-5	2-3	2-2	0	1	1	3 1	8	4	1	1	0	2	2	2 nd FG%	14-24	58.3
	Isaac McKnee		34:21	8-12 0-0	5-7	8-9	1	4	5	0 5 5 1	29	2	2	0	0	1	11	3PT%	6-8	75.0
	Ryan Dunn	G	19:45		0-0		1	-	~		1			2				FT%	12-17	70.6
	Jacob Groves		22:11	4-8	2-2	0-0	1	2	3	4 2	10	0	0	2	0	1	9	GM FG%	26-52	50.0
	Blake Buchan	an		2-4	0-0			2	5	1 0 2 0	4	0			0	1	-9	3PT%	10-18	55.6
	Taine Murray		09:18	1-1	1-1	0-0	0	0	0		3	0	0	0	1	0	-1	FT%	18-24	75.04
	Dante Harris		10:29	1-4	0-2	0-0	1	2	3	1 0	2	4	2	0	0	1	1	Dead	Ball Rebo	ounds: 2
Fean							0	_	-				0							
Fota	s			26-52	10-18	18-24	9	18	27	23 18	80	18	8	5	1	8	4			
													CIIIII	Call	our	s::N0	JINE			
lond	a State - 76		Re	cord: 13	3-10 (7-	5)														
lorid	a State - 76		Re	cord: 13 FG	3-10 (7- 3P	5) FT	Re	bour	ds F	ouls	тр	46	то	ет	Blo	cks		Shootii	ng By Pe	eriod
	a State - 76 Name		Re Min			.,		bour DR '		Fouls	ΤР	AS	то	sт	Blo BS	CKS BA	+/-	Shootii 1 st FG%	ng By Pe 10-20	
		s F	Min	FG	3P	FT			TOT		TP 21	AS	то 3	ST			+/- 2			50.0
NO.	Name		Min	FG M-A	3P M-A	FT M-A	OR	DR	тот н 4	F FD 5 6 0 3		-			BS	BA		1 st FG%	10-20	50.0 0.0
NO.	Name Jamir Watkins	n F	Min 28:32 09:27 26:07	FG M-A 5-9 1-1 3-3	3P M-A 0-2 0-0 1-1	FT M-A 11-12 0-1 1-2	0R 1 0 0	DR 3 1 3	тот F 4 1	F FD 5 6 0 3 2 3	21 2 8	2 0 2	3 0 1	2 0 0	BS 2 1 3	BA 0 0	2 -5 2	1 st FG% 3PT%	10-20 0-5	50.0 0.0 90.9
NO. 2 5	Name Jamir Watkins De'Ante Gree	n F	Min 28:32 09:27	FG M-A 5-9 1-1	3P M-A 0-2 0-0	FT M-A 11-12 0-1	0R 1 0	DR 3	4 4 4 4 4 4 4 4 4 4 4 4 4 4 4 4 4 4 4	FFD 5 6 0 3 2 3 5 2	21 2 8 6	2	3 0	2 0 0	85 2 1	ва 0 0	2 -5 2 2	1 st FG% 3PT% FT%	10-20 0-5 10-11	50.0 0.0 90.9 51.9
NO. 2 5 11 1	Name Jamir Watkins De'Ante Gree Baba Miller Jalen Warley Darin Green J	n F F G	Min 28:32 09:27 26:07 25:49 23:31	FG M-A 5-9 1-1 3-3 2-7 2-9	3P M-A 0-2 0-0 1-1 0-1 0-6	FT M-A 11-12 0-1 1-2 2-4 1-1	0R 1 0 2 1	DR 3 1 3 5 1	4 1 3 7 2	F FD 5 6 0 3 2 3 5 2 0 1	21 2 8 6 5	2 0 2 2 0	3 0 1 1 0	2 0 0 0 0	BS 2 1 3 0 0	BA 0 0 1 0	2 -5 2 2 -5	1 st FG% 3PT% FT% 2 nd FG%	10-20 0-5 10-11 14-27	50.0 0.0 90.9 51.9 18.2
NO. 2 5 11 1	Name Jamir Watkins De'Ante Gree Baba Miller Jalen Warley	n F F G	Min 28:32 09:27 26:07 25:49	FG M-A 5-9 1-1 3-3 2-7	3P M-A 0-2 0-0 1-1 0-1	FT M-A 11-12 0-1 1-2 2-4	0R 1 0 2	DR 3 1 3 5	4 1 3 7 2	FFD 5 6 0 3 2 3 5 2	21 2 8 6	2 0 2 2	3 0 1 1	2 0 0	BS 2 1 3 0	BA 0 0 0	2 -5 2 2	1 st FG% 3PT% FT% 2 nd FG% 3PT%	10-20 0-5 10-11 14-27 2-11	50.0 0.0 90.9 51.9 18.2 72.7
NO. 2 5 11 1 22 0	Name Jamir Watkins De'Ante Gree Baba Miller Jalen Warley Darin Green J	n F F G Ir. G (son	Min 28:32 09:27 26:07 25:49 23:31	FG M-A 5-9 1-1 3-3 2-7 2-9	3P M-A 0-2 0-0 1-1 0-1 0-6	FT M-A 11-12 0-1 1-2 2-4 1-1	0R 1 0 2 1	DR 3 1 3 5 1	rot F 4 3 1 3 7 4 5 3 1	F FD 5 6 0 3 2 3 5 2 0 1 2 3 1 2	21 2 8 6 5	2 0 2 2 0	3 0 1 1 0	2 0 0 0 0	BS 2 1 3 0 0	BA 0 0 1 0	2 -5 2 2 -5	1 st FG% 3PT% FT% 2 nd FG% 3PT% FT%	10-20 0-5 10-11 14-27 2-11 16-22	50.0 0.0 90.9 51.9 18.2 72.7 51.1
NO. 2 5 11 1 22 0 3	Name Jamir Watkins De'Ante Gree Baba Miller Jalen Warley Darin Green J Chandler Jack	n F F G Ir. G Kson hen	Min 28:32 09:27 26:07 25:49 23:31 21:30	FG M-A 5-9 1-1 3-3 2-7 2-9 7-9	3P M-A 0-2 0-0 1-1 0-1 0-6 1-3	FT M-A 11-12 0-1 1-2 2-4 1-1 2-2	OR 1 0 2 1 0	DR 3 1 3 5 1 5	rot F 4 3 1 3 7 4 5 3 1	F FD 5 6 0 3 2 3 5 2 0 1 2 3	21 2 8 6 5 17 8 0	2 0 2 2 0 1	3 0 1 1 0 0	2 0 0 0 0 0	BS 2 1 3 0 0 0 0	BA 0 0 0 1 0 0	2 -5 2 2 -5 8	1 st FG% 3PT% FT% 2 nd FG% 3PT% FT% GM FG%	10-20 0-5 10-11 14-27 2-11 16-22 24-47	50.0 0.0 90.9 51.9 18.2 72.7 51.1 12.5
NO. 2 5 11 1 22 0 3	Name Jamir Watkins De'Ante Gree Baba Miller Jalen Warley Darin Green J Chandler Jack Cameron Cort	n F F G Ir. G kson hen wen	Min 28:32 09:27 26:07 25:49 23:31 21:30 19:45	FG M-A 5-9 1-1 3-3 2-7 2-9 7-9 2-2	3P M-A 0-2 0-0 1-1 0-1 0-1 0-6 1-3 0-0	FT M-A 11-12 0-1 1-2 2-4 1-1 2-2 4-4	OR 1 0 2 1 0 0 0	DR 3 1 3 5 1 5 1 5	rot F 4 1 3 2 7 1 5 2 1 0 2	F FD 5 6 0 3 2 3 5 2 0 1 2 3 1 2	21 2 8 6 5 17 8	2 0 2 2 0 1 0	3 0 1 1 0 0 1	2 0 0 0 0 0 0 0	BS 2 1 3 0 0 0 0 0	BA 0 0 1 0 0 0 0	2 -5 2 -5 2 -5 8 -4	1 st FG% 3PT% FT% 2 nd FG% 3PT% FT% 3PT% FT%	10-20 0-5 10-11 14-27 2-11 16-22 24-47 2-16	50.0° 0.0° 90.9° 51.9° 18.2° 72.7° 51.1° 12.5° 78.8°
NO. 2 5 11 22 0 3 10 20 23	Name Jamir Watkins De'Ante Gree Baba Miller Baba Miller Jalen Warley Darin Green J Chandler Jack Cameron Corl Taylor Bol Bow Josh Nickelbe Primo Spears	n F G Ir. G Kson hen wen	Min 28:32 09:27 26:07 25:49 23:31 21:30 19:45 07:29 10:17 17:24	FG M-A 5-9 1-1 3-3 2-7 2-9 7-9 2-2 0-1 1-3 0-1	3P M-A 0-2 0-0 1-1 0-1 0-6 1-3 0-0 0-1 0-2 0-0 0-1 0-2 0-0	FT M-A 11-12 0-1 1-2 2-4 1-1 2-2 4-4 0-0 0-0 0-0 0-0	OR 1 0 2 1 0 0 0 0 0 0 2	DR 3 1 3 5 1 5 1 5 1 0 1 0	rot F 4 1 3 7 2 5 5 1 0 1 2	F FD 5 6 0 3 2 3 5 2 0 1 2 3 1 2 0 0 1 0	21 2 8 6 5 17 8 0 2 0	2 0 2 2 0 1 0 0 0 0 0 1	3 0 1 1 0 0 1 1 0 0	2 0 0 0 0 0 0 0 1 0 0	BS 2 1 3 0 0 0 0 0 1 0 0 0	BA 0 0 1 0 0 0 0 0 0 0 0 0 0	2 -5 2 2 -5 8 -4 -3 -7 -5	1 st FG% 3PT% FT% 2 nd FG% 3PT% FT% 3PT% FT%	10-20 0-5 10-11 14-27 2-11 16-22 24-47 2-16 26-33	50.0° 0.0° 90.9° 51.9° 18.2° 72.7° 51.1° 12.5° 78.8°
NO. 2 5 11 1 22 0 3 10 20 23	Name Jamir Watkins De'Ante Gree Baba Miller Jalen Warley Darin Green J Chandler Jack Cameron Corl Taylor Bol Bos Josh Nickelbe	n F G Ir. G Kson hen wen	Min 28:32 09:27 25:49 23:31 21:30 19:45 07:29 10:17 17:24 07:13	FG M-A 5-9 1-1 3-3 2-7 2-9 7-9 2-2 0-1 1-3 0-1 1-2	3P M-A 0-2 0-0 1-1 0-1 0-1 0-6 1-3 0-0 0-1 0-2 0-0 0-0 0-0	FT M-A 11-12 0-1 1-2 2-4 1-1 2-2 4-4 0-0 0-0 0-0 0-0 2-2	OR 1 0 2 1 0 0 0 0 0 0	DR 3 1 3 5 1 5 1 5 1 0 1	rot F 4 1 1 1 3 2 7 2 5 2 1 1 0 2 1 1 2 1 0 2 0 1 2 0	F FD 5 6 0 3 2 3 5 2 0 1 2 3 1 2 2 0 0 0 1 0 0 0 1 0 0 0	21 2 8 6 5 17 8 0 2 0 4	2 0 2 2 0 1 0 0 0 0 0 1 0	3 0 1 1 0 0 1 1 1 0	2 0 0 0 0 0 0 1 0 0 0 0	BS 2 1 3 0 0 0 0 0 1 0 0 1 0 1 0 1	BA 0 0 1 0 0 0 0 0 0 0 0 0 0 0	2 -5 2 2 -5 8 -4 -3 -7 -5 -3	1 st FG% 3PT% FT% 2 nd FG% 3PT% FT% 3PT% FT%	10-20 0-5 10-11 14-27 2-11 16-22 24-47 2-16 26-33	50.0 0.0 90.9 51.9 18.2 72.7 51.1 12.5 78.8
NO. 2 5 11 1 22 0 3 10 20 23 33 12	Name Jamir Watkins De'Ante Greei Baba Miller Jalen Warley Darin Green J Chandler Jack Cameron Corl Taylor Bol Boo Josh Nickelbe Primo Spears Jaylan Gainey Tom House	n F G Ir. G Kson hen wen	Min 28:32 09:27 26:07 25:49 23:31 21:30 19:45 07:29 10:17 17:24	FG M-A 5-9 1-1 3-3 2-7 2-9 7-9 2-2 0-1 1-3 0-1	3P M-A 0-2 0-0 1-1 0-1 0-6 1-3 0-0 0-1 0-2 0-0 0-1 0-2 0-0	FT M-A 11-12 0-1 1-2 2-4 1-1 2-2 4-4 0-0 0-0 0-0 0-0	OR 1 0 2 1 0 2 1 0 0 0 0 2 0 1 0 1 0 1 0 1 0 2 1 0 0 2 1 0 0 2 1 0 0 2 1 0 0 1 0 0 1 0 0 1 0 0 1 0 0 0 1 0 0 0 1 0 0 0 1 0 0 0 1 0 0 0 0 0 0 0 0 0 0 0 0 0	DR 3 1 3 5 1 5 1 0 1 0 0 0 0	rot F 4 3 1 9 3 3 7 9 2 9 5 3 1 9 5 3 1 9 2 9 5 3 1 9 9 9 9 9 9 9 9 9 9 9 9 9 9 9 9 9 9 9	F FD 5 6 0 3 2 3 5 2 0 1 2 3 1 2 0 0 1 0	21 2 8 6 5 17 8 0 2 0 4 3	2 0 2 2 0 1 0 0 0 0 0 1	3 0 1 1 0 0 1 1 0 0 1 1 0 0 1 1	2 0 0 0 0 0 0 0 1 0 0	BS 2 1 3 0 0 0 0 0 1 0 0 0	BA 0 0 1 0 0 0 0 0 0 0 0 0 0	2 -5 2 2 -5 8 -4 -3 -7 -5	1 st FG% 3PT% FT% 2 nd FG% 3PT% FT% 3PT% FT%	10-20 0-5 10-11 14-27 2-11 16-22 24-47 2-16 26-33	50.0° 0.0° 90.9° 51.9° 18.2° 72.7° 51.1° 12.5° 78.8°
NO. 2 5 11 1 22 0 3 10 20 23 33 12	Name Jamir Watkins De'Ante Greei Baba Miller Jalen Warley Darin Green J Chandler Jack Cameron Corl Taylor Bol Boo Josh Nickelbe Primo Spears Jaylan Gainey Tom House	n F G Ir. G Kson hen wen	Min 28:32 09:27 25:49 23:31 21:30 19:45 07:29 10:17 17:24 07:13	FG M-A 5-9 1-1 3-3 2-7 2-9 7-9 2-2 0-1 1-3 0-1 1-2	3P M-A 0-2 0-0 1-1 0-1 0-1 0-6 1-3 0-0 0-1 0-2 0-0 0-0 0-0	FT M-A 11-12 0-1 1-2 2-4 1-1 2-2 4-4 0-0 0-0 0-0 0-0 2-2	0R 1 0 2 1 0 0 0 0 0 0 2 0 0	DR 3 1 3 5 1 5 1 0 1 0 0	rot F 4 1 1 1 3 2 7 2 5 2 1 1 0 2 1 1 2 1 0 2 0 1 2 0	F FD 5 6 0 3 2 3 5 2 0 1 2 3 1 2 2 0 0 0 1 0 0 0 1 0 0 0	21 2 8 6 5 17 8 0 2 0 4	2 0 2 2 0 1 0 0 0 0 0 1 0	3 0 1 1 0 0 1 1 0 0 1 1 0 0	2 0 0 0 0 0 0 1 0 0 0 0	BS 2 1 3 0 0 0 0 0 1 0 0 1 0 1 0 1	BA 0 0 1 0 0 0 0 0 0 0 0 0 0 0	2 -5 2 2 -5 8 -4 -3 -7 -5 -3	1 st FG% 3PT% FT% 2 nd FG% 3PT% FT% 3PT% FT%	10-20 0-5 10-11 14-27 2-11 16-22 24-47 2-16 26-33	50.0 0.0 90.9 51.9 18.2 72.7 51.1 12.5 78.8
NO. 2 5 11 1 22 0 3 10 20 23 33 12 Team	Name Jamir Watkins De'Ante Greee Baba Miller Jalen Warley Darin Green J Chandler Jack Cameron Corl Taylor Bol Bon Josh Nickelbe Primo Spears Jaylan Gainey Tom House	n F G Ir. G Kson hen wen	Min 28:32 09:27 25:49 23:31 21:30 19:45 07:29 10:17 17:24 07:13	FG M-A 5-9 1-1 3-3 2-7 2-9 7-9 2-2 0-1 1-3 0-1 1-2	3P M-A 0-2 0-0 1-1 0-1 0-1 0-6 1-3 0-0 0-1 0-2 0-0 0-0 0-0	FT M-A 11-12 0-1 1-2 2-4 1-1 2-2 4-4 0-0 0-0 0-0 0-0 2-2	OR 1 0 2 1 0 0 0 0 0 0 2 0 1 2 0 1 2 0 1 2 0 1 0 0 2 1 0 0 2 1 0 0 2 1 0 0 2 1 0 0 0 2 1 0 0 0 0 0 0 0 0 0 0 0 0 0	DR 3 3 5 1 5 1 5 1 0 1 0 0 0 0	rot r 4 3 1 3 2 1 5 3 1 5 1 0 2 0 1 0 2 0 1 0 2	F FD 5 6 0 3 2 3 5 2 0 1 2 3 1 2 2 0 0 0 1 0 0 0 1 0 0 0	21 2 8 6 5 17 8 0 2 0 4 3	2 0 2 2 0 1 0 0 0 0 0 1 0	3 0 1 1 0 0 1 1 0 0 1 1 0 0 1 1	2 0 0 0 0 0 0 0 1 0 0 0	BS 2 1 3 0 0 0 0 0 1 0 0 1 0 1 0 1	BA 0 0 1 0 0 0 0 0 0 0 0 0 0 0	2 -5 2 2 -5 8 -4 -3 -7 -5 -3	1 st FG% 3PT% FT% 2 nd FG% 3PT% FT% 3PT% FT%	10-20 0-5 10-11 14-27 2-11 16-22 24-47 2-16 26-33	50.0 0.0 90.9 51.9 18.2 72.7 51.1 12.5 78.8
NO. 2 5 11 1 22 0 3 10 20 23 33 12 Team	Name Jamir Watkins De'Ante Greee Baba Miller Jalen Warley Darin Green J Chandler Jack Cameron Corl Taylor Bol Bon Josh Nickelbe Primo Spears Jaylan Gainey Tom House	n F G (r. G (sson hen wen yrry	Min 28:32 09:27 26:07 25:49 23:31 21:30 19:45 07:29 10:17 17:24 07:13 02:56	FG M-A 5-9 1-1 3-3 2-7 2-9 7-9 2-2 0-1 1-3 0-1 1-2 0-0 24-47	3P M-A 0-2 0-0 1-1 0-1 0-6 1-3 0-0 0-1 0-2 0-0 0-0 0-0 0-0 0-0 0-0	FT MA 11-12 0-1 1-2 2-4 1-1 2-2 4-4 0-0 0-0 0-0 0-0 2-2 3-5	OR 1 0 2 1 0 0 0 0 0 0 2 0 1 2 0 1 2 0 1 2 0 1 0 0 2 1 0 0 2 1 0 0 2 1 0 0 2 1 0 0 0 2 1 0 0 0 0 0 0 0 0 0 0 0 0 0	DR 3 3 5 1 5 1 5 1 0 1 0 0 0 0	rot r 4 3 1 3 3 3 7 9 2 1 5 3 1 9 5 3 1 9 2 9 0 1 1 9 2 9 1 9 2 9 1 9 2 9 1 9 2 9 1 9 2 9 1 9 1 9 2 9 1 9 2 9 1 9 1 9 2 9 1 9 1 9 2 9 1 9 1 9 2 9 1	PF FD 5 6 0 3 2 3 5 2 0 1 2 3 1 2 0 0 1 0 0 1 0 2	21 2 8 6 5 17 8 0 2 0 4 3 0	2 0 2 0 1 0 0 0 1 0 0 0 1 0 0 8	3 0 1 1 0 0 1 1 0 0 1 1 0 0 1 1 0 9	2 0 0 0 0 0 0 0 0 0 0 0 0 0 0 0 0 0 0 0	BS 2 1 3 0 0 0 0 0 0 0 1 0 0 1 0 0 1 8	BA 0 0 1 0 0 0 0 0 0 0 0 0 0 0	2 -5 2 2 -5 8 -4 -3 -7 -5 -3 -2 -4	1 st FG% 3PT% FT% 2 nd FG% 3PT% FT% 3PT% FT%	10-20 0-5 10-11 14-27 2-11 16-22 24-47 2-16 26-33	50.0° 0.0° 90.9° 51.9° 18.2° 72.7° 51.1° 12.5° 78.8°
NO. 2 5 11 1 22 0 3 10 20 23 33 12 Team Total	Name Jamir Watkins De'Ante Greet Baba Miller Jalen Warley Darin Green J Chandler Jack Cameron Corl Taylor Bol Boo Josh Nickelbe Primo Spears Jaylan Gainey Tom House	n F F G (son hen wen rrry /	Min 28:32 09:27 26:07 25:49 23:31 21:30 19:45 07:29 10:17 17:24 07:13 02:56	FG M-A 5-9 1-1 3-3 2-7 2-9 7-9 2-2 0-1 1-3 0-1 1-2 0-0 24-47	3P M-A 0-2 0-0 1-1 0-6 1-3 0-0 0-1 0-2 0-0 0-0 0-0 0-0 2-16	FT MA 11-12 0-1 1-2 2-4 1-1 2-2 4-4 0-0 0-0 0-0 0-0 2-2 3-5	OR 1 0 2 1 0 0 0 0 0 0 2 0 1 2 0 1 2 0 1 2 0 1 0 0 2 1 0 0 2 1 0 0 2 1 0 0 2 1 0 0 0 2 1 0 0 0 0 0 0 0 0 0 0 0 0 0	DR 3 3 5 1 5 1 5 1 0 1 0 0 0 0	rot F 4 1 1 1 3 2 7 2 5 1 0 1 1 1 2 1 1 1 2 1 1 1 2 1 2 1	F FD 5 6 0 3 2 3 5 2 3 5 2 3 5 2 0 1 2 0 0 0 1 2 0 0 1 0 2 8 23 3 35 2 3 3 4 3 5 2 0 1 0 2	21 2 8 6 5 17 8 0 2 0 4 3 0 76	2 0 2 2 0 1 0 0 0 0 1 0 0 0 1 0 0 8 Te	3 0 1 1 0 0 1 1 0 0 1 1 0 0 1 1 0 9 9	2 0 0 0 0 0 0 0 0 0 0 0 0 0 0 0 0 0 0 0	BS 2 1 3 0 0 0 0 1 0 1 0 1 0 8 Foul:	BA 0 0 0 1 0 0 0 0 0 0 0 0 0 0 0 0 0 0 0	2 -5 2 2 -5 8 -4 -3 -7 -5 -3 -2 -4	1 st FG% 3PT% FT% 2 nd FG% 3PT% FT% 3PT% FT%	10-20 0-5 10-11 14-27 2-11 16-22 24-47 2-16 26-33	50.0 0.0 90.9 51.9 18.2 72.7 51.1 12.5 78.8
NO. 2 5 11 1 22 0 3 10 20 23 33 12 Team Total	Name Jamir Watkins De'Ante Greee Baba Miller Jalen Warley Darin Green J Chandler Jack Cameron Corl Taylor Bol Bon Josh Nickelbe Primo Spears Jaylan Gainey Tom House	n F F G (son hen men mrry /	Min 28:32 09:27 26:07 25:49 23:31 21:30 19:45 07:29 10:17 17:24 07:13 02:56	FG M-A 5-9 1-1 3-3 2-7 2-9 7-9 2-2 0-1 1-3 0-1 1-2 0-0 24-47	3P M-A 0-2 0-0 1-1 0-6 1-3 0-0 0-1 0-2 0-0 0-1 0-2 0-0 0-0 0-0 0-0 0-0 0-0 0-0	FT M-A 11-12 0-1 1-2 2-4 1-1 2-2 4-4 0-0 0-0 0-0 0-0 2-2 3-5 26-33	OR 1 0 2 1 0 0 0 0 0 0 2 0 1 2 0 1 2 0 1 2 0 1 0 0 2 1 0 0 2 1 0 0 2 1 0 0 2 1 0 0 0 2 1 0 0 0 0 0 0 0 0 0 0 0 0 0	DR 3 1 3 5 1 5 1 0 1 0 0 0 0 20	rot F 4 1 1 1 3 2 7 2 5 1 0 1 1 1 2 1 1 1 2 1 1 1 2 1 2 1	F FD 5 6 0 3 2 3 5 2 3 5 2 3 5 2 0 1 2 0 0 0 1 2 0 0 1 0 2 8 23 3 35 2 3 3 4 3 5 2 0 1 0 2	21 2 8 6 5 17 8 0 2 0 4 3 0	2 0 2 2 0 1 0 0 0 1 0 0 0 1 0 0 0 1 0 0 0 1 0 0 0 1 7 0 0 1 0 0 0 1 0 0 0 1 0 0 1 0 0 0 1 1 0 0 0 1 1 0 0 0 1 1 0 0 0 1 1 0 0 0 1 1 0 0 0 1 1 0 0 0 0 1 1 0	3 0 1 1 0 0 1 1 0 0 1 1 0 0 1 1 0 9 9 chni	2 0 0 0 0 0 0 0 0 0 0 0 0 0 0 0 0 0 0 0	BS 2 1 3 0 0 0 0 1 0 1 0 1 0 8 Foul: Corri	BA 0 0 0 1 0 0 0 0 0 0 0 0 0 0 0 0 0 0 0	2 -5 2 2 -5 8 -4 -3 -7 -5 -3 -2 -4	1 st FG% 3PT% FT% 2 nd FG% 3PT% FT% 3PT% FT%	10-20 0-5 10-11 14-27 2-11 16-22 24-47 2-16 26-33	50.0° 0.0° 90.9° 51.9° 18.2° 72.7° 51.1° 12.5° 78.8°
NO. 2 5 11 1 22 0 3 10 20 23 33 12 Team Total Bigg	Name Jamir Watkins De'Ante Greet Baba Miller Jalen Warley Darin Green J Chandler Jack Cameron Corl Taylor Bol Boo Josh Nickelbe Primo Spears Jaylan Gainey Tom House	n F F G (son hen wen rrry /	Min 28:32 09:27 26:07 25:49 23:31 21:30 19:45 07:29 10:17 17:24 07:13 02:56	FG M-A 5-9 1-1 3-3 2-7 2-9 7-9 2-2 0-1 1-3 0-1 1-2 0-0 24-47 24-47	3P M-A 0-2 0-0 1-1 0-6 1-3 0-0 0-1 0-2 0-0 0-1 0-2 0-0 0-0 0-0 0-0 0-0 0-0 0-0	FT M-A 11-12 0-1 1-2 2-4 1-1 2-2 4-4 0-0 0-0 0-0 0-0 0-2-2 3-5 26-33 ts from overs	OR 1 0 2 1 0 0 0 0 0 0 2 0 1 2 0 1 2 0 1 2 0 1 0 0 2 1 0 0 2 1 0 0 2 1 0 0 2 1 0 0 0 2 1 0 0 0 0 0 0 0 0 0 0 0 0 0	DR 3 1 3 5 1 5 1 0 0 0 0 0 20 UV	or F 4 1 1 1 3 2 5 2 1 2 0 2 1 1 2 1 1 2 1 1 2 1 1 2 2 2 1 1 2 2 1 1 2 2 3 1 4 FS	PF FD 5 6 0 3 2 3 2 3 5 2 0 1 2 2 0 0 1 2 0 0 1 0 2 0 0 1 0 2	21 2 8 6 5 17 8 0 2 0 4 3 0 4 3 0 76	2 0 2 2 0 1 0 0 0 1 0 0 0 1 0 0 0 1 0 0 8 8 Te	3 0 1 1 0 0 1 1 0 0 1 1 0 9 9 chni t 2	2 0 0 0 0 0 0 0 0 0 0 0 0 0 0 0 0 0 0 0	BS 2 1 3 0 0 0 0 0 1 0 0 1 0 0 1 0 1 0 1 0 1 0 1 0 1 0 1 0 1 0 1 0 1 0 1 0 8 Foul: Corring	BA 0 0 0 0 0 0 0 0 0 0 0 0 0 0 0 0 0 0 0	2 -5 2 2 -5 8 -4 -3 -7 -5 -3 -2 -4	1 st FG% 3PT% FT% 2 nd FG% 3PT% FT% 3PT% FT%	10-20 0-5 10-11 14-27 2-11 16-22 24-47 2-16 26-33	50.0° 0.0° 90.9° 51.9° 18.2° 72.7° 51.1° 12.5° 78.8°
NO. 2 5 11 1 22 0 3 10 20 23 33 12 Team Total Bigg	Name Jamir Watkins De'Ante Greee Baba Miller Jalen Wartey Darin Green J Chandler Jack Cameron Cori Cameron Cori Cameron Cori Zaylor Bol Bo Josh Nickelbe Primo Spears Jaylan Gainey Tom House 1 is est lead	n F F G (son hen wen arry / / / / / / / / //////////////////	Min 28:32 09:27 26:07 25:49 23:31 21:30 19:45 07:29 10:17 17:24 07:13 02:56 FS 2 (1 st 9(2 nd	FG M-A 5-9 1-1 3-3 2-7 2-9 7-9 2-2 0-1 1-3 0-1 1-2 0-0 24-47 24-47	3P M-A 0-2 0-0 1-1 0-1 0-1 0-1 0-0 0-1 0-2 0-0 0-0 0-0 0-0 0-0 0-0 0-0	FT M-A 11-12 0-1 1-2 2-4 1-1 2-2 4-4 0-0 0-0 0-0 0-0 0-2-2 3-5 26-33 ts from overs	OR 1 0 2 1 0 0 0 0 0 0 2 0 1 2 9 9	DR 3 1 3 5 1 5 1 0 1 0 0 0 0 20 VV 8	or F 4 1 1 1 3 2 5 2 1 2 1 1 0 2 1 1 2 1 1 2 2 1 2 2 2 2 2 2 1 1 2 2 2 1 4 FS 7 7	F FD 5 6 0 3 2 3 5 2 0 1 2 0 1 2 2 0 0 1 0 1 0 2	21 2 8 6 5 17 8 0 2 0 4 3 0 76	2 0 2 2 0 1 0 0 0 1 0 0 0 1 0 0 0 1 0 0 0 1 0 0 0 1 7 0 0 1 0 0 0 1 0 0 0 1 0 0 1 0 0 0 1 1 0 0 0 1 1 0 0 0 1 1 0 0 0 1 1 0 0 0 1 1 0 0 0 1 1 0 0 0 0 1 1 0	3 0 1 1 0 0 1 1 0 0 1 1 0 9 9 chni t 2	2 0 0 0 0 0 0 0 0 0 0 0 0 0 0 0 0 0 0 0	BS 2 1 3 0 0 0 0 1 0 1 0 1 0 8 Foul: Corri	BA 0 0 0 0 0 0 0 0 0 0 0 0 0 0 0 0 0 0 0	2 -5 2 2 -5 8 -4 -3 -7 -5 -3 -2 -4	1 st FG% 3PT% FT% 2 nd FG% 3PT% FT% 3PT% FT%	10-20 0-5 10-11 14-27 2-11 16-22 24-47 2-16 26-33	50.09 90.99 51.99 18.29 72.79 51.19 12.59 78.89
NO. 2 5 11 22 0 3 10 20 23 33 12 Tean Total Bigg Best Lead	Name Jamir Watkins De'Ante Greee Baba Miler Jalen Warley Darin Green J Chandler Jaze Cameron Con Taylor Bol Boo Josh Nickelbe Primo Spears Josh Nickelbe Tom House Tom House test lead Scoring Run	n F F G G G G G G G G G G G G G G G G G G	Min 28:32 09:27 26:07 25:49 20:31 19:45 07:29 10:17 17:24 07:13 02:56 FS 2 (1 st 9(2 nd	FG M-A 5-9 1-1 3-3 2-7 2-9 7-9 2-2 0-1 1-3 0-1 1-2 0-0 24-47 24-47	3P M-A 0-2 0-0 1-1 0-1 0-1 0-1 0-2 0-0 0-0 0-0 0-0 0-0 0-0 0-0	FT M-A 11-12 0-1 1-2 2-4 1-1 2-2 4-4 0-0 0-0 0-0 0-0 2-2 3-5 26-33 ts from overs	OR 1 0 2 1 0 0 0 0 0 0 2 0 1 2 9 9	DR 3 1 3 5 1 5 1 0 1 0 0 0 0 0 20 UV/ 8 26	or F 4 1 1 1 3 2 1 1 3 2 1 1 5 2 1 1 0 2 1 1 2 0 1 1 2 2 1 1 2 2 1 1 2 2 1 1 2 2 1 1 2 2 1 1 2 2 1 1 2 2 1 1 2 1 3 3 3 3 4 FS 3 3	PF FD 5 6 0 3 2 3 5 2 0 1 2 0 1 2 2 0 1 0 2 0 0 1 0 2	21 2 8 6 5 17 8 0 2 0 4 3 0 4 3 0 76	2 0 2 2 0 1 0 0 0 1 0 0 0 1 0 0 0 1 0 0 8 8 Te	3 0 1 1 0 0 1 1 0 0 1 1 0 0 1 1 0 0 1 1 0 0 9 9 chni e	2 0 0 0 0 0 0 0 0 0 0 0 0 0 0 0 0 0 0 0	BS 2 1 3 0 0 0 0 0 1 0 0 1 0 0 1 0 1 0 1 0 1 0 1 0 1 0 1 0 1 0 1 0 1 0 1 0 8 Foul: Corring	BA 0 0 0 1 0 0 0 0 0 0 0 0 0 0 0 0 0 0 0	2 -5 2 2 -5 8 -4 -3 -7 -5 -3 -2 -4	1 st FG% 3PT% FT% 2 nd FG% 3PT% FT% 3PT% FT%	10-20 0-5 10-11 14-27 2-11 16-22 24-47 2-16 26-33	50.09 90.99 51.99 18.29 72.79 51.19 12.59 78.89

PAGE 9

	илар - 74			cord: 16		02/1	3/24 .	John F	Paul Jor Paul Jor Ila vs Pl	nes A	rena,	Charl	ottesvi	lle	Offic	cials:	Clarer	ice Arm	strong,	Brian O't		ration: 13 ince: 13,8 ymie Styo
ntiso	urgn - 74		Re	FG	-8 (7-6) 3P	FT	B	ehoi	unds	Fo	uls	1				Blo	icks			Shooti	ng By Pe	riod
NO.	Name		Min	M-A	M-A	M-A	1	DR		PF	FD	TP	AS	то	ST	BS	BA	+/-		FG%	12-27	44 4%
2	Blake Hinson	F	36:54	11-19	5-13	0-0	1	3	4	1	0	27	2	0	1	0	1	12	1	3PT%	8-19	42.1%
55	Zack Austin	F	17:32	1-2	1-2	0-0	0	0	0	1	0	3	0	0	0	0	0	-15		FT%	3-3	100%
33	Federiko Federiko	С	19:21	1-2	0-0	0-0	1	2	3	1	0	2	1	2	0	2	1	-4	ond	FG%	14-31	45.2%
7	Carlton Carrington	G	36:20	3-8	2-6	1-2	0	8	8	3	5	9	6	3	0	0	1	12	-	3PT%	6-13	46.2%
15	Jaland Lowe	G	36:54	5-11	2-3	0-1	2	2	4	0	5	12	2	1	0	0	1	12		FT%	5-8	62.5%
5	Ishmael Leggett		29:14	2-11	2-5	7-8	4	4	8	3	4	13	2	1	3	0	2	24	GM	FG%	26-58	44.8%
24	William Jeffress		03:06	0-0	0-0	0-0	0	0	0	1	0	0	0	0	0	0	0	-1		3PT%	14-32	43.8%
	Outline Disc Outline		20:39	3-5	2-3	0-0	1	3	4	1	0	8	1	0	1	0	0	15		FT%	8-11	72.7%
25	Guillermo Diaz Graham																					
25 Tear			20.00				2	2	4			0		1						Dead	Ball Rebo	unds: 2.
Tear	n		20.00	26-58	14-32	8-11	2 11	_	4 35	11	14	0 74	14	8	5	2	6	11		Dead	Ball Rebo	unds: 2,
Tear Tota	n			26-58	-6 (10-4	4)	11	24	35			-		8 echn	ical	Fou	ls::N	11 IONE				,
Tear Tota 'irgir	n Is			26-58			11 Re	_	35 nds	Foi		-		8 echn	-	-	ls::N	_		Shooti	Ball Rebo ng By Pe 13-27	,
Tear Tota	n Is ia - 63	F	Re	26-58 cord: 19 FG	-6 (10-4 3P) FT	11 Re	24	35 nds	For	uls	74	Т	8 echn	ical	Fou Blo	ls::N	IONE		Shooti	ng By Pe	eriod
Tear Tota Tirgir NO.	n Is Ia - 63 Name	FG	Re	26-58 cord: 19 FG M-A	-6 (10-4 3P M-A) FT M-A	11 Re OR	24 bou	35 nds TOT	For	JIS FD	74 TP	AS	8 echn TO	st	Fou Blo BS	IS::N cks BA	ione +/-	1 st	Shooti FG%	ng By Po 13-27	eriod 48.1%
Tear Tota Tota Irgir NO. 22	n is ia - 63 Name Jordan Minor		Re Min 07:40	26-58 cord: 19 FG M-A 2-4	-6 (10-4 3P M-A 0-0	FT M-A 0-0	11 Re OR 0	24 bou DR 0	35 nds тот 0	For PF	JIS FD 0	74 74 TP 4	AS 0	8 echn TO 0	st 0	Fou Blo BS 0	IS::N Cks BA	+/- 6	1 st	Shooti FG% 3PT% FT%	ng By Pe 13-27 2-6	eriod 48.1% 33.3% 100%
Tear Tota Tirgir NO. 22 2	n ls la - 63 Name Jordan Minor Reece Beekman Andrew Rohde	G	Re Min 07:40 33:25	26-58 cord: 19 FG M-A 2-4 8-14	-6 (10-4 3P M-A 0-0 0-1	FT M-A 0-0 3-4	11 Re 0R 0	24 bou DR 0 6	35 nds тот 0 6	For PF 1 3	JIS FD 0 4	74 74 4 19	AS 0 5	8 echn TO 0 2	ST 0 1	Fou Blo BS 0 0	Cks BA 1	+/- 6 -7	1 st	Shooti FG% 3PT%	ng By Pe 13-27 2-6 3-3	eriod 48.1% 33.3%
Tear Tota Tota Irgir NO. 22 2 4	n Is Ia - 63 Name Jordan Minor Reece Beekman	G	Re Min 07:40 33:25 26:19	26-58 cord: 19 FG M-A 2-4 8-14 1-4	-6 (10-4 3P M-A 0-0 0-1 1-2	FT M-A 0-0 3-4 0-0	11 Re 0R 0 0 0	24 bou DR 0 6 0	35 nds TOT 0 6 0	Foi PF 1 3 1	JIS FD 0 4 0	74 74 4 19 3	AS 0 5 6	8 echn TO 0 2 0	ST 0 1 0	Fou Blo BS 0 0 0	cks BA 1 1 0	+/- 6 -7 -1	1 st 2 nd	Shooti FG% 3PT% FT% FG%	ng By Pe 13-27 2-6 3-3 12-23	48.1% 48.1% 33.3% 100% 52.2%
Fota Fota NO. 22 2 4 11	n is - 63 Name Jordan Minor Reece Beekman Andrew Rohde Isaac McKneely	G G	Re Min 07:40 33:25 26:19 36:56	26-58 FG M-A 2-4 8-14 1-4 5-9	-6 (10-4 3P M-A 0-0 0-1 1-2 2-6	FT M-A 0-0 3-4 0-0 3-3	11 Re OR 0 0 0 0 0	24 bou DR 0 6 0 3	35 nds ToT 0 6 0 3	For PF 1 3 1 2	JIS FD 0 4 0 1	74 74 4 19 3 15	AS 0 5 6 3	8 echn 0 2 0 1	ST 0 1 0 0	Fou Blo BS 0 0 0 0	cks BA 1 1 0 0	+/- 6 -7 -1	1 st 2 nd	Shooti FG% 3PT% FT% FG% 3PT%	ng By Po 13-27 2-6 3-3 12-23 2-8	eriod 48.19 33.39 1009 52.29 25.09 609
Tear Tota Tota NO. 22 2 4 11 13	n Is Jar 63 Name Jordan Minor Reece Beekman Andrew Rohde Isaac McKneely Ryan Dunn	G G	Re Min 07:40 33:25 26:19 36:56 35:09	26-58 FG M-A 2-4 8-14 1-4 5-9 4-6	-6 (10-4 3P M-A 0-0 0-1 1-2 2-6 0-0	FT M-A 0-0 3-4 0-0 3-3 0-2	11 Re OR 0 0 0 1	24 bou DR 0 6 0 3 2	35 nds ToT 0 6 0 3 3	Foi PF 1 3 1 2 3	JIS FD 0 4 0 1 3	74 74 19 3 15 8	AS 0 5 6 3 1	8 echn 0 2 0 1 1	ST 0 1 0 0 0	Fou Blo BS 0 0 0 0 5	cks BA 1 1 0 0	+/- 6 -7 -1 -13 -9	1 st 2 nd GM	Shooti FG% 3PT% FT% FG% 3PT% FT%	ng By Pe 13-27 2-6 3-3 12-23 2-8 6-10	eriod 48.1% 33.3% 100% 52.2% 25.0% 60% 50.0%
Tear Tota Tota NO. 22 2 4 11 13 0	n is - 63 Name Jordan Minor Reece Beekman Andrew Rohde Isaac McKneely Ryan Dunn Blake Buchanan	G G	Re Min 07:40 33:25 26:19 36:56 35:09 13:07	26-58 FG M-A 2-4 8-14 1-4 5-9 4-6 2-3	-6 (10-4 3P M-A 0-0 0-1 1-2 2-6 0-0 0-0 0-0	FT M-A 0-0 3-4 0-0 3-3 0-2 0-0	111 Re OR 0 0 0 1 0	24 bou DR 0 6 0 3 2 1	35 nds ToT 0 6 0 3 3 3 1	For PF 1 3 1 2 3 1	JIS FD 0 4 0 1 3 1	74 74 19 3 15 8 4	AS 0 5 6 3 1 1	8 echn 0 2 0 1 1 1 1	ST 0 1 0 0 0 1	Fou Blo BS 0 0 0 0 5 1	cks BA 1 1 0 0 0	+/- 6 -7 -1 -13 -9 -11	1 st 2 nd GM	Shooti FG% 3PT% FT% FG% 3PT% FT% FG%	ng By Pe 13-27 2-6 3-3 12-23 2-8 6-10 25-50	eriod 48.1% 33.3% 100% 52.2% 25.0%
Tear Tota NO. 22 2 4 11 13 0 10	n is is - 63 Name Jordan Minor Reece Beekman Andrew Rohde Isaac McKneely Ryan Dunn Blake Buchanan Taine Murray	G G	Re 07:40 33:25 26:19 36:56 35:09 13:07 13:20	26-58 FG M-A 2-4 8-14 1-4 5-9 4-6 2-3 1-2	-6 (10-4 3P M-A 0-0 0-1 1-2 2-6 0-0 0-0 0-1	FT M-A 0-0 3-4 0-0 3-3 0-2 0-0 1-2	111 Re OR 0 0 0 1 0 0 0 1 0 0	24 bou DR 0 6 0 3 2 1 1	35 nds TOT 0 6 0 3 3 1 1 1	For PF 1 3 1 2 3 1 2	JIS FD 0 4 0 1 3 1 1	74 74 19 3 15 8 4 3	AS 0 5 6 3 1 1 0	8 echn 0 2 0 1 1 1 1 0	ST 0 1 0 0 0 0 1 0	Fou Blo BS 0 0 0 0 0 5 1 0	cks BA 1 1 0 0 0 0	+/- 6 -7 -1 -13 -9 -11 -9	1 st 2 nd GM	Shooti FG% 3PT% FG% 3PT% FG% 3PT% FT%	ng By Pe 13-27 2-6 3-3 12-23 2-8 6-10 25-50 4-14	eriod 48.1% 33.3% 100% 52.2% 25.0% 60% 50.0% 28.6% 69.2%
Tear Tota NO. 22 2 4 11 13 0 10 34	n is - 63 Name Jordan Minor Reece Beekman Andrew Rohde Isaac McKneely Ryan Dunn Blake Buchanan Taine Murray Jacob Groves Dante Harris	G G	Re 07:40 33:25 26:19 36:56 35:09 13:07 13:20 24:04	26-58 FG M-A 2-4 8-14 1-4 5-9 4-6 2-3 1-2 2-6	-6 (10-4 3P M-A 0-0 0-1 1-2 2-6 0-0 0-0 0-1 1-4	FT M-A 0-0 3-4 0-0 3-3 0-2 0-0 1-2 2-2	111 Re OR 0 0 0 0 0 1 0 0 0 0 0 0 0 0 0 0 0 0 0	24 bou DR 0 6 0 3 2 1 1 3	35 nds ToT 0 6 0 3 3 1 1 1 3	For PF 1 3 1 2 3 1 2 1 2 1	JIS FD 0 4 0 1 3 1 1 1	74 74 19 3 15 8 4 3 7	AS 0 5 6 3 1 1 0 1	8 echn 0 2 0 1 1 1 1 0 0	ST 0 1 0 0 0 1 0 1 0 1	Fou BIO BS 0 0 0 0 0 5 1 0 0 0	Cks BA 1 1 0 0 0 0 0 0	+/- 6 -7 -1 -13 -9 -11 -9 -8	1 st 2 nd GM	Shooti FG% 3PT% FG% 3PT% FG% 3PT% FT%	ng By Pe 13-27 2-6 3-3 12-23 2-8 6-10 25-50 4-14 9-13	eriod 48.19 33.39 1009 52.29 25.09 609 50.09 28.69 69.29

FII	UVA	Points from	PIT	UVA	Doriod	by D	ariad C	ooring
14 (2 nd 3:02)	3 (1 st 17:03)		7	4	Fellou	<u> </u>		TOT
over the training			,	-		151	2na	101
8(2 19:43)	9(2 16:30)			36	DIT	25	20	74
1	1	Second Chance	13	2	PII	35	29	74
g		Fast Breaks	6	2	111/4	01	20	63
26:50	06:44	Bench	21	14	UVA	31	32	63
	8(2 nd 19:43)	14 (2 nd 3:02) 3 (1 st 17:03) 8(2 nd 19:43) 9(2 nd 16:30) 11 9	Points from 14 (2 nd 3:02) 3 (1 st 17:03) Turnovers 8(2 nd 19:43) 9(2 nd 16:30) 11 Second Chance 9 Fast Breaks	14 (2 nd 3:02) 3 (1 ^{s1} 17:03) Points from P1 8(2 nd 19:43) 9(2 nd 16:30) Paint 22 11 Second Chance 13 9 Fast Breaks 6	Points from Pit UVA 14 (2 nd 3.02) 3 (1 st 17.03) Turnovers 7 4 8(2 nd 19:43) 9(2 nd 16:43) Paint 22 36 11 Second Chance 13 2 9 Fast Breaks 6 2	14 (2 nd 3.02) 3 (1 nd 17.03) Points from PT T UVA Period 8(2 nd 19.43) 9(2 nd 16.30) Paint 22 36 11 Second Chance 13 2 9 Fast Breaks 6 2 IIIVA	14 (2 nd 3.02) 3 (1 st 17.03) Points from PTI UVA Period by Pri 8(2 nd 19.43) 9(2 nd 16.30) 1st 22 36 11 Second Chance 13 2 9 Fast Breaks 6 2 11/2 35	Tail (2nd 3.02) 3 (1nd 17.03) Points from PT UVA Period by Period S 14 (2nd 3.02) 3 (1nd 17.03) Turnovers 7 4 1st 2nd 8(2nd 19.43) 9(2nd 16.30) Paint 22 36 Pint 7 4 11 Second Chance 13 2 3 9 Fast Breaks 6 2 111/4 31 32

GAME 27 AT VIRGINIA TECH

GAME 28 VS. NORTH CAROLINA

THE LAST TIME

VIRGINIA INDIVIDUALS

Scored 30 points: Kyle Guy vs. Marshall (12/31/18)
 Scored 40 points: Sean Singletary (41) at Miami (3/1/08)
 Two players with 20 points: Isaac McKneely (29) and Reece Beekman (21) vs. Florida State (2/10/24)

• Three players with 20 points: Chris Williams (27), Roger Mason, Jr. (22) and Donald Hand (20) vs. Duke (1/5/00) • Four players with 20 points: Chris Williams (23), Donald Hand (22), Adam Hall (21) and Travis Watson (20) vs.Georgetown (3/15/00)

• A player with back-to-back 25-point games: Joe Harris, 26 vs. Virginia Tech (2/12/13), 27 at North Carolina (2/16/13)

• One player scored in double figures: Ryan Dunn (19) at Louisville (1/27/24)

• No players scored in double figures: vs. Florida (3/18/17)

• Five players scored in double figures: Ryan Dunn (13), Taine Murray (11), Reece Beekman (11), Jordan Minor (10), Isaac McKneely (10) vs. NC State (1/24/24)

• Six players scored in double figures: Sean Singletary (27), Adrian Joseph (13), Jamil Tucker (13), Mamadi Diane (12), Calvin Baker (11) and Laurynas Mikalauskas (11) vs. Maryland (3/9/08)

Seven players scored in double figures: Cornel Parker (20), Junior
 Burrough (15), Ted Jeffries (14), Cory Alexander (13), Jason Williford (12), Yuri Barnes (11) and Doug Smith (11) vs. Clemson (1/13/93)
 Had 15 rebounds: Mike Tobey (20) vs. Louisville (3/5/16)

• Had 20 rebounds: Mike Tobey (20) vs. Louisville (3/5/16)

Had 25 rebounds: Bob Mortell (25) vs. Washington & Lee (2/27/60)
 Two players with 10 rebounds: Francisco Caffaro (12) and Jayden
 Gardner (10) at Notre Dame (1/29/22)

• Three players with 10 rebounds: Jay Huff (12), Kihei Clark (11) and Braxton Key (10) at Syracuse (11/6/19)

• **Double-Double:** Ryan Dunn (19 points, 11 rebounds) at Louisville (1/27/24)

• Two players had a double-double: Jayden Gardner (22 points, 10 rebounds) and Francisco Caffaro (11 points and 12 rebounds) at Notre Dame (1/29/22)

• Three players had a double-double: Jason Williford (10 pts, 15 rebs), Ted Jeffries (23 pts, 10 rebs), and Cornel Parker (11 pts, 11 rebs) at William & Mary (1/25/93)

• Double-Double with points and assists: Reece Beekman (19 points, 11 assists) at Georgia Tech (1/20/24)

• **Triple-Double:** Ralph Sampson (15 pts, 22 rebs, 10 blks) vs. Old Dominion (12/29/79)

• Three Double-Doubles in a row: Sam Hauser [3] (13 pts, 10 rebs) at Notre Dame (12/30/20), (16 pts, 11 rebs) vs. Wake Forest (1/6/21), (17 pts, 10 rebs) at Boston College (1/9/21)

• Four Double-Doubles in a row: Mike Scott [5] (27 pts, 15 rebs) vs. Oklahoma (11/23/10), (16 pts, 10 rebs) vs. Wichita State (11/24/10), (17 pts, 12 rebs) at Minnesota (11/29/10), (21 pts, 13 rebs) at Virginia Tech (12/5/10), (10 pts, 13 rebs) vs. Radford (12/7/10)

• 20 points and 20 rebounds: Travis Watson (21 points, 20 rebounds) vs. Wofford (1/2/03)

• **20 points and 10 rebounds:** Jayden Gardner (23 points, 12 rebounds) vs. Clemson (3/10/23)

• 13 assists: Kihei Clark (13) vs. Navy (12/29/19)

• 10 assists: Reece Beekman (11) at Georgia Tech (1/20/24)

• 5 blocked Shots: Ryan Dunn (5) vs. Pitt (2/13/24)

- 5 steals: Reece Beekman (5) at Louisville (1/27/24)

Led UVA in points, rebounds and assists: Sam Hauser (15 points, 9 rebounds, 3 assists) vs. Ohio (3/20/21)

• Hit a last second shot to win a game: Reece Beekman at Duke

(2/7/22) [3-pointer with 1.1 seconds remaining]

• Played more than 40 minutes: Reece Beekman (41) vs. Duke (2/11/23)

• Played all 40 minutes: Kihei Clark (40), vs. St. Bonaventure (3/22/22)

VIRGINIA TEAM

· Won in Overtime: 59-53 vs. NC State (1/24/24)

• Lost in Overtime: 63-55 vs. Syracuse (1/11/20)

Played Two Overtimes: at Virginia Tech, 80-78 2 OT (2/12/17)

Played Three Overtimes: vs. Georgetown, L 115-111 (3/15/00)
 Shot 70 percent for a half: 70.4% (19-27) vs. Austin Peay - 1st Half (11/13/17)

• Shot 60 percent in a game: 60% (30-50) vs. Miami (2/5/22)

 \cdot Shot less than 30 percent in a game: 28.1% (16-57) at Wake Forest (1/13/24)

• Shot 100 percent from the free throw line: 100% (6-6) vs. Texas A&M (11/29/23)

• Shot 70 percent from 3-point line: 72% (18-25) at Syracuse (3/4/19)

• Shot less than 30 percent in a half: 24.2% (8-33) in 2nd Half at Wake Forest (1/13/24)

• Shot less than 20 percent in a half: 18.5% (5-27) in 1st Half vs. North Carolina (3/10/22)

• Shot 55 percent or better and lost: 58.5% (31-53) at North Carolina (2/16/13)

• Shot 50 percent or better and lost: 52.6% (30-57) vs. lowa (11/29/21)

• Attempted 50 FTs: 52 (made 34) vs. Howard (12/12/94) • Attempted 35 3-pointers: 38 (11-38) vs. Va. Tech (2/10/18)

Did Not Attempt a FT: 0 vs. Wisconsin (11/27/17)
 Made 30 FTs: 31 (31 of 36) vs. Tennessee (3/18/07)

• Made 15 3-pt FGs: 15 at Wake Forest (1/21/23)

• Failed to make a 3-pt FG: vs. Louisville (0 of 6) (3/9/22)

Had 50 rebounds: 54 vs. NC State (1/24/24)

• Had 20 offensive rebounds: 20 vs. NC State (1/24/24) • Had 25 assists: 26 vs. lowa State (3/25/16)

• Had 15 steals: 15 vs. Florida (11/10/23)

• Had 10 blocks: 10 vs. JMU (12/6/22)

• Had 10 steals & 10 blocks: 13 steals & 10 blocks vs. Texas Southern (11/16/23)

• Led by 30 points at halftime: 30 vs. North Carolina A&T (11/14/23)

• Scored 50 pts in a half: 56 vs. Baylor, 2nd half (11/18/22)

• Scored 60 pts in a half: 60 vs. Gonzaga, 1st half (1/3/07)

Scored 70 pts in a half: 70 vs. Coastal Carolina, 2nd half (11/20/00)
 Scored 100 pts (ACC): 103 vs. Maryland (1/16/07)

• Scored 100 pts (non-conf): 100 vs. Marshall (12/31/18)

• Scored under 20 pts in 1st half: 18 vs. Wisconsin (11/20/23)

• Scored under 20 pts in 2nd half: 19 at North Carolina (2/18/17)

- Scored under 50 pts in a game: 41 vs. Wisconsin (11/20/23)
- Defeated top-5 opponent: 86-79 vs. #5 Baylor (11/18/22)

Defeated top-5 opponent on the road: 65-63 at #4 Duke (1/27/18)
Defeated top-5 opponent at neutral site: 86-79 vs. #5 Baylor (11/18/22)

(11/10/22

• Defeated top-ranked opponent: 86-73 vs. #1 North Carolina (1/30/86)

• Won when trailing by 16 points: Trailed 32-16 during 63-61 vs. Ohio State (11/30/16)

• Won when trailing by 17 points: Trailed 31-14 during 61-58 overtime win vs. Maryland (3/10/13)

• All five starters scored all of the points: vs. Texas A&M (11/29/23)

• Consecutive games holding ACC opponents to fewer than 70 points at home: 48 (current, last vs. Miami 2/5/24)

OPPONENT INDIVIDUALS

• Scored 30 points: Buddy Boeheim (31), Syracuse (3/11/21)

PAGE 11

Scored 35 points: Carsen Edwards (42), Purdue (3/30/19)

• Scored 40 points: Carsen Edwards (42), Purdue (3/30/19)

• Scored 50 points: Len Chappell (50), Wake (2/12/62)

• Two players with 20 points: Jericole Hellems (21) and Tarquavion Smith (20) at NC State (1/22/22)

• Two players with 25 points: Corey Kispert (32) and Drew Timme (29) vs. Gonzaga (12/26/20)

• Three players with 20 points: Jordan McRae (21), Jarnell Stokes (20) and Josh Richardson (20) at Tennessee (12/30/13)

• Two players with 30 points: Trevor Powell (31) and Tony Smith (31) at Marquette (2/3/90)

No players scored in double figures: Texas Southern (11/16/23)
 Five players scored in double figures: Jarace Walker (17), Marcus Sasser (13), Tramon Mark (13), Jamal Shead (11), J'Wan Roberts (10) vs. Houston (12/17/22)

• Six players scored in double figures: C.J. Harris (15), Ari Stewart (12), Travis McKie (12), J.T. Terrell (11), Ty Walker (11), Gary Clark (10), at Wake Forest (1/29/11)

Seven players scored in double figures: Stanley Burrell (15), Drew Lavender (13), C.J. Anderson (12), B.J. Raymond (12), Josh Duncan (11), Charles Bronson (11) and Jason Love (10), at Xavier (1/3/08)
 Double-Double: Andrew Carr (12 points, 12 rebounds) at Wake Forest (1/13/24)

Double-Double with points and assists: Keifer Sykes (21 pts, 10 assists) at Green Bay (12/7/13)

• Two players had a double-double: Marvin Bagley III (30 pts, 14 rebs) & Wendell Carter Jr. (14 pts, 15 rebs), Duke (1/27/18)

• Player had 20 points and 20 rebounds: Armando Bacot (29 points, 22 rebounds), North Carolina (1/8/222)

• Had 15 rebounds: Armando Bacot (16), North Carolina (2/20/20)

• Had 20 rebounds: Armando Bacot (22), North Carolina (1/8/22)

• Had 10 assists: Keifer Sykes (10), at Green Bay (12/7/13)

• 5 Blocked Shots: Efton Reid III (5), Wake Forest (1/13/24)

• **5 Steals:** Jordan Miller (7), Miami (2/5/22) & Jose Alvarado (6), Georgia Tech (1/23/21)

• Hit a last second shot to win a game: JP Pegues, Furman (3/16/23), 3-pointer with 2.2 seconds remaining

OPPONENT TEAM

 \cdot Shot less than 30 percent in a game: 28.6%~(14-49), Miami(2/5/24)

- Shot less than 30 percent in a game (ACC): 28.6% (14-49), Miami (2/5/24)

Shot 60 percent in a game: 60% (30-50) at NC State (1/22/22)
 Shot 55 percent or better and lost: 55.3% (26-47), Cleveland State (11/25/09)

• Scored 100 pts: 106, Washington (11/22/10)

· Scored 90 pts in an ACC game: 93, North Carolina (2/16/13)

• Scored 60 pts in a half: 60, at Miami, 2nd half (3/1/08)

· Scored under 10 pts in 1st half: 7, at Pitt (2/24/18)

• Scored under 20 pts in 1st half: 17 vs Miami (2/5/24)

· Scored under 40 pts in a game: 38, vs. Miami (2/5/24)

· Had 20 offensvie rebounds: 20, vs. Wisconsin (11/20/23)

• Had 25 assists: 27 at Xavier (1/3/08)

• Had 15 steals: 15, Memphis (12/19/23)

• Had 10 blocks: 10 at Maryland (3/5/11)

Failed to make a 3-pt FG: Georgia Tech (1/22/15)

· Scored 50 pts in a half: 54, vs. Gonzaga, 2nd half (12/26/21)

• Scored 45 pts in the first half: 45, at Florida State (2/15/21)

Scored under 20 pts in 2nd half: 19, vs. Texas Southern (11/16/23)

JOHN PAUL JONES ARENA RECORDS

VIRGINIA PLAYERS

VIRGINIA PLATERS	
Points:	.R. Reynolds vs. Wake Forest, 1/21/07
Most 1st Half Points:	n Singletary vs. Virginia Tech, 1/16/08
Most 2nd Half Points:	andesberg vs. Boston College, 2/4/09
Rebounds:	
Field Goals:1	
Field Goal Attempts:	
Field Goal Pct.:	
3-Point Field Goals:	
3-Point Fied Goal Attempts:	
·	n Singletary vs. Georgia Tech, 2/24/07
3-Point Field Goal Percentage: 1.000 (5-5), Malcoli	m Brogdon vs. Boston College, 2/3/16
5	derson vs. Tennessee State, 11/25/14
	lre Hunter vs. Coppin State, 11/16/18
	London Perrantes vs. Miami, 2/26/14
	4), Joe Harris vs. Hampton, 11/26/13
Free Throws Made:	
	Landesberg vs. Florida State, 1/24/09
Free Throw Attempts:	0 , , , ,
Free Throw Percentage.: 1.000 (14-14), Sylven	
	colm Brogdon vs. Villanova, 12/19/15
Assists:	u
Steals:	
Blocks:	
	······································

VIRGINIA TEAM Most Points:

Most Points:	108 vs. Gonzaga, 1/3/07
Fewest Points:	
Most 1st Half:	60 vs. Gonzaga, 1/3/07
Fewest 1st Half:	
Most 2nd Half:	57 vs. Arizona, 11/12/06
Fewest 2nd Half:	
Rebounds:	
Field Goals:	
Field Goal Attempts:	
Field Goal Pct.:	
3-Point Field Goals:	
3-Point Field Goal Attempts:	
3-Point Field Goal Percentage.:	o , , ,
Free Throws:	
FT Attempted:	
Fewest Free Throws Attempted:	
Free Throw Percentage:	
Assists:	
Steals:	
Blocks:	
Most Turnovers:	
	21 vs. Hampton, 12/19/07
Fewest Turnovers:	

MISCELLANEOUS

Biggest Comeback:	19 points vs. Arizona, 11/12/06
Biggest Lead Given up in a Loss:	14 points vs. Bradley, 3/26/08
Largest Lead:	
	57 points vs. Grambling State, 11/22/16
Biggest Deficit:	
Largest Margin of Victory:	
	56 points vs. Grambling State, 11/22/16
Largest Margin of Defeat:	
Overtime Games (Record):	(8-6); Last: 59-53 win vs. NC State, 1/24/24

OPPONENT PLAYERS

<u>off offeldt Federal</u>
Points:
Most 1st Half Points:
Most 2nd Half Points:
Rebounds:
Field Goals:
Field Goal Attempts:
Field Goal Pct.:
3-Point Field Goals:
3-Point Field Goal Attempts:
3-Point Field Goal Percentage:
Free Throws Made:
Free Throws Attempted:
Free Throw Percentage: 1.000 (8-8), Tyrese Rice, Boston College, 2/4/09
1.000 (8-8), Sean Mosley, Maryland, 3/6/10
1.000 (7-7), Roy Devyn Marble, Iowa, 3/27/13
Assists:
Steals:
Blocks:

OPPONENT TEAM

Most Points:	
Fewest Points:	
Most 1st Half:	50, North Carolina, 1/15/09
Fewest 1st Half:	
Most 2nd Half:	61, Gonzaga, 1/3/07
Fewest 2nd Half:	11, JMU, 11/10/19
Rebounds:	48, North Carolina, 2/25/12
Field Goals:	
Field Goal Attempts:	
Field Goal Percentage:	
3-Point Field Goals:	16, Clemson, 2/7/08
3-Point Field Goal Attempts:	
3-Point Field Goal Percentage.:	619 (13-21) Duke, 2/9/19
Free Throws:	
Free Throws Attempted:	
Free Throw Percentage.:	1.000 (15-15) Iowa, 3/27/13
Zero Free Throw Attempts:	Miami, 2/5/22
Assists:	22, Clemson, 2/7/08
Steals:	15, VMI, 11/16/08
Blocks:	
	10, North Carolina, 1/15/09
Most Turnovers:	25, NC State, 2/24/08
Fewest Turnovers:	4, Clemson, 1/31/12

RECORD AT JOHN PAUL JONES ARENA

LONGEST WINNING STREAKS

24 games from 2/7/15 vs. Louisville through 11/30/16 vs. Ohio State 23 games from 12/28/22 vs. UAlbany through 2/5/24 vs. Miami 21 games from 12/21/13 vs. Northern Iowa through 1/22/15 vs. Georgia Tech

LONGEST ACC WINNING STREAK

21 games from 1/6/13 vs. North Carolina through 1/22/15 vs. Georgia Tech

LONGEST LOSING STREAK

4 games from 2/6/10 vs. Wake Forest through 3/6/10 vs. Maryland



BLAKE BUCHANAN

Fr. • F • 6-11 • 225 • C'ouer d'Alene, Idaho • Lake City

2023-24 SEASON

 Grabbed four rebounds in collegiate debut vs. Tarleton State (11/6/23) • Tallied 18 points (10 of 16 FTs) and seven rebounds vs.

Florida (11/10/23) · Recorded six points and three rebounds in first career

start vs. North Carolina A&T (11/14/23)

Blocked three shots vs. Texas Southern (11/16/23)

- Collected nine points, six rebounds and two steals vs. NCCU (12/5/23) • Recorded five rebounds and one blocked shot vs. Morgan State (12/27/23)
- Tallied six points and five rebounds vs. Louisville (1/3/24)
- Scored four points and had five rebounds in start at NC State (1/6/24)
 Registered eight points (4-5 FG) and three rebounds vs. Virginia Tech (1/17/24)
- Netted four points along with eight rebounds vs. NC State (1/24/24)
- Contributed four points, five rebounds and two steals at Louisville (1/27/24)
- Recorded two points and five rebounds vs. Notre Dame (1/31/24)
- Collected six points, two rebounds, two blocked shots and one steal vs. Miami (2/5/24)
- Tallied four points and five rebounds at Florida State (2/10/24)

CAREER STATS/HIGHLIGHTS

				Field G	ioals	3-Poir	nt	F-Thr	ows	1	Rebo	unds	5						Sco	ring
SEASON	TEAM	GP-GS	MIN/AVG	FG-FGA	FG%	3FG-3FGA	3FG%	FT-FTA	FT%	OFF	DEF	тот	AVG	PF-FO	Α	то	BLK	STL	PTS	AVG
2023-24	UVa	25-5	373/14.9	36-81	.444	0-0	.000	22-39	.564	34	46	80	3.2	43-2	11	14	19	13	94	3.8
тоти	۹L	25-5	373/14.9	36-81	.444	0-0	.000	22-39	.564	34	46	80	3.2	43-2	11	14	19	13	94	3.8

Single Game Highs

Statistic	Value	
Points	18	vs Florida 11/10/23
Rebounds	8	vs NC State 01/24/24
Assists	2	vs N.C. A&T 11/14/23
Steals	2	vs N.C. Central 12/05/23, vs Northeastern 12/16/23, at Louisville 01/27/24
Blocks	3	vs Texas Southern 11/16/23
FG Made	4	vs Florida 11/10/23, vs N.C. Central 12/05/23, vs Virginia Tech 01/17/24
FG Attempts	7	vs Florida 11/10/23, vs N.C. Central 12/05/23, vs Miami (FL) 02/05/24
FT Made	10	vs Florida 11/10/23
FT Attempts	16	vs Florida 11/10/23

2023-24 BUCHANAN GAME-BY-GAME

				Tot	al	3-Pointers		Free throws		Rebounds										
Opponent	Date	GS	MIN	FG-FGA	РСТ	3FG-3FGA	РСТ	FT-FTA	РСТ	OFF	DEF	тот	AVG	PF	Α	то	BLK	STL	PTS	AVG
Tarleton St.	11/06/2023		16:56	0-2	.000	0-0	.000	1-4	.250	0	4	4	4.0	2	0	1	1	0	1	1.0
vs Florida	11/10/2023		26:52	4-7	.571	0-0	.000	10-16	.625	5	2	7	5.5	2	1	1	0	0	18	9.5
N.C. A&T	11/14/2023	*	15:10	3-6	.500	0-0	.000	0-0	.000	1	2	3	4.7	2	2	0	1	1	6	8.3
Texas Southern	11/16/2023	*	22:00	1-2	.500	0-0	.000	3-5	.600	2	2	4	4.5	2	0	1	3	1	5	7.5
vs Wisconsin	11/20/2023	*	14:29	0-2	.000	0-0	.000	0-0	.000	2	1	3	4.2	1	0	1	2	0	0	6.0
vs West Virginia	11/22/2023	*	13:55	0-2	.000	0-0	.000	2-2	1.000	0	2	2	3.8	5	0	1	2	0	2	5.3
Texas A&M	11/29/2023		05:32	0-0	.000	0-0	.000	0-0	.000	2	0	2	3.6	2	0	2	0	1	0	4.6
Syracuse	12/02/2023		12:41	2-3	.667	0-0	.000	2-2	1.000	1	0	1	3.3	1	0	1	0	1	6	4.8
N.C. Central	12/05/2023		25:03	4-7	.571	0-0	.000	1-2	.500	3	3	6	3.6	2	1	1	1	2	9	5.2
Northeastern	12/16/2023		16:05	1-1	1.000	0-0	.000	1-4	.250	1	0	1	3.3	0	1	0	0	2	3	5.0
at Memphis	12/19/2023		06:00	0-1	.000	0-0	.000	0-0	.000	0	2	2	3.2	2	1	1	0	0	0	4.5
Morgan St.	12/27/2023		13:06	0-3	.000	0-0	.000	0-0	.000	3	2	5	3.3	1	1	1	1	0	0	4.2
at Notre Dame	12/30/2023		08:34	0-3	.000	0-0	.000	0-0	.000	0	1	1	3.2	3	0	0	1	0	0	3.8
Louisville	01/03/2024		19:14	2-5	.400	0-0	.000	2-2	1.000	1	4	5	3.3	3	1	0	1	0	6	4.0
at NC State	01/06/2024	*	23:24	2-3	.667	0-0	.000	0-2	.000	1	4	5	3.4	2	0	0	0	1	4	4.0
at Wake Forest	01/13/2024		07:57	0-3	.000	0-0	.000	0-0	.000	0	1	1	3.3	0	0	0	1	0	0	3.8
Virginia Tech	01/17/2024		11:22	4-5	.800	0-0	.000	0-0	.000	1	2	3	3.2	0	1	0	0	0	8	4.0
at Georgia Tech	01/20/2024		05:35	0-1	.000	0-0	.000	0-0	.000	0	1	1	3.1	0	0	0	0	0	0	3.8
NC State	01/24/2024		14:07	2-5	.400	0-0	.000	0-0	.000	3	5	8	3.4	1	0	0	1	0	4	3.8
at Louisville	01/27/2024		13:50	2-2	1.000	0-0	.000	0-0	.000	0	1	1	3.3	5	0	1	1	2	4	3.8
Notre Dame	01/31/2024		09:07	1-2	.500	0-0	.000	0-0	.000	3	2	5	3.3	0	1	1	0	0	2	3.7
at Clemson	02/03/2024		11:34	1-2	.500	0-0	.000	0-0	.000	2	0	2	3.3	2	0	0	0	0	2	3.6
Miami (FL)	02/05/2024		22:25	3-7	.429	0-0	.000	0-0	.000	0	2	2	3.2	3	0	0	2	1	6	3.7
at Florida St.	02/10/2024		24:25	2-4	.500	0-0	.000	0-0	.000	3	2	5	3.3	1	0	0	0	0	4	3.8
Pittsburgh	02/13/2024		13:07	2-3	.667	0-0	.000	0-0	.000	0	1	1	3.2	1	1	1	1	1	4	3.8
Totals		5	372:30	36-81	.444	0-0	.000	22-39	.564	34	46	80	3.2	43	11	14	19	13	94	3.8



1 DANTE HARRIS

R-Jr. • G • 6-0 • 171 • Washington, D.C. • Georgetown

2023-24 SEASON

• Scored seven points along with three assists in UVA debut vs. Tarleton State (11/6/23) • Recorded six points and two assists vs. Florida (11/10/23)

• Totaled five rebounds, three assists, two steals and two blocked shots vs. North Carolina A&T (11/14/23)

• Scored six points on a pair of 3-pointers and added four rebounds vs. Texas Southern (11/16/23)

- Tallied five points and five assists in return to action vs. Virginia Tech (1/17/24) after missing 10 games with an ankle injury • Netted four points in road win at Georgia Tech (1/20/24) • Tallied four points and three assists vs. Notre Dame (1/31/24)

- Dished out three assists vs. Miami (2/5/24)
- Recorded two points and four assists at Florida State (2/10/24)

CAREER STATS/HIGHLIGHTS

				Field G	oals	3-Point		F-Throws		Rebounds					Scoring					
SEASON	TEAM	GP-GS	MIN/AVG	FG-FGA	FG%	3FG-3FGA	3FG%	FT-FTA	FT%	OFF	DEF	тот	AVG	PF-FO	Α	то	BLK	STL	PTS	AVG
2020-21	GTown	26-21	789/30.4	76-218	.349	20-77	.260	35-39	.897	15	74	89	3.4	41-0	82	59	1	30	207	8.0
2021-22	GTown	29-29	934/32.2	130-347	.375	28-102	.275	56-75	.747	13	91	104	3.6	53-1	118	74	2	44	344	11.9
2023-24	UVa	15-1	225/15.0	13-50	.260	2-13	.154	8-16	.500	2	28	30	2.0	19-0	30	11	5	9	36	2.4
TOTAL F	OR UVa	15-1	225/15.0	13-50	.260	2-13	.154	8-16	.500	2	28	30	2.0	19-0	30	11	5	9	36	2.4
TOTAL		70-51	1949/27.8	219-615	.356	50-192	.260	99-130	.762	30	193	223	3.2	113-1	230	144	8	83	587	8.4

Single Game Highs

Statistic	Value	
Points	23	at Creighton 02/14/22, vs UConn 02/27/22
Rebounds	9	vs St. John's (NY) 02/03/22
Assists	8	vs Seton Hall 02/20/21, at DePaul 02/09/22
Steals	5	vs Marquette 03/10/21
Blocks	2	vs N.C. A&T 11/14/23
FG Made	9	at Creighton 02/14/22
FG Attempts	24	at Creighton 02/14/22
3FG Made	3	4 times
3FG Attempts	7	vs Villanova 01/22/22
FT Made	9	vs Marquette 01/07/22
FT Attempts	10	vs Marquette 01/07/22

2023-24 HARRIS GAME-BY-GAME

				Tota	Total		3-Pointers		Free throws		Rebounds									
Opponent	Date	GS	MIN	FG-FGA	РСТ	3FG-3FGA	РСТ	FT-FTA	РСТ	OFF	DEF	тот	AVG	PF	Α	то	BLK	STL	PTS	AVG
Tarleton St.	11/06/2023		23:31	1-3	.333	0-0	.000	5-8	.625	1	2	3	3.0	3	1	0	0	1	7	7.0
vs Florida	11/10/2023		15:17	3-5	.600	0-1	.000	0-0	.000	0	0	0	1.5	1	2	0	0	2	6	6.5
N.C. A&T	11/14/2023		25:09	0-2	.000	0-0	.000	2-4	.500	0	5	5	2.7	2	3	3	2	2	2	5.0
Texas Southern	11/16/2023	*	27:03	2-6	.333	2-2	1.000	0-0	.000	0	4	4	3.0	2	2	2	0	1	6	5.3
vs Wisconsin	11/20/2023		17:21	0-3	.000	0-1	.000	0-0	.000	0	1	1	2.6	1	0	2	0	0	0	4.2
vs West Virginia	11/22/2023		08:35	0-1	.000	0-1	.000	0-0	.000	0	2	2	2.5	1	0	0	0	0	0	3.5
Virginia Tech	01/17/2024		16:57	2-5	.400	0-2	.000	1-3	.333	0	2	2	2.4	3	5	0	1	1	5	3.7
at Georgia Tech	01/20/2024		10:48	2-6	.333	0-2	.000	0-0	.000	0	1	1	2.3	0	0	0	0	0	4	3.8
NC State	01/24/2024		19:30	0-5	.000	0-1	.000	0-0	.000	0	3	3	2.3	2	2	1	0	0	0	3.3
at Louisville	01/27/2024		08:39	0-2	.000	0-0	.000	0-0	.000	0	1	1	2.2	1	2	1	0	0	0	3.0
Notre Dame	01/31/2024		12:36	2-4	.500	0-1	.000	0-0	.000	0	0	0	2.0	1	3	0	1	0	4	3.1
at Clemson	02/03/2024		05:33	0-1	.000	0-0	.000	0-1	.000	0	1	1	1.9	0	1	0	0	0	0	2.8
Miami (FL)	02/05/2024		13:52	0-1	.000	0-0	.000	0-0	.000	0	2	2	1.9	1	3	0	1	1	0	2.6
at Florida St.	02/10/2024		10:29	1-4	.250	0-2	.000	0-0	.000	1	2	3	2.0	1	4	2	0	0	2	2.6
Pittsburgh	02/13/2024		10:00	0-2	.000	0-0	.000	0-0	.000	0	2	2	2.0	0	2	0	0	1	0	2.4
Totals		1	225:21	13-50	.260	2-13	.154	8-16	.500	2	28	30	2.0	19	30	11	5	9	36	2.4



2 REECE BEEKMAN

Sr. • G • 6-3 • 194 • Milwaukee, Wis. • Scotlandville Magnet (La.)

2023-24 SEASON

 Preseason All-ACC First Team Naismith Trophy Preseason 50 Watch List John R. Wooden Award Preseason Top-50 Watch List Fort Myers Tip-Off All-Tournament Team • ACC Player of the Week (Jan. 22)

Naismith Men's Defensive Player of the Year Watch List

• Tallied game-high 16 points, seven assists and three steals vs. Tarleton State (11/6/23) Registered 13 points, five assists and three steals vs. Florida (11/10/23)

 Scored eight points and added a career-high three blocked shots and four steals vs. Texas Southern (11/16/23)

- Scored team-high 17 points along with seven assists and two steals vs. Wisconsin (11/20/23)
- Tallied 12 points, four rebounds, five assists and four steals vs. West Virginia (11/22/23)
- Recorded 12 points, five assists, three steals and two blocks vs. No. 14 Texas A&M (11/29/23)
- Scored 13 points along with eight assists vs. Syracuse (12/2/23)
- Scored a career-high 21 points with six rebounds and five assists vs. Northeastern (12/16/23)
- Led Virginia with 13 points at No. 23 Memphis (12/19/23)
 Registered 17 points, seven assists and two blocked shots vs. Morgan State (12/27/23)
- Netted 15 points along with four assists at Notre Dame (12/30/23)
- Scored 11 points and had eight assists vs. Louisville (1/3/24)
- Scored 12 points along with 10 assists at NC State (1/6/24)

• Led Virginia with 10 points and four assists at Wake Forest (1/13/24)

• Tallied 16 points, four assists and four steals vs. Virginia Tech (1/17/24) • Recorded 19 points and matched a career high with 11 assists for fourth career double-double at Georgia Tech (1/20/24)

• Tallied 11 points, six assists and three steals vs. NC State (1/24/24)

- Scored nine points along with nine assists and five steals at Louisville (1/27/24)
- Tied a career best with 21 points & added six assists & four steals vs. Notre Dame (1/31/24)
- Surpassed 1,000 career points with 14 at Clemson (2/3/24)

• Netted 16 points along with seven assists vs. Miami (2/5/24)

• Tied a career high with 21 points and added five assists at Florida State (2/10/24)

• Tallied 19 points, six rebounds and five assists vs. Pitt (2/13/24)

2023-24 BEEKMAN GAME-BY-GAME

CAREER STATS/HIGHLIGHTS

				Field G	oals	3-Poir	nt	F-Thro	ws		Rebo	ounds							Scor	ring
SEASON	TEAM	GP-GS	MIN/AVG	FG-FGA	FG%	3FG-3FGA	3FG%	FT-FTA	FT%	OFF	DEF	тот	AVG	PF-FO	Α	то	BLK	STL	PTS	AVG
2020-21	UVa	25-20	733/29.3	42-110	.382	9-37	.243	25-33	.758	5	66	71	2.8	37-0	75	29	10	30	118	4.7
2021-22	UVa	35-35	1228/35.1	115-256	.449	22-65	.338	35-46	.761	15	121	136	3.9	62-2	181	50	25	73	287	8.2
2022-23	UVa	32-32	1044/32.6	104-257	.405	27-77	.351	69-87	.793	17	80	97	3.0	51-0	168	50	17	57	304	9.5
2023-24	UVa	25-25	790/31.6	130-287	.453	22-74	.297	67-89	.753	8	69	77	3.1	33-0	151	50	13	58	349	14.0
тоти	۹L	117-112	3796/32.4	391-910	.430	80-253	.316	196-255	.769	45	336	381	3.3	183-2	575	179	65	218	1058	9.0

Single Game Highs

Statistic	Value	
Points	21	vs Northeastern 12/16/23, vs Notre Dame 01/31/24, at Florida St. 02/10/24
Rebounds	12	at Louisville 03/05/22
Assists	11	vs Louisville 01/24/22, vs Louisville 03/04/23, at Georgia Tech 01/20/24
Steals	6	vs Navy 11/09/21
Blocks	3	vs Texas Southern 11/16/23
FG Made	9	vs Northeastern 12/16/23
FG Attempts	18	vs Northeastern 12/16/23
3FG Made	4	vs Notre Dame 01/31/24
3FG Attempts	7	vs Notre Dame 01/31/24
FT Made	7	at Florida St. 02/10/24
FT Attempts	11	at Florida St. 02/10/24

				Tota	I	3-Point	ers	Free t	nrows	F	Rebo	und	5							
Opponent	Date	GS	MIN	FG-FGA	РСТ	3FG-3FGA	РСТ	FT-FTA	РСТ	OFF	DEF	тот	AVG	PF	Α	то	BLK	STL	PTS	AVG
Tarleton St.	11/06/2023	*	27:27	5-9	.556	0-3	.000	6-7	.857	0	4	4	4.0	2	7	0	1	3	16	16.0
vs Florida	11/10/2023	*	33:40	5-13	.385	2-4	.500	1-4	.250	1	2	3	3.5	1	5	1	1	3	13	14.5
N.C. A&T	11/14/2023	*	20:52	2-9	.222	1-3	.333	0-0	.000	0	4	4	3.7	0	7	0	0	1	5	11.3
Texas Southern	11/16/2023	*	27:22	4-11	.364	0-4	.000	0-0	.000	0	3	3	3.5	3	4	3	3	4	8	10.5
vs Wisconsin	11/20/2023	*	34:05	6-12	.500	2-3	.667	3-3	1.000	1	3	4	3.6	1	7	2	0	2	17	11.8
vs West Virginia	11/22/2023	*	35:37	5-11	.455	1-4	.250	1-2	.500	0	4	4	3.7	0	5	4	0	4	12	11.8
Texas A&M	11/29/2023	*	34:30	4-8	.500	0-1	.000	4-4	1.000	0	1	1	3.3	2	5	1	2	3	12	11.9
Syracuse	12/02/2023	*	25:49	5-7	.714	1-1	1.000	2-2	1.000	0	1	1	3.0	0	8	0	1	1	13	12.0
N.C. Central	12/05/2023	*	19:48	3-7	.429	0-2	.000	2-2	1.000	0	4	4	3.1	0	4	0	0	4	8	11.6
Northeastern	12/16/2023	*	33:45	9-18	.500	0-2	.000	3-4	.750	2	4	6	3.4	1	5	1	0	2	21	12.5
at Memphis	12/19/2023	*	33:08	5-8	.625	2-3	.667	1-1	1.000	0	5	5	3.5	2	4	5	0	1	13	12.5
Morgan St.	12/27/2023	*	29:40	8-12	.667	1-3	.333	0-1	.000	0	2	2	3.4	0	7	1	2	1	17	12.9
at Notre Dame	12/30/2023	*	33:35	5-15	.333	0-4	.000	5-8	.625	1	2	3	3.4	1	4	5	0	0	15	13.1
Louisville	01/03/2024	*	30:46	4-7	.571	1-3	.333	2-3	.667	0	1	1	3.2	1	8	2	0	3	11	12.9
at NC State	01/06/2024	*	33:04	4-7	.571	0-0	.000	4-4	1.000	0	2	2	3.1	2	10	1	0	1	12	12.9
at Wake Forest	01/13/2024	*	30:25	3-12	.250	2-5	.400	2-2	1.000	0	2	2	3.1	3	4	1	0	1	10	12.7
Virginia Tech	01/17/2024	*	37:48	6-13	.462	2-3	.667	2-3	.667	0	4	4	3.1	0	4	4	0	4	16	12.9
at Georgia Tech	01/20/2024	*	33:27	7-16	.438	2-6	.333	3-3	1.000	0	6	6	3.3	1	11	3	0	2	19	13.2
NC State	01/24/2024	*	39:46	4-12	.333	0-1	.000	3-5	.600	2	2	4	3.3	1	6	3	1	3	11	13.1
at Louisville	01/27/2024	*	30:15	3-9	.333	0-3	.000	3-4	.750	0	0	0	3.2	2	9	2	1	5	9	12.9
Notre Dame	01/31/2024	*	33:33	7-13	.538	4-7	.571	3-4	.750	0	0	0	3.0	1	6	5	0	4	21	13.3
at Clemson	02/03/2024	*	35:36	5-17	.294	0-4	.000	4-4	1.000	0	0	0	2.9	0	4	0	0	3	14	13.3
Miami (FL)	02/05/2024	*	26:39	6-11	.545	1-1	1.000	3-4	.750	0	4	4	2.9	2	7	1	1	0	16	13.4
at Florida St.	02/10/2024	*	36:14	7-16	.438	0-3	.000	7-11	.636	1	3	4	3.0	4	5	3	0	2	21	13.8
Pittsburgh	02/13/2024	*	33:25	8-14	.571	0-1	.000	3-4	.750	0	6	6	3.1	3	5	2	0	1	19	14.0
Totals		25	790:16	130-287	.453	22-74	.297	67-89	.753	8	69	77	3.1	33	151	50	13	58	349	14.0



4 ANDREW ROHDE

So. • G • 6-6 • 202 • Milwaukee, Wis. • St. Thomas (Minn.)

2023-24 SEASON

• Tallied six points and three assists in UVA debut vs. Tarleton State (11/6/23) • Recorded seven points, two rebounds, two assists and two steals vs. Florida (11/10/23) • Totaled six points, five assists and three rebounds vs.

North Carolina A&T (11/14/23)

- Recorded six points, three rebounds and three steals vs. Texas Southern (11/16/23) • Totaled 13 points, six rebounds and three assists vs. No. 14 Texas A&M (11/29/23)
- Scored 10 points and added four assists and three rebounds vs. Syracuse (12/2/23)
 Dished out six assists vs. NCCU (12/5/23) and Northeastern (12/16/23)
- Collected 10 points, five rebounds, four assists and three steals vs. Morgan State (12/27/23) Scored eight points vs. Louisville (1/3/24)
- Netted six points at Wake Forest (1/13/24)
- Tallied five points, four assists and no turnovers at Georgia Tech (1/20/24)
- Scored seven points and added three steals at Louisville (1/27/24)
- Recorded eight points, four assists and one steal at Florida State (2/10/24)
- Handed out a team-high six assists vs. Pitt (2/13/24)

CAREER STATS/HIGHLIGHTS


				Field G	oals	3-Poir	nt	F-Thro	ws		Rebo	unds							Sco	ring
SEASON	TEAM	GP-GS	MIN/AVG	FG-FGA	FG%	3FG-3FGA	3FG%	FT-FTA	FT%	OFF	DEF	тот	AVG	PF-FO	Α	то	BLK	STL	PTS	AVG
2022-23	UST	31-31	1019/32.9	189-422	.448	56-175	.320	97-119	.815	25	91	116	3.7	67-0	113	69	3	52	531	17.1
2023-24	UVa	25-24	671/26.8	46-147	.313	23-82	.280	6-14	.429	1	48	49	2.0	22-0	76	29	1	15	121	4.8
TOTAL FO	DR UVa	25-24	671/26.8	46-147	.313	23-82	.280	6-14	.429	1	48	49	2.0	22-0	76	29	1	15	121	4.8
тоти	AL.	56-55	1690/30.2	235-569	.413	79-257	.307	103-133	.774	26	139	165	2.9	89-0	189	98	4	67	652	11.6

Single Game Highs

Statistic	Value	
Points	27	at North Dakota 02/25/23
Rebounds	9	at Montana St. 12/08/22
Assists	8	vs Merrimack 11/19/22, vs Omaha 01/07/23, vs South Dakota St. 01/26/23
Steals	5	at North Dakota St. 02/23/23
Blocks	1	4 times
FG Made	11	at North Dakota 02/25/23
FG Attempts	22	vs Oral Roberts 03/06/23
3FG Made	4	4 times
3FG Attempts	9	at South Dakota 12/29/22, vs South Dakota 01/28/23, vs Oral Roberts 03/06/23
FT Made	10	at Omaha 02/02/23
FT Attempts	10	at South Dakota 12/29/22, vs Omaha 01/07/23, at Omaha 02/02/23

2023-24 ROHDE GAME-BY-GAME

				Tota	al	3-Point	ers	Free t	hrows	F	lebo	unds	5							
Opponent	Date	GS	MIN	FG-FGA	РСТ	3FG-3FGA	РСТ	FT-FTA	РСТ	OFF	DEF	тот	AVG	PF	Α	то	BLK	STL	PTS	AVG
Tarleton St.	11/06/2023	*	25:56	2-8	.250	2-5	.400	0-0	.000	0	3	3	3.0	0	1	2	0	0	6	6.0
vs Florida	11/10/2023	*	35:39	3-6	.500	1-3	.333	0-0	.000	1	1	2	2.5	1	2	1	0	2	7	6.5
N.C. A&T	11/14/2023	*	23:14	3-7	.429	0-3	.000	0-0	.000	0	3	3	2.7	0	5	2	0	0	6	6.3
Texas Southern	11/16/2023	*	28:34	2-5	.400	1-1	1.000	1-2	.500	0	3	3	2.8	0	3	3	0	1	6	6.3
vs Wisconsin	11/20/2023	*	30:01	2-6	.333	1-3	.333	0-0	.000	0	2	2	2.6	1	3	0	0	0	5	6.0
vs West Virginia	11/22/2023	*	28:30	2-4	.500	0-1	.000	2-4	.500	0	1	1	2.3	0	1	0	0	0	6	6.0
Texas A&M	11/29/2023	*	37:06	5-14	.357	3-8	.375	0-0	.000	0	6	6	2.9	2	3	3	0	0	13	7.0
Syracuse	12/02/2023	*	30:54	4-8	.500	2-4	.500	0-0	.000	0	3	3	2.9	0	4	1	0	1	10	7.4
N.C. Central	12/05/2023	*	21:52	1-4	.250	1-3	.333	0-2	.000	0	1	1	2.7	0	6	1	1	0	3	6.9
Northeastern	12/16/2023	*	31:28	0-5	.000	0-3	.000	0-1	.000	0	2	2	2.6	1	6	0	0	0	0	6.2
at Memphis	12/19/2023	*	22:21	0-5	.000	0-4	.000	0-0	.000	0	2	2	2.5	3	4	1	0	1	0	5.6
Morgan St.	12/27/2023	*	30:36	4-8	.500	2-5	.400	0-0	.000	0	5	5	2.8	0	4	1	0	3	10	6.0
at Notre Dame	12/30/2023	*	29:31	2-8	.250	1-4	.250	0-1	.000	0	2	2	2.7	1	1	0	0	0	5	5.9
Louisville	01/03/2024	*	30:33	3-9	.333	2-6	.333	0-0	.000	0	2	2	2.6	2	2	0	0	0	8	6.1
at NC State	01/06/2024	*	30:59	1-6	.167	0-3	.000	0-0	.000	0	3	3	2.7	0	2	3	0	0	2	5.8
at Wake Forest	01/13/2024		30:41	3-7	.429	0-3	.000	0-0	.000	0	1	1	2.6	2	2	1	0	1	6	5.8
Virginia Tech	01/17/2024	*	24:59	0-4	.000	0-3	.000	0-0	.000	0	2	2	2.5	1	3	0	0	1	0	5.5
at Georgia Tech	01/20/2024	*	31:05	2-6	.333	1-3	.333	0-0	.000	0	0	0	2.4	2	4	0	0	1	5	5.4
NC State	01/24/2024	*	11:55	0-2	.000	0-2	.000	0-0	.000	0	1	1	2.3	1	0	2	0	0	0	5.2
at Louisville	01/27/2024	*	28:28	2-6	.333	2-4	.500	1-2	.500	0	2	2	2.3	0	4	4	0	3	7	5.3
Notre Dame	01/31/2024	*	12:29	0-3	.000	0-2	.000	0-0	.000	0	0	0	2.2	0	3	0	0	0	0	5.0
at Clemson	02/03/2024	*	20:30	1-3	.333	1-2	.500	0-0	.000	0	1	1	2.1	0	1	2	0	0	3	4.9
Miami (FL)	02/05/2024	*	15:44	1-4	.250	0-2	.000	0-0	.000	0	1	1	2.1	1	2	1	0	0	2	4.8
at Florida St.	02/10/2024	*	31:46	2-5	.400	2-3	.667	2-2	1.000	0	1	1	2.0	3	4	1	0	1	8	4.9
Pittsburgh	02/13/2024	*	26:19	1-4	.250	1-2	.500	0-0	.000	0	0	0	2.0	1	6	0	0	0	3	4.8
Totals		24	671:09	46-147	.313	23-82	.280	6-14	.429	1	48	49	2.0	22	76	29	1	15	121	4.8



10 TAINE MURRAY

Jr. • G • 6-5 • 208 • Auckland, N.Z. • Rosmini College

2023-24 SEASON

 Scored five points off the bench vs. Tarleton State (11/6/23)

• Netted seven points, one assist and one blocked shot vs. North Carolina A&T (11/14/23) • Tallied four points and three rebounds vs. Texas Southern (11/16/23)

- Scored seven points and had two rebounds vs. Syracuse (12/2/23) • Netted three points and two assists vs. Morgan State (12/27/23)

- Netted three points and two assists vs. Morgan State (12/27/25)
 Scored 12 points (5-6 FG) vs. Louisville (1/3/24)
 Drilled a 3-pointer at Wake Forest (1/13/24)
 Contributed 11 points (3-4 FGs, 2-2 3FGs, 3-4 FTs) vs. NC State (1/24/24)
 Scored four points along with a career-best four assists vs. Notre Dame (1/31/24)
- Scored three points and tied a career high with four assists vs. Miami (2/5/24)
- Recorded three points and one blocked shot at Florida State (2/10/24)

CAREER STATS/HIGHLIGHTS

				Field G	oals	3-Poir	nt	F-Thr	ows		Rebo	ound	5						Sco	ring
SEASON	TEAM	GP-GS	MIN/AVG	FG-FGA	FG%	3FG-3FGA	3FG%	FT-FTA	FT%	OFF	DEF	тот	AVG	PF-FO	Α	то	BLK	STL	PTS	AVG
2021-22	UVa	19-0	143/7.5	13-33	.394	8-23	.348	4-8	.500	6	11	17	0.9	14-0	2	4	1	2	38	2.0
2022-23	UVa	13-0	93/7.2	6-19	.316	2-12	.167	4-6	.667	0	12	12	0.9	5-0	3	3	2	0	18	1.4
2023-24	UVa	24-0	309/12.9	25-48	.521	12-26	.462	11-18	.611	3	28	31	1.3	18-0	23	7	4	5	73	3.0
тот	۱L	56-0	545/9.7	44-100	.440	22-61	.361	19-32	.594	9	51	60	1.1	37-0	28	14	7	7	129	2.3

Single Game Highs

Statistic	Value	
Points	14	vs Iowa 11/29/21
Rebounds	4	vs UMES 11/25/22, vs N.C. Central 12/05/23, at NC State 01/06/24
Assists	4	vs Notre Dame 01/31/24, vs Miami (FL) 02/05/24
Steals	1	7 times
Blocks	1	7 times
FG Made	5	vs Iowa 11/29/21, vs Louisville 01/03/24
FG Attempts	7	vs Iowa 11/29/21
3FG Made	4	vs Iowa 11/29/21
3FG Attempts	6	vs lowa 11/29/21
FT Made	3	vs NC State 01/24/24
FT Attempts	4	vs NC State 01/24/24

2023-24 MURRAY GAME-BY-GAME

				Tot	al	3-Point	ers	Free th	nrows		Rebo	unds	5							
Opponent	Date	GS	MIN	FG-FGA	РСТ	3FG-3FGA	РСТ	FT-FTA	РСТ	OFF	DEF	тот	AVG	PF	A	то	BLK	STL	PTS	AVG
Tarleton St.	11/06/2023		10:57	2-2	1.000	0-0	.000	1-2	.500	0	1	1	1.0	2	0	1	0	0	5	5.0
N.C. A&T	11/14/2023		22:35	2-4	.500	1-2	.500	2-2	1.000	0	0	0	0.5	1	1	0	1	0	7	6.0
Texas Southern	11/16/2023		20:52	1-2	.500	1-2	.500	1-2	.500	0	3	3	1.3	1	0	2	0	0	4	5.3
vs Wisconsin	11/20/2023		05:59	0-2	.000	0-1	.000	0-0	.000	0	0	0	1.0	0	0	0	0	0	0	4.0
vs West Virginia	11/22/2023		05:00	0-0	.000	0-0	.000	0-0	.000	0	0	0	0.8	0	0	0	0	0	0	3.2
Texas A&M	11/29/2023		05:23	0-1	.000	0-0	.000	0-0	.000	0	1	1	0.8	0	1	0	0	0	0	2.7
Syracuse	12/02/2023		11:58	2-3	.667	2-3	.667	1-2	.500	1	1	2	1.0	0	0	1	0	1	7	3.3
N.C. Central	12/05/2023		16:43	0-0	.000	0-0	.000	0-0	.000	0	4	4	1.4	2	1	1	0	0	0	2.9
Northeastern	12/16/2023		03:16	0-0	.000	0-0	.000	0-0	.000	0	0	0	1.2	0	0	0	0	0	0	2.6
at Memphis	12/19/2023		18:00	0-2	.000	0-2	.000	0-0	.000	0	2	2	1.3	2	3	1	0	0	0	2.3
Morgan St.	12/27/2023		16:27	1-4	.250	1-4	.250	0-0	.000	0	1	1	1.3	1	2	0	0	1	3	2.4
at Notre Dame	12/30/2023		14:06	1-1	1.000	0-0	.000	0-2	.000	1	0	1	1.3	1	0	0	0	0	2	2.3
Louisville	01/03/2024		18:15	5-6	.833	2-3	.667	0-0	.000	0	0	0	1.2	0	2	0	0	1	12	3.1
at NC State	01/06/2024		17:47	0-2	.000	0-0	.000	0-0	.000	1	3	4	1.4	0	1	0	0	1	0	2.9
at Wake Forest	01/13/2024		09:11	1-1	1.000	1-1	1.000	0-0	.000	0	1	1	1.3	1	1	0	0	0	3	2.9
Virginia Tech	01/17/2024		02:34	0-1	.000	0-0	.000	0-0	.000	0	0	0	1.3	0	0	0	0	0	0	2.7
at Georgia Tech	01/20/2024		02:54	1-1	1.000	0-0	.000	0-0	.000	0	0	0	1.2	0	0	0	0	0	2	2.6
NC State	01/24/2024		18:36	3-4	.750	2-2	1.000	3-4	.750	0	2	2	1.2	0	1	0	0	0	11	3.1
at Louisville	01/27/2024		17:27	1-2	.500	0-1	.000	0-0	.000	0	2	2	1.3	1	1	0	1	0	2	3.1
Notre Dame	01/31/2024		20:03	2-6	.333	0-2	.000	0-0	.000	0	1	1	1.3	1	4	1	1	0	4	3.1
at Clemson	02/03/2024		08:47	0-0	.000	0-0	.000	2-2	1.000	0	2	2	1.3	1	1	0	0	0	2	3.0
Miami (FL)	02/05/2024		19:12	1-1	1.000	1-1	1.000	0-0	.000	0	3	3	1.4	0	4	0	0	1	3	3.0
at Florida St.	02/10/2024		09:18	1-1	1.000	1-1	1.000	0-0	.000	0	0	0	1.3	2	0	0	1	0	3	3.0
Pittsburgh	02/13/2024		13:20	1-2	.500	0-1	.000	1-2	.500	0	1	1	1.3	2	0	0	0	0	3	3.0
Totals		0	308:41	25-48	.521	12-26	.462	11-18	.611	3	28	31	1.3	18	23	7	4	5	73	3.0



1 ISAAC MCKNEELY

So. • G • 6-4 • 188 • Poca, W.Va. • Poca

2023-24 SEASON

 Scored 15 points and made four 3-pointers vs. Tarleton State (11/6/23)

· Scored nine points and matched career high with six rebounds vs. Florida (11/10/23) • Had eight points before leaving with ankle injury vs.

North Carolina A&T (11/14/23) Missed the Texas Southern game (11/16/23) with an ankle injury

- Scored nine points vs. Wisconsin (11/20/23)
- Tallied eight points and five rebounds vs. West Virginia (11/22/23)
- Scored 10 points vs. No. 14 Texas A&M (11/29/23)
- Netted (22) on a career-high six 3-pointers vs. Syracuse (12/2/23)
 Collected 22 points and tied a career best with six 3-pointers vs. NCCU (12/5/23)
- Scored 18 points (7-11 FG) vs. Louisville (1/3/24)
- Scored 18 points (4-7 3FG) at NC State (1/6/24)
- Tied a career high with six 3-pointers en route to 20 points at Georgia Tech (1/20/24)
- Scored 10 points vs. NC State (1/24/24)
 Netted nine points on a trio of 3-pointers at Louisville (1/27/24)
- Scored 11 points (3-5 3FG) vs. Notre Dame (1/31/24)
- Converted four-point play en route to 14 points at Clemson (2/3/24)
- Scored nine points along with six rebounds and four assists vs. Miami (2/5/24)
- Scored a career-high 29 points (8-12 FG, 5-7 3FG, 8-9 FT) at Florida State (2/10/24)

• Chipped in 15 points vs. Pitt (2/13/24)

CAREER STATS/HIGHLIGHTS

				Field G	oals	3-Poir	nt	F-Thr	ows		Rebo	unds							Sco	ring
SEASON	TEAM	GP-GS	MIN/AVG	FG-FGA	FG%	3FG-3FGA	3FG%	FT-FTA	FT%	OFF	DEF	тот	AVG	PF-FO	Α	то	BLK	STL	PTS	AVG
2022-23	UVa	33-1	708/21.5	77-182	.423	51-130	.392	17-24	.708	7	66	73	2.2	44-0	23	21	4	12	222	6.7
2023-24	UVa	24-24	758/31.6	102-239	.427	61-129	.473	34-38	.895	4	72	76	3.2	37-0	43	27	3	15	299	12.5
тоти	AL	57-25	1467/25.7	179-421	.425	112-259	.432	51-62	.823	11	138	149	2.6	81-0	66	48	7	27	521	9.1

Single Game Highs

Statistic	Value	
Points	29	at Florida St. 02/10/24
Rebounds	6	at North Carolina 02/25/23, vs Florida 11/10/23, vs Miami (FL) 02/05/24
Assists	4	vs Tarleton St. 11/06/23, vs Morgan St. 12/27/23, vs Miami (FL) 02/05/24
Steals	2	5 times
Blocks	2	vs NC State 02/07/23
FG Made	8	vs Syracuse 12/02/23, vs N.C. Central 12/05/23, at Florida St. 02/10/24
FG Attempts	16	vs NC State 01/24/24
3FG Made	6	vs Syracuse 12/02/23, vs N.C. Central 12/05/23, at Georgia Tech 01/20/24
3FG Attempts	9	at Georgia Tech 01/20/24, vs NC State 01/24/24
FT Made	8	at Florida St. 02/10/24
FT Attempts	9	at Florida St. 02/10/24

2023-24 MCKNEELY GAME-BY-GAME

				Tota	I	3-Point	ers	Free t	hrows	F	Rebo	unds	5							
Opponent	Date	GS	MIN	FG-FGA	РСТ	3FG-3FGA	РСТ	FT-FTA	РСТ	OFF	DEF	тот	AVG	PF	Α	то	BLK	STL	PTS	AVG
Tarleton St.	11/06/2023	*	28:47	4-8	.500	4-8	.500	3-4	.750	0	4	4	4.0	3	4	3	0	1	15	15.0
vs Florida	11/10/2023	*	35:24	3-10	.300	2-4	.500	1-2	.500	0	6	6	5.0	2	1	1	1	0	9	12.0
N.C. A&T	11/14/2023	*	14:28	3-4	.750	2-2	1.000	0-0	.000	0	1	1	3.7	1	1	0	1	0	8	10.7
vs Wisconsin	11/20/2023	*	32:34	3-7	.429	1-1	1.000	2-2	1.000	0	1	1	3.0	1	0	1	0	1	9	10.3
vs West Virginia	11/22/2023	*	35:39	2-9	.222	2-5	.400	2-2	1.000	0	5	5	3.4	1	2	2	0	1	8	9.8
Texas A&M	11/29/2023	*	31:59	4-11	.364	2-7	.286	0-0	.000	0	1	1	3.0	1	2	1	0	0	10	9.8
Syracuse	12/02/2023	*	26:26	8-11	.727	6-8	.750	0-0	.000	0	5	5	3.3	2	2	0	0	0	22	11.6
N.C. Central	12/05/2023	*	25:57	8-11	.727	6-8	.750	0-0	.000	0	2	2	3.1	0	1	0	1	0	22	12.9
Northeastern	12/16/2023	*	36:44	3-12	.250	2-6	.333	0-0	.000	1	3	4	3.2	2	0	1	0	2	8	12.3
at Memphis	12/19/2023	*	32:05	1-8	.125	0-5	.000	4-4	1.000	0	1	1	3.0	1	2	4	0	0	6	11.7
Morgan St.	12/27/2023	*	25:15	2-7	.286	2-6	.333	0-0	.000	0	2	2	2.9	0	4	0	0	2	6	11.2
at Notre Dame	12/30/2023	*	33:24	2-7	.286	1-3	.333	2-3	.667	0	4	4	3.0	2	2	1	0	2	7	10.8
Louisville	01/03/2024	*	19:25	7-11	.636	4-7	.571	0-0	.000	0	2	2	2.9	4	2	0	0	0	18	11.4
at NC State	01/06/2024	*	31:54	6-13	.462	4-7	.571	2-2	1.000	0	3	3	2.9	2	0	3	0	2	18	11.9
at Wake Forest	01/13/2024	*	35:43	2-10	.200	0-2	.000	4-4	1.000	0	5	5	3.1	2	0	0	0	0	8	11.6
Virginia Tech	01/17/2024	*	34:21	3-8	.375	0-2	.000	2-2	1.000	0	2	2	3.0	1	3	1	0	1	8	11.4
at Georgia Tech	01/20/2024	*	37:30	7-13	.538	6-9	.667	0-0	.000	0	5	5	3.1	1	1	2	0	0	20	11.9
NC State	01/24/2024	*	41:57	4-16	.250	2-9	.222	0-0	.000	0	2	2	3.1	1	2	3	0	0	10	11.8
at Louisville	01/27/2024	*	30:15	3-8	.375	3-4	.750	0-0	.000	0	2	2	3.0	3	1	1	0	1	9	11.6
Notre Dame	01/31/2024	*	33:51	4-10	.400	3-5	.600	0-0	.000	0	2	2	3.0	1	2	0	0	0	11	11.6
at Clemson	02/03/2024	*	33:22	6-15	.400	1-5	.200	1-1	1.000	0	3	3	3.0	2	2	0	0	0	14	11.7
Miami (FL)	02/05/2024	*	30:03	4-9	.444	1-3	.333	0-0	.000	2	4	6	3.1	2	4	0	0	2	9	11.6
at Florida St.	02/10/2024	*	34:21	8-12	.667	5-7	.714	8-9	.889	1	4	5	3.2	0	2	2	0	0	29	12.3
Pittsburgh	02/13/2024	*	36:56	5-9	.556	2-6	.333	3-3	1.000	0	3	3	3.2	2	3	1	0	0	15	12.5
Totals		24	758:20	102-239	.427	61-129	.473	34-38	.895	4	72	76	3.2	37	43	27	3	15	299	12.5



12 ELIJAH GERTRUDE

Fr. • G • 6-4 • 185 • Jersey City, N.J. • Hudson Regional Catholic

2023-24 SEASON

Made his collegiate debut vs. No. 14 Texas A&M
 Scored six points and had two steals vs. Syracuse
 (12/2/23)

Scored season-high 13 points vs. NCCU (12/5/23)
 Tallied five points and five rebounds vs. Northeastern
 (12/16/23)

(12/16/23) • Scored four points and blocked two shots vs. Morgan State (12/27/23)

- Tallied six points, three rebounds and two steals at Notre Dame (12/30/23)
- Scored two points at Louisville (1/27/24)

• Contributed two points and two rebounds vs. Miami (2/5/24)

CAREER STATS/HIGHLIGHTS

			Field G	ioals	3-Poir	nt	F-Thr	ows	1	Rebo	unds	8						Sco	ring
SEASON TEAM	GP-GS	MIN/AVG	FG-FGA	FG%	3FG-3FGA	3FG%	FT-FTA	FT%	OFF	DEF	тот	AVG	PF-FO	A	то	BLK	STL	PTS	AVG
2023-24 UVa	12-0	118/9.8	17-43	.395	1-12	.083	7-10	.700	1	14	15	1.3	14-0	5	10	7	8	42	3.5
TOTAL	12-0	118/9.8	17-43	.395	1-12	.083	7-10	.700	1	14	15	1.3	14-0	5	10	7	8	42	3.5

Single Game Highs

Statistic	Value	
Points	13	vs N.C. Central 12/05/23
Rebounds	5	vs Northeastern 12/16/23
Assists	1	5 times
Steals	2	4 times
Blocks	2	vs Morgan St. 12/27/23
FG Made	6	vs N.C. Central 12/05/23
FG Attempts	11	vs N.C. Central 12/05/23
3FG Made	1	vs N.C. Central 12/05/23
3FG Attempts	5	vs N.C. Central 12/05/23
FT Made	3	vs Northeastern 12/16/23
FT Attempts	5	vs Northeastern 12/16/23

2023-24 GERTRUDE GAME-BY-GAME

				Tota	al I	3-Pointe	ers	Free th	rows		Rebo	und	s							
Opponent	Date	GS	MIN	FG-FGA	PCT	3FG-3FGA	PCT	FT-FTA	PCT	OFF	DEF	тот	AVG	PF	A	то	BLK	STL	PTS	AVG
Texas A&M	11/29/2023		07:37	0-1	.000	0-1	.000	0-0	.000	0	1	1	1.0	1	0	0	1	0	0	0.0
Syracuse	12/02/2023		18:04	2-5	.400	0-1	.000	2-2	1.000	0	1	1	1.0	1	1	3	1	2	6	3.0
N.C. Central	12/05/2023		16:46	6-11	.545	1-5	.200	0-0	.000	0	0	0	0.7	- 4	1	0	0	0	13	6.3
Northeastern	12/16/2023		14:47	1-3	.333	0-0	.000	3-5	.600	0	5	5	1.8	1	0	0	1	2	5	6.0
at Memphis	12/19/2023		11:22	2-5	.400	0-1	.000	0-1	.000	0	1	1	1.6	2	0	3	0	2	- 4	5.6
Morgan St.	12/27/2023		12:52	2-3	.667	0-0	.000	0-0	.000	1	0	1	1.5	2	1	0	2	0	- 4	5.3
at Notre Dame	12/30/2023		10:34	2-4	.500	0-0	.000	2-2	1.000	0	3	3	1.7	0	0	2	0	2	6	5.4
Louisville	01/03/2024		07:06	0-3	.000	0-2	.000	0-0	.000	0	0	0	1.5	1	1	0	0	0	0	4.8
at NC State	01/06/2024		07:32	0-2	.000	0-1	.000	0-0	.000	0	1	1	1.4	1	0	0	1	0	0	4.2
at Wake Forest	01/13/2024		02:26	0-1	.000	0-0	.000	0-0	.000	0	0	0	1.3	0	1	1	0	0	0	3.8
at Louisville	01/27/2024		04:56	1-3	.333	0-1	.000	0-0	.000	0	0	0	1.2	0	0	0	0	0	2	3.6
Miami (FL)	02/05/2024		03:40	1-2	.500	0-0	.000	0-0	.000	0	2	2	1.3	1	0	1	1	0	2	3.5
Totals		0	117:42	17-43	.395	1-12	.083	7-10	.700	1	14	15	1.3	14	5	10	7	8	42	3.5



13 RYAN DUNN

So. • G • 6-8 • 216 • Freeport, N.Y. • Perkiomen School

2023-24 SEASON

Nasmith Men's Defensive Player of the Year Watch List
 Collected nine points, seven rebounds, two blocks and
 one steal vs. Tarleton State (11/6/23)
 Tallied six points, eight rebounds along with school

record-tying seven steals vs. Florida (11/10/23)
 Netted 13 points, 11 rebounds, three blocked shots

and two steals vs. North Carolina A&T (11/14/23)

• Scored 15 points along with career highs in free throws (8) and free throws attempted (9), and four blocked shots and added three steals vs. Texas Southern (11/16/23)

Registered six points, six rebounds, two steals and five blocked shots vs. Wisconsin (11/20/23)

• Tallied 13 points, five rebounds, two steals and one blocked shot vs. West Virginia (11/22/23) • Recorded 12 points, five rebounds, five blocked shots and three steals vs. No. 14 Texas A&M (11/29/23)

• Tallied six points, six rebounds and two assists vs. NCCU (12/5/23)

 Totaled 11 points, 11 rebounds, two blocked shots and two steals at No. 23 Memphis (12/19/23)

Scored eight points along with a game-high 10 rebounds vs. Morgan State (12/27/23)
 Had 13 points and five rebounds at Notre Dame (12/30/23)

Recorded third double-double with 15 points and 10 rebounds along with three blocked shots vs. Louisville (1/3/24)

Scored 16 points (7-9 FG) and added seven rebounds at NC State (1/6/24)

Registered six points, seven rebounds, one block and one steal vs. Virginia Tech (1/17/24)

• Tallied nine points and game highs in rebounds (10) and blocks (3) at Georgia Tech (1/20/24)

• Recorded 13 points, 12 rebounds and six blocked shots vs. NC State (1/24/24)

Collected 19 points and 11 rebounds for his fifth double-double at Louisville (1/27/24)
 Sound for prints and an II rebounds to the series (2/2/24)

Scored five points and pulled down 10 rebounds at Clemson (2/3/24)

• Tallied eight points, eight rebounds, two blocked shots and two steals vs. Miami (2/5/24)

Blocked five shots and added eight points vs. Pitt (2/13/24)

CAREER STATS/HIGHLIGHTS

				Field G	oals	3-Poir	nt	F-Thr	ows		Rebo	unds							Sco	ring
SEASON	TEAM	GP-GS	MIN/AVG	FG-FGA	FG%	3FG-3FGA	3FG%	FT-FTA	FT%	OFF	DEF	тот	AVG	PF-FO	Α	то	BLK	STL	PTS	AVG
2022-23	UVa	31-0	401/12.9	33-62	.532	5-16	.313	11-22	.500	19	72	91	2.9	41-1	9	14	33	13	82	2.6
2023-24	UVa	25-25	685/27.4	91-155	.587	6-25	.240	37-66	.561	57	117	174	7.0	47-1	22	20	55	37	225	9.0
тот	4L	56-25	1086/19.4	124-217	.571	11-41	.268	48-88	.545	76	189	265	4.7	88-2	31	34	88	50	307	5.5

Single Game Highs

Statistic	Value	
Points	19	at Louisville 01/27/24
Rebounds	12	vs NC State 01/24/24
Assists	3	at Florida St. 02/10/24
Steals	7	vs Florida 11/10/23
Blocks	6	vs NC State 01/24/24
FG Made	8	at Louisville 01/27/24
FG Attempts	14	at Memphis 12/19/23
3FG Made	2	vs Texas A&M 11/29/23
3FG Attempts	4	vs Texas A&M 11/29/23
FT Made	8	vs Texas Southern 11/16/23
FT Attempts	9	vs Texas Southern 11/16/23

2023-24 DUNN GAME-BY-GAME

				Tot	al	3-Point	ers	Free t	hrows		Rebo	unds	;							
Opponent	Date	GS	MIN	FG-FGA	РСТ	3FG-3FGA	РСТ	FT-FTA	РСТ	OFF	DEF	тот	AVG	PF	A	то	BLK	STL	PTS	AVG
Tarleton St.	11/06/2023	*	21:04	2-3	.667	1-2	.500	4-8	.500	2	5	7	7.0	2	1	0	2	1	9	9.0
vs Florida	11/10/2023	*	32:47	3-7	.429	0-3	.000	0-0	.000	1	7	8	7.5	2	2	1	0	7	6	7.5
N.C. A&T	11/14/2023	*	21:13	4-5	.800	0-0	.000	5-6	.833	4	7	11	8.7	1	1	0	3	2	13	9.3
Texas Southern	11/16/2023	*	24:47	3-5	.600	1-3	.333	8-9	.889	2	3	5	7.8	2	2	0	4	3	15	10.8
vs Wisconsin	11/20/2023	*	26:28	3-6	.500	0-2	.000	0-0	.000	0	6	6	7.4	3	0	1	5	2	6	9.8
vs West Virginia	11/22/2023	*	28:58	5-11	.455	0-3	.000	3-6	.500	2	3	5	7.0	3	0	1	1	2	13	10.3
Texas A&M	11/29/2023	*	36:07	4-8	.500	2-4	.500	2-2	1.000	0	5	5	6.7	0	0	1	5	3	12	10.6
Syracuse	12/02/2023	*	21:56	2-4	.500	0-2	.000	0-0	.000	1	3	4	6.4	3	2	0	2	2	4	9.8
N.C. Central	12/05/2023	*	20:33	3-3	1.000	0-0	.000	0-0	.000	1	5	6	6.3	2	2	0	1	1	6	9.3
Northeastern	12/16/2023	*	28:45	2-5	.400	0-1	.000	1-2	.500	1	3	4	6.1	1	1	2	2	0	5	8.9
at Memphis	12/19/2023	*	26:20	5-14	.357	0-1	.000	1-3	.333	8	3	11	6.5	2	0	1	2	2	11	9.1
Morgan St.	12/27/2023	*	24:23	3-9	.333	0-0	.000	2-6	.333	5	5	10	6.8	2	0	1	1	2	8	9.0
at Notre Dame	12/30/2023	*	24:09	6-9	.667	0-0	.000	1-2	.500	4	1	5	6.7	3	1	2	0	1	13	9.3
Louisville	01/03/2024	*	31:02	7-8	.875	0-0	.000	1-3	.333	2	8	10	6.9	1	1	1	3	1	15	9.7
at NC State	01/06/2024	*	32:11	7-9	.778	1-2	.500	1-3	.333	2	5	7	6.9	3	1	1	1	1	16	10.1
at Wake Forest	01/13/2024	*	23:02	1-4	.250	0-0	.000	2-2	1.000	0	1	1	6.6	0	0	1	1	3	4	9.8
Virginia Tech	01/17/2024	*	25:46	3-4	.750	0-0	.000	0-0	.000	1	6	7	6.6	2	0	1	1	1	6	9.5
at Georgia Tech	01/20/2024	*	32:11	4-4	1.000	1-1	1.000	0-2	.000	5	5	10	6.8	2	2	1	3	0	9	9.5
NC State	01/24/2024	*	35:30	6-10	.600	0-1	.000	1-2	.500	4	8	12	7.1	0	1	1	6	0	13	9.7
at Louisville	01/27/2024	*	29:20	8-10	.800	0-0	.000	3-4	.750	2	9	11	7.3	1	1	1	2	0	19	10.2
Notre Dame	01/31/2024	*	27:25	0-1	.000	0-0	.000	0-0	.000	2	3	5	7.1	1	0	1	2	1	0	9.7
at Clemson	02/03/2024	*	27:21	2-5	.400	0-0	.000	1-2	.500	4	6	10	7.3	3	0	1	1	0	5	9.5
Miami (FL)	02/05/2024	*	28:29	4-5	.800	0-0	.000	0-0	.000	2	6	8	7.3	0	0	0	2	2	8	9.4
at Florida St.	02/10/2024	*	19:45	0-0	.000	0-0	.000	1-2	.500	1	2	3	7.1	5	3	0	0	0	1	9.0
Pittsburgh	02/13/2024	*	35:09	4-6	.667	0-0	.000	0-2	.000	1	2	3	7.0	3	1	1	5	0	8	9.0
Totals		25	684:42	91-155	.587	6-25	.240	37-66	.561	57	117	174	7.0	47	22	20	55	37	225	9.0



22 JORDAN MINOR

Gr. • F • 6-8 • 242 • Kingston, Mass. • Merrimack

2023-24 SEASON

 Collected three rebounds in UVA debut vs. Tarleton State (11/6/23) • Scored six points along with two rebounds vs. North Carolina A&T (11/14/23)

• Totaled two rebounds vs. No. 14 Texas A&M (11/29/23) • Tallied two points and two rebounds at No. 23

Memphis (12/19/23)

- Scored six points along with two rebounds vs. Morgan State (12/27/23)
- Tallied six points and three rebounds at NC State (1/6/24)
- Registered nine point and five rebounds in 22 minutes in first start at Wake Forest (1/13/24) • Scored season-high 16 points along with five rebounds in 26 minutes vs. Virginia Tech (1/17/24)
- Reached double figures with 11 points in third start at Georgia Tech (1/20/24)
 Tallied 10 points and nine rebounds in 30 minutes vs. NC State (1/24/24)
- Collected six points and five rebounds vs. Notre Dame (1/31/24)
- Scored nine points along with nine rebounds and two blocked shots at Clemson (2/3/24)

CAREER STATS/HIGHLIGHTS

				Field Go	als	3-Poi	nt	F-Thro	ws		Rebo	unds							Sco	ring
SEASON	TEAM	GP-GS	MIN/AVG	FG-FGA	FG%	3FG-3FGA	3FG%	FT-FTA	FT%	OFF	DEF	тот	AVG	PF-FO	Α	то	BLK	STL	PTS	AVG
2019-20	Merri	31-0	505/16.3	70-137	.511	2-5	.400	50-90	.556	79	58	137	4.4	76-0	24	40	32	7	192	6.2
2020-21	Merri	18-18	527/29.3	83-173	.480	1-7	.143	49-84	.583	54	91	145	8.1	69-7	32	56	25	15	216	12.0
2021-22	Merri	30-30	910/30.3	182-346	.526	1-11	.091	88-143	.615	95	152	247	8.2	101-5	36	61	73	44	453	15.1
2022-23	Merri	28-28	935/33.4	186-361	.515	1-9	.111	115-196	.587	91	171	262	9.4	84-4	65	78	72	39	488	17.4
2023-24	UVa	23-10	299/13.0	40-79	.506	0-0	.000	18-30	.600	31	34	65	2.8	41-1	6	12	6	8	98	4.3
TOTAL FO	R UVa	23-10	299/13.0	40-79	.506	0-0	.000	18-30	.600	31	34	65	2.8	41-1	6	12	6	8	98	4.3
TOTA	AL.	130-86	3175/24.4	561-1096	.512	5-32	.156	320-543	.589	350	506	856	6.6	371-17	163	247	208	113	1447	11.1

Single Game Highs

Statistic	Value	
Points	28	vs Central Conn. St. 02/10/22
Rebounds	20	at Sacred Heart 02/18/23
Assists	7	vs LIU 02/02/23
Steals	6	vs Brown 12/07/21
Blocks	8	at Central Conn. St. 01/08/22, at Bucknell 12/18/22
FG Made	12	vs Central Conn. St. 02/10/22, at Sacred Heart 02/15/22
FG Attempts	19	at Gonzaga 12/09/21, vs Stonehill 02/09/23, at LIU 02/25/23
3FG Made	2	vs Jacksonville 11/17/19
3FG Attempts	3	vs Jacksonville 11/17/19, at Gonzaga 12/09/21
FT Made	11	at Wagner 12/31/22
FT Attempts	13	4 times

2023-24 MINOR GAME-BY-GAME

				Tot	al	3-Pointe	ers	Free th	nrows		Rebo	unds	5							
Opponent	Date	GS	MIN	FG-FGA	РСТ	3FG-3FGA	РСТ	FT-FTA	РСТ	OFF	DEF	тот	AVG	PF	A	то	BLK	STL	PTS	AVG
Tarleton St.	11/06/2023		11:42	0-1	.000	0-0	.000	0-0	.000	2	1	3	3.0	1	0	1	1	0	0	0.0
N.C. A&T	11/14/2023		12:14	2-3	.667	0-0	.000	2-2	1.000	1	1	2	2.5	2	0	1	0	0	6	3.0
Texas Southern	11/16/2023		07:04	1-3	.333	0-0	.000	0-0	.000	3	0	3	2.7	1	1	0	0	0	2	2.7
vs Wisconsin	11/20/2023		04:55	0-0	.000	0-0	.000	0-0	.000	0	0	0	2.0	1	0	0	0	0	0	2.0
vs West Virginia	11/22/2023		01:40	1-1	1.000	0-0	.000	0-0	.000	0	0	0	1.6	2	0	0	0	0	2	2.0
Texas A&M	11/29/2023		02:35	0-0	.000	0-0	.000	0-0	.000	0	2	2	1.7	1	0	0	0	0	0	1.7
Syracuse	12/02/2023		07:19	0-2	.000	0-0	.000	0-0	.000	1	0	1	1.6	3	0	0	0	0	0	1.4
N.C. Central	12/05/2023		11:41	0-4	.000	0-0	.000	0-0	.000	0	3	3	1.8	2	2	2	0	0	0	1.3
at Memphis	12/19/2023		03:18	1-1	1.000	0-0	.000	0-1	.000	1	1	2	1.8	0	0	0	0	0	2	1.3
Morgan St.	12/27/2023		11:49	3-5	.600	0-0	.000	0-0	.000	2	0	2	1.8	0	1	1	0	1	6	1.8
at Notre Dame	12/30/2023		08:37	1-2	.500	0-0	.000	0-0	.000	2	0	2	1.8	0	0	1	0	0	2	1.8
Louisville	01/03/2024		02:00	0-0	.000	0-0	.000	0-0	.000	0	0	0	1.7	0	0	0	0	0	0	1.7
at NC State	01/06/2024		07:31	2-2	1.000	0-0	.000	2-2	1.000	1	2	3	1.8	0	0	0	0	0	6	2.0
at Wake Forest	01/13/2024	*	22:18	3-8	.375	0-0	.000	3-5	.600	1	4	5	2.0	2	0	1	1	1	9	2.5
Virginia Tech	01/17/2024	*	26:29	5-8	.625	0-0	.000	6-8	.750	2	3	5	2.2	3	2	1	0	2	16	3.4
at Georgia Tech	01/20/2024	*	24:07	4-5	.800	0-0	.000	3-6	.500	1	1	2	2.2	4	0	1	0	1	11	3.9
NC State	01/24/2024	*	30:22	5-9	.556	0-0	.000	0-2	.000	6	3	9	2.6	2	0	1	1	1	10	4.2
at Louisville	01/27/2024	*	09:44	2-4	.500	0-0	.000	0-0	.000	0	4	4	2.7	4	0	1	0	0	4	4.2
Notre Dame	01/31/2024	*	28:28	2-4	.500	0-0	.000	1-2	.500	3	3	6	2.8	2	0	0	1	2	5	4.3
at Clemson	02/03/2024	*	29:30	4-7	.571	0-0	.000	1-2	.500	4	5	9	3.2	5	0	1	2	0	9	4.5
Miami (FL)	02/05/2024	*	16:24	1-4	.250	0-0	.000	0-0	.000	0	1	1	3.0	2	0	0	0	0	2	4.4
at Florida St.	02/10/2024	*	11:31	1-2	.500	0-0	.000	0-0	.000	1	0	1	3.0	3	0	0	0	0	2	4.3
Pittsburgh	02/13/2024	*	07:40	2-4	.500	0-0	.000	0-0	.000	0	0	0	2.8	1	0	0	0	0	4	4.3
Totals		10	298:58	40-79	.506	0-0	.000	18-30	.600	31	34	65	2.8	41	6	12	6	8	98	4.3



34 JAKE GROVES

Gr. • F • 6-9 • 211 • Spokane, Wash. • Oklahoma

2023-24 SEASON

• Scored nine points on 3 of 4 3-pointers vs. Tarleton State (11/6/23)

 Scored 12 points vs. Florida (11/10/23) • Recorded 11 points and matched a career high with nine rebounds vs. North Carolina A&T (11/14/23) • Registered 12 points, four rebounds and three assists

vs. No. 14 Texas A&M (11/29/23)

- Netted eight points vs. Syracuse (12/2/23) and Northeastern (12/16/23)
 Tallied 12 points on 5 of 7 field goals at No. 23 Memphis (12/19/23)
 Scored 10 points (3 of 4 3FG) vs. Morgan State (12/27/23)

- Recored seven points and matched a career high with nine rebounds vs. Louisville (1/3/24)
 Scored six points on a pair of 3-pointers vs. Virginia Tech (1/17/24)
- Scored five points, including key 3-pointer, at Georgia Tech (1/20/24)
- Contributed nine points on a trio of 3-pointers at Louisville (1/27/24)
- Drilled a career-high six 3-pointers en route to a season-high 18 points vs. Notre Dame (1/31/24)
- Scored team-high 17 points on 7 of 9 shooting (3 of 4 3FG) at Clemson (2/3/24)
- Netted 12 points on 5 of 9 shooting vs. Miami (2/5/24)
- Scored 10 points (2-2 3FG) and added three rebounds at Florida State (2/10/24)

CAREER STATS/HIGHLIGHTS

				Field G	oals	3-Poir	nt	F-Thre	ows		Rebo	unds							Sco	ring
SEASON	TEAM	GP-GS	MIN/AVG	FG-FGA	FG%	3FG-3FGA	3FG%	FT-FTA	FT%	OFF	DEF	тот	AVG	PF-FO	Α	то	BLK	STL	PTS	AVG
2019-20	EWU	24-0	154/6.4	25-49	.510	2-14	.143	9-16	.563	11	26	37	1.5	23-0	7	15	0	6	61	2.5
2020-21	EWU	24-14	522/21.8	90-163	.552	16-44	.364	28-37	.757	23	77	100	4.2	60-2	22	29	3	11	224	9.3
2021-22	OU	34-12	587/17.3	60-139	.432	23-75	.307	14-23	.609	24	73	97	2.9	49-1	15	22	3	8	157	4.6
2022-23	OU	32-22	655/20.5	81-185	.438	37-97	.381	17-24	.708	17	64	81	2.5	38-0	26	27	2	13	216	6.8
2023-24	UVa	25-11	485/19.4	73-146	.500	38-76	.500	16-22	.727	16	47	63	2.5	53-0	17	8	5	14	200	8.0
TOTAL FO	R UVa	25-11	485/19.4	73-146	.500	38-76	.500	16-22	.727	16	47	63	2.5	53-0	17	8	5	14	200	8.0
TOTA	۱L	139-59	2404/17.3	329-682	.482	116-306	.379	84-122	.689	91	287	378	2.7	223-3	87	101	13	52	858	6.2

Single Game Highs

Statistic	Value	
Points	26	vs Central Ark. 12/17/22
Rebounds	9	5 times
Assists	3	6 times
Steals	3	4 times
Blocks	1	13 times
FG Made	10	vs Montana 03/12/21, vs Central Ark. 12/17/22
FG Attempts	16	at Washington St. 11/28/20
3FG Made	6	vs Notre Dame 01/31/24
3FG Attempts	9	vs Texas 12/31/22
FT Made	4	4 times
FT Attempts	6	vs Montana 01/09/20

2023-24 GROVES GAME-BY-GAME

				Tota	h	3-Point	ers	Free t	hrows	F	Rebo	und	5							
Opponent	Date	GS	MIN	FG-FGA	РСТ	3FG-3FGA	РСТ	FT-FTA	РСТ	OFF	DEF	тот	AVG	PF	A	то	BLK	STL	PTS	AVG
Tarleton St.	11/06/2023	*	14:42	3-4	.750	3-4	.750	0-0	.000	0	1	1	1.0	4	1	0	0	1	9	9.0
vs Florida	11/10/2023	*	16:19	4-7	.571	2-3	.667	2-2	1.000	0	0	0	0.5	4	2	0	0	1	12	10.5
N.C. A&T	11/14/2023		20:41	4-6	.667	2-2	1.000	1-2	.500	3	6	9	3.3	1	2	1	1	1	11	10.7
Texas Southern	11/16/2023		16:33	3-6	.500	0-3	.000	1-1	1.000	1	1	2	3.0	2	0	0	0	0	7	9.8
vs Wisconsin	11/20/2023		20:47	1-7	.143	0-3	.000	2-2	1.000	0	2	2	2.8	1	0	1	0	0	4	8.6
vs West Virginia	11/22/2023		21:01	2-5	.400	1-3	.333	0-0	.000	0	0	0	2.3	2	0	0	0	1	5	8.0
Texas A&M	11/29/2023	*	31:30	5-8	.625	2-4	.500	0-0	.000	1	3	4	2.6	2	3	0	0	0	12	8.6
Syracuse	12/02/2023	*	23:06	2-4	.500	1-2	.500	3-4	.750	1	2	3	2.6	1	1	1	0	0	8	8.5
N.C. Central	12/05/2023	*	13:29	1-3	.333	0-2	.000	0-0	.000	0	1	1	2.4	2	2	0	0	0	2	7.8
Northeastern	12/16/2023	*	21:32	3-5	.600	0-2	.000	2-2	1.000	0	1	1	2.3	3	0	1	1	0	8	7.8
at Memphis	12/19/2023	*	25:45	5-7	.714	2-3	.667	0-0	.000	0	3	3	2.4	2	0	0	0	2	12	8.2
Morgan St.	12/27/2023	*	14:36	3-6	.500	3-4	.750	1-2	.500	1	0	1	2.3	2	0	0	0	2	10	8.3
at Notre Dame	12/30/2023	*	18:13	2-3	.667	0-0	.000	0-0	.000	0	1	1	2.2	3	0	0	0	1	4	8.0
Louisville	01/03/2024	*	33:43	2-8	.250	1-5	.200	2-2	1.000	3	6	9	2.6	3	1	0	0	0	7	7.9
at NC State	01/06/2024		12:00	1-6	.167	0-2	.000	0-0	.000	0	1	1	2.5	0	0	0	0	0	2	7.5
at Wake Forest	01/13/2024	*	17:25	1-4	.250	1-1	1.000	0-0	.000	2	2	4	2.6	3	1	1	0	0	3	7.3
Virginia Tech	01/17/2024		14:49	2-5	.400	2-4	.500	0-0	.000	1	2	3	2.6	1	0	0	0	0	6	7.2
at Georgia Tech	01/20/2024		12:56	2-5	.400	1-2	.500	0-0	.000	1	0	1	2.6	2	0	1	0	0	5	7.1
NC State	01/24/2024		09:57	0-1	.000	0-1	.000	0-0	.000	0	1	1	2.5	0	1	0	0	0	0	6.7
at Louisville	01/27/2024		12:03	3-4	.750	3-4	.750	0-0	.000	1	0	1	2.4	4	0	0	0	1	9	6.8
Notre Dame	01/31/2024		22:28	6-10	.600	6-8	.750	0-0	.000	0	4	4	2.5	2	2	1	1	1	18	7.3
at Clemson	02/03/2024		27:46	7-9	.778	3-4	.750	0-1	.000	0	4	4	2.5	4	0	1	1	0	17	7.8
Miami (FL)	02/05/2024		17:30	5-9	.556	2-4	.500	0-2	.000	0	1	1	2.5	0	0	0	1	0	12	8.0
at Florida St.	02/10/2024		22:11	4-8	.500	2-2	1.000	0-0	.000	1	2	3	2.5	4	0	0	0	2	10	8.0
Pittsburgh	02/13/2024		24:04	2-6	.333	1-4	.250	2-2	1.000	0	3	3	2.5	1	1	0	0	1	7	8.0
Totals		11	485:06	73-146	.500	38-76	.500	16-22	.727	16	47	63	2.5	53	17	8	5	14	200	8.0



35 LEON BOND III

R-Fr. • G/F • 6-5 • 203 • Wauwatosa, Wis. • Wauwatosa East

2023-24 SEASON

• Recorded 12 points, nine rebounds and two steals in collegiate debut vs. Tarleton State (11/6/23) • Scored 16 points on 8 of 10 field goals vs. North Carolina A&T (11/14/23) • Tallied eight points and three rebounds vs. Texas

Southern (11/16/23) • Registered eight points and team-high seven rebounds vs. West Virginia (11/22/23)

- Had six points and team-high six rebounds vs. Syracuse (12/2/23) Collected 14 points and a game-high nine rebounds and two blocked shots vs. NCCU
- (12/5/23)
- Scored six points vs. Northeastern (12/16/23)
- Recorded 10 points and seven rebounds vs. Morgan State (12/27/23) • Tallied four points, three rebounds and two steals at Louisville (1/27/24)

CAREER HIGHLIGHTS

	SON TEAM GP-GS MIN				Field G	ioals	3-Poi	nt	F-Thr	ows		Rebo	unds	5						Sco	ring
SEASO	ON	TEAM	GP-GS	MIN/AVG	FG-FGA	FG%	3FG-3FGA	3FG%	FT-FTA	FT%	OFF	DEF	тот	AVG	PF-FO	A	то	BLK	STL	PTS	AVG
2023-2	24	UVa	21-0	282/13.4	43-91	.473	1-2	.500	9-14	.643	27	39	66	3.1	18-0	15	8	5	13	96	4.6
т	ота	ĩ	21-0	282/13.4	43-91	.473	1-2	.500	9-14	.643	27	39	66	3.1	18-0	15	8	5	13	96	4.6

Single Game Highs

Statistic	Value	
Points	16	vs N.C. A&T 11/14/23
Rebounds	9	vs Tarleton St. 11/06/23, vs N.C. Central 12/05/23
Assists	3	vs N.C. Central 12/05/23
Steals	3	vs Texas Southern 11/16/23
Blocks	2	vs N.C. Central 12/05/23
FG Made	8	vs N.C. A&T 11/14/23
FG Attempts	10	vs N.C. A&T 11/14/23
3FG Made	1	vs N.C. Central 12/05/23
3FG Attempts	1	vs N.C. Central 12/05/23, vs West Virginia 11/22/23
FT Made	4	vs Tarleton St. 11/06/23
FT Attempts	6	vs Tarleton St. 11/06/23

2023-24 BOND III GAME-BY-GAME

				Tota	al	3-Point	ers	Free t	hrows	1	Rebo	unds	8							
Opponent	Date	GS	MIN	FG-FGA	PCT	3FG-3FGA	PCT	FT-FTA	PCT	OFF	DEF	тот	AVG	PF	Α	то	BLK	STL	PTS	AVG
Tarleton St.	11/06/2023		16:42	4-5	.800	0-0	.000	4-6	.667	5	4	9	9.0	0	0	0	0	2	12	12.0
vs Florida	11/10/2023		04:02	1-3	.333	0-0	.000	0-0	.000	1	0	1	5.0	1	0	0	0	0	2	7.0
N.C. A&T	11/14/2023		18:47	8-10	.800	0-0	.000	0-0	.000	2	1	3	4.3	0	0	1	1	0	16	10.0
Texas Southern	11/16/2023		20:09	4-7	.571	0-0	.000	0-0	.000	1	2	3	4.0	2	1	0	0	3	8	9.5
vs Wisconsin	11/20/2023		13:21	0-1	.000	0-0	.000	0-0	.000	0	0	0	3.2	0	0	0	1	0	0	7.6
vs West Virginia	11/22/2023		21:05	4-8	.500	0-1	.000	0-0	.000	4	3	7	3.8	1	2	1	0	0	8	7.7
Texas A&M	11/29/2023		07:41	0-2	.000	0-0	.000	0-0	.000	0	0	0	3.3	0	0	0	0	1	0	6.6
Syracuse	12/02/2023		18:04	2-7	.286	0-0	.000	2-2	1.000	2	4	6	3.6	2	2	2	0	0	6	6.5
N.C. Central	12/05/2023		21:18	6-8	.750	1-1	1.000	1-2	.500	1	8	9	4.2	3	3	0	2	0	14	7.3
Northeastern	12/16/2023		13:38	3-4	.750	0-0	.000	0-0	.000	0	1	1	3.9	1	0	0	0	0	6	7.2
at Memphis	12/19/2023		21:41	3-5	.600	0-0	.000	0-0	.000	1	0	1	3.6	0	0	1	0	0	6	7.1
Morgan St.	12/27/2023		18:42	4-9	.444	0-0	.000	2-2	1.000	2	5	7	3.9	1	2	0	1	1	10	7.3
at Notre Dame	12/30/2023		19:17	0-3	.000	0-0	.000	0-0	.000	1	2	3	3.8	0	2	0	0	2	0	6.8
Louisville	01/03/2024		07:56	0-1	.000	0-0	.000	0-0	.000	3	1	4	3.9	0	2	0	0	1	0	6.3
at NC State	01/06/2024		03:38	0-3	.000	0-0	.000	0-0	.000	0	0	0	3.6	1	0	0	0	0	0	5.9
at Wake Forest	01/13/2024		20:52	2-7	.286	0-0	.000	0-2	.000	2	2	4	3.6	2	0	1	0	1	4	5.8
Virginia Tech	01/17/2024		04:54	0-1	.000	0-0	.000	0-0	.000	0	1	1	3.5	0	0	0	0	0	0	5.4
at Georgia Tech	01/20/2024		09:27	0-1	.000	0-0	.000	0-0	.000	0	0	0	3.3	2	1	0	0	0	0	5.1
NC State	01/24/2024		03:19	0-1	.000	0-0	.000	0-0	.000	0	2	2	3.2	0	0	2	0	0	0	4.8
at Louisville	01/27/2024		13:20	2-4	.500	0-0	.000	0-0	.000	2	1	3	3.2	1	0	0	0	2	4	4.8
Miami (FL)	02/05/2024		03:40	0-1	.000	0-0	.000	0-0	.000	0	2	2	3.1	1	0	0	0	0	0	4.6
Totals		0	281:33	43-91	.473	1-2	.500	9-14	.643	27	39	66	3.1	18	15	8	5	13	96	4.6



2023-24 Virginia Men's Basketball Combined Team Statistics All games

Game Records					Score by Periods				
Record	Overall	Home	Away	Neutral	Team	1st	2nd	ОТ	тот
ALL GAMES	19-6	13-1	4-4	2-1	Virginia	807	822	12	1641
CONFERENCE	10-4	6-1	4-3	0-0	5 .		-	12	
NON-CONFERENCE	9-2	7-0	0-1	2-1	Opponents	620	833	6	1459

Team Box Score

No	Player				Tota	I	3-Poir	nt	F-Thr	bw		Rebo	ounds									
NO.	Flayer	GP-GS	MIN	AVG	FG-FGA	FG%	3FG-3FGA	3FG%	FT-FTA	FT%	OFF	DEF	тот	AVG	PF	DQ	Α	то	BLK	STL	PTS	AVG
2	BEEKMAN, Reece	25-25	790:16	31.6	130-287	.453	22-74	.297	67-89	.753	8	69	77	3.1	33	0	151	50	13	58	349	14.0
11	MCKNEELY, Isaac	24-24	758:20	31.6	102-239	.427	61-129	.473	34-38	.895	4	72	76	3.2	37	0	43	27	3	15	299	12.5
13	DUNN, Ryan	25-25	684:42	27.4	91-155	.587	6-25	.240	37-66	.561	57	117	174	7.0	47	1	22	20	55	37	225	9.0
34	GROVES, Jacob	25-11	485:06	19.4	73-146	.500	38-76	.500	16-22	.727	16	47	63	2.5	53	0	17	8	5	14	200	8.0
4	ROHDE, Andrew	25-24	671:09	26.8	46-147	.313	23-82	.280	6-14	.429	1	48	49	2.0	22	0	76	29	1	15	121	4.8
35	BOND III, Leon	21-0	281:33	13.4	43-91	.473	1-2	.500	9-14	.643	27	39	66	3.1	18	0	15	8	5	13	96	4.6
22	MINOR, Jordan	23-10	298:58	13.0	40-79	.506	0-0	.000	18-30	.600	31	34	65	2.8	41	1	6	12	6	8	98	4.3
0	BUCHANAN, Blake	25-5	372:30	14.9	36-81	.444	0-0	.000	22-39	.564	34	46	80	3.2	43	2	11	14	19	13	94	3.8
12	GERTRUDE, Elijah	12-0	117:42	9.8	17-43	.395	1-12	.083	7-10	.700	1	14	15	1.3	14	0	5	10	7	8	42	3.5
10	MURRAY, Taine	24-0	308:41	12.9	25-48	.521	12-26	.462	11-18	.611	3	28	31	1.3	18	0	23	7	4	5	73	3.0
1	HARRIS, Dante	15-1	225:21	15.0	13-50	.260	2-13	.154	8-16	.500	2	28	30	2.0	19	0	30	11	5	9	36	2.4
42	WALKER, Bryce	6-0	14:04	2.3	1-3	.333	1-2	.500	1-2	.500	0	1	1	0.2	0	0	1	0	0	0	4	0.7
24	HOW, Tristan	8-0	16:37	2.1	2-5	.400	0-1	.000	0-1	.000	1	0	1	0.1	1	0	1	0	0	0	4	0.5
Tea	am										30	51	81					10				
Tot	tal	25	5025		619-1374	.451	167-442	.378	236-359	.657	215	594	809	32.4	346	4	401	206	123	195	1641	65.6
Op	ponents	25	5025		517-1305	.396	166-527	.315	257-351	.732	239	604	843	33.7	333	6	266	325	68	133	1459	58.4

Team Statistics

	UVA	OPP
Scoring	1641	1459
Points per game	65.6	58.4
Scoring margin	+7.3	-
Field goals-att	619-1374	517-1305
Field goal pct	.451	.396
3 point fg-att	167-442	166-527
3-point FG pct	.378	.315
3-pt FG made per game	6.7	6.6
Free throws-att	236-359	257-351
Free throw pct	.657	.732
F-Throws made per game	9.4	10.3
Rebounds	809	843
Rebounds per game	32.4	33.7
Rebounding margin	-1.4	-
Assists	401	266
Assists per game	16.0	10.6
Turnovers	206	325
Turnovers per game	8.2	13.0
Turnover margin	+4.8	-
Assist/turnover ratio	1.9	0.8
Steals	195	133
Steals per game	7.8	5.3
Blocks	123	68
Blocks per game	4.9	2.7
Winning streak	0	-
Home win streak	0	-
Attendance	194721	81300
Home games-Avg/Game	14-13909	8-10163
Neutral site-Avg/Game	-	3-4594

Team Results Date Opponent Score Att. 11/06/2023 W 80-50 14080 Tarleton St. 11/10/2023 vs Florida W 73-70 6783 11/14/2023 w 80-51 12905 N.C. A&T 11/16/2023 Texas Southern W 62-33 13099 11/20/2023 vs Wisconsin 41-65 3500 L W 56-54 3500 11/22/2023 vs West Virginia 11/29/2023 Texas A&M W 59-47 14061 12/02/2023 W 84-62 14637 Syracuse 12/05/2023 N.C. Central w 77-47 13459 12/16/2023 W 56-54 13676 Northeastern 12/19/2023 at Memphis L. 54-77 13554 12/27/2023 Morgan St. W 79-44 14637 12/30/2023 at Notre Dame 54-76 7784 L 01/03/2024 Louisville W 77-53 13703 01/06/2024 at NC State 60-76 14821 L 01/13/2024 at Wake Forest L 47-66 9855 01/17/2024 W 14547 Virginia Tech 65-57 01/20/2024 W 75-66 6380 at Georgia Tech 01/24/2024 NC State Wot 59-53 13947 W 69-52 11381 01/27/2024 at Louisville 01/31/2024 Notre Dame W 65-53 13947 W 9000 02/03/2024 at Clemson 66-65 02/05/2024 Miami (FL) w 60-38 14165 02/10/2024 at Florida St. W 80-76 8525 02/13/2024 63-74 13858 Pittsburgh L





2023-24 Virginia Men's Basketball Combined Team Statistics In Conference games

Game Records					Score by Periods				
Record	Overall	Home	Away	Neutral	Team	1st	2nd	ОТ	тот
ALL GAMES	10-4	6-1	4-3	0-0	Virginia	439	473	12	924
CONFERENCE	10-4	6-1	4-3	0-0	5.		-	12	
NON-CONFERENCE	0-0	0-0	0-0	0-0	Opponents	355	506	6	867

Team Box Score

No	Player				Tota	h	3-Poir	nt	F-Thr	ow		Rebo	ounds	;								
NO.	Flayer	GP-GS	MIN	AVG	FG-FGA	FG%	3FG-3FGA	3FG%	FT-FTA	FT%	OFF	DEF	тот	AVG	PF	DQ	Α	то	BLK	STL	PTS	AVG
2	BEEKMAN, Reece	14-14	460:22	32.9	74-169	.438	13-42	.310	46-61	.754	4	33	37	2.6	21	0	91	32	4	30	207	14.8
11	MCKNEELY, Isaac	14-14	459:28	32.8	69-152	.454	38-77	.494	22-24	.917	3	46	49	3.5	25	0	26	14	0	8	198	14.1
13	DUNN, Ryan	14-14	393:17	28.1	54-79	.684	2-6	.333	11-24	.458	31	65	96	6.9	27	1	13	12	29	12	121	8.6
34	GROVES, Jacob	14-4	268:11	19.2	39-82	.476	23-43	.535	7-11	.636	10	29	39	2.8	28	0	7	5	3	6	108	7.7
22	MINOR, Jordan	14-10	232:00	16.6	32-61	.525	0-0	.000	16-27	.593	22	26	48	3.4	31	1	2	7	5	7	80	5.7
4	ROHDE, Andrew	14-13	355:52	25.4	22-75	.293	12-43	.279	3-5	.600	0	19	19	1.4	14	0	38	15	0	8	59	4.2
10	MURRAY, Taine	14-0	183:29	13.1	19-31	.613	9-15	.600	7-12	.583	3	16	19	1.4	9	0	15	2	3	4	54	3.9
0	BUCHANAN, Blake	14-1	197:22	14.1	23-48	.479	0-0	.000	4-6	.667	15	26	41	2.9	22	1	4	4	8	6	50	3.6
12	GERTRUDE, Elijah	7-0	54:18	7.8	6-20	.300	0-5	.000	4-4	1.000	0	7	7	1.0	4	0	3	7	3	4	16	2.3
1	HARRIS, Dante	9-0	108:25	12.0	7-30	.233	0-8	.000	1-4	.250	1	14	15	1.7	9	0	22	4	3	3	15	1.7
35	BOND III, Leon	10-0	104:27	10.4	6-29	.207	0-0	.000	2-4	.500	10	15	25	2.5	9	0	7	5	0	6	14	1.4
24	HOW, Tristan	3-0	04:24	1.5	1-1	1.000	0-0	.000	0-1	.000	1	0	1	0.3	0	0	0	0	0	0	2	0.7
42	WALKER, Bryce	2-0	03:24	1.7	0-0	.000	0-0	.000	0-0	.000	0	0	0	0.0	0	0	1	0	0	0	0	0.0
Tea	im										19	30	49					6				
Tot	al	14	2825		352-777	.453	97-239	.406	123-183	.672	119	326	445	31.8	199	3	229	113	58	94	924	66.0
Op	ponents	14	2825		305-722	.422	103-305	.338	154-203	.759	112	338	450	32.1	172	3	149	164	43	70	867	61.9

Team Statistics

	UVA	OPP
Scoring	924	867
Points per game	66.0	61.9
Scoring margin	+4.1	-
Field goals-att	352-777	305-722
Field goal pct	.453	.422
3 point fg-att	97-239	103-305
3-point FG pct	.406	.338
3-pt FG made per game	6.9	7.4
Free throws-att	123-183	154-203
Free throw pct	.672	.759
F-Throws made per game	8.8	11.0
Rebounds	445	450
Rebounds per game	31.8	32.1
Rebounding margin	-0.4	-
Assists	229	149
Assists per game	16.4	10.6
Turnovers	113	164
Turnovers per game	8.1	11.7
Turnover margin	+3.6	-
Assist/turnover ratio	2.0	0.9
Steals	94	70
Steals per game	6.7	5.0
Blocks	58	43
Blocks per game	4.1	3.1
Winning streak	0	-
Home win streak	0	-
Attendance	98804	67746
Home games-Avg/Game	7-14115	7-9678
Neutral site-Avg/Game	-	0-0

eam Results				
Date	Opponent		Score	Att.
12/02/2023	Syracuse	W	84-62	14637
12/30/2023	at Notre Dame	L	54-76	7784
01/03/2024	Louisville	w	77-53	13703
01/06/2024	at NC State	L	60-76	14821
01/13/2024	at Wake Forest	L	47-66	9855
01/17/2024	Virginia Tech	w	65-57	14547
01/20/2024	at Georgia Tech	w	75-66	6380
01/24/2024	NC State	Wot	59-53	13947
01/27/2024	at Louisville	w	69-52	11381
01/31/2024	Notre Dame	w	65-53	13947
02/03/2024	at Clemson	w	66-65	9000
02/05/2024	Miami (FL)	W	60-38	14165
02/10/2024	at Florida St.	w	80-76	8525
02/13/2024	Pittsburgh	L	63-74	13858





2023-24 Virginia Men's Basketball Team Game-by-Game All games

				Total		3-Pointe	ers	Free th	rows		Rebo	ounds	;							
Opponent	Date	Score		FG-FGA	РСТ	3FG-3FGA	РСТ	FT-FTA	РСТ	OFF	DEF	тот	AVG	PF	Α	то	BLK	STL	PTS	AVG
Tarleton St.	11/06/2023	80-50	W	23-47	.489	10-22	.455	24-39	.615	10	30	40	40.0	19	15	8	5	9	80	80.0
vs Florida	11/10/2023	73-70	W	26-58	.448	7-18	.389	14-24	.583	9	21	30	35.0	14	15	6	2	15	73	76.5
N.C. A&T	11/14/2023	80-51	W	31-57	.544	6-13	.462	12-16	.750	11	31	42	37.3	11	22	8	10	7	80	77.7
Texas Southern	11/16/2023	62-33	W	21-48	.438	5-16	.313	15-21	.714	10	24	34	36.5	15	13	11	10	13	62	73.8
vs Wisconsin	11/20/2023	41-65	L	15-46	.326	4-14	.286	7-7	1.000	3	18	21	33.4	10	10	8	8	5	41	67.2
vs West Virginia	11/22/2023	56-54	W	21-52	.404	4-18	.222	10-16	.625	6	22	28	32.5	15	10	9	3	8	56	65.3
Texas A&M	11/29/2023	59-47	W	22-53	.415	9-25	.360	6-6	1.000	7	23	30	32.1	11	14	10	8	8	59	64.4
Syracuse	12/02/2023	84-62	W	30-55	.545	12-21	.571	12-15	.800	8	25	33	32.3	13	21	10	4	8	84	66.9
N.C. Central	12/05/2023	77-47	W	32-59	.542	9-21	.429	4-8	.500	6	34	40	33.1	17	24	5	6	7	77	68.0
Northeastern	12/16/2023	56-54	W	22-53	.415	2-14	.143	10-18	.556	6	22	28	32.6	10	13	5	4	8	56	66.8
at Memphis	12/19/2023	54-77	L	22-56	.393	4-19	.211	6-10	.600	11	21	32	32.5	16	14	18	2	8	54	65.6
Morgan St.	12/27/2023	79-44	W	32-68	.471	10-23	.435	5-11	.455	17	22	39	33.1	9	22	5	7	13	79	66.8
at Notre Dame	12/30/2023	54-76	L	21-55	.382	2-11	.182	10-18	.556	10	17	27	32.6	14	10	11	1	8	54	65.8
Louisville	01/03/2024	77-53	W	30-58	.517	10-26	.385	7-10	.700	9	25	34	32.7	15	20	3	4	6	77	66.6
at NC State	01/06/2024	60-76	L	23-53	.434	5-15	.333	9-13	.692	5	26	31	32.6	11	14	8	2	6	60	66.1
at Wake Forest	01/13/2024	47-66	L	16-57	.281	4-12	.333	11-15	.733	7	20	27	32.3	15	9	7	3	7	47	64.9
Virginia Tech	01/17/2024	65-57	W	25-54	.463	4-14	.286	11-16	.688	5	28	33	32.3	11	18	7	2	10	65	64.9
at Georgia Tech	01/20/2024	75-66	W	29-58	.500	11-23	.478	6-11	.545	9	20	29	32.1	14	19	9	3	4	75	65.5
NC State	01/24/2024	59-53	Wot	24-65	.369	4-17	.235	7-13	.538	20	34	54	33.3	8	13	15	9	4	59	65.2
at Louisville	01/27/2024	69-52	W	27-54	.500	8-17	.471	7-10	.700	5	23	28	33.0	22	18	11	5	14	69	65.4
Notre Dame	01/31/2024	65-53	W	24-53	.453	13-25	.520	4-6	.667	10	15	25	32.6	9	21	10	6	8	65	65.3
at Clemson	02/03/2024	66-65	W	26-59	.441	5-15	.333	9-13	.692	15	23	38	32.9	17	9	6	4	3	66	65.4
Miami (FL)	02/05/2024	60-38	W	26-54	.481	5-11	.455	3-6	.500	4	30	34	32.9	13	20	3	8	7	60	65.1
at Florida St.	02/10/2024	80-76	W	26-52	.500	10-18	.556	18-24	.750	9	18	27	32.7	23	18	8	1	5	80	65.8
Pittsburgh	02/13/2024	63-74	L	25-50	.500	4-14	.286	9-13	.692	3	22	25	32.4	14	19	5	6	4	63	65.6
Total		1641		619-1374	.451	167-442	.378	236-359	.657	215	594	809	32.4	346	401	206	123	195	1641	65.6
Opponents		1459		517-1305	.396	166-527	.315	257-351	.732	239	604	843	33.7	333	266	325	68	133	1459	58.4

Virginia Averages

Games Played	Points/ game	FG Pct	3FG Pct	FT Pct	Rebounds/ game	Assists/ game	Turnovers/ game	Assist/Turnover ratio	Steals/ game	Blocks/ game
25	65.6	45.1	37.8	65.7	32.4	16.0	8.2	1.9	7.8	4.9





2023-24 Virginia Men's Basketball Opponents Game-by-Game All games

				Total		3-Pointe	ers	Free th	rows		Rebo	ounds								
Opponent	Date	Score		FG-FGA	РСТ	3FG-3FGA	РСТ	FT-FTA	PCT	OFF	DEF	тот	AVG	PF	Α	то	BLK	STL	PTS	AVG
Tarleton St.	11/06/2023	80-50	W	16-48	.333	3-13	.231	15-21	.714	7	20	27	27.0	28	8	16	3	6	50	50.0
vs Florida	11/10/2023	73-70	W	26-65	.400	7-25	.280	11-15	.733	21	26	47	37.0	19	16	16	4	4	70	60.0
N.C. A&T	11/14/2023	80-51	W	17-53	.321	8-31	.258	9-12	.750	6	18	24	32.7	13	11	11	2	4	51	57.0
Texas Southern	11/16/2023	62-33	W	12-46	.261	3-16	.188	6-11	.545	13	21	34	33.0	17	5	20	3	8	33	51.0
vs Wisconsin	11/20/2023	41-65	L	25-62	.403	8-18	.444	7-8	.875	20	28	48	36.0	7	15	9	1	4	65	53.8
vs West Virginia	11/22/2023	56-54	W	19-51	.373	7-21	.333	9-13	.692	12	29	41	36.8	13	12	16	2	3	54	53.8
Texas A&M	11/29/2023	59-47	W	17-56	.304	4-23	.174	9-12	.750	18	24	42	37.6	12	7	16	1	7	47	52.9
Syracuse	12/02/2023	84-62	W	22-54	.407	5-20	.250	13-19	.684	10	17	27	36.3	14	10	14	2	6	62	54.0
N.C. Central	12/05/2023	77-47	W	15-51	.294	3-17	.176	14-21	.667	7	23	30	35.6	11	8	9	3	5	47	53.2
Northeastern	12/16/2023	56-54	W	24-51	.471	6-23	.261	0-3	.000	7	28	35	35.5	17	18	17	2	3	54	53.3
at Memphis	12/19/2023	54-77	L	26-56	.464	9-23	.391	14-17	.824	6	26	32	35.2	14	12	12	2	15	77	55.5
Morgan St.	12/27/2023	79-44	W	15-44	.341	5-12	.417	9-15	.600	10	23	33	35.0	10	5	19	2	4	44	54.5
at Notre Dame	12/30/2023	54-76	L	26-51	.510	11-23	.478	13-17	.765	10	30	40	35.4	14	14	14	1	8	76	56.2
Louisville	01/03/2024	77-53	W	19-47	.404	6-25	.240	9-13	.692	5	22	27	34.8	11	10	8	2	2	53	55.9
at NC State	01/06/2024	60-76	L	28-57	.491	10-28	.357	10-12	.833	5	27	32	34.6	9	14	6	2	6	76	57.3
at Wake Forest	01/13/2024	47-66	L	25-50	.500	10-21	.476	6-7	.857	5	35	40	34.9	15	13	17	8	4	66	57.8
Virginia Tech	01/17/2024	65-57	W	21-54	.389	11-30	.367	4-4	1.000	4	28	32	34.8	14	14	15	1	3	57	57.8
at Georgia Tech	01/20/2024	75-66	W	23-51	.451	9-27	.333	11-15	.733	8	21	29	34.4	13	12	13	2	4	66	58.2
NC State	01/24/2024	59-53	Wot	22-63	.349	4-14	.286	5-6	.833	7	25	32	34.3	16	7	9	7	10	53	57.9
at Louisville	01/27/2024	69-52	W	15-42	.357	3-11	.273	19-24	.792	8	23	31	34.2	14	5	18	2	5	52	57.7
Notre Dame	01/31/2024	65-53	W	20-43	.465	9-18	.500	4-6	.667	8	20	28	33.9	6	10	18	0	8	53	57.4
at Clemson	02/03/2024	66-65	W	20-56	.357	7-20	.350	18-21	.857	13	20	33	33.8	11	9	4	2	3	65	57.8
Miami (FL)	02/05/2024	60-38	W	14-49	.286	2-20	.100	8-15	.533	9	26	35	33.9	6	9	11	4	3	38	56.9
at Florida St.	02/10/2024	80-76	W	24-47	.511	2-16	.125	26-33	.788	9	20	29	33.7	18	8	9	8	3	76	57.7
Pittsburgh	02/13/2024	63-74	L	26-58	.448	14-32	.438	8-11	.727	11	24	35	33.7	11	14	8	2	5	74	58.4
Total		1459		517-1305	.396	166-527	.315	257-351	.732	239	604	843	33.7	333	266	325	68	133	1459	58.4
Virginia		1641		619-1374	.451	167-442	.378	236-359	.657	215	594	809	32.4	346	401	206	123	195	1641	65.6

Opponents Averages

Games Played	Points/ game	FG Pct	3FG Pct	FT Pct	Rebounds/ game	Assists/ game	Turnovers/ game	Assist/Turnover ratio	Steals/ game	Blocks/ game
25	58.4	39.6	31.5	73.2	33.7	10.6	13.0	0.8	5.3	2.7





2023-24 Virginia Men's Basketball



0 · Blake Buchanan Fr. · F · 6-11 · 225 Coeur d'Alene, Idaho



1 · Dante Harris R-Jr. • G • 6-0 • 171 Washington, D.C.



2 · Reece Beekman Sr. · G · 6-3 · 194 Milwaukee, Wis.



4 · Andrew Rohde So. · G · 6-6 · 202 Milwaukee, Wis.




5 · Desmond Roberts $Fr.\cdot G\cdot 6\text{-}4\cdot 206$ Charlottesville, Va.




10 · Taine Murray Jr. • G • 6-5 • 208 Auckland, N.Z.



22 · Jordan Minor $\text{Gr.} \cdot \text{F} \cdot \text{6-8} \cdot 242$ Kingston, Mass.



42 · Bryce Walker $Jr.\cdot G\cdot 6\text{-}2\cdot 200$ Beltsville, Md.



11 · Isaac McKneely So. · G · 6-4 · 188 Poca, W.Va.



24 · Tristan How $Sr.\cdot F\cdot 6\text{-}7\cdot 210$ Virginia Beach, Va.



Tony Bennett Head Coach 15th Season



12 · Elijah Gertrude Fr. · G · 6-4 · 185 Jersey City, N.J.




34 · Jake Groves $\text{Gr.} \cdot \text{F} \cdot \text{6-9} \cdot 211$ Spokane, Wash.



13 · Ryan Dunn So. · G · 6-8 · 216 Freeport, N.Y.



30 · Christian Bliss Fr. · G · 6-4 · 198 Queens, N.Y.



21 · Anthony Robinson Fr. · F · 6-10 · 238 Peachtree City, Ga.



35 · Leon Bond III R-Fr. · G/F · 6-5 · 203 Wauwatosa, Wis.

