

VIRGINIA ATHLETICS MEDIA RELATIONS 295 Massie Road, Room 154 Charlottesville, VA 22904

Men's Basketball Contact: Erich Bacher **0:** (434) 982-5530 **C:** (720) 318-5538

E-mail: bacher@virginia.edu Web: VirginiaSports.com

Twitter: @UVAMensHoops, @ErichJBacher

25 NCAA TOURNAMENT APPEARANCES · 2019 NCAA CHAMPIONS · 3 NCAA FINAL FOURS · 11 ALL-AMERICANS · 27 ALL-ACC FIRST TEAM SELECTIONS

GAME INFORMATION

Date/Time: Saturday, Feb. 13, 2024 / 7 p.m. Site: Charlottesville, Va./John Paul Jones Arena (14,623)

TV: ACC Network; Online: WatchESPN.com Wes Durham (pxp), Dan Bonner (analyst) Radio: Virginia Sports Radio Network John Freeman (pxp), Jimmy Miller (analyst) Satellite Radio: SiriusXM (384),

SXM App (https://sxm.app.link/974) Live Stats: VirginiaSports.com Twitter: @UVAMensHoops Virginia vs. Pitt: 19-5

Charlottesville: 8-1 (5-0 John Paul Jones Arena) Pittsburgh: 8-4 (5-2 Petersen Events Center)

Neutral: 3-0

First Meeting: Dec. 27, 1957 (L, 72-49 at Pitt) Last Meeting: Jan. 3, 2023 (L, 68-65 at Pitt) Winning Streak: Pittsburgh, 1 game

2023-24 SCHEDULE/RESULTS - 19-5, 10-3 ACC

Date	Opponent TV	Time/Res	ult
Nov. 6	[RV] Tarleton State	ACCNX	W, 80-50
Nov. 10	[RV] vs. Florida (RV) #	ACCN	W, 73-70
Nov. 14	[RV] N.C. A&T	ACCNX	W, 80-51
Nov. 16	[RV] Texas Southern	ACCN	W, 62-33
Nov. 20	[24] vs. Wisconsin \$	FS1	L, 65-41
Nov. 22	[24] vs. West Virginia \$	FS1	W, 56-54
Nov. 29	[RV] Texas A&M (14) %	ESPN2	W, 59-47
Dec. 2	[RV] Syracuse *	ESPN2	W, 84-62
Dec. 5	[RV] NCCU	ACCNX	W, 77-47
Dec. 16	[22] Northeastern	ACCN	W, 56-54
Dec. 19	[22] at Memphis (23)	ESPN2	L, 77-54
Dec. 27	[RV] Morgan State	ACCN	W, 77-44
Dec. 30	[RV] at Notre Dame *	ACCN	L, 76-54
Jan. 3	Louisville *	ESPN2	W, 77-53
Jan. 6	at NC State *	ACCN	L, 76-60
Jan. 13	at Wake Forest (RV) *	ESPN2	L, 66-47
Jan. 17	Virginia Tech *	ESPNU	W, 65-57
Jan. 20	at Georgia Tech *	ACCN	W, 75-66
Jan. 24	NC State (RV) *	ACCN W,	59-53 OT
Jan. 27	at Louisville *	The CW	W, 69-52
Jan. 31	[RV] Notre Dame *	ESPN2	W, 65-53
Feb. 3	[RV] at Clemson *	ESPN	W, 66-65
Feb. 5	[RV] Miami *	ESPN	W, 60-38
Feb. 10	[RV] at Florida State *	The CW	W, 80-76
Feb. 13	[21] Pittsburgh *	ACCN	7 p.m.
Feb. 17	[21] Wake Forest *	ESPN2	Noon
Feb. 19	at Virginia Tech *	ESPN	7 p.m.
Feb. 24	North Carolina *	ESPN	4 p.m.
Feb. 28	at Boston College *	ESPN/2/L	
Mar. 2	at Duke *	ESPN	6 p.m.
Mar. 9	Georgia Tech *	ACCN	8 p.m.
Mar. 12-16	ACC Tournament **	Washingto	n, D.C.

Home games in Bold

All times Eastern

- Hall of Fame Series, Charlotte, N.C.

\$ - Fort Myers Tip-Off, Fort Myers, Fla.

% - ACC-SEC Challenge

* - ACC Game

PRONUNCIATION GUIDE

Andrew Rohde Roadie

[21] VIRGINIA CAVALIERS (19-5, 10-3 ACC)

Head Coach: Tony Bennett (Green Bay, 1992)

Virginia: 360-130 (15th season), Career: 429-163 (18th season)

PITT PANTHERS (15-8, 6-6 ACC)

Head Coach: Jeff Capel (Duke, 1997)

Record at Pitt: 90-89 (6th season), Career: 252-199 (15th season)

FOR OPENERS

• No. 21 Virginia (19-5) is second in the ACC at 10-3, while Pittsburgh (15-8) is tied for seventh at 6-6.

· UVA is on an ACC-high eight-game win streak and owns the

nation's longest home winning streak at 23 games.

- UVA has held 48 straight ACC opponents to fewer than 70 points at John Paul Jones Arena.

The Cavaliers are one win shy of their 12th (3rd consecutive) 20-win season under Tony Bennett.

· Jake Groves is 16 of 22 from 3-point range the past five games.

HOOS IN THE NATIONAL RANKINGS

UVA ranks first nationally in turnovers per game (8.4) and assist/turnover ratio (1.90), second in scoring defense (57.6 ppg), ninth in turnover margin (4.8), 10th in fouls per game (13.8), 12th in field goal percentage defense (39.4), 15th in 3-point percentage (38.1) and 34th in blocks per game (4.9).

HOOS IN THE ACC RANKINGS

· Reece Beekman ranks first in the ACC in assists (6.1 apg) and steals (2.4), and third in assist/turnover ratio (3.0).

· Ryan Dunn ranks first in blocked shots (2.1 bpg) and 10th in steals (1.5 spg) and rebounds (7.1 rpg).

· Isaac McKneely is first in 3-point percentage (48%) and sixth in 3-pointers made per game (2.57).

ALL-TIME VS. PITTSBURGH

· UVA is 19-5 all-time vs. Pitt in the series that dates to 1957.

· UVA has won eight of the last nine contests in the series.

· Virginia has won 15 of the last 17 games against Pitt, including a six-game win streak in Charlottesville.

· UVA is 12-2 against Pitt since 2013-14 when the Panthers joined the ACC.

Tony Bennett is 12-3 all-time vs. Pitt.

LAST TIME VS. THE PANTHERS

· Pittsburgh snapped then-No. 11 Virginia's eight-game series win streak, defeating the Cavaliers 68-65 at the Peterson Events Center on Jan. 3, 2023.

·The Panthers outscored UVA 45-32 in the second half, including a decisive 14-0 run.

· Kihei Clark scored a game-high 17 points on 7-of-12 shooting, dished out eight assists and added four rebounds.

· Armaan Franklin (14), Reece Beekman (12) and Kadin Shedrick (10) also scored in double figures for the Hoos.

· UVA attempted a season-low four free throws in the loss.

VIRGINIA RANKED NO. 21 IN LATEST AP POLL

G/F 35 Leon Bond III (Wauwatosa, Wis.)

12 Elijah Gertrude (Jersey City, N.J.)

· UVA is ranked No. 21 in the latest AP Top-25 poll, returning to the ranking for the first time since a No. 22 ranking from Dec. 11-24.

· UVA was not ranked in the AP preseason top-25 poll for the first time since 2017-18 when it received votes

LAST TIME OUT

- Isaac McKneely scored a career-high 29 points and Reece Beekman tied a career best with 21 as Virginia defeated Florida State 80-76 in Tallahassee on Feb. 10.
- · McKneely was 8 for 12 from the floor, including 5 for 7 from behind the arc, and Beekman added a game-high five assists to go with his 21 points.
- Jake Groves came off the bench to contribute 10 points.
- · UVA shot 50 percent from the field, including 55.6 percent (10 of 18) from 3-point range.
- · Jamir Watkins led FSU (13-10, 7-5 ACC) with 21 points.

HOO ARE THESE CAVALIERS?

·We play defense, take quality shots, pass the basketball, limit turnovers and transition points, rebound and play more defense.

· UVA returns one starter - Reece Beekman (13.8 ppg, 6.1 apg, 3.0 rpg & 2.4 spg) - from last season's ACC regular-season champion and NCAA tournament team that finished 25-8.

· Beekman, who earned All-ACC third-team honors last season, needs six steals to pass Othell Wilson (222 steals from 1981-84) for first all-time at UVA.

· Ryan Dunn (9.0 ppg) leads UVA in rebounding (7.1 rpg), and blocked shots (2.1 bpg), and team-high five double-doubles.

· Isaac McKneely (12.3 ppg) leads the team in 3-pointers (59)

and 3-point percentage (48%).

McKneely averaged 6.7 points and shot a team-best 39.2 percent from 3-point range last year, while Dunn tallied 2.6 points

cent from 3-point range last year, while burnt amed 2.0 points and 2.9 rebounds in 12.9 minutes per game.

Jordan Minor (4.3 ppg, 3.0 rpg), Jake Groves (8.0 ppg, 51.4% 3FG), Andrew Rohde (4.9 ppg & 2.9 apg), Blake Buchanan (3.8 ppg, 3.3 rpg), Dante Harris (2.6 ppg), Taine Murray (3.0 ppg, 48% 3FG), Leon Bond III (4.6 ppg, 3.1 rpg) and Elijah Gertrude

(3.5 ppg), are main contributors. · UVA is 8-1 in its last nine games with Minor in the starting lineup.

· Harris missed 10 games with an ankle injury, and Gertrude had

his redshirt lifted against Texas A&M.

UVA is shooting 44.9 percent from the field, 38.1 percent from 3-point range and 65.6 percent from the free throw line.

MCTHREELY DIALED IN FROM DISTANCE

- Isaac McKneely ranks first nationally in 3-point percentage at 48 percent.
- · McKneely's 12 3-pointers in back-to-back games against Syracuse and NCCU (career-best 6 in each game) were the most at UVA in a two-game span since Kyle Guy made 13 in 2019.
- · McKneely added his third six 3-pointer game at Georgia Tech. · McKneely drilled five 3-pointers at Florida State and has made

13 PTS vs. NCCU, 6 PTS, 3 REB, 2 STL at ND; Debut vs. TAMU

2 or more 3-pointers in 16 of 23 games and four or more in seven contests

VIRGINIA'S STARTING LINEUP AT FLORIDA STATE (2/10/24) Pos. No. Player (Hometown) Yr. Ht. Wt. PPG RPG

G	2	Reece Beekman (Milwaukee, Wis.)	Sr.	6-3	194	13.8	6.1(a)	1,039 PTS; 570 AST, 217 STL; 10+ PTS in 20 games
G	4	Andrew Rohde (Milwaukee, Wis.)	So.	6-6	202	4.9	2.9(a)	8 PTS & 4 AST vs. TAMU; 10+ PTS in 3 games
G	11	Isaac McKneely (Poca, W.Va.)	So.	6-4	188	12.3	3.2	4 20-PT and 3 6-3PT games; 14.1 ppg & 50.7 3FG% in ACC play
G	13	Ryan Dunn (Freeport, N.Y.)	Fr.	6-8	216	9.0	7.1	87 stocks (37 steals + 50 blocks); 10+ REB in 8 games
F	22	Jordan Minor (Kingston, Mass.)	Gr.	6-8	242	4.3	3.0	UVA 8-1 with Minor as starter; 29 of 53 FGs last 9 games
01	FTHE	BENCH						
F	34	Jake Groves (Spokane, Wash.)	Gr.	6-9	211	8.0	2.5	13.2 ppg on 16 of 21 3's last 5 games; 10+ points in 11 games
F	0	Blake Buchanan (C'oeur d'Alene, Idaho)	Fr.	6-11	225	3.8	3.3	18p, 7r, 10/16 FTs vs. UF; 4 PTS & 5 REB at FSU
G	1	Dante Harris (Washington, D.C.)	R-Jr.	6-0	171	2.6	2.0(a)	2 PTS & 4 AST at Florida State
G	10	Taine Murray (Auckland, N.Z.)	Jr.	6-5	208	3.0	1.3	12 PTS (5-6 FG) vs. Louisville; 11 PTS vs. NCST; 13.1 mpg

6-4 185 3.5 1.3

NOTES

R-Fr. 6-5 200 4.6 3.1 10+ PTS in 4 games; 9 REB vs. NC A&T & NCCU; 47.3 FG%

VIRGINIA HEAD COACH TONY BENNETT

Dean and Markel Families Head Men's Basketball Coach Tony Bennett has a 360-130 mark in 15 seasons at UVA and 429-163 career mark in 18 seasons as a head coach.

Bennett passed the late Terry Holland (326-173, 16 seasons) as UVA's winningest coach with the win over Syracuse (1/7/23) and recorded his 400th win at Wake Forest (1/21/23).

Bennett has guided the Cavaliers to six ACC regular-season titles (2014, 2015, 2018, 2019, 2021, 2023), two ACC Tournament titles (2014 and 2018) and one NCAA national championship (2019).

The three-time National (2007, 2015 and 2018) and four-time ACC Coach of the Year (2014, 2015, 2018 and 2019) guided UVA to its 11th consecutive postseason berth in 2022-23.

In 2018-19, Bennett led the Cavaliers to their first NCAA national championship, a share of their ninth ACC regular-season title and a school-record 35 wins.
 Bennett is the third coach in ACC men's basketball history to

 Bennett is the third coach in ACC men's basketball history to lead his program to 12-straight winning conference seasons, joining North Carolina's Dean Smith (33) and Duke's Mike Krzyzewski (13).

 He has led UVA to outright ACC regular-season and tournament championships in the same season two times (2014 and 2018).
 Bennett is the fifth coach in ACC history to win at least three outright ACC regular-season titles (Frank McGuire, Dean Smith, Mike Krzyzewski and Roy Williams).

· UVA is 186-78 (.705) in ACC play (107-25 at home & 79-53 away), 206-38 (.844) at home and 174-52 (.770) in non-conference action (98-10 at JPJ) under Bennett.

· Bennett ranks second all-time among ACC coaches in home winning percentage (Smith/UNC .838, Bennett/UVA .810, Krzykzewski/Duke .805, Williams/UNC .783).

· Bennett ranks fourth all-time in winning percentage (.705) among ACC head coaches with 100 or more ACC wins.

OUR DEFENSE NEVER RESTS

- · UVA ranks second nationally in scoring defense (57.6 ppg), 10th in fouls per game (13.8), 12th in field goal percentage defense (39.4) and 34th in blocks per game (4.9).
- •The Cavaliers have ranked sixth nationally in scoring defense in each of the past three seasons.
- UVA has held two foes (Texas Southern & Miami) to fewer than 40 points and five foes (Miami, Morgan State, NC Central, Texas A&M and Texas Southern) to fewer than 50 points.
- · UVA has held three opponents (Miami, Texas Southern and NC Central) to less than 30 percent field goal shooting.
- •The Cavaliers have forced 18 shot clock violations and have averaged 27.6 shot clock violations since 2018-19.
 •UVA has been out-rebounded in 12 contests, but is 8-4 in
- those games.
 UVA is 10-0 when out-rebounding its opponents and has
- limited 21 of its 24 foes to less than 50 percent shooting.

 Bennett-coached teams have led the nation in scoring defense seven times and finished in the top-five nationally 11 times.

STOCK UP

- · UVA has totaled 308 stocks (191 steals + 117 blocks).
- \cdot UVA is averaging 12.8 stocks per game (4.9 blocks and 7.9 steals) since 1976 when steals and blocks were first kept at UVA and 1985-86 when recognized by the NCAA.
- •The school record for stocks in a season is 13.8 in 1998-99. •The school record for blocks is 5.5 bpg in 1979-80, while the school record for steals is 8.8 spg in 1999-2000.
- \cdot UVA averaged 11.1 stocks per game last season (6.8 steals + 4.3 blocks).
- Ryan Dunn leads UVA with 87 stocks, ranking 26th nationally in blocks (2.1 bpg) along with 1.5 steals per game.
- · Reece Beekman ranks 15th nationally in steals (2.4 spg).

BEEKMAN NETS ACC PLAYER OF THE WEEK HONOR

Recce Beekman was named ACC Player of the Week for Jan. 22 after averaging 17.5 points, 7.5 assists, 5.0 rebounds and 3.0 steals in victories against in-state rival Virginia Tech (65-57) and Georgia Tech (75-66).

· Beekman posted 16 points, four rebounds, four assists and four steals in the Cavaliers' home win against the Hokies on Jan. 17.

· Beekman added his fourth career double-double with 19 points and 11 assists at Georgia Tech on Jan. 20 as the Cavaliers earned their first road win of the season.

THERE'S NO PLACE LIKE HOME

- · UVA is 244-54 (.819), including a 13-0 mark in 2023-24, in 18 seasons at John Paul Jones Arena.
- Virginia's NCAA-leading 23-game home win streak is the second longest at John Paul Jones Arena.
- •The Cavaliers finished 10-0 at home in ACC league play last season has won its last 16 league home games.
- · UVA is 206-38 (.844) at JPJ under Bennett.
- · UVA has an ACC-leading 94 wins in league home games over the past 11 seasons. Duke is second at 92.
- · UVA has won 10+ home games for 15 straight seasons.

NATIONAL DEFENSIVE POINTS PER GAME

KANKINGS	UNDER IONT BENNETT		
Year	School	Pts/Gm	Rank
2006-07	Washington State	59.5	17th
2007-08	Washington State	56.4	3rd
2008-09	Washington State	55.4	1st
2009-10	Virginia	63.6	54th
2010-11	Virginia	62.4	36th
2011-12	Virginia	54.2	2nd
2012-13	Virginia	55.6	5th
2013-14	Virginia	55.7	1st
2014-15	Virginia	51.5	1st
2015-16	Virginia	60.1	2nd
2016-17	Virginia	56.4	1st
2017-18	Virginia	54.0	1st
2018-19	Virginia	56.1	1st
2019-20	Virginia	52.4	1st
2020-21	Virginia	60.5	6th
2021-22	Virginia	60.1	6th
2022-23	Virginia	60.5	6th
2023-24	Virginia	57.6	2nd

SUPER 70s AND AWESOME 80s

- Virginia is 166-11 all-time when scoring 70 or more points under Tony Bennett.
- · UVA is 9-0 when scoring 70 or more points in 2023-24.
- · Virginia is 46-1 all-time when scoring 80 or more points (4-0 in 2023-24) under Bennett with their lone loss a 93-81 setback at North Carolina in 2012-13.
- · Bennett was 4-0 when scoring 80+ at Washington State.
- · UVA scored 100 points against Marshall (2018-19) for the first time under Tony Bennett and added 97 points against Coppin State (2018-19).
- · UVA is 4-0 all-time when scoring 90 or more under Bennett.

WATCH OUT FOR REECE

- · Senior guard Reece Beekman was named to the Jersey Mike's Naismith Trophy Men's Preseason 50 Watch List and John R. Wooden Award Preseason Top-50 Watch List.
- Beekman has averaged 9.0 points, 4.9 assists and 3.2 rebounds in 116 career games (111 starts) for the Cavaliers.

SEASON STORYLINES

- •The Cavaliers return 28.1 percent of their scoring from last season compared to 91.4 percent from 2021-22.
- Virginia's roster includes nine newcomers, including transfers Jake Groves (Oklahoma), Jordan Minor (Merrimack) and Andrew Rohde (St. Thomas), and freshmen Blake Buchanan and Elijah Gertrude.
- · Leon Bond III and Dante Harris (Georgetown) made their UVA debuts after redshirting last season.
- · Redshirts Anthony Robinson, Christian Bliss and Desmond Roberts, and walk-ons Bryce Walker and Tristan How complete the roter
- · In addition to head coach Tony Bennett (Green Bay), UVA's roster includes Wisconsin natives Reece Beekman (Milwaukee), Bond III (Wauwatosa) and Rohde (Milwaukee).
- · Associate head coach Ron Sanchez returns to Virginia after serving the last five seasons as head coach at Charlotte from 2018-23. Sanchez served nine seasons on Bennett's staff from 2009-18, the last three as associate head coach.

DID YOU KNOW?

- Reece Beekman tested the NBA waters in the offseason and decided to return to Virginia for his senior season.
- Ryan Dunn is the younger brother of Major League Baseball pitcher Justin Dunn.
- Isaac McKneely was named West Virginia Mr. Basketball in 2020 and 2021.
- $\,\cdot$ Taine Murray has competed for the Tall Blacks, New Zealand's national team.
- · Andrew Rohde was the Summit League Freshman of the Year in 2022-23.
- Dante Harris earned the Dave Gavitt Trophy as the Most Outstanding Player of the 2021 BIG EAST Tournament, averaging 11.8 ppg, 4.8 rpg and 3.3 apg in four games.
- Leon Bond III won a state high school championship as a junior at Wauwatosa East in Wisconsin.
- · Blake Buchanan participated in the 2023 Nike Hoop Summit, collecting eight points, eight rebounds and one steal in Team USA's 90-84 win over the International team.
- · Jake Groves' brother, Tanner, played three seasons at Eastern Washington (2018-21) and one at Oklahoma (2022-23), and now plays professionally in Europe.
- Jordan Minor was the Northeast Conference Co-Player of the Year and NEC Defensive Player of the Year in 2022-23.



TONY BENNETT

EDUCATION

College: Green Bay, 1992

COACHING EXPERIENCE

1999-00	Wisconsin (staff volunteer)
2000-01	Wisconsin (assistant coach)
2003-04	Washington State (assistant coach)
2004-06	Washington State (associate head coach)
2006-09	Washington State (head coach)
2009-	Virginia (head coach)

THE BENNETT RECORD

Year	School	Record (Conf)	Postseason
2006-07	Washington St.	26-8 (13-5)	NCAA 2nd Round
2007-08	Washington St.	26-9 (11-7)	NCAA Sweet 16
2008-09	Washington St.	17-16 (8-10)	NIT 1st Round
2009-10	Virginia	15-16 (5-11)	
2010-11	Virginia	16-15 (7-9)	
2011-12	Virginia	22-10 (9-7)	NCAA 2nd Round
2012-13	Virginia	23-12 (11-7)	NIT Quarterfinals
2013-14	Virginia	30-7 (16-2)	NCAA Sweet 16
2014-15	Virginia	30-4 (16-2)	NCAA Third Round
2015-16	Virginia	29-8 (13-5)	NCAA Elite Eight
2016-17	Virginia	23-11 (11-7)	NCAA 2nd Round
2017-18	Virginia	31-3 (17-1)	NCAA 1st Round
2018-19	Virginia	35-3 (16-2)	NCAA Champions
2019-20	Virginia	23-7 (15-5)	N/A
2020-21	Virginia	18-7 (13-4)	NCAA First Round
2021-22	Virginia	21-14 (12-8)	NIT Quarterfinals
2022-23	Virginia	25-8 (15-5)	NCAA First Round
2023-24	Virginia	19-5 (10-3)	
Total	18 seasons	429-163	

360-130

BENNETT VS. 2023-24 OPPONENTS

15 seasons

Virginia

Opponent	Career	Virginia
Boston College	13-6	13-6
Clemson	17-4	17-4
Duke	6-14	6-14
Florida	1-2	1-2
Florida State	12-11	12-11
Georgia Tech	18-2	18-2
Louisville	19-2	19-2
Memphis	1-1	1-1
Morgan State	4-0	4-0
Miami	13-6	13-6
North Carolina	14-11	14-10
NC A&T	2-0	1-0
NCCU	2-0	2-0
NC State	16-6	16-6
Northeastern	1-0	1-0
Notre Dame	14-3	13-3
Pitt	12-3	12-2
SMU	1-0	1-0
Syracuse	13-3	13-3
Tarleton State	1-0	1-0
Texas A&M	1-0	1-0
Texas Southern	1-0	1-0
Virginia Tech	19-9	19-9
Wake Forest	11-6	11-6
West Virginia	2-2	2-2
Wisconsin	3-2	3-2

VIRGINIA IN THE POLLS

Date	AP	Coaches	Date	AP	Coaches
Preseason	RV	RV	1/1/24	NR	NR
11/13/23	RV	RV	1/8/24	NR	NR
11/20/23	24	18	1/15/24	NR	NR
11/27/23	RV	RV	1/22/24	NR	NR
12/4/23	RV	23	1/29/24	RV	RV
12/11/23	22	21	2/5/24	RV	RV
12/18/23	22	20	2/12/24	21	N/A
12/25/23	RV	RV			

VIRGINIA PICKED FOURTH IN THE ACC

· Virginia was fourth in the 2023-24 ACC Tipoff Preseason Poll. · Duke is the preseason favorite, followed by Miami, North Carolina, Virginia and Clemson in the top five.

· ACC preseason voters selected Wake Forest sixth, followed by NC State, Virginia Tech, Pittsburgh and Syracuse. Florida State was picked 11th, while Boston College, Georgia Tech, Louisville and Notre Dame rounded out the voting.

·The Cavaliers were selected third in the 2022-23 ACC Preseason Poll and finished first (15-5) in the standings.

·The Cavaliers have finished at or higher than their predicted finish in 13 of the last 15 seasons.

HOLDING FOES UNDER 50

UVA is 114-2, including a 5-0 mark in 2023-24, when limiting foes to fewer then 50 points during the Tony Bennett era. · Bennett-coached teams are 139-3 when holding opponents to fewer than 50 points (25-1 in 3 years at Washington State). ·The Cavaliers are 29-0 when holding foes to fewer than 40 under Bennett.

BEEKMAN EARNS PRESEASON ALL-ACC HONORS

· Senior guard Reece Beekman was named to the preseason All-ACC first team.

· In 2022-23, Beekman was named ACC Defensive Player of the Year, All-Defensive Team and All-ACC Third Team.

· Beekman ranked second nationally and first in the ACC in assist/turnover ratio (3.36), and ranked second in steals (1.8 spg) and third in assists (5.3 apg).

UVA VS. RANKED OPPONENTS

· UVA is 52-46 against ranked foes in the Tony Bennett era. · UVA is 1-1 vs. ranked opponents in 2023-24, recording a win against then-No. 14 Texas A&M and a loss at No. 23 Memphis. · UVA's 11 ranked wins in 2018-19 marked a school record. · UVA is 164-339 vs. ranked opponents since 1953-54. · UVA is 1-31 all-time vs. No. 1-ranked opponents (86-73 win vs. No. 1 North Carolina on Jan. 30, 1986).

CAVALIERS IN THE NBA

- Malcolm Brogdon (Portland), Anthony Gill (Washington), Joe Harris (Detroit), Sam Hauser (Boston), Jay Huff (Denver), De'Andre Hunter (Atlanta), Ty Jerome (Cleveland), Braxton Key (Denver) and Trey Murphy III (New Orleans) are former Cavaliers who are currently playing in the NBA.

· In addition, Indiana head coach Rick Carlisle is a Virginia alum who led Dallas to an NBA title and helped the Cavaliers to an NCAA Final Four in 1984.

· Mamadi Diakite signed a two-way contract with San Antonio.

CAVALIERS SIGN COFIE AND SHARMA TO NLIS

· Virginia signed Jacob Cofie (Seattle, Wash.) and Ishan Sharma (Milton, Ontario) to National Letters of Intent. Cofie and Sharma will join UVA for the 2024-25 season. Cofie is a 6-10, 230-pound power forward who averaged 20.9 points, 11 rebounds and 5.2 assists during his junior season at Eastside Catholic School in 2022-23

· Sharma is a 6-5, 185-pound skilled guard who served as team captain for Fort Erie International Academy, which was the second ranked team in Canada in 2022-23

ON THE HORIZON

· Virginia hosts Wake Forest in ACC action on Saturday, Feb. 17. Tipoff at John Paul Jones Arena is set for Noon on ESPN2.

RECORDS WATCH

No.	Name	Career Assists
1.	Kihei Clark (2019-23)	718
2.	John Crotty (1988-91)	683
3.	Jeff Jones (1979-82)	598
4.	Sean Singletary (2005-08)	
5.	Reece Beekman (2021-)	570
	` '	

No.	Name	Career Steals
1.	Othell Wilson (1981-84)	222
2.	Reece Beekman (2021-)	217

No.	Name	Season Steals
1.	Reece Beekman (2021-22)	73
2.	Othell Wilson (1983-84)	69
3.	Othell Wilson (1981-82)	61
4.	Sean Singletary (2007-08)	
5.	Reece Beekman (2023-24)	
	•	

No.	Name	Season Blocks
1.	Ralph Sampson (1979-80)	157
2.	Ralph Sampson (1982-83)	103
	Ralph Sampson (1980-81)	103
4.	Ralph Sampson (1981-82)	99
5.	Kris Hunter (1998-99)	88
6.	Kadin Shedrick (2021-22)	67
7.	Jay Huff (2020-21)	66
8.	Mamadi Diakite (2018-19)	63
9.	Jay Huff (2019-20)	61
10.	Chris Alexander (1994-95)	54
11.	Ryan Dunn (2023-24)	

2023-24 Roster

NO.	Name	Year	POS.	Ht.	Wt.	Hometown/High School/Club/Previous School
0	Blake Buchanan	Fr.	F	6-11	225	Coeur d'Alene, Idaho/Lake City
1	Dante Harris	R-Jr.	G	6-0	171	Washington, D.C./Lakeway Christian/Georgetown
2	Reece Beekman ***	Sr.	G	6-3	194	Milwaukee, Wis./Scotlandville Magnet (La.)
4	Andrew Rohde	So.	G	6-6	202	Milwaukee, Wis./Brookfield Central/St. Thomas (Minn.)
5	Desmond Roberts	Fr.	G	6-4	206	Charlottesville, Va./St. Anne's-Belfield
10	Taine Murray **	Jr.	G	6-5	208	Auckland, N.Z./Rosmini College
11	Isaac McKneely *	So.	G	6-4	188	Poca, W.Va./Poca
12	Elijah Gertrude	Fr.	G	6-4	185	Jersey City, N.J./Hudson Catholic Regional
13	Ryan Dunn *	So.	G	6-8	216	Freeport, N.Y./Perkiomen School
21	Anthony Robinson	Fr.	F	6-10	238	Peachtree City, Ga./Christ School (N.C.)
22	Jordan Minor	Gr.	F	6-8	242	Kingston, Mass./Brimmer and May/Merrimack
24	Tristan How *	Sr.	F	6-7	210	Virginia Beach, Va./Norfolk Collegiate
30	Christian Bliss	Fr.	G	6-4	198	Queens, N.Y./George School (Pa.)
34	Jake Groves	Gr.	F	6-9	211	Spokane, Wash./Shadle Park/East. Wash./Oklahoma
35	Leon Bond III	R-Fr.	G/F	6-5	203	Wauwatosa, Wis./Wauwatosa East
42	Bryce Walker	Jr.	G	6-2	200	Beltsville, Md./New Hampton School

* Denotes letters won

Head Coach: Tony Bennett (Green Bay '92/15th season)

Associate Head Coach: Ron Sanchez (SUNY Oneonta'97/10th season) Associate Head Coach: Jason Williford (Virginia '95/15th season) Assistant Coach: Orlando Vandross (AIC '92/9th season) Assistant Coach: Johnny Carpenter (Virginia '13/9th season) Assistant Coach: Isaiah Wilkins (Virginia'18/3rd season)

Director of Scouting: Brad Soderberg (UW-Stevens Point '85/9th season) **Director of Player Development**: Larry Mangino (Montclair State '83/8th season)

Graduate Assistant: Chase Coleman (Virginia'23/1st season)

Associate AD for Basketball Administration/Operations: Ronnie Wideman (Washington State '06/15th season)

Program and Operations Assistant: Stelios Tzoutzis (Liberty '13/4th season) Strength and Conditioning Coach: Mike Curtis (Virginia '98/15th season)

Athletic Trainer: Ethan Saliba (Kansas '79/41st season)

UVA UNDER BENNETT

Leading at the half Trailing at the half Tried at the half Tied at the half Playing Overtime Shooting 50% or better Shooting between 40-49.9% Shooting less than 40% Opponents shoot 50% or better Opponents shoot less than 50% UVA outrebounds its opponent Opponent outrebounds UVA Teams are tied in rebounds UVA has 10 or more steals UVA shoots 70% FT or better UVA shoots less than 70% FT Scoring less than 50 points Scoring 50-59 points Scoring 70-79 points Scoring 80-89 points Scoring 80-89 points Scoring more than 90 points	All 286-33 64-91 10-5 13-10 138-11 178-48 45-71 27-36 333-94 246-39 104-86 10-5 35-5 218-69 141-62 10-23 52-49 132-46 120-10 42-1 4-0	2023-24 18-0 1-5 0-0 1-0 7-0 11-1 1-4 1-2 17-3 10-0 8-4 1-1 5-0 7-1 11-4 0-2 4-2 6-1 5-0 4-0 0-0
UVA shoots 70% FT or better	218-69	7-1
UVA shoots less than 70% FT	141-62	11-4
Scoring less than 50 points	10-23	0-2
Scoring 50-59 points	52-49	4-2
Scoring 70-79 points	120-10	5-0
Scoring 80-89 points	42-1	4-0
Allowing fewer than 50 points Allowing fewer than 40 points	4-0 114-2 29-0	0-0 5-0 2-0
Playing in John Paul Jones Arena	206-38	13-0
Playing on the road	95-66	4-4
Playing on a neutral court	59-26	2-1
Game decided by 1-4 points	56-50	5-0
Game decided by 5-10 points	91-34	3-0
Game decided by 11+ points	213-46	11-5
Playing at night Playing in the afternoon	250-88 110-42	16-2 3-3 2-1
Playing on Monday	35-16	2-1
Playing on Tuesday	58-15	2-1
Playing on Wednesday	64-17	7-0
Playing on Thursday	23-11	1-0
Playing on Friday	38-11	1-0
Playing on Saturday	104-50	6-3
Playing on Sunday	37-10	0-0
Playing in November Playing in December Playing in January Playing in February Playing in March	84-16 62-19 89-31 72-37 51-26	6-1 4-2 6-2 3-0 0-0
Playing in April	2-0	0-0

CAVALIERS IN THE PROS

Justin Anderson (2013-15), Valencia Basket (Spain)

Darion Atkins (2012-15), Reggio Emilia (Italy)

Malcolm Brogdon (2012-16), Portland (NBA)

Kihei Clark (2019-23), Milwaukee (G League)

Mamadi Diakite (2016-20), San Antonio (NBA/G League)

Armaan Franklin (2022-23), Denver (G League)

Jayden Gardner (2022-23), Kortrijk(Belgium) Anthony Gill (2014-16), Washington (NBA)

Kyle Guy (2017-19), Lenovo Tenerife (Spain) Devon Hall (2015-18), Milano (Italy)

Joe Harris (2011-14), Detroit (NBA)

Sam Hauser (2021), Boston (NBA)

Jay Huff (2018-21), Denver (NBA)

De'Andre Hunter (2017-19), Atlanta (NBA)

Ty Jerome (2017-19), Cleveland (NBA)

Nigel Johnson (2018), Spisski Rytieri Nova Ves (Slovakia)

Braxton Key (2019-20), Denver (NBA)

Sylvan Landesberg (2009-10), Gran Canaria (Spain)

Jerome Meyinsse (2007-10), Ironi Hai (Israel)

Laurynas Mikalauskas (2006-08), Neptunas-Akvaservis (Lithuania)

Akil Mitchell (2011-14), Ningbo R. (China)

Trey Murphy III (2021), New Orleans (NBA)

London Perrantes (2014-17), Kolossos HH (Greece)

Mike Scott (2008-12), ASVEL Lyon-Villeurbanne (France)

Kody Stattmann (2019-22), South East Melbourne (Australia)

Mike Tobey (2013-16), KK Crvena Zvezda (Serbia) Ben Vander Plas (2023), BC Siauliai (Lithuania)

Tomas Woldetensae (2020-21), Varese (Italy)

GAME 1 - VIRGINIA 80, TARLETON STATE 50



Official Basketball Box Score - Final **Tarleton St. at Virginia**11/06/23 John Paul Jones Arena, Charlottesville
UVA vs Tarleton State Men's Basketball

Tarlet	ton St 50		Re	cord: 0-	1													
				FG	3P	FT	Re	bou	nds	Fo	uls	TP	AS	то	СТ	Blo	cks	+/-
NO.	Name		Min	M-A	M-A	M-A	OR	DR	TOT	PF	FD	IP	AS	10	31	BS	BA	+/-
5	KiAndre Gaddy	F	19:56	2-6	0-0	0-0	2	2	4	3	2	4	2	0	0	0	1	-25
6	Jakorie Smith	F	31:27	2-7	0-2	3-5	1	4	5	4	2	7	2	1	3	0	1	-28
4	Lue Williams	G	33:19	2-12	0-3	3-5	0	2	2	4	4	7	0	0	2	0	2	-26
10	Adam Moussa	G	07:17	0-0	0-0	0-0	0	0	0	1	0	0	0	2	0	0	0	-9
11	Bubu Benjamin	G	37:36	3-6	1-1	1-1	0	1	1	4	1	8	3	4	0	2	0	-27
0	Izzy Miles		28:42	4-8	0-2	2-4	2	3	5	5	3	10	0	3	0	0	0	-20
9	Emmanuel Innocenti		21:31	1-4	1-3	0-0	0	5	5	4	2	3	1	3	1	1	0	-5
22	Jalen Thomas		01:55	0-0	0-0	0-0	0	0	0	1	0	0	0	1	0	0	0	0
13	Devon Barnes		15:02	2-4	1-2	6-6	0	1	1	1	5	11	0	0	0	0	0	-6
12	Nasan Ayala		03:16	0-1	0-0	0-0	0	1	1	1	0	0	0	1	0	0	1	-4
Tear	n	_					2	1	3			0		1				
Tota	ls			16-48	3-13	15-21	7	20	27	28	19	50	8	16	6	3	5	-30
													Te	echn	ical	Fou	ls::N	ONE

	Shooti	ng By Pe	eriod
-	1st FG%	7-22	31.8%
5	3PT%	1-5	20.0%
8	FT%	4-7	57.1%
6	2 nd FG%	9-26	34.6%
9	3PT%	2-8	25.0%
7	FT%	11-14	78.6%
0	GM FG%	16-48	33.3%
5	3PT%	3-13	23.1%
1	FT%	15-21	71.4%
ò	Dead	Ball Rebo	unds: 1, 0
ı			

Officials: Tony Henderson, Adam Flore, Anthony Eades

Virgi	nia - 80	Re	cord: 1-	0													
			FG	3P	FT	Re	bou	ınds	Fo	uls	ΤP	40	то	СТ	Blo	cks	+/-
NO.	. Name	Min	M-A	M-A	M-A	OR	DR	TOT	PF	FD	IP	AS	10	31	BS	ВА	+/-
34	Jacob Groves F	14:42	3-4	3-4	0-0	0	1	1	4	1	9	1	0	1	0	0	20
2	Reece Beekman G	27:27	5-9	0-3	6-7	0	4	4	2	7	16	7	0	3	1	0	34
4	Andrew Rohde G	25:56	2-8	2-5	0-0	0	3	3	0	0	6	1	2	0	0	2	20
11	Isaac McKneely G	28:47	4-8	4-8	3-4	0	4	4	3	3	15	4	3	1	0	0	12
13	Ryan Dunn G	21:04	2-3	1-2	4-8	2	5	7	2	6	9	1	0	1	2	0	5
0	Blake Buchanan	16:56	0-2	0-0	1-4	0	4	4	2	2	1	0	1	0	1	1	13
35	Leon Bond III	16:42	4-5	0-0	4-6	5	4	9	0	3	12	0	0	2	0	0	15
1	Dante Harris	23:31	1-3	0-0	5-8	1	2	3	3	5	7	1	0	1	0	0	13
10	Taine Murray	10:57	2-2	0-0	1-2	0	1	1	2	1	5	0	1	0	0	0	7
22	Jordan Minor	11:42	0-1	0-0	0-0	2	1	3	1	0	0	0	1	0	1	0	9
24	Tristan How	02:16	0-2	0-0	0-0	0	0	0	0	0	0	0	0	0	0	0	2
T							-				•						

_			
1	Shooti	ng By Pe	eriod
1	1st FG%	14-24	58.3%
1	3PT%	5-9	55.6%
L	FT%	10-13	76.9%
ı	2 nd FG%	9-23	39.1%
L	3PT%	5-13	38.5%
	FT%	14-26	53.8%
L	GM FG%	23-47	48.9%
ı	3PT%	10-22	45.5%
L	FT%	24-39	61.5%
ı	Dead	Ball Rebo	unds: 9, 0

J	0	١)	0	ш
TΛ	ohni	aal I	Eaul	01.010	7

	TSU	UVA					
Biggest lead	0 (1 st 20:00)	30 (2 nd 0:48)					
Best Scoring Run	8(2 nd 11:02)	9(2 nd 8:06)					
Lead Changes	- ()					
Times Tied	0						
Time with Lead	00:00	39:38					

Points from	TSU	AVU	Р
Turnovers	9	14	F
Paint	22	24	T.
Second Chance	7	12	
Fast Breaks	4	8	Г
Bench	24	25	Ι'

ı	Period by Period Scoring													
1		1st	2nd	TOT										
1	TSU	19	31	50										
1	UVA	43	37	80										

GAME 2 - VIRGINIA 73, FLORIDA 70



Official Basketball Box Score - Final Virginia at Florida

11/10/23 Spectrum Center, Charlotte, N.C.
2023-24 Men's Basketball

Officials: Pat Adams, Lee Cassell, AJ Desai

Virgi	nia - 73		Re	cord: 2-	0													
				FG	3P	FT	Re	bou	ınds	Fo	uls	TP	۸۵	то	ст	Blo	cks	+/-
NO.	Name		Min	M-A	M-A	M-A	OR	DR	TOT	PF	FD	IP	AS	10	31	BS	BA	+/-
2	Reece Beekman	G	33:40	5-13	2-4	1-4	1	2	3	1	4	13	5	1	3	1	1	ç
4	Andrew Rohde	G	35:39	3-6	1-3	0-0	1	1	2	1	2	7	2	1	2	0	0	5
11	Isaac McKneely	G	35:24	3-10	2-4	1-2	0	6	6	2	2	9	1	1	0	1	0	6
13	Ryan Dunn	G	32:47	3-7	0-3	0-0	1	7	8	2	2	6	2	1	7	0	0	9
34	Jacob Groves	G	16:19	4-7	2-3	2-2	0	0	0	4	1	12	2	0	1	0	1	-8
0	Blake Buchanan		26:52	4-7	0-0	10-16	5	2	7	2	8	18	1	1	0	0	1	8
1	Dante Harris		15:17	3-5	0-1	0-0	0	0	0	1	0	6	2	0	2	0	0	1
35	Leon Bond III		04:02	1-3	0-0	0-0	1	0	1	1	0	2	0	0	0	0	1	-3
Tea	n						0	3	3			0		1				
Tota	ls			26-58	7-18	14-24	9	21	30	14	19	73	15	6	15	2	4	3
	Technical Fouls::NONE																	

,	Shootii	ng by Pe	erioa
-	1 st FG%	17-34	50.0%
3	3PT%	4-8	50.0%
	FT%	1-2	50%
	2 nd FG%	9-24	37.5%
	3PT%	3-10	30.0%
3	FT%	13-22	59.1%
	GM FG%	26-58	44.8%
	3PT%	7-18	38.9%
3	FT%	14-24	58.3%
1	Dead	Ball Rebo	unds: 7, 0

Florid	da - 70		Re	cord: 1-	1													
				FG	3P	FT	Re	bou	nds	Fo	uls	TP	40	то	СТ	Blo	cks	
NO.	Name		Min	M-A	M-A	M-A	OR	DR	TOT	PF	FD	IP	AS	10	31	BS	BA	+/-
4	Tyrese Samuel	F	31:52	5-9	0-2	0-0	2	9	11	3	2	10	3	4	1	1	0	3
3	Micah Handlogten	С	26:23	7-10	0-0	0-0	8	6	14	5	0	14	2	1	1	2	0	7
1	Walter Clayton Jr.	G	34:32	3-11	1-6	5-6	0	4	4	1	3	12	5	5	0	1	0	-4
2	Riley Kugel	G	34:27	6-18	1-6	1-3	1	3	4	0	3	14	1	4	1	0	1	5
5	Will Richard	G	31:11	4-10	4-7	4-4	1	0	1	2	2	16	1	1	1	0	1	-1
10	Thomas Haugh		11:07	0-1	0-0	1-2	2	2	4	4	2	1	1	0	0	0	0	-6
11	Denzel Aberdeen		09:58	0-1	0-1	0-0	0	1	1	1	2	0	1	0	0	0	0	-7
21	Alex Condon		10:38	0-3	0-1	0-0	3	0	3	2	0	0	1	1	0	0	0	-10
23	Julian Rishwain		09:52	1-2	1-2	0-0	0	1	1	1	0	3	1	0	0	0	0	-2
Team								0	4			0		0				
Tota	ils			26-65	7-25	11-15	21	26	47	19	14	70	16	16	4	4	2	-3
	Technical Fouls: NONE																	

Shooti	ng By Pe	riod
1st FG%	14-32	43.8%
3PT%	5-14	35.7%
FT%	2-2	100%
2 nd FG%	12-33	36.4%
3PT%	2-11	18.2%
FT%	9-13	69.2%
GM FG%	26-65	40.0%
3PT%	7-25	28.0%
FT%	11-15	73.3%

	UVA	UF	Points from	UVA	HE	Desile d	b D	!! C	
Biggest lead	11 (2 nd 14:42)	8 (1 st 15:31)	Turnovers	11	6	Period	1st	2nd	TOT
Best Scoring Run	11(1 st 11:09)	12(2 nd 8:15)	Paint	30	38				
Lead Changes	11		Second Chance	11	19	UVA	39	34	73
Times Tied	9		Fast Breaks	6	7	UF	35	35	70
Time with Lead	27:09	08:54	Bench	26	4	UF	33	33	70

GAME 3 - VIRGINIA 80, NORTH CAROLINA A&T 51



Biggest lead

Lead Changes Times Tied Time with Lead

0 (1st 20:00) 34 (2nd 5:44) Best Scoring Run 6(2nd 16:51) 10(1st 8:55) Official Basketball Box Score - Final N.C. A&T at Virginia

			FG	3P	FT	Re	bou	ınds	Fo	uls	TP	40	то	ет	Blo	cks	+/-
NO.	Name	Min	M-A	M-A	M-A	OR	DR	TOT	PF	FD	11-	АЗ	10	31	BS	BA	+/-
1	Jeremy Robinson F	28:52	1-6	0-3	0-0	0	5	5	1	0	2	0	0	0	0	1	-25
5	Evan Joyner F	20:37	3-6	1-3	0-0	2	3	5	3	1	7	1	1	0	0	1	-21
16	Nikolaos Chitikoudis F	27:30	3-5	0-0	1-3	0	4	4	3	3	7	1	2	2	2	0	-10
3	Camian Shell G	33:53	0-3	0-2	3-4	0	2	2	1	3	3	6	2	0	0	2	-28
7	Landon Glasper G	33:16	5-16	5-11	3-3	1	0	1	2	1	18	1	2	1	0	3	-26
0	Kyle Duke	24:25	3-9	0-5	2-2	1	0	1	2	1	8	1	3	1	0	2	-19
15	Jalal McKie	16:41	1-5	1-4	0-0	0	0	0	1	2	3	0	0	0	0	1	-13
10	Uchenna Kellman-Nicholes	13:36	1-3	1-3	0-0	0	0	0	0	0	3	1	0	0	0	0	-5
23	Ahmad Hamilton	01:10	0-0	0-0	0-0	0	0	0	0	0	0	0	0	0	0	0	2
Tear	n					2	4	6			0		1				

./-	Shootii	ng By Pe	eriod
-/-	1 st FG%	6-28	21.4%
25	3PT%	1-15	6.7%
21	FT%	6-9	66.7%
10	2 nd FG%	11-25	44.0%
28	3PT%	7-16	43.8%
26	FT%	3-3	100%
19	GM FG%	17-53	32.1%
13	3PT%	8-31	25.8%
5	FT%	9-12	75.0%
2	Dood	Pall Pake	undo: 2 C

												Te	chn	ical	Foul	s::N	ONE
/irgii	nia - 80	Re	cord: 3-	0													
			FG	3P	FT	Re	bou	nds	Fo	uls	ΤP	40	то	ст	Blo	cks	+/-
NO.	Name	Min	M-A	M-A	M-A	OR	DR	TOT	PF	FD	IP	AS	10	51	BS	BA	+/-
0	Blake Buchanan F	15:10	3-6	0-0	0-0	1	2	3	2	1	6	2	0	1	1	0	6
2	Reece Beekman G	20:52	2-9	1-3	0-0	0	4	4	0	1	5	7	0	1	0	1	18
4	Andrew Rohde G	23:14	3-7	0-3	0-0	0	3	3	0	0	6	5	2	0	0	1	17
11	Isaac McKneely G	14:28	3-4	2-2	0-0	0	1	1	1	2	8	1	0	0	1	0	22
13	Ryan Dunn G	21:13	4-5	0-0	5-6	4	7	11	1	3	13	1	0	2	3	0	25
1	Dante Harris	25:09	0-2	0-0	2-4	0	5	5	2	2	2	3	3	2	2	0	19
34	Jacob Groves	20:41	4-6	2-2	1-2	3	6	9	1	2	11	2	1	1	1	0	29
10	Taine Murray	22:35	2-4	1-2	2-2	0	0	0	1	1	7	1	0	0	1	0	10
35	Leon Bond III	18:47	8-10	0-0	0-0	2	1	3	0	0	16	0	1	0	1	0	4
22	Jordan Minor	12:14	2-3	0-0	2-2	1	1	2	2	1	6	0	1	0	0	0	2
42	Bryce Walker	03:10	0-1	0-1	0-0	0	0	0	0	0	0	0	0	0	0	0	-3
24	Tristan How	02:27	0-0	0-0	0-0	0	0	0	1	0	0	0	0	0	0	0	-4
Tear	n					0	1	1			0		0				
Tota	ls		31-57	6-13	12-16	11	31	42	11	13	80	22	8	7	10	2	29

n	6(2 nd 16:51)	10(1st 8	3:55)	Paint			10	4	0	١			_	. Т		1		
-	, ,	,	_	Turno	vers		7	6				1st	2n	ıd	TOT			
	0 (1 st 20:00)	34 (2nd					_	-	_	Pe	riod				corin			
	NCT	UV	Α [Doint	s from		NCT	LIN	/ A	_						_		
												Te	chn	ical	Foul	s::N	ONE	
			31-57	6-13	12-16	11	31	42	11	13	80	22	8	7	10	2	29	
						0	1	1			0		0					
		02:27	0-0	0-0	0-0	0	0	0	1	0	0	0	0	0	0	0	-4	
er		03:10	0-1	0-1	0-0	0	0	0	0	0	0	0	0	0	0	0	-3	
r		12:14	2-3	0-0	2-2	1	1	2	2	1	6	0	1	0	0	0	2	
II		18:47	8-10	0-0	0-0	2	1	3	0	0	16	0	1	0	1	0	4	
у		22:35	2-4	1-2	2-2	0	0	0	1	1	7	1	0	0	1	0	10	
95		20:41	4-6	2-2	1-2	3	6	9	1	2	11	2	1	1	1	0	29	
3		25:09	0-2	0-0	2-4	0	5	5	2	2	2	3	3	2	2	0	19	
		21:13	4-5	0-0	5-6	4	7	11	1	3	13	1	0	2	3	0	25	
e	ely C	3 14:28	3-4	2-2	0-0	0	1	1	1	2	8	1	0	0	1	0	22	

NCT 19 32

UVA

Shooting By Period 1st FG% 18-28 64.3%										
1 st FG%	18-28	64.3%								
3PT%	6-8	75.0%								
FT%	7-8	87.5%								
2 nd FG%	13-29	44.8%								
3PT%	0-5	0.0%								
FT%	5-8	62.5%								
GM FG%	31-57	54.4%								
3PT%	6-13	46.2%								
FT%	12-16	75.0%								

GAME 4 -	- VIRGINIA	62, TEXAS	SOUTHERN 33
----------	------------	-----------	-------------



Official Basketball Box Score - Final Texas Southern at Virginia

Officials: Doug Shows, Trey Styons, Isaac Barneti

exas	Southern - 33	Re	cord: 0-	3													
			FG	3P	FT	Re	bou	nds	Fo	uls	TP		то	от.	Blo	cks	
NO.	Name	Min	M-A	M-A	M-A	OR	DR	TOT	PF	FD	IP	AS	10	31	BS	BA	+/-
1	Kenny Hunter F	19:58	1-4	0-0	0-0	1	3	4	2	0	2	0	0	1	1	0	-11
2	Jahmar Young Jr. F	28:46	3-7	0-0	1-3	5	0	5	4	4	7	0	4	0	0	2	-21
3	PJ Henry G	24:22	3-10	1-3	0-0	1	1	2	1	0	7	1	3	1	0	2	-12
7	Deon Stroud G	18:53	1-4	0-1	2-2	0	3	3	0	3	4	0	3	4	0	1	-6
11	Jonathan Cisse G	21:18	2-5	1-2	1-2	0	1	1	1	2	6	1	1	0	0	2	-16
12	Zytarious Mortle	07:55	1-3	0-1	1-2	0	1	1	1	0	3	0	1	0	0	0	-9
32	Kehlin Farooq	16:46	1-3	1-3	0-0	1	2	3	4	2	3	0	1	1	0	1	-12
8	Shaqir O'Neal	19:10	0-1	0-1	1-2	0	1	1	0	2	1	0	0	0	2	0	-20
5	Jaylen Wysinger	15:39	0-4	0-2	0-0	0	3	3	1	0	0	1	5	0	0	2	-9
0	Kolby Granger	10:46	0-4	0-3	0-0	0	1	1	0	2	0	1	1	1	0	0	-12
4	Chris Craig	16:27	0-1	0-0	0-0	0	2	2	3	0	0	1	1	0	0	0	-17
Tean	n					5	3	8			0		0				
Tota	ls		12-46	3-16	6-11	13	21	34	17	15	33	5	20	8	3	10	-29
			•									_			_		0115

	2110011	ng By Pe	riou
1 st	FG%	5-24	20.8%
	3PT%	2-9	22.2%
	FT%	2-3	66.7%
2 nd	FG%	7-22	31.8%
	3PT%	1-7	14.3%
	FT%	4-8	50%
GM	FG%	12-46	26.1%
	зрт%	3-16	18.8%
	FT%	6-11	54.5%

Technical Fouls::NONE

Virai	nia - 62	Re	cord: 4-	0													
			FG	3P	FT	Re	bοι	nds	Fo	uls	TP	AS	то.	СТ	Blo	cks	
NO.	Name	Min	M-A	M-A	M-A	OR	DR	тот	PF	FD	IP	AS	10	31	BS	ВА	+/-
0	Blake Buchanan	22:00	1-2	0-0	3-5	2	2	4	2	3	5	0	1	1	3	0	6
1	Dante Harris C	27:03	2-6	2-2	0-0	0	4	4	2	3	6	2	2	1	0	0	11
2	Reece Beekman (27:22	4-11	0-4	0-0	0	3	3	3	1	8	4	3	4	3	0	20
4	Andrew Rohde 0	28:34	2-5	1-1	1-2	0	3	3	0	1	6	3	3	1	0	1	21
13	Ryan Dunn (24:47	3-5	1-3	8-9	2	3	5	2	5	15	2	0	3	4	0	16
34	Jacob Groves	16:33	3-6	0-3	1-1	1	1	2	2	2	7	0	0	0	0	0	23
10	Taine Murray	20:52	1-2	1-2	1-2	0	3	3	1	1	4	0	2	0	0	0	27
35	Leon Bond III	20:09	4-7	0-0	0-0	1	2	3	2	0	8	1	0	3	0	0	18
22	Jordan Minor	07:04	1-3	0-0	0-0	3	0	3	1	0	2	1	0	0	0	2	1
24	Tristan How	02:48	0-1	0-1	0-0	0	0	0	0	0	0	0	0	0	0	0	1
42	Bryce Walker	02:48	0-0	0-0	1-2	0	1	1	0	1	1	0	0	0	0	0	1
Tear	n					1	2	3			0		0				
Tota	ls		21-48	5-16	15-21	10	24	34	15	17	62	13	11	13	10	3	29

ng By Pe	iiiou
9-22	40.9%
3-10	30.0%
5-7	71.4%
12-26	46.2%
2-6	33.3%
10-14	71.4%
21-48	43.8%
5-16	31.3%
15-21	71.4%
	9-22 3-10 5-7 12-26 2-6 10-14 21-48 5-16

							10	umica	Fouis
	TSU	UVA							
Biggest lead	0 (48] 40-40)	31 (2 nd 2:23)	Points from		UVA	Period	by P	eriod S	coring
	,	- (-/	Turriovers	8	21		1st	2nd	TOT
Best Scoring Run	6(2 nd 17:21)	14(2 nd 7:07)	Paint	14	28				
Lead Changes		1	Second Chance	3	15	TSU	14	19	33
Times Tied		1	Fast Breaks	6	8	UVA	26	36	62
Time with Lead	00:21	37:04	Bench	7	22	UVA	26	36	62

GAME 5 - WISCONSIN 65, NO. 24 VIRGINIA 41



Official Basketball Box Score - Final Wisconsin at Virginia

11/20/23 Suncoast Credt Union Arena, Fort Myers, Fla.
2023-24 Men's Basketball

Officials: Ted Valentine, Lee Cassell, KB Burdett

Wisco	onsin - 65		Rec	ord: 3-2	2														
				FG	3P	FT	Re	bou	nds	Fo	uls	TP	AS	то	СТ	Blo	cks	+/-	iΙ
NO.	Name		Min	M-A	M-A	M-A	OR	DR	TOT	PF	FD	IP	AS	10	31	BS	BA	+/-	ıΙ
5	Tyler Wahl	F	25:32	4-13	0-0	1-2	7	3	10	1	1	9	2	0	1	0	3	8	ÍΙ
22	Steven Crowl	F	27:38	7-10	1-1	0-0	4	6	10	0	0	15	2	3	0	1	2	18	ıΙ
2	AJ Storr	G	21:12	2-6	1-2	2-2	2	4	6	0	1	7	2	2	1	0	1	6	ıΙ
11	Max Klesmit	G	30:46	4-7	1-3	0-0	0	3	3	1	3	9	1	1	0	0	0	14	ıΙ
23	Chucky Hepburn	G	29:30	1-8	1-4	0-0	0	0	0	2	2	3	6	0	1	0	1	17	ıΙ
4	Kamari McGee		14:01	1-3	1-1	0-0	0	0	0	1	0	3	2	0	0	0	0	19	ıΙ
14	Carter Gilmore		13:25	2-2	0-0	0-0	1	3	4	0	0	4	0	1	0	0	0	16	ıΙ
25	John Blackwell		17:45	2-7	2-3	4-4	1	3	4	2	3	10	0	0	0	0	1	18	ıΙ
31	Nolan Winter		11:19	1-3	1-2	0-0	1	2	3	0	0	3	0	0	1	0	0	6	١.
3	Connor Essegian		04:17	1-3	0-2	0-0	0	2	2	0	0	2	0	0	0	0	0	-2	ı
10	Isaac Lindsey		01:03	0-0	0-0	0-0	1	0	1	0	0	0	0	0	0	0	0	0	ı
21	Chris Hodges		01:03	0-0	0-0	0-0	0	0	0	0	0	0	0	0	0	0	0	0	ı
35	Markus Ilver		01:03	0-0	0-0	0-0	0	0	0	0	0	0	0	0	0	0	0	0	ı
12	Luke Haertle		00:43	0-0	0-0	0-0	0	1	1	0	0	0	0	0	0	0	0	0	ı
15	Isaac Gard		00:43	0-0	0-0	0-0	0	0	0	0	0	0	0	0	0	0	0	0	ı
Tear	n						3	1	4			0		2					Ĺ
Tota	ls			25-62	8-18	7-8	20	28	48	7	10	65	15	9	4	1	8	24	ĺ

Shooti	ng By Pe	riod
1st FG%	10-33	30.3%
3PT%	3-8	37.5%
FT%	5-6	83.3%
2 nd FG%	15-29	51.7%
3PT%	5-10	50.0%
FT%	2-2	100%
GM FG%	25-62	40.3%
3PT%	8-18	44.4%
FT%	7-8	87.5%
Dead	Ball Rebo	unds: 0, 0

													T	echi	nical	Fou	ls::N	IONE
Virgir	nia - 41		Rec	ord: 4-1														
				FG	3P	FT	Re	bou	nds	Fo	uls	TP	40	то	СТ	Blo	cks	+/-
NO.	Name		Min	M-A	M-A	M-A	OR	DR	TOT	PF	FD	IP	AS	10	31	BS	BA	+/-
0	Blake Buchanan	F	14:29	0-2	0-0	0-0	2	1	3	1	1	0	0	1	0	2	1	-12
2	Reece Beekman	G	34:05	6-12	2-3	3-3	1	3	4	1	3	17	7	2	2	0	0	-23
4	Andrew Rohde	G	30:01	2-6	1-3	0-0	0	2	2	1	0	5	3	0	0	0	0	-16
11	Isaac McKneely	G	32:34	3-7	1-1	2-2	0	1	1	1	1	9	0	1	1	0	0	-9
13	Ryan Dunn	G	26:28	3-6	0-2	0-0	0	6	6	3	0	6	0	1	2	5	0	-5
1	Dante Harris		17:21	0-3	0-1	0-0	0	1	1	1	0	0	0	2	0	0	0	-21
22	Jordan Minor		04:55	0-0	0-0	0-0	0	0	0	1	1	0	0	0	0	0	0	-2
34	Jacob Groves		20:47	1-7	0-3	2-2	0	2	2	1	1	4	0	1	0	0	0	-14
35	Leon Bond III		13:21	0-1	0-0	0-0	0	0	0	0	0	0	0	0	0	1	0	-15
10	Taine Murray		05:59	0-2	0-1	0-0	0	0	0	0	0	0	0	0	0	0	0	-3
Tear	n						0	2	2			0		0				
Tota	ls			15-46	4-14	7-7	3	18	21	10	7	41	10	8	5	8	1	-24

,		Shooti	ng By P	eriod
-	1 st	FG%	5-21	23.8%
2		3PT%	2-7	28.6%
3		FT%	6-6	100%
6	2 nd	FG%	10-25	40.0%
9		3PT%	2-7	28.6%
5		FT%	1-1	100%
1	GM	FG%	15-46	32.6%
2		3PT%	4-14	28.6%
4		FT%	7-7	100.0%
5	_	Dead	Ball Reb	ounds: 0, 0

	٥	,	٥		į
T	echr	nical	Fou	ıls::N	ONE

	Wis	UVa
Biggest lead	24 (2 nd 3:21)	0 (1 st 20:00)
Best Scoring Run	11(2 nd 9:35)	5(1st 8:21)
Lead Changes	()
Times Tied	1	
Time with Lead	39:09	00:00

Points from	Wis	UVa	Perio
Turnovers	10	13	
Paint	30	14	
Second Chance	12	5	Wis
Fast Breaks	0	4	UVa
Bench	22	4	UVa

JVa	Period	by P	eriod S	Scoring
13		1st	2nd	TOT
14 5	Wis	28	37	65
4	UVa	18	23	41

GAME 6 - NO. 24 VIRGINIA 56, WEST VIRGINIA 54



NO. Name

Totals

Official Basketball Box Score - Final Unicial Basketball Box Score - Final
West Virginia at Virginia

11/22/23 Suncoast Credit Union Arena, Fort Myers, Fla.
2023-24 Men's Basketball

| Record: 2-3 | | Record: 2-3 | | Record: 2-3 | Record: 2-3 | | Record: 2-3 | Record: Officials: Brian Dorsey, Courtney Green, KB Burdett West Virginia - 54 11 Quinn Slazinski 22 Josiah Harris 7 Jesse Edwards 2 Kobe Johnson 14 Seth Wilson 24 Pat Suemnick

+/-	1st FG%	9-28	32.1%
5	3PT%	1-9	11.1%
-11	FT%	4-5	80%
-1	2 nd FG%	10-23	43.5%
-4	3PT%	6-12	50.0%
-1	FT%	5-8	62.5%
-1	GM FG%	19-51	37.3%
3	3PT%	7-21	33.3%
	FT%	9-13	69.2%
-2	Dead	Ball Rebo	ounds: 2, 0

Technical Fouls:Slazinski 2nd6:38

Virgin	ia - 56	Re	cord: 5-	1													
			FG	3P	FT	Re	bou	ınds	Fo	uls	ΤP	۸.	то	ет	Blo	cks	+/-
NO.	Name	Min	M-A	M-A	M-A	OR	DR	TOT	PF	FD	11	AS	10	31	BS	BA	+/-
0	Blake Buchanan F	13:55	0-2	0-0	2-2	0	2	2	5	2	2	0	1	0	2	1	5
2	Reece Beekman G	35:37	5-11	1-4	1-2	0	4	4	0	1	12	5	4	4	0	0	-1
4	Andrew Rohde G	28:30	2-4	0-1	2-4	0	1	1	0	2	6	1	0	0	0	0	3
11	Isaac McKneely G	35:39	2-9	2-5	2-2	0	5	5	1	2	8	2	2	1	0	1	10
13	Ryan Dunn G	28:58	5-11	0-3	3-6	2	3	5	3	5	13	0	1	2	1	0	3
22	Jordan Minor	01:40	1-1	0-0	0-0	0	0	0	2	0	2	0	0	0	0	0	0
35	Leon Bond III	21:05	4-8	0-1	0-0	4	3	7	1	0	8	2	1	0	0	0	0
34	Jacob Groves	21:01	2-5	1-3	0-0	0	0	0	2	0	5	0	0	1	0	0	-9
1	Dante Harris	08:35	0-1	0-1	0-0	0	2	2	1	0	0	0	0	0	0	0	-2
10	Taine Murray	05:00	0-0	0-0	0-0	0	0	0	0	0	0	0	0	0	0	0	1
Team	n					0	2	2			0		0				
Total	ls		21-52	4-18	10-16	6	22	28	15	12	56	10	9	8	3	2	2

-/-		Shooti	ng By Pe	eriod
	1 st	FG%	10-27	37.0%
5	[]	3PT%	3-11	27.3%
-1		FT%	3-4	75%
3	2 ^{nc}	FG%	11-25	44.0%
10		3PT%	1-7	14.3%
3		FT%	7-12	58.3%
0	GM	IFG%	21-52	40.4%
0		3PT%	4-18	22.2%
-9		FT%	10-16	62.5%
-2	_	Dead	Ball Rebo	unds: 2, 0
4				

Technical Fouls: McKneely 2nd6:38

2nd TOT 31 54

> 30 56

	WVU	UVa	Points from	wvu	IIVa	Period	D.
iggest lead	0 (48140.50)	10 (2 nd 13:18)		****		Perioa	Dy PE
iggest ieau	3 (1** 13:52)	10 (2.5 13:18)	Turnovers	4	18		1st
est Scoring Run	9(2 nd 8:41)	6(2 nd 16:47)	Paint	16	24		
ead Changes		16	Second Chance	8	7	wvu	23
imes Tied		11	Fast Breaks	8	4	UVa	26
ime with Lead	05:10	25:53	Bench	12	15	UVa	20

GAME 7 - VIRGINIA 59, NO. 14 TEXAS A&M 47



Official Basketball Box Score - Final Texas A&M at Virginia

Officials:	Roger	Ayers,	John	Gaffney,	James	Breedi

Lexas	A&M - 4/		ne	cora: 6-2	٤													
				FG	3P	FT	Re	bou	nds	Fo	uls	TP	Λς.	то	ςт	Blo	cks	+/-
NO.	Name		Min	M-A	M-A	M-A	OR	DR	TOT	PF	FD		73		٥.	BS	BA	T/-
10	Wildens Leveque	F	14:04	0-1	0-0	5-6	4	0	4	1	3	5	0	1	0	1	1	-17
15	Henry Coleman III	F	35:00	8-14	0-0	0-0	7	7	14	1	1	16	1	1	2	0	3	-10
0	Jace Carter	G	29:26	3-8	1-4	0-0	0	3	3	0	0	7	0	1	0	0	2	-13
2	Hayden Hefner	G	18:04	1-9	1-4	0-0	0	0	0	0	1	3	1	2	0	0	0	-4
4	Wade Taylor IV	G	35:42	2-10	1-6	4-6	0	4	4	3	5	9	4	5	0	0	1	-9
11	Andersson Garcia		27:52	1-1	0-0	0-0	1	4	5	2	0	2	1	2	2	0	0	6
5	Eli Lawrence		13:07	1-6	1-4	0-0	0	3	3	4	1	3	0	2	0	0	0	-1
13	Solomon Washington		16:17	1-4	0-3	0-0	1	2	3	0	0	2	0	0	2	0	1	-10
35	Manny Obaseki		08:36	0-3	0-2	0-0	0	0	0	1	0	0	0	1	0	0	0	-2
3	Bryce Lindsay		01:52	0-0	0-0	0-0	0	0	0	0	0	0	0	1	1	0	0	0
Tear	n						5	1	6			0		0				
Totals 17-56 4-23 9-12 18 24 42 12 11 47 7 16 7 1 8 -12																		
	Tarksial Fault MONE																	

10-27 2-11 4-5 7-29	37.0% 18.2% 80% 24.1%
4-5 7-29	80%
7-29	
	24.1%
2-12	16.7%
5-7	71.4%
17-56	30.4%
4-23	17.4%
9-12	75.0%
	5-7 17-56 4-23

													eciii	licai	rou	1514	OINE
irgir	ia - 59	Red	ord: 6-1														
			FG	3P	FT	Re	bou	nds	Fo	uls	ΤP	40	то	СТ	Blo	cks	+/-
NO.	Name	Min	M-A	M-A	M-A	OR	DR	TOT	PF	FD	11-	AS	10	31	BS	BA	+/-
2	Reece Beekman G	34:30	4-8	0-1	4-4	0	1	1	2	4	12	5	1	3	2	0	13
4	Andrew Rohde G	37:06	5-14	3-8	0-0	0	6	6	2	1	13	3	3	0	0	0	16
11	Isaac McKneely G	31:59	4-11	2-7	0-0	0	1	1	1	1	10	2	1	0	0	0	2
13	Ryan Dunn G	36:07	4-8	2-4	2-2	0	5	5	0	1	12	0	1	3	5	0	9
34	Jacob Groves G	31:30	5-8	2-4	0-0	1	3	4	2	2	12	3	0	0	0	0	12
35	Leon Bond III	07:41	0-2	0-0	0-0	0	0	0	0	1	0	0	0	1	0	1	1
0	Blake Buchanan	05:32	0-0	0-0	0-0	2	0	2	2	1	0	0	2	1	0	0	-2
12	Elijah Gertrude	07:37	0-1	0-1	0-0	0	1	1	1	1	0	0	0	0	1	0	-2
22	Jordan Minor	02:35	0-0	0-0	0-0	0	2	2	1	0	0	0	0	0	0	0	3
10	Taine Murray	05:23	0-1	0-0	0-0	0	1	1	0	0	0	1	0	0	0	0	8
ear	n			•		4	3	7			0		2				
ota	ls		22-53	9-25	6-6	7	23	30	11	12	59	14	10	8	8	1	12

Shoot	ing By P	eriod
1 st FG%	11-26	42.3%
3PT%	5-11	45.5%
FT%	0-0	0%
2 nd FG%	11-27	40.7%
3PT%	4-14	28.6%
FT%	6-6	100%
GM FG%	22-53	41.5%
3PT%	9-25	36.0%
FT%	6-6	100.0%
Dead	Ball Reb	ounds: 0, 0

14	10	σ	σ	1	12	ı
Т	echr	ical	Foul	e-N	JNE	

	TAM	UVA	Points from
Biggest lead	3 (1 st 5:08)	14 (2 nd 5:12)	Turnovers
Best Scoring Run	10(1 st 5:08)	10(2 nd 17:40)	Paint
Lead Changes		2	Second Chan
Times Tied		2	Fast Breaks
Time with Lead	05:10	32:49	Bench

oints from	TAM	UVA		Period	by Pe	eriod S	coring
urnovers	8	10	١.		1st	2nd	TOT
aint	24	20	١.	TAM	26	21	47
econd Chance	16	3		IAW	26	21	47
ast Breaks	3	3	١.	UVA	27	32	59
ench	7	0	1	UVA	21	32	59

GAME 8 - VIRGINIA 84, SYRACUSE 62



Official Basketball Box Score - Fir Syracuse at Virginia

Syrac	:use - 62	Re	cord: 5-	3 (0-1)														
			FG	3P	FT	Re	bou	nds	Fo	uls	Ŧ	•	то	СТ	Blo	cks	+/-	Shootin
NO.	Name	Min	M-A	M-A	M-A	OR	DR	TOT	PF	FD	IP	AS	10	51	BS	BA	+/-	1st FG%
4	Chris Bell F	26:55	2-9	1-5	0-0	0	2	2	1	0	5	1	1	1	0	1	-4	3PT%
10	Naheem McLeod C	15:14	2-2	0-0	2-2	0	2	2	0	1	6	0	2	0	0	0	-13	FT%
2	JJ Starling G	32:27	6-12	2-3	2-2	0	0	0	2	2	16	2	2	1	0	1	-8	2 nd FG%
3	Judah Mintz G	26:51	2-8	0-2	1-2	1	1	2	1	3	5	1	1	0	0	1	-28	3PT%
5	Justin Taylor G	27:51	1-6	1-6	0-0	0	5	5	2	0	3	3	3	0	0	0	-10	FT%
1	Maliq Brown	24:46	4-5	0-0	2-2	3	2	5	4	1	10	0	1	1	0	0	-9	GM FG%
13	Benny Williams	17:07	1-4	0-1	4-8	0	2	2	3	4	6	1	0	2	2	1	-16	3PT%
24	Quadir Copeland	22:48	3-5	0-0	2-3	4	2	6	1	2	8	2	3	1	0	0	-9	FT%
0	Kyle Cuffe, Jr.	06:01	1-3	1-3	0-0	0	0	0	0	0	3	0	1	0	0	0	-13	Dead B
Tear	n			•	-	2	1	3			0		0					
Tota	lls		22-54	5-20	13-19	10	17	27	14	13	62	10	14	6	2	4	-22	
				•		_								_			_	

ŀ	3PT%	3-8	37.5%
3	FT%	5-8	62.5%
3	2 nd FG%	14-32	43.8%
8	3PT%	2-12	16.7%
0	FT%	8-11	72.7%
)	GM FG%	22-54	40.7%
6	3PT%	5-20	25.0%
9	FT%	13-19	68.4%
3	Dead	Ball Rebo	ounds: 3, 0

Technical Fouls::NONE

Virgi	nia - 84	Re	cord: 7	-1 (1-0)																	
			FG	3P	FT	Re	bοι	ınds	Fo	uls	TD	AS	то.	ОТ.	Blo	cks	+/-		Shooti	ng By Pe	riod
NO.	. Name	Min	M-A	M-A	M-A	OR	DR	тот	PF	FD	IP	AS	10	51	BS	BA	+/-	1 st	FG%	13-23	56.5%
2	Reece Beekman G	25:49	5-7	1-1	2-2	0	1	1	0	1	13	8	0	1	1	0	24		3PT%	4-9	44.4%
4	Andrew Rohde C	30:54	4-8	2-4	0-0	0	3	3	0	0	10	4	1	1	0	0	23		FT%	7-8	87.5%
11	Isaac McKneely C	26:26	8-11	6-8	0-0	0	5	5	2	2	22	2	0	0	0	0	25	2 nd	FG%	17-32	53.1%
13	Ryan Dunn G	21:56	2-4	0-2	0-0	1	3	4	3	0	4	2	0	2	2	0	21		зрт%	8-12	66.7%
34	Jacob Groves G	23:06	2-4	1-2	3-4	1	2	3	1	3	8	1	1	0	0	0	21		FT%	5-7	71.4%
0	Blake Buchanan	12:41	2-3	0-0	2-2	1	0	1	1	1	6	0	1	1	0	-1	15	GM	FG%	30-55	54.5%
12	Elijah Gertrude	18:04	2-5	0-1	2-2	0	1	1	1	2	6	1	3	2	1	0	4		3PT%	12-21	57.1%
35	Leon Bond III	18:04	2-7	0-0	2-2	2	4	6	2	1	6	2	2	0	0	0	1		FT%	12-15	80.0%
10	Taine Murray	11:58	2-3	2-3	1-2	1	1	2	0	3	7	0	1	1	0	0	-3	_	Dead	Ball Rebo	unds: 3, 0
22	Jordan Minor	07:19	0-2	0-0	0-0	1	0	1	3	0	0	0	0	0	0	- 1	-11				
42	Bryce Walker	02:13	0-0	0-0	0-0	0	0	0	0	0	0	1	0	0	0	0	-4				
24	Tristan How	01:30	1-1	0-0	0-1	1	0	1	0	1	2	0	0	0	0	0	-6				
Tea	m					0	5	5			0		1								
Tota	als		30-55	12-21	12-15	8	25	33	13	14	84	21	10	8	4	2	22				

1 st FG%	13-23	56.5%
3PT%	4-9	44.4%
FT%	7-8	87.5%
2 nd FG%	17-32	53.1%
3PT%	8-12	66.7%
FT%	5-7	71.4%
GM FG%	30-55	54.5%
3PT%	12-21	57.1%
FT%	12-15	80.0%

							160	iiiiicai	i ouis.
	SYR	UVA	Points from	CVD	UVA				
Biggest lead	5 (1 St 18:05)	33 (2 nd 7:33)		_	-	Period	,		
	,		Turriovers	14	18		1st	2nd	TOT
Best Scoring Run	10(2 nd 4:10)	13(2 nd 11:51)	Paint	30	30	SYR	24	38	62
Lead Changes		9	Second Chance	7	4	STR	24	36	62
Times Tied		4	Fast Breaks	6	11	UVA	37	47	84
Time with Lead	05:49	31:56	Bench	27	27	UVA	31	47	04

GAME 9 - VIRGINIA 77, NCCU 47



Official Basketball Box Score - Final N.C. Central at Virginia 12/05/23 John Paul Jones Arena, Charlottesville Virginia vs NC Central Men's Basketball

N.C. (Central - 47	Re	cord: 4-	6													
			FG	3P	FT	Re	bou	ınds	Fouls		ΤP	AS	то	ет	Blocks		+/-
NO.	Name	Min	M-A	M-A	M-A	OR	DR	TOT	PF	FD	IP	AS	10	31	BS	BA	+/-
12	Perry Smith Jr. F	37:28	6-8	0-1	0-0	1	5	6	2	0	12	0	1	0	2	0	-32
3	Terrence Crawford G	06:36	0-1	0-1	0-0	0	0	0	0	0	0	1	0	0	0	0	-5
30	Josh Smith G	29:39	3-12	1-3	3-5	1	3	4	1	4	10	2	4	0	0	2	-29
31	Cobey Harraway G	19:45	0-3	0-2	1-2	1	2	3	1	1	1	0	0	0	0	0	-18
35	Po'Boigh King G	31:35	2-13	0-3	0-0	1	4	5	1	2	4	2	1	2	0	2	-31
11	Keishon Porter	33:24	2-6	0-1	4-5	3	4	7	3	4	8	0	0	0	1	2	-25
5	Timmy Adedire	10:32	0-1	0-1	0-0	0	1	1	0	1	0	1	0	2	0	0	-9
1	Guy Fauntleroy	23:39	2-7	2-5	5-5	0	1	1	2	3	11	1	3	0	0	0	-10
2	Kye Dickson	04:50	0-0	0-0	1-4	0	3	3	1	2	1	1	0	1	0	0	7
22	Chris Daniels	02:32	0-0	0-0	0-0	0	0	0	0	0	0	0	0	0	0	0	2
Team						0	0	0			0		0				
Tota	ls		15-51	3-17	14-21	7	23	30	11	17	47	8	9	5	3	6	-30

	Shooti	ng By Pe	eriod
-	1st FG%	7-24	29.2%
2	3PT%	1-7	14.3%
5	FT%	2-2	100%
9	2 nd FG%	8-27	29.6%
8	3PT%	2-10	20.0%
1	FT%	12-19	63.2%
5	GM FG%	15-51	29.4%
9	3PT%	3-17	17.6%
0	FT%	14-21	66.7%
	Dead	Ball Rebo	unds: 2, 0

Officials: Lamar Simpson, Joe Lindsay, Bart Lenox

												Т	echr	nical	Fou	ls::N	ONE
Virgi	nia - 77	Red	ord: 8-1														
			FG	3P	FT	Re	bou	nds	Fo	uls	TP	۸.	то	ST	Blo	cks	+/-
NO.	Name	Min	M-A	M-A	M-A	OR	DR	TOT	PF	FD	11	AS	10	31	BS	BA	+/-
2	Reece Beekman G	19:48	3-7	0-2	2-2	0	4	4	0	1	8	4	0	4	0	1	19
4	Andrew Rohde G	21:52	1-4	1-3	0-2	0	1	1	0	1	3	6	1	0	1	0	25
11	Isaac McKneely G	25:57	8-11	6-8	0-0	0	2	2	0	1	22	1	0	0	1	0	29
13	Ryan Dunn G	20:33	3-3	0-0	0-0	1	5	6	2	3	6	2	0	1	1	0	18
34	Jacob Groves G	13:29	1-3	0-2	0-0	0	1	1	2	0	2	2	0	0	0	0	12
0	Blake Buchanan	25:03	4-7	0-0	1-2	3	3	6	2	2	9	1	1	2	1	1	15
12	Elijah Gertrude	16:46	6-11	1-5	0-0	0	0	0	4	0	13	1	0	0	0	0	14
35	Leon Bond III	21:18	6-8	1-1	1-2	1	8	9	3	3	14	3	0	0	2	0	21
10	Taine Murray	16:43	0-0	0-0	0-0	0	4	4	2	0	0	1	1	0	0	0	6
22	Jordan Minor	11:41	0-4	0-0	0-0	0	3	3	2	0	0	2	2	0	0	1	-3
24	Tristan How	03:25	0-0	0-0	0-0	0	0	0	0	0	0	1	0	0	0	0	-3
42	Bryce Walker	03:25	0-1	0-0	0-0	0	0	0	0	0	0	0	0	0	0	0	-3
Tear	n					1	3	4			0		0				

Shoo	ting By Pe	eriod
1st FG%	17-29	58.6%
3PT%	7-15	46.7%
FT%	0-2	0%
2 nd FG%	15-30	50.0%
3PT%	2-6	33.3%
FT%	4-6	66.7%
GM FG%	32-59	54.2%
3PT%	9-21	42.9%
FT%	4-8	50.0%
Dea	d Ball Rebo	unds: 2,

	NCC	UVA	
Biggest lead	0 (1 st 20:00)	39 (2 nd 5:22)	
Best Scoring Run	6(2 nd 4:20)	12(1st 5:25)	
Lead Changes		0	
Times Tied		0	
Time with Lead	00:00	38:52	

NCC	UVA	
6	15	1
22	32	1
8	6	
10	22	i
20	36	
	6 22 8 10	6 15 22 32 8 6 10 22

32-59 9-21 4-8 6 34 40 17 11 77 24 5 7 6 3 30

١	Period	by Pe	eriod S	coring
_		1st	2nd	TOT
1	NCC	17	30	47
	UVA	41	36	77

GAME 10 - NO. 22 VIRGINIA 56, NORTHEASTERN 54



Official Basketball Box Score - Final Northeastern at Virginia
12/16/23 John Paul Jones Arena, Charlottesville
#22 Virginia vs Northeastern Men's Basketball

Officials: Roger Ayers, Tony Henderson, Adam Flore

North	eastern - 54		Rec	ord: 4-7	,															
				FG	3P	FT	Rebounds			lebounds Fouls		Fouls		TP	40	то	СТ	Blo	cks	+/-
NO.	Name		Min	M-A	M-A	M-A	OR	DR	TOT	PF	FD	IP	AS	10	31	BS	BA	+/-		
33	Chris Doherty	H	35:22	6-10	0-0	0-0	2	7	9	1	2	12	5	6	0	0	2	6		
0	Joe Pridgen	G	32:51	5-12	1-4	0-2	1	12	13	4	1	11	4	5	0	1	2	-5		
1	Masai Troutman	G	26:12	4-7	1-3	0-0	2	3	5	5	2	9	2	1	1	0	0	12		
9	Luka Sakota	G	28:04	3-9	1-7	0-0	0	0	0	0	2	7	4	0	1	0	0	4		
13	Jared Turner	G	31:54	3-7	3-7	0-0	0	2	2	3	2	9	0	1	0	0	0	7		
4	Rashad King		14:02	0-1	0-1	0-0	0	1	1	1	0	0	1	0	1	1	0	-8		
10	Harold Woods		22:27	2-4	0-1	0-1	1	1	2	1	1	4	1	1	0	0	0	-9		
45	Collin Metcalf		02:38	0-0	0-0	0-0	0	0	0	2	0	0	1	2	0	0	0	-3		
2	Glen McClintock		01:58	0-0	0-0	0-0	0	0	0	0	0	0	0	1	0	0	0	-6		
21	Bryce Johnson		04:32	1-1	0-0	0-0	0	1	1	0	0	2	0	0	0	0	0	-8		
Tear	Feam Feam								2			0		0						
Tota	ls			24-51	6-23	0-3	7	28	35	17	10	54	18	17	3	2	4	-2		
Technical Fouls::NONE																				

	Shootii	ng By Pe	eriod
-	1st FG%	13-27	48.1%
	3PT%	4-13	30.8%
5	FT%	0-3	0%
2	2 nd FG%	11-24	45.8%
	3PT%	2-10	20.0%
	FT%	0-0	0%
3	GM FG%	24-51	47.1%
9	3PT%	6-23	26.1%
3	FT%	0-3	0.0%
6	Dead	Ball Rebo	unds: 1, 3

/irgii	nia - 56		Re	cord: 9-	1																
				FG	3P	FT	Re	bou	ınds	Fo	uls	TP	46	то	СТ	Blo	cks	+/-	Shoo	ting By P	eriod
NO.	Name		Min	M-A	M-A	M-A	OR	DR	TOT	PF	FD	IP	AS	10	31	BS	ВА	+/-	1st FG%	10-26	38.5%
2	Reece Beekman	G	33:45	9-18	0-2	3-4	2	4	6	1	3	21	5	1	2	0	0	-4	3PT9	6 0-3	0.0%
4	Andrew Rohde	G	31:28	0-5	0-3	0-1	0	2	2	1	1	0	6	0	0	0	0	-4	FT%	4-9	44.4%
11	Isaac McKneely	G	36:44	3-12	2-6	0-0	1	3	4	2	2	8	0	1	2	0	1	-5	2 nd FG%	12-27	44.4%
13	Ryan Dunn	G	28:45	2-5	0-1	1-2	1	3	4	1	2	5	1	2	0	2	1	-7	3PT9	6 2-11	18.2%
34	Jacob Groves	G	21:32	3-5	0-2	2-2	0	1	1	3	2	8	0	1	0	1	0	15	FT%	6-9	66.7%
0	Blake Buchanan		16:05	1-1	0-0	1-4	1	0	1	0	2	3	1	0	2	0	0	-16	GM FG%	22-53	41.5%
35	Leon Bond III		13:38	3-4	0-0	0-0	0	1	1	1	0	6	0	0	0	0	0	12	3PT ⁹	6 2-14	14.3%
12	Elijah Gertrude		14:47	1-3	0-0	3-5	0	5	5	1	4	5	0	0	2	1	0	12	FT%	10-18	55.6%
10	Taine Murray		03:16	0-0	0-0	0-0	0	0	0	0	1	0	0	0	0	0	0	7	Dea	d Ball Reb	ounds: 2,
Tear	n						1	3	4			0		0							
Tota	ls			22-53	2-14	10-18	6	22	28	10	17	56	13	5	8	4	2	2			
Technical Fouls::NONE																					

	1st FG%	10-26	38.5%
-4	3PT%	0-3	0.0%
-4	FT%	4-9	44.4%
-5	2 nd FG%	12-27	44.4%
-7	3PT%	2-11	18.2%
15	FT%	6-9	66.7%
-16	GM FG%	22-53	41.5%
12	3PT%	2-14	14.3%
12	FT%	10-18	55.6%
7	Dea	d Ball Reb	ounds: 2, 0

							rec	nnıcal	Fouls:
	NUH	UVA	Points from	MIII	UVA				
Biggest lead	13 (2 nd 17:56)	3 (2 nd 5:43)	Turnovers	10	19	Period			
Best Scoring Run		, ,	Turriovers	_	-		1st	2nd	TOT
	9(1 st 1:34)	11(1st 4:32)		32	32	NUH	30	24	54
ead Changes	7		Second Chance	4	6	14011	50	2.4	34
imes Tied	5		Fast Breaks	6	5	UVA	24	32	56
ime with Lead	32:15	04:02	Bench	6	14	UVA	24	32	36
						•			

GAME 11 - NO. 23 MEMPHIS 77, NO. 22 VIRGINIA 54



Official Basketball Box Score - Final Virginia at Memphis 12/19/23 FedExForum, Memphis 2023-24 Men's Basketball

Virai	nia - 54	Po.	cord: 9-2	,													
viigii	iia - J4	ne	FG	3P	FT	Re	bou	ınds	Fo	uls	TP		то		Blo	cks	,
NO.	Name	Min	M-A	M-A	M-A	OR	DR	тот	PF	FD	IP	AS	10	51	BS	ВА	+/-
2	Reece Beekman G	33:08	5-8	2-3	1-1	0	5	5	2	2	13	4	5	1	0	0	-22
4	Andrew Rohde G	22:21	0-5	0-4	0-0	0	2	2	3	1	0	4	1	1	0	0	-27
11	Isaac McKneely G	32:05	1-8	0-5	4-4	0	1	1	1	3	6	2	4	0	0	0	-15
13	Ryan Dunn G	26:20	5-14	0-1	1-3	8	3	11	2	3	11	0	1	2	2	1	-22
34	Jacob Groves G	25:45	5-7	2-3	0-0	0	3	3	2	1	12	0	0	2	0	0	-10
35	Leon Bond III	21:41	3-5	0-0	0-0	1	0	-1	0	2	6	0	1	0	0	0	-4
0	Blake Buchanan	06:00	0-1	0-0	0-0	0	2	2	2	0	0	1	1	0	0	0	-6
12	Elijah Gertrude	11:22	2-5	0-1	0-1	0	1	-1	2	1	4	0	3	2	0	0	-4
10	Taine Murray	18:00	0-2	0-2	0-0	0	2	2	2	0	0	3	1	0	0	1	-1
22	Jordan Minor	03:18	1-1	0-0	0-1	1	1	2	0	1	2	0	0	0	0	0	-4
Tear	n	•				1	1	2			0		1				
Tota	ls		22-56	4-19	6-10	11	21	32	16	14	54	14	18	8	2	2	-23

	Shooti	ng By Pe	riod
	1 st FG%	13-26	50.0%
2	3PT%	3-9	33.3%
7	FT%	3-5	60%
5	2 nd FG%	9-30	30.0%
2	3PT%	1-10	10.0%
)	FT%	3-5	60%
	GM FG%	22-56	39.3%
1	3PT%	4-19	21.1%
	FT%	6-10	60.0%
ı	Dead	Ball Rebo	unds: 1, 2

													Te	echn	ical	Foul	s::N	ONE
Memp	ohis - 77		Re	cord: 9-	2													
				FG	3P	FT	Re	ebou	nds	Fo	uls	TP	40	то	СТ	Blo	cks	+/-
NO.	Name		Min	M-A	M-A	M-A	OR	DR	TOT	PF	FD	11-	АЗ	10	31	BS	BA	+/-
2	Nick Jourdain	F	21:30	1-3	0-1	0-0	0	2	2	3	2	2	2	0	3	0	0	8
8	David Jones	F	28:07	8-15	2-3	8-8	0	4	4	1	4	26	2	2	1	1	1	25
23	Malcolm Dandridge	С	21:04	3-4	0-0	3-5	2	6	8	2	4	9	2	1	3	0	0	26
10	Jaykwon Walton	G	26:24	3-8	0-3	0-0	2	3	5	1	2	6	1	2	2	0	0	18
11	Jahvon Quinerly	G	31:57	3-7	3-6	0-0	0	4	4	2	1	9	5	3	2	0	0	24
4	Ashton Hardaway		07:06	2-3	2-3	0-0	0	1	1	0	0	6	0	1	0	0	0	-4
9	Caleb Mills		25:59	4-7	2-3	1-2	0	0	0	3	2	11	0	1	2	1	0	14
1	Jayhlon Young		17:44	1-5	0-1	0-0	1	2	3	2	0	2	0	0	1	0	1	3
25	Jayden Hardaway		14:30	1-3	0-2	2-2	0	1	1	0	1	4	0	1	0	0	0	-2
5	Carl Cherenfant		02:19	0-0	0-0	0-0	0	0	0	0	0	0	0	0	1	0	0	1
0	Jonathan Pierre		01:40	0-1	0-1	0-0	0	0	0	0	0	0	0	0	0	0	0	1
30	JJ Taylor		01:40	0-0	0-0	0-0	0	1	1	0	0	0	0	0	0	0	0	1
Tean	n						1	2	3			2		1				
Tota	ls			27-57	9-23	14-17	6	26	32	14	16	77	12	12	15	2	2	23

s	+/-		Shooti	ng By Pe	riod
١	+/-	1 st	FG%	13-28	46.4%
	8		зрт%	5-11	45.5%
	25		FT%	7-8	87.5%
	26	2 nd	FG%	14-29	48.3%
	18		зрт%	4-12	33.3%
	24		FT%	7-9	77.8%
	-4	GM	FG%	27-57	47.4%
	14		зрт%	9-23	39.1%
	3		FT%	14-17	82.4%
	-2		Dead	Ball Rebo	unds: 4, 0
	1				
	1				



Official Basketball Box Score - Fin Morgan St. at Virginia ½7/23 John Paul Jones Arena, Charlott

Rec	ord: 4-1	11	. *	rginia vs Morgan :	state werr	o Dasi	Cibaii			Officials:	Roger A	yers, Clarence Armstrong, Adam Flore
	FG	3P	FT	Rebounds	Fouls	TP	ΔS	TO S	т	Blocks	±/-	Shooting By Period

			FG	3P	FT	Re	bou	ınds	Fo	Fouls		•	S TO ST Blocks				
NO.	Name	Min	M-A	M-A	M-A	OR	DR	TOT	PF	FD	TP	AS	10	51	BS	BA	+/-
13	Trent Edwards F	32:24	3-4	0-1	2-3	3	2	5	3	2	8	0	1	0	0	0	-21
24	Allen Udemadu F	25:14	0-1	0-0	0-0	1	5	6	1	1	0	0	6	0	0	1	-14
0	Kamron Hobbs G	36:39	5-11	2-4	1-2	1	1	2	1	1	13	1	3	1	0	0	-32
3	Rob Lawson G	37:43	4-16	2-2	4-6	1	3	4	1	3	14	4	3	0	0	6	-31
11	Amahrie Simpkins G	31:30	1-6	0-2	2-4	0	6	6	3	2	4	0	3	2	0	0	-37
21	Christian Oliver	25:00	2-5	1-2	0-0	1	3	4	0	0	5	0	2	1	2	0	-20
15	Marvin Brimage	11:30	0-1	0-1	0-0	0	2	2	1	0	0	0	0	0	0	0	-20
Tean	n					3	1	4			0		1				
Tota	ls		15-44	5-12	9-15	10	23	33	10	9	44	5	19	4	2	7	-35
												Т	echi	nical	Fou	ls::N	IONE

/-	1st FG%	6-23	26.1%
12	3PT%	1-3	33.3%
4	FT%	3-5	60%
2	2 nd FG%	9-21	42.9%
1	3PT%	4-9	44.4%
37	FT%	6-10	60%
02	GM FG%	15-44	34.1%
0	3PT%	5-12	41.7%
	FT%	9-15	60.0%
35	Dead	Ball Rebo	ounds: 3, 0

												16	CIIII	icai	roui	5IV	JIVE
Virgi	nia - 79	Re	cord: 10	-2													
			FG	3P	FT	Re	bou	nds	Fo	uls	ΤP	AS	то	ст	Blo	cks	+/-
NO.	Name	Min	M-A	M-A	M-A	OR	DR	TOT	PF	FD	11-	АЗ	10	31	BS	BA	+/-
2	Reece Beekman G	29:40	8-12	1-3	0-1	0	2	2	0	1	17	7	1	1	2	0	19
4	Andrew Rohde G	30:36	4-8	2-5	0-0	0	5	5	0	0	10	4	1	3	0	0	34
11	Isaac McKneely G	25:15	2-7	2-6	0-0	0	2	2	0	0	6	4	0	2	0	0	18
13	Ryan Dunn G	24:23	3-9	0-0	2-6	5	5	10	2	5	8	0	1	2	1	1	14
34	Jacob Groves G	14:36	3-6	3-4	1-2	1	0	1	2	1	10	0	0	2	0	0	5
0	Blake Buchanan	13:06	0-3	0-0	0-0	3	2	5	1	1	0	1	1	0	1	0	13
10	Taine Murray	16:27	1-4	1-4	0-0	0	1	1	1	0	3	2	0	1	0	0	14
35	Leon Bond III	18:42	4-9	0-0	2-2	2	5	7	1	1	10	2	0	1	1	1	22
22	Jordan Minor	11:49	3-5	0-0	0-0	2	0	2	0	1	6	1	1	1	0	0	18
12	Elijah Gertrude	12:52	2-3	0-0	0-0	1	0	1	2	0	4	1	0	0	2	0	8
24	Tristan How	01:17	1-1	0-0	0-0	0	0	0	0	0	2	0	0	0	0	0	5
42	Bryce Walker	01:17	1-1	1-1	0-0	0	0	0	0	0	3	0	0	0	0	0	5
Tear	n					3	0	3			0		0				
Tota	Is		32-68	10-23	5-11	17	22	39	9	10	79	22	5	13	7	2	35

Shooti	ng By Pe	riod
1 st FG%	18-34	52.9%
3PT%	5-11	45.5%
FT%	2-6	33.3%
2 nd FG%	14-34	41.2%
3PT%	5-12	41.7%
FT%	3-5	60%
GM FG%	32-68	47.1%
3PT%	10-23	43.5%
FT%	5-11	45.5%

							Tec	hnica	Fouls:
	MSU	UVA	Points from	MSU	UVA	Period	by De	ried C	ooring
		35 (2 nd 0:15)	Turnovers	6	22	renou	1st	2nd	TOT
Best Scoring Run	8(2 nd 17:46)	11(1st 0:48)	Paint	12	38		16	28	
Lead Changes		0	Second Chance	10	22	MSU	16	28	44
Times Tied		0	Fast Breaks	-1	4	UVA	43	36	79
Time with Lead	00:00	38:46	Bench	5	28	UVA	43	36	79

	UVA	MEM					
Biggest lead	0 (1st 20:00)	25 (2 nd 1:26)					
Best Scoring Run	8(1 st 13:41)	13(2 nd 8:54)					
Lead Changes	0						
Times Tied	0						
Time with Lead	00:00	39:34					

Points from	UVA	MEM
Turnovers	8	27
Paint	30	34
Second Chance	4	14
Fast Breaks	8	11
Rench	12	23

	rec	nnica	rouis:										
Period by Period Scoring													
	1st	2nd	TOT										
UVA	32	22	54										
мем	38	39	77										

GAME 13 - NOTRE DAME 76. VIRGINIA 54



Official Basketball Box Score - Final Utticial Basketball Box Score - Final
Virginia at Notre Dame
12/30/23 Purcell Pavilion at the Joyce Center, Notre Dame
2023-24 Men's Basketball

irgii	nia - 54		Re	cord: 10	-3 (1-1)												
				FG	3P	FT	Re	bou	nds	Fouls		ΤD	AS	то	СТ	Blo	cks	+/-
NO.	Name		Min	M-A	M-A	M-A	OR	DR	TOT	PF	FD	IP	AS	10	31	BS	BA	+/-
2	Reece Beekman	G	33:35	5-15	0-4	5-8	1	2	3	1	5	15	4	5	0	0	0	-20
4	Andrew Rohde	G	29:31	2-8	1-4	0-1	0	2	2	1	1	5	1	0	0	0	0	-18
11	Isaac McKneely	G	33:24	2-7	1-3	2-3	0	4	4	2	1	7	2	1	2	0	0	-25
13	Ryan Dunn	G	24:09	6-9	0-0	1-2	4	1	5	3	2	13	1	2	1	0	0	-13
34	Jacob Groves	G	18:13	2-3	0-0	0-0	0	1	1	3	0	4	0	0	1	0	0	-11
35	Leon Bond III		19:17	0-3	0-0	0-0	1	2	3	0	2	0	2	0	2	0	0	-8
0	Blake Buchanan		08:34	0-3	0-0	0-0	0	1	1	3	0	0	0	0	0	1	0	1
10	Taine Murray		14:06	1-1	0-0	0-2	1	0	1	1	1	2	0	0	0	0	0	-8
12	Elijah Gertrude		10:34	2-4	0-0	2-2	0	3	3	0	1	6	0	2	2	0	0	-4
22	Jordan Minor		08:37	1-2	0-0	0-0	2	0	2	0	1	2	0	1	0	0	1	-4
Tear	n						1	1	2			0		0				
Tota	ls			21-55	2-11	10-18	10	17	27	14	14	54	10	11	8	1	1	-22
													Te	echn	ical	Fou	ls::N	ONE

1	Shooti	ng By Pe	riod
L	1st FG%	9-25	36.0%
1	3PT%	1-6	16.7%
L	FT%	5-7	71.4%
ı	2 nd FG%	12-30	40.0%
	3PT%	1-5	20.0%
ı	FT%	5-11	45.5%
	GM FG%	21-55	38.2%
ı	3PT%	2-11	18.2%
	FT%	10-18	55.6%
ı	Dead	Ball Rebo	unds: 2, 0
L			

st FG% 16-23

3PT% FT% FG% 7-10 2-4 70.09

69.69

35.7% 30.8% 84.6% 51.0% 47.8% 10-28 3PT% 4-13 FT% 11-13 M FG% 26-51 3PT% 11-23

76.5% 13-17

Officials: Jamie Luckie, Ted Valentine, Isaac Barneti

													Te	chni	cal	Foul	s::NC	DNE
Notre	Dame - 76		Re	cord: 6-	7 (1-1)													
				FG	3P	FT	Re	bou	ınds	Fo	uls	ΤP	40	то	СТ	Blo	cks	+/-
NO.	Name		Min	M-A	M-A	M-A	OR	DR	TOT	PF	FD	11	AS	10	31	BS	ВА	+/-
0	Carey Booth	F	22:48	6-9	2-5	3-5	2	7	9	3	3	17	0	2	2	0	0	23
13	Tae Davis	F	12:56	1-1	0-0	0-0	2	3	5	0	1	2	1	1	1	0	0	1
14	Kebba Njie	F	30:36	3-5	0-0	4-4	2	4	6	3	3	10	1	1	0	1	0	23
3	Markus Burton	G	33:29	6-10	2-3	1-1	0	3	3	2	1	15	8	4	1	0	0	25
20	J.R. Konieczny	G	31:59	6-8	4-5	1-2	1	7	8	1	2	17	1	2	0	0	0	25
1	Julian Roper II		17:08	1-4	1-2	0-0	0	1	1	3	2	3	0	0	1	0	0	6
2	Logan Imes		13:48	0-2	0-1	2-2	0	1	1	0	1	2	0	0	1	0	0	14
11	Braeden Shrewsberry		17:04	1-4	1-4	2-3	0	0	0	1	1	5	1	1	2	0	0	6
25	Matt Zona		06:42	1-3	0-0	0-0	2	1	3	0	0	2	1	0	0	0	0	2
4	Alex Wade		02:42	0-0	0-0	0-0	0	0	0	0	0	0	1	1	0	0	0	-3
5	Raheem Braiton		02:42	0-0	0-0	0-0	0	0	0	0	0	0	0	0	0	0	0	-3
12	Tony Sanders Jr.		01:51	1-2	1-2	0-0	0	1	1	0	0	3	0	0	0	0	0	0
22	Thomas Crowe		02:42	0-1	0-0	0-0	0	0	0	1	0	0	0	0	0	0	1	-3
23	Zane Harbaugh		01:51	0-1	0-1	0-0	0	1	1	0	0	0	0	0	0	0	0	0
10	JT Kelly		00:51	0-0	0-0	0-0	0	0	0	0	0	0	0	0	0	0	0	-3

											Te	chni	cal	Foul	s::N	ONE
		26-51	11-23	13-17	10	30	40	14	14	76	14	14	8	1	1	22
					0	1	1			0		2				
	00:51	0-1	0-0	0-0	1	0	1	0	0	0	0	0	0	0	0	-3
	00:51	0-0	0-0	0-0	0	0	0	0	0	0	0	0	0	0	0	-3
	01:51	0-1	0-1	0-0	0	1	1	0	0	0	0	0	0	0	0	0
	02:42	0-1	0-0	0-0	0	0	0	1	0	0	0	0	0	0	1	-3
	01:51	1-2	1-2	0-0	0	1	1	0	0	3	0	0	0	0	0	0
	02:42	0-0	0-0	0-0	0	0	0	0	0	0	0	0	0	0	0	-3
	02:42	0-0	0-0	0-0	0	0	0	0	0	0	1	1	0	0	0	-3
	06:42	1-3	0-0	0-0	2	1	3	0	0	2	1	0	0	0	0	2
	17:04	1-4	1-4	2-3	0	0	0	1	1	5	1	1	2	0	0	6
	13:48	0-2	0-1	2-2	0	1	1	0	1	2	0	0	1	0	0	14
	17:08	1-4	1-2	0-0	0	1	1	3	2	3	0	0	1	0	0	6
G	31:59	6-8	4-5	1-2	1	7	8	1	2	17	1	2	0	0	0	25
G	33:29	6-10	2-3	1-1	0	3	3	2	1	15	8	4	1	0	0	25

	UVA	ND	Б
Biggest lead	0 (1 st 20:00)	28 (2 nd 1:43)	Ī
Best Scoring Run	9(2 nd 17:22)	13(1st 15:56)	Р
Lead Changes		0	S
Times Tied		0	F
Time with Lead	00:00	39:35	В

15 Thomas Hattan

Points from	UVA	ND	Р
Turnovers	12	10	
Paint	30	22	l F.
Second Chance	8	5	Ш'
Fast Breaks	6	3	
Bench	10	15	L

				160	mica	rouis
	UVA	ND	Period	by Pe	eriod S	coring
	12	10		1st	2nd	TOT
	30	22	UVA	24		
e	8	5	UVA	24	30	54
Ī	6	3	ND	41	35	76
	10	15	ND	41	33	/6

GAME 14 - VIRGINIA 77, LOUISVILLE 53



Official Basketball Box Score - Final Louisville at Virginia

01/03/24 John Paul Jones Arena, Charlottes Virginia vs Louisville Men's Basketball

Officials: Ron Groover, Paul Szelc, Lee Cassell

ouis	ville - 53		Re	cord: 5-	B (0-2)													
				FG	3P	FT	Re	bou	ınds	Fo	uls	TP	40	то	СТ	Blo	cks	+/-
NO.	Name		Min	M-A	M-A	M-A	OR	DR	TOT	PF	FD	IP	AS	10	31	BS	BA	+/-
0	Mike James	F	29:12	4-10	0-4	3-4	0	4	4	4	2	11	2	2	0	0	1	-14
5	Brandon Huntley-Hatfield	F	33:02	3-6	0-1	3-4	1	4	5	2	7	9	2	1	0	1	2	-13
13	Danilo Jovanovich	F	24:44	2-5	0-2	0-0	3	1	4	1	0	4	2	0	1	0	1	-17
4	Ty-Laur Johnson	G	25:56	2-5	0-2	2-3	1	2	3	2	4	6	1	4	0	1	0	-20
55	Skyy Clark	G	34:34	3-8	2-6	0-0	0	5	5	1	1	8	2	1	0	0	0	-19
1	Curtis Williams		26:04	5-12	4-10	0-0	0	0	0	0	0	14	0	0	0	0	0	-14
10	Kaleb Glenn		16:35	0-1	0-0	0-0	0	3	3	0	0	0	0	0	1	0	0	-11
23	Alexander Payne		04:00	0-0	0-0	0-0	0	2	2	0	0	0	0	0	0	0	0	-6
15	Hercy Miller		03:53	0-0	0-0	1-2	0	0	0	1	1	1	1	0	0	0	0	-5
33	Aidan McCool		02:00	0-0	0-0	0-0	0	0	0	0	0	0	0	0	0	0	0	-1
Tean	n						0	1	1			0		0				
Tota	ls			19-47	6-25	9-13	5	22	27	11	15	53	10	8	2	2	4	-24

	Shooti	ng By Pe	eriod
1 st	FG%	9-22	40.9%
	3PT%	2-13	15.4%
	FT%	2-3	66.7%
2 ^{nc}	FG%	10-25	40.0%
	3PT%	4-12	33.3%
	FT%	7-10	70%
GM	IFG%	19-47	40.4%
	3PT%	6-25	24.0%
Ш	FT%	9-13	69.2%
	Dead	Ball Rebo	unds: 2, 0

Virgi	nia - 77	Re	cord: 11	-3 (2-1)													
			FG	3P	FT	Re	bοι	ınds	Fo	uls	ΤP	۸۵	то	ст	Blo	cks	+/-
NO.	Name	Min	M-A	M-A	M-A	OR	DR	TOT	PF	FD	11-	AS	10	31	BS	BA	+/-
2	Reece Beekman G	30:46	4-7	1-3	2-3	0	1	1	1	3	11	8	2	3	0	0	16
4	Andrew Rohde G	30:33	3-9	2-6	0-0	0	2	2	2	1	8	2	0	0	0	1	27
11	Isaac McKneely G	19:25	7-11	4-7	0-0	0	2	2	4	0	18	2	0	0	0	0	20
13	Ryan Dunn G	31:02	7-8	0-0	1-3	2	8	10	1	4	15	1	1	1	3	0	24
34	Jacob Groves G	33:43	2-8	1-5	2-2	3	6	9	3	1	7	1	0	0	0	0	18
0	Blake Buchanan	19:14	2-5	0-0	2-2	1	4	5	3	2	6	1	0	0	1	1	7
10	Taine Murray	18:15	5-6	2-3	0-0	0	0	0	0	0	12	2	0	1	0	0	7
12	Elijah Gertrude	07:06	0-3	0-2	0-0	0	0	0	1	0	0	1	0	0	0	0	-2
35	Leon Bond III	07:56	0-1	0-0	0-0	3	1	4	0	0	0	2	0	1	0	0	2
22	Jordan Minor	02:00	0-0	0-0	0-0	0	0	0	0	0	0	0	0	0	0	0	1
Tear	n					0	1	1			0		0				
Tota	ls		30-58	10-26	7-10	9	25	34	15	11	77	20	3	6	4	2	24

27	FT%	0-2	0%
20	2 nd FG%	14-27	51.9%
24	3PT%	5-14	35.7%
18	FT%	7-8	87.5%
7	GM FG%	30-58	51.7%
7	3PT%	10-26	38.5%
-2	FT%	7-10	70.0%
2	Dead	Ball Rebo	ounds: 0, 0
1			

Shooting By Period st FG%

3PT% 5-12

16-31

	0010110112
y Period Sco	oring

	LOU	UVA	
			Points fr
		24 (2 nd 6:02)	Turnove
Best Scoring Run	5(2 nd 5:19)	9(1 st 0:41)	Paint
Lead Changes		1	Second
Times Tied		2	Fast Bre
Time with Lead	01:30	36:22	Bench
Lead Changes Times Tied	, , ,	1	Second Fast Bi

from	LOU	UVA	Period	bv Pe	eriod S	corina
ers	5	11		1st	2nd	TOT
	22	30	LOU	22	31	53
d Chance	4	10	LOU	~~	31	33
reaks	5	2	UVA	37	40	77
	15	18	UVA	3/	40	//

GAME 15 - NC STATE 76, VIRGINIA 60



Official Basketball Box Score - Final Virginia at NC State

Virgi	nia - 60	Re	cord: 11	-4 (2-2))												
			FG	3P	FT	Re	bou	nds	Fo	uls	ΤP	40	то	ет	Blo	cks	+/-
NO.	Name	Min	M-A	M-A	M-A	OR	DR	TOT	PF	FD	11-	АЗ	10	31	BS	BA	+/-
0	Blake Buchanan F	23:24	2-3	0-0	0-2	1	4	5	2	2	4	0	0	1	0	0	-4
2	Reece Beekman G	33:04	4-7	0-0	4-4	0	2	2	2	3	12	10	1	1	0	1	-13
4	Andrew Rohde G	30:59	1-6	0-3	0-0	0	3	3	0	0	2	2	3	0	0	0	-13
11	Isaac McKneely G	31:54	6-13	4-7	2-2	0	3	3	2	1	18	0	3	2	0	0	-28
13	Ryan Dunn G	32:11	7-9	1-2	1-3	2	5	7	3	2	16	1	1	1	1	0	-12
34	Jacob Groves	12:00	1-6	0-2	0-0	0	1	1	0	0	2	0	0	0	0	0	-12
10	Taine Murray	17:47	0-2	0-0	0-0	1	3	4	0	0	0	1	0	1	0	0	0
35	Leon Bond III	03:38	0-3	0-0	0-0	0	0	0	1	0	0	0	0	0	0	0	-7
12	Elijah Gertrude	07:32	0-2	0-1	0-0	0	1	1	1	0	0	0	0	0	1	1	5
22	Jordan Minor	07:31	2-2	0-0	2-2	1	2	3	0	1	6	0	0	0	0	0	4
Tear	n					0	2	2			0		0				
Tota	ls		23-53	5-15	9-13	5	26	31	11	9	60	14	8	6	2	2	-16

-			
-	1 st FG%	11-27	40.7%
1	3PT%	1-8	12.5%
3	FT%	5-7	71.4%
3	2 nd FG%	12-26	46.2%
8	3PT%	4-7	57.1%
2	FT%	4-6	66.7%
2	GM FG%	23-53	43.4%
)	3PT%	5-15	33.3%
7	FT%	9-13	69.2%
,	Dead	Ball Reb	ounds: 2, 0

			Technical Fouls::NONE																		
cs	State - 76	Re	cord: 11	1-3 (3-0)																	
			FG	3P	FT	Re	bou	ınds	Fo	uls	TP	AS	то	ст	Blo	cks	+/-		Shootii	ng By Pe	riod
10	. Name	Min	M-A	M-A	M-A	OR	DR	TOT	PF	FD	11-	AS	10	31	BS	BA	+/-	1 st	FG%	15-30	50.0
30	D.J. Burns Jr. F	21:58	3-6	0-0	0-1	0	2	2	2	1	6	4	1	1	0	0	15		3PT%	5-15	33.3
0	DJ Horne G	31:33	5-11	2-7	2-2	0	6	6	3	1	14	3	0	2	0	0	15		FT%	0-2	0
1	Jayden Taylor G	31:57	4-9	2-5	5-5	0	1	1	0	3	15	0	2	0	1	1	11	2 ^{ne}	FG%	13-27	48.1
11	Dennis Parker, Jr. G	24:00	5-8	3-5	2-2	1	3	4	1	3	15	0	2	1	0	0	11		3PT%	5-13	38.5
14	Casey Morsell G	32:54	2-9	1-7	0-0	0	2	2	0	1	5	2	1	1	0	1	12		FT%	10-10	100
12	Michael O'Connell	26:56	2-5	1-2	1-2	0	3	3	1	2	6	5	0	0	0	0	11	GN	IFG%	28-57	49.1
34	Ben Middlebrooks	18:03	4-4	0-0	0-0	1	6	7	2	0	8	0	0	0	1	0	1		3PT%	10-28	35.7
23	Mohamed Diarra	02:37	0-1	0-0	0-0	1	2	3	0	0	0	0	0	0	0	0	1		FT%	10-12	83.3
3	MJ Rice	10:03	3-4	1-2	0-0	2	2	4	0	0	7	0	0	1	0	0	3		Dead	Ball Rebo	unds: 0
						0	0	0			0		0								

	3P	FT	Re	bou	nds	Fo	uls	TP	۸.	то	ст	Blo	cks	+/-		Shootii	ng By Pe	riod
	M-A	M-A	OR	DR	TOT	PF	FD	11-	AS	10	31	BS	BA	+/-	1 st	FG%	15-30	50.0%
	0-0	0-1	0	2	2	2	1	6	4	1	1	0	0	15		3PT%	5-15	33.3%
	2-7	2-2	0	6	6	3	1	14	3	0	2	0	0	15		FT%	0-2	0%
	2-5	5-5	0	1	1	0	3	15	0	2	0	1	1	11	2 nd	FG%	13-27	48.1%
	3-5	2-2	1	3	4	1	3	15	0	2	1	0	0	11		3PT%	5-13	38.5%
	1-7	0-0	0	2	2	0	1	5	2	1	1	0	1	12		FT%	10-10	100%
	1-2	1-2	0	3	3	1	2	6	5	0	0	0	0	11	GM	FG%	28-57	49.1%
	0-0	0-0	1	6	7	2	0	8	0	0	0	1	0	1		3PT%	10-28	35.7%
	0-0	0-0	1	2	3	0	0	0	0	0	0	0	0	1		FT%	10-12	83.3%
	1-2	0-0	2	2	4	0	0	7	0	0	1	0	0	3		Dead	Ball Rebo	unds: 0, 0
			0	0	0			0		0								
•	10-28	10-12	5	27	32	9	11	76	14	6	6	2	2	16				

	UVA	ST	Ī
Biggest lead	6 (1st 9:54)	21 (2 nd 11:49)	f
Best Scoring Run	7(2 nd 3:40)	8(1st 2:16)	F
Lead Changes		5	5
Times Tied		2	F
Time with Lead	10:31	27:17	E

					10	ciiiica	i i ouis
Points from	UVA	ST	Ħ	Period	by P	eriod S	coring
Turnovers	3	9	Ιİ		1st	2nd	TOT
Paint	34	30	li				
Second Chance	6	9	İΙ	UVA	28	32	60
Fast Breaks	2	7	Ħ	ST	35	41	76
Bench	8	21	İΙ	SI	35	41	76

GAME 16 - WAKE FOREST 66, VIRGINIA 47



Official Basketball Box Score - Fina Virginia at Wake Forest

Virgi	nia - 47		Re	cord: 11	-5 (2-3)												
				FG	3P	FT	Re	bou	nds	Fo	uls	TP	AS	Τ0	от.	Blo	cks	
NO.	Name		Min	M-A	M-A	M-A	OR	DR	TOT	PF	FD	IP	AS	10	31	BS	BA	+/-
22	Jordan Minor	Т	22:18	3-8	0-0	3-5	1	4	5	2	4	9	0	1	1	1	1	-14
2	Reece Beekman	G	30:25	3-12	2-5	2-2	0	2	2	3	4	10	4	1	1	0	1	-5
11	Isaac McKneely	G	35:43	2-10	0-2	4-4	0	5	5	2	3	8	0	0	0	0	1	-25
13	Ryan Dunn	G	23:02	1-4	0-0	2-2	0	1	1	0	2	4	0	1	3	1	1	-11
34	Jacob Groves	G	17:25	1-4	1-1	0-0	2	2	4	3	0	3	1	1	0	0	1	-14
0	Blake Buchanan		07:57	0-3	0-0	0-0	0	1	1	0	0	0	0	0	0	1	0	-3
4	Andrew Rohde		30:41	3-7	0-3	0-0	0	1	1	2	0	6	2	1	1	0	2	-14
10	Taine Murray		09:11	1-1	1-1	0-0	0	1	1	1	0	3	1	0	0	0	0	-5
35	Leon Bond III		20:52	2-7	0-0	0-2	2	2	4	2	2	4	0	1	1	0	1	-3
12	Elijah Gertrude		02:26	0-1	0-0	0-0	0	0	0	0	0	0	1	1	0	0	0	-1
Tear	n					2	1	3			0		0					
Tota	ls		16-57	4-12	11-15	7	20	27	15	15	47	9	7	7	3	8	-19	

	_	_			_	-					
ıls	TP	ΔS	то	ST		cks	+/-			ng By Pe	
FD				-	BS	BA		1 st	FG%	8-24	33.3%
4	9	0	1	1	1	1	-14		3PT%	1-4	25.0%
4	10	4	1	1	0	1	-5		FT%	4-8	50%
3	8	0	0	0	0	1	-25	2 nd	FG%	8-33	24.2%
2	4	0	1	3	1	1	-11		3PT%	3-8	37.5%
0	3	1	1	0	0	1	-14		FT%	7-7	100%
0	0	0	0	0	1	0	-3	GM	FG%	16-57	28.1%
0	6	2	1	1	0	2	-14	1	зрт%	4-12	33.3%
0	3	1	0	0	0	0	-5	1	FT%	11-15	73.3%
2	4	0	1	1	0	1	-3	_	Dead	Ball Rebo	unds: 3, 0
0	0	1	1	0	0	0	-1				
			0								
_	0		U				- 1				
15	47	9	7	7	3	8	-19				
		-	7		-	_	-19 ONE				
	47	Т	7 echn	ical	Fou	_	ONE		Shooti	ng By Pe	eriod
15		Т	7		Fou	ls::N		1 st		ng By Pe	
15 Is	47	Т	7 echn	ical	Fou	ls::N	ONE	1 st			45.8%
15 Ils	47 TP	AS	7 echn	ical	Blo BS	ls::N	ONE	1 st	FG%	11-24	45.8% 45.5%
15 Ils FD	47 TP	AS 0	7 echn TO	ST 0	Blo BS	ls::N ocks BA	+/- 24		FG% 3PT%	11-24 5-11	45.8% 45.5%
15 Ils FD 3	47 TP 12 9	AS 0 1	7 echn TO 3 5	ST 0 0	Blo BS 1 5	Is::N DCKS BA 1	+/- 24 18	2 nd	FG% 3PT% FT%	11-24 5-11 0-0	45.8% 45.5% 0% 53.8%
15 Ils FD 3 1 6	47 TP 12 9 14	AS 0 1 7	7 echn 3 5 2	ST 0 0 2	Blo BS 1 5 0	Is::N	+/- 24 18	2 nd	FG% 3PT% FT% FG%	11-24 5-11 0-0 14-26	45.8% 45.5% 0% 53.8% 50.0%
15 Is FD 3 1 6 3	47 TP 12 9 14 7	0 1 7 2	7 echn 3 5 2 2	ST 0 0 2	Blo BS 1 5 0	DCKS BA 1 1 1	+/- 24 18 16 22	2 nd	FG% 3PT% FT% FG% 3PT%	11-24 5-11 0-0 14-26 5-10	45.8% 45.5% 0% 53.8% 50.0% 85.7%
15 Is FD 3 1 6 3 1	12 9 14 7 21	0 1 7 2	7 echn 3 5 2 2	ST 0 0 2 0 1	BIG BS 1 5 0 1	1 1 1 0 0	+/- 24 18 16 22 21	2 nd	FG% 3PT% FT% FG% 3PT% FT%	11-24 5-11 0-0 14-26 5-10 6-7	45.8% 45.5% 0% 53.8% 50.0% 85.7% 50.0%
15 15 3 1 6 3 1	12 9 14 7 21 0	0 1 7 2 2	7 echn 3 5 2 2 1 2	ST 0 0 2 0 1 0	BIG BS 1 5 0 1 1 0	1 1 0 0 0	+/- 24 18 16 22 21 0	2 nd	FG% 3PT% FT% FG% 3PT% FT% FG%	11-24 5-11 0-0 14-26 5-10 6-7 25-50	45.8% 45.5% 0% 53.8% 50.0% 85.7% 50.0% 47.6%
15 SFD 3 1 6 3 1 1 0	12 9 14 7 21 0 3	7 2 2 0 1	7 echn 3 5 2 1 2	ST 0 0 2 0 1 0 1	BIC BS 1 5 0 1 1 0 0	DCKS BA 1 1 1 0 0 0	+/- 24 18 16 22 21 0	2 nd	FG% 3PT% FG% 3PT% FT% FG% 3PT% FG% 3PT% FG%	11-24 5-11 0-0 14-26 5-10 6-7 25-50 10-21 6-7	45.8% 45.5% 0% 53.8% 50.0% 85.7% 50.0% 47.6% 85.7%
15 SFD 3 1 6 3 1 1 0	12 9 14 7 21 0 3 0	7 2 2 0 1	7 echn 3 5 2 1 2 1 0	ST 0 0 2 0 1 0 1	BIC BS 1 5 0 1 1 0 0	DCKS BA 1 1 1 0 0 0	+/- 24 18 16 22 21 0	2 nd	FG% 3PT% FG% 3PT% FT% FG% 3PT% FG% 3PT% FG%	11-24 5-11 0-0 14-26 5-10 6-7 25-50 10-21 6-7	45.8% 45.5% 0% 53.8% 50.0% 85.7% 50.0% 47.6% 85.7%
15 FD 3 1 6 3 1 1 0	12 9 14 7 21 0 3 0	AS 0 1 7 2 2 0 1 0 13	7 TO 3 5 2 2 1 0 1	ST 0 0 2 0 1 0 1 0 4	Blc BS 1 5 0 1 1 0 0 0 0	1 1 1 0 0 0 0 0 0 0 3	+/- 24 18 16 22 21 0 -2 -4	2 nd	FG% 3PT% FG% 3PT% FT% FG% 3PT% FG% 3PT% FG%	11-24 5-11 0-0 14-26 5-10 6-7 25-50 10-21 6-7	45.8% 45.5% 0%

Wake	Forest - 66			nec			2-4 (4-1)							
					FG	i	3P	FT	Re	bou	nds	Fo	uls	т
NO.	Name			Min	M-A	L	M-A	M-A	OR	DR	TOT	PF	FD	Ι.
11	Andrew Carr		F	34:15	4-9)	1-2	3-4	2	10	12	3	3	1:
4	Efton Reid		С	32:15	4-6	;	1-1	0-0	1	7	8	3	1	9
0	Kevin Miller		G	37:56	5-1	0	1-3	3-3	0	0	0	3	6	1.
2	Cameron Hild	reth	G	35:11	3-1	1	1-6	0-0	0	4	4	4	3	7
23	Hunter Sallis		G	34:57	8-1	3	5-8	0-0	1	8	9	1	1	2
25	Zach Keller			11:08	0-0)	0-0	0-0	1	3	4	1	1	(
20	Parker Friedri	chsen		11:56	1-1		1-1	0-0	0	1	1	0	0	3
1	Marqus Mario	in		02:22	0-0)	0-0	0-0	0	0	0	0	0	(
Team	1						•		0	2	2			(
Total	s				25-5	6	10-21	6-7	5	35	40	15	15	6
		UVA	Г	WAK	E					_	_			
Bigge	est lead	0 (1 st 20:00)	10	(ond o	.26)		Points 1			-	_	/AKE	4 6	Pei
		,	_		/-		Turnov	ers		16	_	5	4 L	
	Scoring Run	-()	-	(2 nd 17	:31)		Paint			10		28	41	u
	Changes		0				Second					5	ЦL	_
Time	s Tied		1				Fast Br	eaks		4		4	Ш	w
Time	with Lead	00:00		37:01			Bench			13	2	3		w

				ecnr	iicai F	ouis::r
	UVA	WAKE	Period b	y Per	iod S	coring
	16	5		1st	2nd	TOT
	10	28		21		
е	5	5	UVA	21	26	47
	4	4	WAKE	07	39	66
	13	3	WAKE	21	39	66

GAME 17 - VIRGINIA 65, VIRGINIA TECH 57

NC44

Official Basketball Box Score - Final Virginia Tech at Virginia

Virginia Tecn at vnym...
01/1724 John Pau Jose Arena, Charlottesville
11/1724 John Pau Jose Arena, Charlottesville
Virginia vs Virginia Tech Meris Basketball Commonwealth Clash
Officials: Bill Covington, Jr., Brian O'Connell, Tony Henderson

Period by Period Scoring

1st 2nd TOT

VAT 18 39 57

9	ia Tech - 57	_		cord: 10		_	_			_		_	_	_	_	_		_
				FG	3P	FT	Re	bou	ınds	Fo	uls	ТР	۸.	то	ет	Blo	cks	+/-
NO.	Name		Min	M-A	M-A	M-A	OR	DR	TOT	PF	FD	11-	AS	10	31	BS	BA	+/-
31	Robbie Beran	Ŧ	18:39	4-7	2-4	0-0	0	6	6	4	1	10	0	2	0	1	0	-3
15	Lynn Kidd	С	16:13	1-3	0-0	0-0	0	2	2	0	0	2	2	1	0	0	0	-8
0	Hunter Cattoor	G	38:23	5-10	2-5	0-0	0	4	4	4	3	12	3	1	2	0	0	-6
2	MJ Collins	G	33:59	1-3	1-3	0-0	0	1	1	2	0	3	2	0	1	0	0	-3
3	Sean Pedulla	G	32:47	6-16	4-9	2-2	1	5	6	2	2	18	5	7	0	0	2	-4
4	Mekhi Long		08:39	1-3	0-1	0-0	0	2	2	0	0	2	0	0	0	0	0	-3
23	Tyler Nickel		23:57	2-8	2-7	2-2	0	4	4	0	2	8	1	3	0	0	0	-6
34	Mylyjael Poteat		20:10	1-3	0-0	0-0	3	2	5	2	3	2	1	1	0	0	0	-3
10	Brandon Rechsteiner		07:13	0-1	0-1	0-0	0	2	2	0	0	0	0	0	0	0	0	-4
Tean	n						0	0	0			0		0				
Γota	ls			21-54	11-30	4-4	4	28	32	14	11	57	14	15	3	1	2	-8

	Shootii	ng By P	eriod
+/-	1st FG%	6-22	27.3%
-3	3PT%	4-12	33.3%
-8	FT%	2-2	100%
-6	and FG%	15-32	46.9%
-3	3PT%	7-18	38.9%
-4	FT%	2-2	100%
-3	GM FG%	21-54	38.9%
-6	3PT%	11-30	36.7%
-3	FT%	4-4	100.0%
-4	Dead	Ball Reb	ounds: 0, 0

Technical Fouls::NONE																	
Virgi	nia - 65	Re	cord: 12	!-5 (3-3)												
			FG	3P	FT	Re	bou	ınds	Fo	uls	TP	AS	Τ0	СТ	Blo	cks	+/-
NO.	Name	Min	M-A	M-A	M-A	OR	DR	TOT	PF	FD	11-	AS	10	31	BS	BA	+/-
22	Jordan Minor	26:29	5-8	0-0	6-8	2	3	5	3	4	16	2	1	2	0	1	4
2	Reece Beekman C	37:48	6-13	2-3	2-3	0	4	4	0	3	16	4	4	4	0	0	3
4	Andrew Rohde C	24:59	0-4	0-3	0-0	0	2	2	1	1	0	3	0	1	0	0	6
11	Isaac McKneely C	34:21	3-8	0-2	2-2	0	2	2	1	1	8	3	1	1	0	0	7
13	Ryan Dunn (25:46	3-4	0-0	0-0	1	6	7	2	2	6	0	1	1	1	0	3
1	Dante Harris	16:57	2-5	0-2	1-3	0	2	2	3	2	5	5	0	1	1	0	5
0	Blake Buchanan	11:22	4-5	0-0	0-0	1	2	3	0	1	8	1	0	0	0	0	7
34	Jacob Groves	14:49	2-5	2-4	0-0	1	2	3	1	0	6	0	0	0	0	0	2
35	Leon Bond III	04:54	0-1	0-0	0-0	0	1	1	0	0	0	0	0	0	0	0	6
10	Taine Murray	02:34	0-1	0-0	0-0	0	0	0	0	0	0	0	0	0	0	0	-3
Tear	n					0	4	4			0		0				
Tota	ls		25-54	4-14	11-16	5	28	33	11	14	65	18	7	10	2	1	8
														11	Eard	ah.l	ONIE

 Points from
 VAT
 UVA

 Turnovers
 6
 6

 Paint
 20
 36

 Second Chance
 6
 8

 Fast Breaks
 17
 4

 Bench
 12
 19

Bench

VAT UVA

4 (1st 18:34) 13 (2nd 16:25)

Best Scoring Run 8(2nd 13:34) 9(2nd 16:25)

Time with Lead 05:48 31:41

Lead Changes Times Tied

/-	Shootii	ng By Pe	riod
	1st FG%	10-30	33.3%
ŀ	3PT%	4-10	40.0%
3	FT%	1-2	50%
ò	2 nd FG%	15-24	62.5%
,	3PT%	0-4	0.0%
3	FT%	10-14	71.4%
,	GM FG%	25-54	46.3%
,	3PT%	4-14	28.6%
2	FT%	11-16	68.8%
ò	Dead	Ball Rebo	unds: 1, 1
3			

4	3F176	4-10	40.07
3	FT%	1-2	50%
6	2 nd FG%	15-24	62.5%
7	3PT%	0-4	0.0%
3	FT%	10-14	71.4%
5	GM FG%	25-54	46.3%
7	3PT%	4-14	28.6%
2	FT%	11-16	68.8%
6	Dead	Ball Rebo	ounds: 1,
-3			

GAME 18 - VIRGINIA 75, GEORGIA TECH 66



Official Basketball Box Score - Final Virginia at Georgia Tech 01/20/24 McCamish Pavilion, Atlanta 2023-24 Men's Basketball

Officials: Bert Smith, Raymie Styons, Jeff Pon

Virgi	nia - 75	Re	cord: 13	-5 (4-3)													
			FG	3P	FT	Re	bou	ınds	Fo	uls	TP	46	то	СТ	Blo	cks	+/-
NO.	Name	Min	M-A	M-A	M-A	OR	DR	TOT	PF	FD	IP	AS	10	31	BS	BA	+/-
22	Jordan Minor	F 24:07	4-5	0-0	3-6	1	1	2	4	3	11	0	1	1	0	0	4
2	Reece Beekman	33:27	7-16	2-6	3-3	0	6	6	1	5	19	11	3	2	0	0	13
4	Andrew Rohde	31:05	2-6	1-3	0-0	0	0	0	2	0	5	4	0	1	0	1	8
11	Isaac McKneely	37:30	7-13	6-9	0-0	0	5	5	1	2	20	1	2	0	0	0	10
13	Ryan Dunn	32:11	4-4	1-1	0-2	5	5	10	2	2	9	2	1	0	3	0	15
0	Blake Buchanan	05:35	0-1	0-0	0-0	0	1	1	0	0	0	0	0	0	0	0	-5
1	Dante Harris	10:48	2-6	0-2	0-0	0	1	1	0	1	4	0	0	0	0	0	-6
34	Jacob Groves	12:56	2-5	1-2	0-0	1	0	1	2	0	5	0	1	0	0	1	-4
35	Leon Bond III	09:27	0-1	0-0	0-0	0	0	0	2	0	0	1	0	0	0	0	3
10	Taine Murray	02:54	1-1	0-0	0-0	0	0	0	0	0	2	0	0	0	0	0	7
Tear	n			•		2	1	3			0		1				
Tota	ls	29-58	11-23	6-11	9	20	29	14	13	75	19	9	4	3	2	9	
												т.		laal	Eaul	loNi	ONIE

+/-		Shooti	ng By Pe	eriod
	1 st	FG%	13-26	50.0%
4		3PT%	5-9	55.6%
13		FT%	2-4	50%
8	2 nd	FG%	16-32	50.0%
10		3PT%	6-14	42.9%
15		FT%	4-7	57.1%
-5	GN	IFG%	29-58	50.0%
-6		3PT%	11-23	47.8%
-4		FT%	6-11	54.5%
3		Dead	Ball Rebo	unds: 3, 1
7				

11-25 3PT% FT% d FG%

12-26 3PT% 4-15 FT% 9-11 M FG% 23-51 3PT% 9-27

41.7% 5-12 2-4

46.2% 26.7% 81.8% 45.1% 33.3%

_							_			_							-	
				FG	3P	FT	Re	bou	ınds	Fo	uls	TP	45	то	ст	Blo	cks	+/-
NO.	Name		Min	M-A	M-A	M-A	OR	DR	TOT	PF	FD		70		٠.	BS	BA	Τ/-
11	Baye Ndongo	Т	28:19	6-7	0-0	3-4	1	4	5	3	2	15	0	3	1	2	1	-10
10	Ebenezer Dowuona	С	07:12	0-0	0-0	0-0	0	0	0	0	0	0	0	0	0	0	0	2
2	Naithan George	G	33:09	4-8	1-4	6-6	0	1	1	3	4	15	9	3	0	0	0	1
13	Miles Kelly	G	30:09	3-11	2-7	0-0	0	5	5	3	0	8	1	2	1	0	1	-17
14	Kowacie Reeves	G	30:24	2-7	2-6	0-0	1	2	3	1	0	6	0	3	1	0	1	-15
1	Kyle Sturdivant		23:37	3-9	2-6	0-0	1	3	4	2	1	8	0	0	1	0	0	1
12	Tyzhaun Claude		22:37	2-2	0-0	2-3	3	1	4	1	2	6	1	1	0	0	0	-7
3	Dallan "Deebo" Coleman		12:58	2-5	1-2	0-2	1	1	2	0	3	5	0	1	0	0	0	4
5	Tafara Gapare		09:28	1-2	1-2	0-0	0	1	1	0	2	3	1	0	0	0	0	-3
23	Ibrahima Sacko		02:07	0-0	0-0	0-0	0	1	1	0	0	0	0	0	0	0	0	-1
Tear	n				-		1	2	3			0		0				•
Tota	ls			23-51	9-27	11-15	8	21	29	13	14	66	12	13	4	2	3	-9

	UVA	GaTech	Delete form	111/4	O-T				
Biggest lead	re cond = res	et a m .		UVA	GaTech	Period by	Per	iod So	coring
	15 (2 nd 7:45)	, ,	Turnovers	21	9		1st	2nd	TOT
Best Scoring Run	17(2 nd 18:10)	9(2 nd 1:39)	Paint	34	18				
Lead Changes	1		Second Chance	11	6	UVA	33	42	75
Times Tied	1		Fast Breaks	9	4	GaTech	29	37	66
Time with Lead	20:34	17:31	Bench	11	22	Garecn	29	3/	ьь

GAME 19 - VIRGINIA 59, NC STATE 53 OT



Official Basketball Box Score - Final NC State at Virginia

NC St	ate - 53	6 (5-3)															
			FG	3P	FT	Re	bou	nds	Fo	uls	TP	40	то	СТ	Blo	cks	+/-
NO.	Name	Min	M-A	M-A	M-A	OR	DR	TOT	PF	FD	11-	АЗ	10	31	BS	BA	+/-
30	D.J. Burns Jr. F	27:20	5-12	0-0	1-2	1	2	3	2	1	11	1	2	2	2	1	2
0	DJ Horne G	29:48	3-12	3-7	0-0	0	2	2	3	2	9	2	2	1	1	0	3
1	Jayden Taylor G	40:16	2-6	0-1	0-0	1	3	4	2	0	4	1	0	0	2	0	-12
11	Dennis Parker, Jr. G	19:07	0-2	0-1	0-0	1	3	4	1	0	0	0	2	1	0	0	-5
14	Casey Morsell G	32:15	5-14	1-3	2-2	0	2	2	3	2	13	2	2	3	1	2	8
12	Michael O'Connell	28:12	4-6	0-1	2-2	1	3	4	2	2	10	1	0	1	1	0	-8
23	Mohamed Diarra	20:00	2-4	0-0	0-0	0	8	8	1	0	4	0	0	1	0	2	0
34	Ben Middlebrooks	17:40	1-4	0-0	0-0	2	1	3	2	1	2	0	0	0	0	2	-8
10	Breon Pass	02:42	0-1	0-1	0-0	0	0	0	0	0	0	0	0	0	0	0	-5
2	Kam Woods	04:57	0-1	0-0	0-0	0	0	0	0	0	0	0	0	0	0	1	-10
4	LJ Thomas	02:43	0-1	0-0	0-0	0	1	1	0	0	0	0	0	1	0	1	5
Tear	n				1	0	1			0		1					
Tota	ls		22-63	4-14	5-6	7	25	32	16	8	53	7	9	10	7	9	-6

+/-	151	FG%	6-24	25.0%
2		3PT%	0-3	0.0%
3		FT%	3-4	75%
-12	2 ⁿ	d FG%	14-30	46.7%
-5		3PT%	2-6	33.3%
8		FT%	2-2	100%
-8	:0	TFG%	2-9	22.2%
0		3PT%	2-5	40.0%
-8		FT%	0-0	0%
-5	GI	/IFG%	22-63	34.9%
-10		3PT%	4-14	28.6%
5		FT%	5-6	83.3%
		Dead	Ball Rebo	unds: 1, 0

												т	echi	nical	Fou	ls::N	ONE		
rgi	nia - 59	Re	cord: 14	-5 (5-3))														
			FG	3P	FT	Re	bou	nds	Fo	uls	TP	40	то	ОТ.	Blo	cks		ıſ	Ī
Ю.	Name	Min	M-A	M-A	M-A	OR	DR	TOT	PF	FD	IP	AS	10	51	BS	BA	+/-	Н	15
22	Jordan Minor F	30:22	5-9	0-0	0-2	6	3	9	2	1	10	0	1	1	1	1	1	ıI	
2	Reece Beekman G	39:46	4-12	0-1	3-5	2	2	4	1	7	11	6	3	3	1	2	12	П	
4	Andrew Rohde G	11:55	0-2	0-2	0-0	0	1	1	1	1	0	0	2	0	0	0	-5	ılı	2 ⁿ
11	Isaac McKneely G	41:57	4-16	2-9	0-0	0	2	2	1	1	10	2	3	0	0	2	5	П	
13	Ryan Dunn G	35:30	6-10	0-1	1-2	4	8	12	0	1	13	1	1	0	6	0	14	Н	
0	Blake Buchanan	14:07	2-5	0-0	0-0	3	5	8	1	2	4	0	0	0	1	1	4	Ш	:0
1	Dante Harris	19:30	0-5	0-1	0-0	0	3	3	2	1	0	2	1	0	0	1	-11	П	
34	Jacob Groves	09:57	0-1	0-1	0-0	0	1	1	0	0	0	1	0	0	0	0	-8	ıI	
35	Leon Bond III	03:19	0-1	0-0	0-0	0	2	2	0	0	0	0	2	0	0	0	-1	ı	GI
10	Taine Murray	18:37	3-4	2-2	3-4	0	2	2	0	2	11	1	0	0	0	0	19	Н	
eai	m					5	5	10			0		2					ıL	
ota	nis		24-65	4-17	7-13	20	34	54	8	16	59	13	15	4	9	7	6	_	

(5-3)	,															
3P	FT	Re	bou	ınds	Fo	uls	TP	40	то	ST	Blo	cks	+/-	Sho	oting By P	eriod
I-A	M-A	OR	DR	TOT	PF	FD	IP	AS	10	51	BS	BA	+/-	1 st FG	6 12-34	35.3%
1-0	0-2	6	3	9	2	1	10	0	1	1	1	1	1	3PT	% 2-11	18.2%
)-1	3-5	2	2	4	1	7	11	6	3	3	1	2	12	FT9	6 1-3	33.3%
1-2	0-0	0	1	1	1	1	0	0	2	0	0	0	-5	2 nd FG	% 9-27	33.3%
-9	0-0	0	2	2	1	1	10	2	3	0	0	2	5	3РТ	% 1-5	20.0%
1-1	1-2	4	8	12	0	1	13	1	1	0	6	0	14	FT9	6 1-1	100%
1-0	0-0	3	5	8	1	2	4	0	0	0	1	1	4	:OT FG	% 3-4	75.0%
l-1	0-0	0	3	3	2	1	0	2	1	0	0	1	-11	3PT	% 1-1	100.0%
l-1	0-0	0	1	- 1	0	0	0	1	0	0	0	0	-8	FT9	6 5-9	55.6%
0-0	0-0	0	2	2	0	0	0	0	2	0	0	0	-1	GM FG	6 24-65	36.9%
2-2	3-4	0	2	2	0	2	11	1	0	0	0	0	19	3PT	% 4-17	23.5%
		5	5	10			0		2					FT9	6 7-13	53.8%
-17	7-13	20	34	54	8	16	59	13	15	4	9	7	6	De	ad Ball Reb	ounds: 2,
								Т	echr	nical	Fou	ls::N	IONE			
oint	s fror	n	N	ICS	UVA	i i	erio	d by	Per	iod \$	Scor	ina				
urn	overs			14	14	1 F			2nd							
aint				30	34	7 F		-			_	_				

GAIVIE 20	- VIRGINIA	ios, Luuis	VILLE 32



Biggest lead

Virgir	nia - 69		Rec	cord: 15	-5 (6-3													
				FG	3P	FT	Re	bou	nds	Fo	uls	ΤP	•	то	СТ	Blo	cks	+/-
NO.	Name		Min	M-A	M-A	M-A	OR	DR	TOT	PF	FD	IP	AS	10	51	BS	BA	+/-
22	Jordan Minor	F	09:44	2-4	0-0	0-0	0	4	4	4	0	4	0	1	0	0	0	5
2	Reece Beekman	G	30:15	3-9	0-3	3-4	0	0	0	2	6	9	9	2	5	1	- 1	31
4	Andrew Rohde	G	28:28	2-6	2-4	1-2	0	2	2	0	1	7	4	4	3	0	0	13
11	Isaac McKneely	G	30:15	3-8	3-4	0-0	0	2	2	3	1	9	1	1	1	0	- 1	25
13	Ryan Dunn	G	29:20	8-10	0-0	3-4	2	9	11	1	2	19	1	1	0	2	0	27
0	Blake Buchanan		13:50	2-2	0-0	0-0	0	1	1	5	1	4	0	1	2	1	0	4
35	Leon Bond III		13:20	2-4	0-0	0-0	2	1	3	1	0	4	0	0	2	0	0	-6
1	Dante Harris		08:39	0-2	0-0	0-0	0	1	1	1	0	0	2	1	0	0	0	-4
10	Taine Murray		17:27	1-2	0-1	0-0	0	2	2	1	2	2	1	0	0	1	0	-9
34	Jacob Groves		12:03	3-4	3-4	0-0	1	0	1	4	0	9	0	0	1	0	0	10
12	Elijah Gertrude		04:56	1-3	0-1	0-0	0	0	0	0	0	2	0	0	0	0	0	-5
24	Tristan How		01:43	0-0	0-0	0-0	0	0	0	0	0	0	0	0	0	0	0	-6
Tean	eam						0	1	1			0		0				
Tota	als 27-54 8-17							23	28	22	13	69	18	11	14	5	2	17
				•	•										iool	Eaul	lau:Ni	ONE

30 (1st 1:20) 0 (1st 20:00)

	Shootii	ng By Pe	riod
1 st	FG%	16-28	57.1%
	3PT%	4-9	44.4%
	FT%	5-6	83.3%
2 nd	FG%	11-26	42.3%
	3PT%	4-8	50.0%
	FT%	2-4	50%
GM	FG%	27-54	50.0%
	3PT%	8-17	47.1%
	FT%	7-10	70.0%
<u> </u>		7-10 Ball Rebo	
<u></u>			
	Dead		unds: 2, 1

													Te	echn	ical	Fou	ls::N	ONE			
ouis	ville - 52		Re	cord: 6-	14 (1-8	3)															
				FG	3P	FT	Re	bou	nds	Fo	uls	TD	AS	τ0	ОТ.	Blo	cks	+/-		Shootir	ng By F
NO.	Name		Min	M-A	M-A	M-A	OR	DR	TOT	PF	FD	11-	AS	10	31	BS	BA	+/-	1 st	FG%	4-20
0	Mike James	F	32:47	1-8	0-2	6-6	0	2	2	0	4	8	1	4	0	1	1	-25		3PT%	1-5
5	Brandon Huntley-Hatfield	F	26:47	3-6	0-0	2-5	3	7	10	0	6	8	0	3	1	0	2	-24		FT%	4-7
1	Curtis Williams	G	21:51	2-5	2-5	0-0	1	2	3	2	0	6	0	4	0	0	0	-13	2 nd	FG%	11-22
22	Tre White	G	27:19	3-8	1-2	3-4	0	0	0	2	2	10	0	1	1	0	0	-19		3PT%	2-6
55	Skyy Clark	G	35:33	1-6	0-2	4-5	0	3	3	3	6	6	2	2	1	0	1	-15	1	FT%	15-17
4	Ty-Laur Johnson		13:55	1-4	0-0	2-2	0	1	1	5	3	4	1	2	1	0	1	-1	GM	FG%	15-42
10	Kaleb Glenn		18:55	2-3	0-0	0-0	2	5	7	0	0	4	0	1	0	0	0	-4		3PT%	3-11
23	Alexander Payne		09:41	0-0	0-0	0-0	0	0	0	1	0	0	1	0	0	0	0	4	- 1	FT%	19-24
13	Danilo Jovanovich		03:07	0-0	0-0	0-0	1	0	1	0	0	0	0	0	0	0	0	4		Dead B	Ball Rel
34	Emmanuel Okorafor		10:05	2-2	0-0	2-2	1	3	4	1	1	6	0	0	1	1	0	8			
Tear	n						0	0	0			0		1							
															_	_	_	-			

2	0-0	2-2	1	3	4	1	1	6	0	0	1	1	0	8
			0	0	0			0		1				
12	3-11	19-24	8	23	31	14	22	52	5	18	5	2	5	-17
							Т	echr	nical	Fou	ls:J	ohns	on 1 ^s	^{it} 5:24
1 .							_						_	
Ц	Points	s from		UVA	LC	U	Pe	riod	by P	erio	d S	corin	g	
H	Turno	vers		24	9	•			1st	2r	nd	TOT	7	
ΙĐ	Paint			30	18	В	٦.			_			1	
ŀ	Secor	nd Chan	ice	5	2	2	ľ	VA	41	2	8	69		
l	Fast E	Breaks		2	2	2		οu	13	3	0	52	1	
Ī	Bench	n		21	1-	4	10	UU	13	3	9	52		
				•	•				•	•				

								ecnn	icai F	ouis::
	NCS	UVA								
Biggest lead	4 (48] 40-40)	14 (2 nd 14:53)			UVA	Perio	d by	Peri	od Sc	oring
	,	,	Turnovers	14	14		1st	2nd	OT1	TOT
Best Scoring Run	9(2 nd 4:27)	11(1st 0:42)	Paint	30	34					
Lead Changes		5	Second Chance	6	10	NCS	15	32	6	53
Times Tied		1	Fast Breaks	8	7	UVA	07	20	12	59
Time with Lead	06:15	36:18	Bench	16	15	UVA	21	20	12	59
	•	•					•	•		•

GAME 21 - VIRGINIA 65, NOTRE DAME 53



Official Basketball Box Score - Final Notre Dame at Virginia 01/31/24 John Paul Jones Arena, Charlottesvii Virginia vs Notre Dame Men's Basketball

Notre	Dame - 53		Red	ord: 7-1	4 (2-8)													
				FG	3P	FT	Re	bou	nds	Fo	uls	TP	40	то	СТ	Blo	cks	+/-
NO.	Name		Min	M-A	M-A	M-A	OR	DR	TOT	PF	FD	11-	AS	10	31	BS	BA	+/-
13	Tae Davis	F	20:09	1-4	0-0	0-0	0	2	2	0	0	2	1	2	0	0	2	-4
14	Kebba Njie	F	18:35	0-1	0-0	0-0	3	1	4	1	1	0	0	4	0	0	1	-11
2	Logan Imes	G	29:54	1-4	1-2	0-0	0	5	5	1	1	3	3	1	1	0	1	-9
3	Markus Burton	G	33:28	6-10	1-2	4-5	0	2	2	1	5	17	4	3	4	0	2	-7
20	J.R. Konieczny	G	20:45	1-6	1-3	0-0	2	5	7	1	0	3	0	1	0	0	0	-12
11	Braeden Shrewsberry		32:59	6-11	4-8	0-0	0	1	1	0	0	16	1	2	1	0	0	-3
25	Matt Zona		19:00	1-1	1-1	0-0	0	1	1	0	0	3	0	2	1	0	0	-5
0	Carey Booth		09:42	2-3	0-0	0-1	1	0	1	1	1	4	1	0	0	0	0	-1
1	Julian Roper II		15:28	2-3	1-2	0-0	0	2	2	1	1	5	0	0	1	0	0	-8
Tean	n		-	-	•	•	2	1	3			0		3				
Tota	ls			20-43	9-18	4-6	8	20	28	6	9	53	10	18	8	0	6	-12

	Shooti	ng By Pe	riod
1 st	FG%	9-21	42.9%
	3PT%	5-10	50.0%
	FT%	0-0	0%
2 nd	FG%	11-22	50.0%
	3PT%	4-8	50.0%
	FT%	4-6	66.7%
GM	FG%	20-43	46.5%
	3PT%	9-18	50.0%
	FT%	4-6	66.7%
	Dead	Ball Rebo	unds: 2, (
ł	Dead	Dan 1600	unds.

Officials: Pat Driscoll, Tim Clougherty, Matt Potter

												Te	echn	ical	Foul	s::NO	ONE
Virgir	nia - 65	Ren	cord: 16-	-5 (7-3)													
			FG	3P	FT	Re	bou	ınds	Fo	uls	TP		то	CT.	Blo	cks	+/-
NO.	Name	Min	M-A	M-A	M-A	OR	DR	TOT	PF	FD	Ir	AS	10	51	BS	ВА	+/-
22	Jordan Minor F	28:28	2-4	0-0	1-2	3	3	6	2	1	5	0	0	2	1	0	15
2	Reece Beekman G	33:33	7-13	4-7	3-4	0	0	0	1	3	21	6	5	4	0	0	11
4	Andrew Rohde G	12:29	0-3	0-2	0-0	0	0	0	0	0	0	3	0	0	0	0	-1
11	Isaac McKneely G	33:51	4-10	3-5	0-0	0	2	2	1	0	11	2	0	0	0	0	4
13	Ryan Dunn G	27:25	0-1	0-0	0-0	2	3	5	1	0	0	0	1	1	2	0	3
0	Blake Buchanan	09:07	1-2	0-0	0-0	3	2	5	0	0	2	1	1	0	0	0	1
10	Taine Murray	20:03	2-6	0-2	0-0	0	1	1	1	0	4	4	1	0	1	0	6
34	Jacob Groves	22:28	6-10	6-8	0-0	0	4	4	2	1	18	2	1	1	1	0	12
1	Dante Harris	12:36	2-4	0-1	0-0	0	0	0	1	1	4	3	0	0	1	0	9
Tear	n					2	0	2			0		1				
Tota	ls		24-53	13-25	4-6	10	15	25	9	6	65	21	10	8	6	0	12

Shoo	ting By Po	eriod
1st FG%	14-27	51.9%
3PT%	6 9-15	60.0%
FT%	1-2	50%
2 nd FG%	10-26	38.5%
3PT9	6 4-10	40.0%
FT%	3-4	75%
GM FG%	24-53	45.3%
3PT%	13-25	52.0%
FT%	4-6	66.7%

	10	0	U	U	12
т.	anhn	iool	Eau	Lau NI	ZVII

	UND	UVA
Biggest lead	0 (1 st 20:00)	16 (2 nd 2:17)
Best Scoring Run	4(2 nd 18:19)	6(1st 12:55)
Lead Changes		0
Times Tied		1
Time with Lead	00:00	38:59

Points from	UND	UVA	Pe
Turnovers	13	20	Г
Paint	18	16	١.
Second Chance	7	9	u
Fast Breaks	7	4	u
Bench	28	28	

Period	Period by Period Scoring											
	1st	2nd	TOT									
UND	23	30	53									
UVA	38	27	65									

GAME 22 - VIRGINIA 66, CLEMSON 65



Official Basketball Box Score - Final Virginia at Clemson 02/03/24 Littlejohn Colseum, Clemson 2023-24 Clemson Men's Basketball

Officials: Ted Valentine, Jeff Clark, Jemel Spearman Shooting By Period

Virgir	nia - 66	Re	cord: 17	-5 (8-3))															
			FG	3P	FT	Re	bou	ınds	Fo	uls	TD	40	то	СТ	Blo	cks	+/-	Shooti	ng By Pe	riod
NO.	Name	Min	M-A	M-A	M-A	OR	DR	TOT	PF	FD	IP	AS	10	31	BS	BA	+/-	1st FG%	13-31	41.9%
22	Jordan Minor F	29:31	4-7	0-0	1-2	4	5	9	5	1	9	0	1	0	2	0	-1	3PT%	3-9	33.3%
2	Reece Beekman G	35:36	5-17	0-4	4-4	0	0	0	0	3	14	4	0	3	0	1	0	FT%	5-6	83.3%
4	Andrew Rohde G	20:30	1-3	1-2	0-0	0	1	1	0	0	3	1	2	0	0	0	-6	2 nd FG%	13-28	46.4%
11	Isaac McKneely G	33:22	6-15	1-5	1-1	0	3	3	2	1	14	2	0	0	0	1	-3	3PT%	2-6	33.3%
13	Ryan Dunn G	27:21	2-5	0-0	1-2	4	6	10	3	2	5	0	1	0	1	0	-4	FT%	4-7	57.1%
0	Blake Buchanan	11:34	1-2	0-0	0-0	2	0	2	2	1	2	0	0	0	0	0	5	GM FG%	26-59	44.1%
10	Taine Murray	08:47	0-0	0-0	2-2	0	2	2	1	1	2	1	0	0	0	0	9	3PT%	5-15	33.3%
34	Jacob Groves	27:46	7-9	3-4	0-1	0	4	4	4	1	17	0	1	0	1	0	9	FT%	9-13	69.2%
1	Dante Harris	05:34	0-1	0-0	0-1	0	1	1	0	1	0	1	0	0	0	0	-4	Dead	Ball Rebo	unds: 2. 1
Tear	n					5	1	6			0		1							
Tota	ls		26-59	5-15	9-13	15	23	38	17	11	66	9	6	3	4	2	1			
												T	echn	ical	Foul	s::N	ONE			

-3	3PT%	2-6	33.3%	
-4	FT%	4-7	57.1%	
5	GM FG%	26-59	44.1%	
9	3PT%	5-15	33.3%	
9	FT%	9-13	69.2%	
-4	Dea	d Ball Reb	ounds: 2, 1	
1				
ONE				
	Shoo	ting By P	eriod	
+/-	481 EG%	11.21	25 5%	

Clem	son - 65		Re	cord: 14	-7 (4-6	i)												
				FG	3P	FT	Re	bou	nds	Fo	uls	TP	•	то	от.	Blo	cks	,
NO.	Name		Min	M-A	M-A	M-A	OR	DR	TOT	PF	FD	112	AS	10	31	BS	ВА	+/-
4	Ian Schieffelin	F	33:16	4-7	1-1	4-5	4	5	9	3	5	13	3	0	1	0	0	-2
21	Chauncey Wiggins	F	17:36	1-5	0-2	0-0	0	1	1	1	0	2	1	0	1	0	0	-5
24	PJ Hall	F	34:28	4-16	1-6	10-12	2	4	6	1	7	19	1	1	0	1	2	-2
1	Chase Hunter	G	28:05	4-8	0-2	4-4	0	2	2	1	2	12	0	2	0	1	0	-1
11	Joseph Girard III	G	31:32	5-8	4-6	0-0	0	1	1	1	0	14	1	1	0	0	1	1
0	Josh Beadle		16:08	2-4	1-1	0-0	0	1	1	2	0	5	0	0	0	0	0	-3
2	Dillon Hunter		09:19	0-0	0-0	0-0	0	0	0	0	0	0	0	0	1	0	0	4
5	Jack Clark		18:27	0-5	0-2	0-0	4	4	8	2	1	0	2	0	0	0	1	2
10	RJ Godfrey		11:10	0-3	0-0	0-0	0	1	1	0	2	0	1	0	0	0	0	1
Tea	n			•	•	•	3	1	4			0		0				
Tota	ls			20-56	7-20	18-21	13	20	33	11	17	65	9	4	3	2	4	-1
					•								Te	chn	ical	Foul	e··N	ONE

/-	Shooti	ng By Pe	eriod					
-	1st FG%	11-31	35.5%					
2	3PT%	3-9	33.3%					
5	FT%	1-1	100%					
2	2 nd FG%	9-25	36.0%					
1	3PT%	4-11	36.4%					
1	FT%	17-20	85%					
3	GM FG%	20-56	35.7%					
1	3PT%	7-20	35.0%					
2	FT%	18-21	85.7%					
1	Dead	Ball Rebo	unds: 2, 0					

chnical Fouls::NONE	
---------------------	--

	UVA	CU		
			Points from	UVA
Biggest lead	12 (2 nd 18:37)	3 (1 st 16:47)	Turnovers	9
Best Scoring Run	9(1 st 5:39)	8(1st 2:47)	Paint	30
Lead Changes	4		Second Chance	10
Times Tied	2		Fast Breaks	4
Time with Lead	35:10	02:40	Bench	21

	UVA	CU	Period by Period Scoring										
	9	4		1st	2nd	TOT							
	30	22	UVA	34	32	66							
ce	10	13	UVA	34	32	00							
	4	6	CU	26	39	65							
	21	5	CU	26	39	65							

GAME 23 - VIRGINIA 60, MIAMI 38



Official Basketball Box Score - Final Miami (FL) at Virginia

Officials:	Ron	Groover,	Bert	Smith,	John	Gaffn

Miam	i (FL) - 38		Re	cord: 15	-8 (6-6)													
				FG	3P	FT	Re	bou	nds	Fo	uls	TP	40	то	СТ	Blo	cks	+/-
NO.	Name		Min	M-A	M-A	M-A	OR	DR	TOT	PF	FD	11-	AS	10	31	BS	BA	+/-
15	Norchad Omier	Ŧ	29:11	5-11	0-2	1-3	4	9	13	1	3	11	1	3	1	0	1	-14
0	Matthew Cleveland	G	29:36	1-4	0-1	0-0	2	5	7	0	0	2	1	3	1	1	1	-23
5	Wooga Poplar	G	30:46	3-12	2-7	0-0	0	1	1	0	1	8	1	1	0	0	2	-14
7	Kyshawn George	G	03:41	0-1	0-0	0-0	0	0	0	0	0	0	0	0	0	0	0	0
24	Nijel Pack	G	32:51	0-8	0-5	2-2	0	1	1	1	3	2	5	1	0	0	1	-25
4	Bensley Joseph		33:26	3-8	0-3	1-2	0	2	2	2	2	7	1	1	0	2	2	-25
1	Michael Nwoko		07:09	2-2	0-0	2-4	1	2	3	1	2	6	0	0	0	0	0	-8
10	Paul Djobet		16:09	0-1	0-1	2-4	0	3	3	1	2	2	0	1	1	1	0	-7
3	Christian Watson		09:51	0-1	0-1	0-0	0	1	1	0	0	0	0	0	0	0	0	4
13	Jakai Robinson		03:40	0-1	0-0	0-0	0	0	0	0	0	0	0	0	0	0	1	2
23	AJ Casey		03:40	0-0	0-0	0-0	0	1	1	0	0	0	0	0	0	0	0	0
Tean	Team							1	3			0		1				
Tota	ls			14-49	2-20	8-15	9	26	35	6	13	38	9	11	3	4	8	-22

Shootii	ng By Pe	riod
1 st FG%	7-25	28.0%
3PT%	2-10	20.0%
FT%	1-2	50%
2 nd FG%	7-24	29.2%
3PT%	0-10	0.0%
FT%	7-13	53.8%
GM FG%	14-49	28.6%
3PT%	2-20	10.0%
FT%	8-15	53.3%
	1st FG% 3PT% FT% 2nd FG% 3PT% FT% GM FG% 3PT%	3PT% 2-10 FT% 1-2 2nd FG% 7-24 3PT% 0-10 FT% 7-13 GM FG% 14-49 3PT% 2-20

9	-	,	٢	0	-22	
T	echr	nical	Fou	ıls::N	ONE	

	Technical Fouls::NONE																	
Virgir	nia - 60		Rec	ord: 18-	5 (9-3)													
				FG	3P	FT	Re	bou	nds	Fo	uls	ΤP	•	то	СТ	Blo	cks	+/-
NO.	Name		Min	M-A	M-A	M-A	OR	DR	TOT	PF	FD	IP	AS	10	51	BS	BA	+/-
22	Jordan Minor	F	16:24	1-4	0-0	0-0	0	1	1	2	0	2	0	0	0	0	1	-1
2	Reece Beekman	G	26:39	6-11	1-1	3-4	0	4	4	2	3	16	7	1	0	1	1	15
4	Andrew Rohde	G	15:44	1-4	0-2	0-0	0	1	1	1	0	2	2	1	0	0	0	2
11	Isaac McKneely	G	30:03	4-9	1-3	0-0	2	4	6	2	2	9	4	0	2	0	0	27
13	Ryan Dunn	G	28:29	4-5	0-0	0-0	2	6	8	0	0	8	0	0	2	2	0	29
0	Blake Buchanan		22:25	3-7	0-0	0-0	0	2	2	3	0	6	0	0	1	2	1	25
34	Jacob Groves		17:30	5-9	2-4	0-2	0	1	1	0	1	12	0	0	0	1	0	4
1	Dante Harris		13:52	0-1	0-0	0-0	0	2	2	1	0	0	3	0	1	1	1	7
10	Taine Murray		19:12	1-1	1-1	0-0	0	3	3	0	0	3	4	0	1	0	0	10
12	Elijah Gertrude		03:40	1-2	0-0	0-0	0	2	2	1	0	2	0	1	0	1	0	-2
35	Leon Bond III		03:40	0-1	0-0	0-0	0	2	2	1	0	0	0	0	0	0	0	-2
24	Tristan How		01:11	0-0	0-0	0-0	0	0	0	0	0	0	0	0	0	0	0	-2
42	Bryce Walker		01:11	0-0	0-0	0-0	0	0	0	0	0	0	0	0	0	0	0	-2
Team							0	2	2			0		0				
Tota	ls			26-54	5-11	3-6	4	30	34	13	6	60	20	3	7	8	4	22

Blo	cks	+/-		Shooti	ng By Pe	eriod
BS	BA	+/-	1 st	FG%	12-25	48.0%
0	1	-1		3PT%	3-4	75.0%
1	1	15		FT%	2-4	50%
0	0	2	2 nd	FG%	14-29	48.3%
0	0	27		3PT%	2-7	28.6%
2	0	29		FT%	1-2	50%
2	1	25	GM	FG%	26-54	48.1%
1	0	4		3PT%	5-11	45.5%
1	1	7		FT%	3-6	50.0%
0	0	10	_	Dead	Ball Rebo	unds: 1, 0
1	0	-2				
0	0	-2				
0	0	-2				
0	0	-2				

GAME 24 - VIRGINIA 80, FLORIDA STATE 76



NC44

Official Basketball Box Score - Final Virginia at Florida State 02/10/24 Donald L. Tucker Center, Tallahas 2023-24 Men's Basketball

Officials: Jamie Luckie, Lee Cassell, Sean Hull

Virginia - 80		Re	cord: 19	9-5 (10-3)															
			FG	3P	FT	Re	bou	nds	Fo	uls		AS			Blo	cks	,	Shooti	ng By Pe	riod
NO. Name		Min	M-A	M-A	M-A	OR	DR	тот	PF	FD	IP	AS	10	SI	BS	BA	+/-	1st FG%	12-28	42.9%
22 Jordan Minor	F	11:31	1-2	0-0	0-0	1	0	1	3	0	2	0	0	0	0	0	8	3PT%	4-10	40.0%
2 Reece Beekman	G	36:14	7-16	0-3	7-11	1	3	4	4	9	21	5	3	2	0	2	-3	FT%	6-7	85.7%
4 Andrew Rohde	G	31:46	2-5	2-3	2-2	0	1	1	3	1	8	4	1	1	0	2	2	2 nd FG%	14-24	58.3%
11 Isaac McKneely	G	34:21	8-12	5-7	8-9	1	4	5	0	5	29	2	2	0	0	-1	11	3PT%	6-8	75.0%
13 Ryan Dunn	G	19:45	0-0	0-0	1-2	1	2	3	5	1	1	3	0	0	0	0	2	FT%	12-17	70.6%
34 Jacob Groves		22:11	4-8	2-2	0-0	1	2	3	4	2	10	0	0	2	0	-1	9	GM FG%	26-52	50.0%
 Blake Buchanan 		24:25	2-4	0-0	0-0	3	2	5	1	0	4	0	0	0	0	1	-9	3PT%	10-18	55.6%
10 Taine Murray		09:18	1-1	1-1	0-0	0	0	0	2	0	3	0	0	0	1	0	-1	FT%	18-24	75.0%
1 Dante Harris		10:29	1-4	0-2	0-0	1	2	3	1	0	2	4	2	0	0	1	1	Dead	Ball Rebo	unds: 2, 0
Team						0	2	2			0		0							
Totals			26-52	10-18	18-24	9	18	27	23	18	80	18	8	5	1	8	4			
						•			•		•	Ŧ-				N I				

	1st FG%	12-28	42.9%
	3PT%	4-10	40.0%
	FT%	6-7	85.7%
	2 nd FG%	14-24	58.3%
	3PT%	6-8	75.0%
	FT%	12-17	70.6%
	GM FG%	26-52	50.0%
	3PT%	10-18	55.6%
	FT%	18-24	75.0%
1	Dead	Ball Rebo	unds: 2, 0

0	٥	,		0	7
Ге	chni	cal l	Foul	s::NO	ONE

				FG	3P	FT	Re	bou	nds	Fo	uls				~=	Blo	cks		SI	nooti	ng By Pe	riod
NO.	Name		Min	M-A	M-A	M-A	OR	DR	тот	PF	FD	TP	AS	то	SI	BS	ВА	+/-	1 st F	3%	10-20	50.0%
2	Jamir Watkins	F	28:32	5-9	0-2	11-12	1	3	4	5	6	21	2	3	2	2	0	2	31	PT%	0-5	0.0%
5	De'Ante Green	F	09:27	1-1	0-0	0-1	0	1	1	0	3	2	0	0	0	1	0	-5	F	Γ%	10-11	90.9%
11	Baba Miller	F	26:07	3-3	1-1	1-2	0	3	3	2	3	8	2	1	0	3	0	2	2 nd F	3%	14-27	51.9%
-1	Jalen Warley	G	25:49	2-7	0-1	2-4	2	5	7	5	2	6	2	1	0	0	1	2	31	т%	2-11	18.2%
22	Darin Green Jr.	G	23:31	2-9	0-6	1-1	1	1	2	0	1	5	0	0	0	0	0	-5	F	Γ%	16-22	72.7%
0	Chandler Jackson		21:30	7-9	1-3	2-2	0	5	5	2	3	17	1	0	0	0	0	8	GM F	3%	24-47	51.1%
3	Cameron Corhen		19:45	2-2	0-0	4-4	0	1	1	1	2	8	0	1	0	0	0	-4	38	PT%	2-16	12.5%
10	Taylor Bol Bowen		07:29	0-1	0-1	0-0	0	0	0	2	0	0	0	1	1	1	0	-3	F	Г%	26-33	78.8%
20	Josh Nickelberry		10:17	1-3	0-2	0-0	0	1	1	0	0	2	0	0	0	0	0	-7		Dead	Ball Rebo	unds: 3.
23	Primo Spears		17:24	0-1	0-0	0-0	2	0	2	1	0	0	1	0	0	0	0	-5				
33	Jaylan Gainey		07:13	1-2	0-0	2-2	0	0	0	0	1	4	0	1	0	1	0	-3				
12	Tom House		02:56	0-0	0-0	3-5	1	0	1	0	2	3	0	1	0	0	0	-2				
Tear	n						2	0	2			0		0		•						
Tota	ls			24-47	2-16	26-33	9	20	29	18	23	76	8	9	3	8	1	-4				
													Te	chn	ical	Foul	s::N	ONE				

1 st FG%	10-20	50.0%
3PT%	0-5	0.0%
FT%	10-11	90.9%
2 nd FG%	14-27	51.9%
3PT%	2-11	18.2%
FT%	16-22	72.7%
GM FG%	24-47	51.1%
3PT%	2-16	12.5%
FT%	26-33	78.8%
Doord	D-II D-k-	da. 0 4

	MIA	UVA	Points from
Biggest lead	5 (1 St 14·48)	26 (2 nd 12:09)	
Best Scoring Run			Turnovers
	5(1 st 14:48)	12(1 st 9:39)	Paint
Lead Changes		1	Second Chance
Times Tied		1	Fast Breaks
Time with Lead	07:01	31:28	Bench

				reci	iiiicai	rouis
Points from	MIA	UVA	Period	by Pe	eriod S	Scoring
Turnovers	3	15		1st	2nd	TOT
Paint	18	32	MIA	17	21	
Second Chance	7	3	MIA	17	21	38
Fast Breaks	3	4	UVA	29	31	60
Bench	15	23	UVA	29	31	60

	UVA	FSU							
a			Points from	UVA	FSU	Period	by P	eriod S	corina
Biggest lead	12 (2 nd 14:19)	2 (1 st 18:10)	Turnovers	8	7		1st	2nd	TOT
Best Scoring Run	9(1 st 10:52)	9(2 nd 8:24)	Paint	26	38				
Lead Changes	3		Second Chance	7	12	UVA	34	46	80
Times Tied	0		Fast Breaks	2	4	FSU	30	46	76
Time with Lead	36:24	01:46	Bench	19	34	F50	30	46	76

THE LAST TIME

VIRGINIA INDIVIDUALS

- Scored 30 points: Kyle Guy vs. Marshall (12/31/18)
- Scored 40 points: Sean Singletary (41) at Miami (3/1/08)
- Two players with 20 points: Isaac McKneely (29) and Reece Beekman (21) vs. Florida State (2/10/24)
- •Three players with 20 points: Chris Williams (27), Roger Mason, Jr. (22) and Donald Hand (20) vs. Duke (1/5/00)
- Four players with 20 points: Chris Williams (23), Donald Hand (22), Adam Hall (21) and Travis Watson (20) vs.Georgetown (3/15/00)
- A player with back-to-back 25-point games: Joe Harris, 26 vs. Virginia Tech (2/12/13), 27 at North Carolina (2/16/13)
- One player scored in double figures: Ryan Dunn (19) at Louisville (1/27/24)
- No players scored in double figures: vs. Florida (3/18/17)
- Five players scored in double figures: Ryan Dunn (13), Taine Murray (11), Reece Beekman (11), Jordan Minor (10), Isaac McKneely (10) vs. NC State (1/24/24)
- Six players scored in double figures: Sean Singletary (27), Adrian Joseph (13), Jamil Tucker (13), Mamadi Diane (12), Calvin Baker (11) and Laurynas Mikalauskas (11) vs. Maryland (3/9/08)
- Seven players scored in double figures: Cornel Parker (20), Junior Burrough (15), Ted Jeffries (14), Cory Alexander (13), Jason Williford (12), Yuri Barnes (11) and Doug Smith (11) vs. Clemson (1/13/93)
- Had 15 rebounds: Mike Tobey (16) vs. Tennessee State (11/25/14)
- Had 20 rebounds: Mike Tobey (20) vs. Louisville (3/5/16)
- Had 25 rebounds: Bob Mortell (25) vs. Washington & Lee (2/27/60)
- Two players with 10 rebounds: Francisco Caffaro (12) and Jayden Gardner (10) at Notre Dame (1/29/22)
- Three players with 10 rebounds: Jay Huff (12), Kihei Clark (11) and Braxton Key (10) at Syracuse (11/6/19)
- **Double-Double:** Ryan Dunn (19 points, 11 rebounds) at Louisville (1/27/24)
- Two players had a double-double: Jayden Gardner (22 points, 10 rebounds) and Francisco Caffaro (11 points and 12 rebounds) at Notre Dame (1/29/22)
- Three players had a double-double: Jason Williford (10 pts, 15 rebs), Ted Jeffries (23 pts, 10 rebs), and Cornel Parker (11 pts, 11 rebs) at William & Mary (1/25/93)
- **Double-Double with points and assists:** Reece Beekman (19 points, 11 assists) at Georgia Tech (1/20/24)
- Triple-Double: Ralph Sampson (15 pts, 22 rebs, 10 blks) vs. Old Dominion (12/29/79)
- Three Double-Doubles in a row: Sam Hauser [3] (13 pts, 10 rebs) at Notre Dame (12/30/20), (16 pts, 11 rebs) vs. Wake Forest (1/6/21), (17 pts, 10 rebs) at Boston College (1/9/21)
- Four Double-Doubles in a row: Mike Scott [5] (27 pts, 15 rebs) vs. Oklahoma (11/23/10), (16 pts, 10 rebs) vs. Wichita State (11/24/10), (17 pts, 12 rebs) at Minnesota (11/29/10), (21 pts, 13 rebs) at Virginia Tech (12/5/10), (10 pts, 13 rebs) vs. Radford (12/7/10)
- **20 points and 20 rebounds:** Travis Watson (21 points, 20 rebounds) vs. Wofford (1/2/03)
- **20 points and 10 rebounds:** Jayden Gardner (23 points, 12 rebounds) vs. Clemson (3/10/23)
- · 13 assists: Kihei Clark (13) vs. Navy (12/29/19)
- 10 assists: Reece Beekman (11) at Georgia Tech (1/20/24)
- 5 blocked Shots: Ryan Dunn (6) vs. NC State (1/24/24)
- 5 steals: Reece Beekman (5) at Louisville (1/27/24)
- **Led UVA in points, rebounds and assists:** Sam Hauser (15 points, 9 rebounds, 3 assists) vs. Ohio (3/20/21)
- Hit a last second shot to win a game: Reece Beekman at Duke (2/7/22) [3-pointer with 1.1 seconds remaining]
- Played more than 40 minutes: Reece Beekman (41) vs. Duke (2/11/23)
- Played all 40 minutes: Kihei Clark (40), vs. St. Bonaventure (3/22/22)

VIRGINIA TEAM

- Won in Overtime: 59-53 vs. NC State (1/24/24)
- Lost in Overtime: 63-55 vs. Syracuse (1/11/20)
- · Played Two Overtimes: at Virginia Tech, 80-78 2 OT (2/12/17)
- Played Three Overtimes: vs. Georgetown, L 115-111 (3/15/00)
- Shot 70 percent for a half: 70.4% (19-27) vs. Austin Peay 1st Half (11/13/17)
- Shot 60 percent in a game: 60% (30-50) vs. Miami (2/5/22)
- Shot less than 30 percent in a game: 28.1% (16-57) at Wake Forest (1/13/24)
- \cdot Shot 100 percent from the free throw line: 100% (6-6) vs. Texas A&M (11/29/23)
- Shot 70 percent from 3-point line: 72% (18-25) at Syracuse (3/4/19)
- Shot less than 30 percent in a half: 24.2% (8-33) in 2nd Half at Wake Forest (1/13/24)
- Shot less than 20 percent in a half: 18.5% (5-27) in 1st Half vs. North Carolina (3/10/22)
- \cdot Shot 55 percent or better and lost: 58.5% (31-53) at North Carolina (2/16/13)
- Shot 50 percent or better and lost: 52.6% (30-57) vs. lowa (11/29/21)
- •Attempted 50 FTs: 52 (made 34) vs. Howard (12/12/94)
- Attempted 35 3-pointers: 38 (11-38) vs. Va. Tech (2/10/18)
- Did Not Attempt a FT: 0 vs. Wisconsin (11/27/17)
- Made 30 FTs: 31 (31 of 36) vs. Tennessee (3/18/07)
- Made 15 3-pt FGs: 15 at Wake Forest (1/21/23)
- Failed to make a 3-pt FG: vs. Louisville (0 of 6) (3/9/22)
- · Had 50 rebounds: 54 vs. NC State (1/24/24)
- · Had 20 offensive rebounds: 20 vs. NC State (1/24/24)
- Had 25 assists: 26 vs. lowa State (3/25/16)
- Had 15 steals: 15 vs. Florida (11/10/23)
- · Had 10 blocks: 10 vs. JMU (12/6/22)
- Had 10 steals & 10 blocks: 13 steals & 10 blocks vs. Texas Southern (11/16/23)
- Led by 30 points at halftime: 30 vs. North Carolina A&T (11/14/23)
- Scored 50 pts in a half: 56 vs. Baylor, 2nd half (11/18/22)
- Scored 60 pts in a half: 60 vs. Gonzaga, 1st half (1/3/07)
- Scored 70 pts in a half: 70 vs. Coastal Carolina, 2nd half (11/20/00)
- \cdot Scored 100 pts (ACC): 103 vs. Maryland (1/16/07)
- Scored 100 pts (non-conf): 100 vs. Marshall (12/31/18)
- Scored under 20 pts in 1st half: 18 vs. Wisconsin (11/20/23)
- Scored under 20 pts in 2nd half: 19 at North Carolina (2/18/17)
- Scored under 50 pts in a game: 41 vs. Wisconsin (11/20/23)
- Defeated top-5 opponent: 86-79 vs. #5 Baylor (11/18/22)
 Defeated top-5 opponent on the road: 65-63 at #4 Duke (1/27/18)
- **Defeated top-5 opponent at neutral site:** 86-79 vs. #5 Baylor (11/18/22)
- Defeated top-ranked opponent: 86-73 vs. #1 North Carolina (1/30/86)
- Won when trailing by 16 points: Trailed 32-16 during 63-61 vs. Ohio State (11/30/16)
- Won when trailing by 17 points: Trailed 31-14 during 61-58 overtime win vs. Maryland (3/10/13)
- \cdot All five starters scored all of the points: vs. Texas A&M (11/29/23)
- Consecutive games holding ACC opponents to fewer than 70 points at home: 48 (current, last vs. Miami 2/5/24)

OPPONENT INDIVIDUALS

- Scored 30 points: Buddy Boeheim (31), Syracuse (3/11/21)
- Scored 35 points: Carsen Edwards (42), Purdue (3/30/19)
- Scored 40 points: Carsen Edwards (42), Purdue (3/30/19)
- Scored 50 points: Len Chappell (50), Wake (2/12/62)
- \cdot Two players with 20 points: Jericole Hellems (21) and Tarquavion Smith (20) at NC State (1/22/22)
- Two players with 25 points: Corey Kispert (32) and Drew Timme (29) vs. Gonzaga (12/26/20)
- Three players with 20 points: Jordan McRae (21), Jarnell Stokes (20) and Josh Richardson (20) at Tennessee (12/30/13)
- Two players with 30 points: Trevor Powell (31) and Tony Smith (31) at Marquette (2/3/90)
- No players scored in double figures: Texas Southern (11/16/23)
- Five players scored in double figures: Jarace Walker (17), Marcus Sasser (13), Tramon Mark (13), Jamal Shead (11), J'Wan Roberts (10) vs. Houston (12/17/22)
- Six players scored in double figures: C.J. Harris (15), Ari Stewart (12), Travis McKie (12), J.T. Terrell (11), Ty Walker (11), Gary Clark (10), at Wake Forest (1/29/11)
- Seven players scored in double figures: Stanley Burrell (15), Drew Lavender (13), C.J. Anderson (12), B.J. Raymond (12), Josh Duncan (11), Charles Bronson (11) and Jason Love (10), at Xavier (1/3/08)
- \cdot **Double-Double:** Andrew Carr (12 points, 12 rebounds) at Wake Forest (1/13/24)
- **Double-Double with points and assists:** Keifer Sykes (21 pts, 10 assists) at Green Bay (12/7/13)
- **-Two players had a double-double:** Marvin Bagley III (30 pts, 14 rebs) & Wendell Carter Jr. (14 pts, 15 rebs), Duke (1/27/18)
- Player had 20 points and 20 rebounds: Armando Bacot (29 points, 22 rebounds), North Carolina (1/8/222)
- Had 15 rebounds: Armando Bacot (16), North Carolina (2/20/20)
- Had 20 rebounds: Armando Bacot (22), North Carolina (1/8/22)
- · Had 10 assists: Keifer Sykes (10), at Green Bay (12/7/13)
- •5 Blocked Shots: Efton Reid III (5), Wake Forest (1/13/24)
- **5 Steals:** Jordan Miller (7), Miami (2/5/22) & Jose Alvarado (6), Georgia Tech (1/23/21)
- Hit a last second shot to win a game: JP Pegues, Furman (3/16/23), 3-pointer with 2.2 seconds remaining

OPPONENT TEAM

- Shot less than 30 percent in a game: 28.6% (14-49), Miami
- Shot less than 30 percent in a game (ACC): 28.6% (14-49), Miami (2/5/24)
- Shot 60 percent in a game: 60% (30-50) at NC State (1/22/22)
- Shot 55 percent or better and lost: 55.3% (26-47), Cleveland State (11/25/09)
- Scored 100 pts: 106, Washington (11/22/10)
- Scored 90 pts in an ACC game: 93. North Carolina (2/16/13)
- Scored 60 pts in a half: 60. at Miami. 2nd half (3/1/08)
- Scored 50 pts in a half: 54, vs. Gonzaga, 2nd half (12/26/21)
- Scored 45 pts in the first half: 45, at Florida State (2/15/21) • Scored under 10 pts in 1st half: 7. at Pitt (2/24/18)
- Scored under 20 pts in 1st half: 17. vs. Miami (2/5/24)
- Scored under 20 pts in 2nd half: 19. vs. Texas Southern (11/16/23)
- Scored under 40 pts in a game: 38, vs. Miami (2/5/24)
- Had 25 assists: 27 at Xavier (1/3/08)
- Had 20 offensvie rebounds: 20, vs. Wisconsin (11/20/23)
- · Had 15 steals: 15, Memphis (12/19/23)
- Had 10 blocks: 10 at Maryland (3/5/11)
- · Failed to make a 3-pt FG: Georgia Tech (1/22/15)

JOHN PAUL JONES ARENA RECORDS

VIRGINIA PLAYERS Points:
Most 1st Half Points:
Most 2nd Half Points:
Rebounds:
Field Goals:
Field Goal Attempts:
Field Goal Pct.:
3-Point Field Goals:
3-Point FG Attempts:
12, Sean Singletary vs. Georgia Tech, 2/24/07
3-Point FG Pct.:
1.000 (5-5), Justin Anderson vs. Tennessee State, 11/25/14
1.000 (4-4), De'Andre Hunter vs. Coppin State, 11/16/18
1.000 (4-4), London Perrantes vs. Miami, 2/26/14
1.000 (4-4), Joe Harris vs. Hampton, 11/26/13
Free Throws Made:
14, Sylven Landesberg vs. Florida State, 1/24/09
Free Throw Attempts:
FT Pct.:
1.000 (12-12), Malcolm Brogdon vs. Villanova, 12/19/15
Assists:
Steals:
Blocks:
VIDCINIA TEAM
VIRGINIA TEAM Most Points: 108 vs. Gonzaga, 1/3/07
Fewest Points: 38 vs. Wisconsin, 12/4/13
Most 1st Half:
Fewest 1st Half:
Most 2nd Half:
Fewest 2nd Half:
Rebounds:
Field Goals:
Field Goal Attempts:
Field Goal Pct.:
3-Pt. FG:
3-Pt. FG Attempts:
3-Point FG Pct.:
Free Throws:
FT Attempted:
Fewest FT Attempted:
Free Throw Pct.:
Assists:
Steals:
Blocks: 13 vs. Duke, 2/29/20 Most Turnovers: 21 vs. Longwood, 12/7/07
21 vs. Hampton, 12/19/07
Fewest Turnovers:
MISCELLANEOUS
Biggest Comeback:
Biggest Lead Given up in a Loss:
Largest Lead:
57 points vs. Grambling State, 11/22/16
Biggest Deficit:
Largest Margin of Victory:
56 points vs. Grambling State, 11/22/16
Largest Margin of Defeat:
TOVERHOLD TRAINES (RECORD): 17 (b-b): Last: / L-b4 Win vs Kent State 17/4/70

OPPONENT PLAYERS Points: 32, 3x last by DeWayne Jackson, Morgan State, 12/19/12 Most 1st Half Points: 19, DeWayne Jackson, Morgan State, 12/19/12 Most 2nd Half Points: 28, Talor Battle, Penn State, 11/30/09 Rebounds: 16, 2x last by Jamelle Hagins, Delaware, 11/13/12 Field Goals: 13, Elijah Millsap, UAB, 12/30/09 Field Goal Attempts: 24, Malcolm Delaney, Virginia Tech, 1/28/10 3-Point Field Goals: 875 (7-8), Ahmed Grant, UNC Wilmington, (1/18/10) 3-Point Field Goals: 8, K.C. Rivers, Clemson, 2/7/08 3-Pt. FG Attempts: 15, Malcolm Delaney, Virginia Tech, 2/19/11 3-Pt. FG Pct: 1.000 (5-5), Tony Dukes, USC Upstate, 11/15/10 Free Throws Made: 15, Tyler Hansbrough, North Carolina, 1/15/09 FT Attempted: 17, Tyler Hansbrough, North Carolina, 1/15/09 FT Pct: 1.000 (8-8), Tyrese Rice, Boston College, 2/4/09 1.000 (8-8), Sean Mosley, Maryland, 3/6/10
1.000 (7-7), Roy Devyn Marble, Iowa, 3/27/13 Assists: 11, Cliff Hammonds, Clemson, 2/7/08 Steals: 7, Jordan Miller, Miami, 2/5/22 Blocks: 6, 2x, last by Mouhamadou Gueye, Stony Brook, 12/18/19
OPPONENT TEAM Most Points: .97, VMI, 11/16/08 Fewest Points: .26, Maine, 11/27/19 Most 1st Half: .50, North Carolina, 1/15/09 Fewest 1st Half: .8, Harvard, 12/21/14 Most 2nd Half: .61, Gonzaga, 1/3/07 Fewest 2nd Half: .11, JMU, 11/10/19 Rebounds: .48, North Carolina, 2/25/12 Field Goals: .37, VMI, 11/16/08 Field Goal Attempts: .79, VMI, 11/16/08 Field Goal Pct.: .566 (30-53) Liberty, 11/25/08 3-Pt. FG: .16, Clemson, 2/7/08 3-Pt. FG Attempts: .39, Hartford, 12/30/07 3-Point FG Pct.: .619 (13-21) Duke, 2/9/19 Free Throws: .26, Boston College, 2/4/09 FT Attempted: .31, Boston College, 2/4/09 Free Throw Pct.: .1.000 (15-15) lowa, 3/27/13 Zero Free Throw Attempts: .10, William, 2/5/22 Assists: .22, Clemson, 2/7/08 Blocks: .15, VMI, 11/16/08 Blocks: .10, North Carolina, 1/15/09 Most Turnovers: .25, NC State, 2/24/08 Fewest Turnovers: .4, C
RECORD AT JOHN PAUL JONES ARENA

RECORD AT JOHN PAUL JONES ARENA

LONGEST WINNING STREAKS


24 games from 2/7/15 vs. Louisville through 11/30/16 vs. Ohio State 23 games from 12/28/22 vs. UAlbany through 2/5/24 vs. Miami (current) 21 games from 12/21/13 vs. Northern lowa through 1/22/15 vs. Georgia Tech

LONGEST ACC WINNING STREAK

21 games from 1/6/13 vs. North Carolina through 1/22/15 vs. Georgia Tech

LONGEST LOSING STREAK

4 games from 2/6/10 vs. Wake Forest through 3/6/10 vs. Maryland



BLAKE BUCHANAN

Fr. • F • 6-11 • 225 • C'ouer d'Alene, Idaho • Lake City

2023-24 SEASON

- Grabbed four rebounds in collegiate debut vs. Tarleton State (11/6/23)
- Tallied 18 points (10 of 16 FTs) and seven rebounds vs. Florida (11/10/23)
- Recorded six points and three rebounds in first career start vs. North Carolina A&T (11/14/23)
- Blocked three shots vs. Texas Southern (11/16/23)
- Collected nine points, six rebounds and two steals vs. NCCU (12/5/23)
- Recorded five rebounds and one blocked shot vs. Morgan State (12/27/23)
- Tallied six points and five rebounds vs. Louisville (1/3/24)
- Scored four points and had five rebounds in start at NC State (1/6/24) Registered eight points (4-5 FG) and three rebounds vs. Virginia Tech (1/17/24)
- Netted four points along with eight rebounds vs. NC State (1/24/24)
- Contributed four points, five rebounds and two steals at Louisville (1/27/24)
- Recorded two points and five rebounds vs. Notre Dame (1/31/24)
- Collected six points, two rebounds, two blocked shots and one steal vs. Miami (2/5/24)
- Tallied four points and five rebounds at Florida State (2/10/24)

CAREER STATS/HIGHLIGHTS

				ioals	3-Poir	nt	F-Thr	ows	1	Rebo	unds	5						Sco	ring
SEASON TEAM	GP-GS	MIN/AVG	FG-FGA	FG%	3FG-3FGA	3FG%	FT-FTA	FT%	OFF	DEF	тот	AVG	PF-FO	Α	то	BLK	STL	PTS	AVG
2023-24 UVa	24-5	359/15.0	34-78	.436	0-0	.000	22-39	.564	34	45	79	3.3	42-2	10	13	18	12	90	3.8
TOTAL	24-5	359/15.0	34-78	.436	0-0	.000	22-39	.564	34	45	79	3.3	42-2	10	13	18	12	90	3.8

Single Game Highs

Single Gaine mig	yiis -	
Statistic	Value	
Points	18	vs Florida 11/10/23
Rebounds	8	vs NC State 01/24/24
Assists	2	vs N.C. A&T 11/14/23
Steals	2	vs N.C. Central 12/05/23, vs Northeastern 12/16/23, at Louisville 01/27/24
Blocks	3	vs Texas Southern 11/16/23
FG Made	4	vs Florida 11/10/23, vs N.C. Central 12/05/23, vs Virginia Tech 01/17/24
FG Attempts	7	vs Florida 11/10/23, vs N.C. Central 12/05/23, vs Miami (FL) 02/05/24
FT Made	10	vs Florida 11/10/23
FT Attempts	16	vs Florida 11/10/23

2023-24 BUCHANAN GAME-BY-GAME

				Tot	al	3-Pointe	ers	Free ti	hrows		Rebo	und	5							
Opponent	Date	GS	MIN	FG-FGA	PCT	3FG-3FGA	PCT	FT-FTA	PCT	OFF	DEF	тот	AVG	PF	Α	то	BLK	STL	PTS	AVG
Tarleton St.	11/06/2023		16:56	0-2	.000	0-0	.000	1-4	.250	0	4	4	4.0	2	0	1	1	0	1	1.0
vs Florida	11/10/2023		26:52	4-7	.571	0-0	.000	10-16	.625	5	2	7	5.5	2	1	1	0	0	18	9.5
N.C. A&T	11/14/2023	*	15:10	3-6	.500	0-0	.000	0-0	.000	1	2	3	4.7	2	2	0	1	1	6	8.3
Texas Southern	11/16/2023	*	22:00	1-2	.500	0-0	.000	3-5	.600	2	2	4	4.5	2	0	1	3	1	5	7.5
vs Wisconsin	11/20/2023	*	14:29	0-2	.000	0-0	.000	0-0	.000	2	1	3	4.2	1	0	1	2	0	0	6.0
vs West Virginia	11/22/2023	*	13:55	0-2	.000	0-0	.000	2-2	1.000	0	2	2	3.8	5	0	1	2	0	2	5.3
Texas A&M	11/29/2023		05:32	0-0	.000	0-0	.000	0-0	.000	2	0	2	3.6	2	0	2	0	1	0	4.6
Syracuse	12/02/2023		12:41	2-3	.667	0-0	.000	2-2	1.000	1	0	1	3.3	1	0	1	0	1	6	4.8
N.C. Central	12/05/2023		25:03	4-7	.571	0-0	.000	1-2	.500	3	3	6	3.6	2	1	1	1	2	9	5.2
Northeastern	12/16/2023		16:05	1-1	1.000	0-0	.000	1-4	.250	1	0	1	3.3	0	1	0	0	2	3	5.0
at Memphis	12/19/2023		06:00	0-1	.000	0-0	.000	0-0	.000	0	2	2	3.2	2	1	1	0	0	0	4.5
Morgan St.	12/27/2023		13:06	0-3	.000	0-0	.000	0-0	.000	3	2	5	3.3	1	1	1	1	0	0	4.2
at Notre Dame	12/30/2023		08:34	0-3	.000	0-0	.000	0-0	.000	0	1	1	3.2	3	0	0	1	0	0	3.8
Louisville	01/03/2024		19:14	2-5	.400	0-0	.000	2-2	1.000	1	4	5	3.3	3	1	0	1	0	6	4.0
at NC State	01/06/2024	*	23:24	2-3	.667	0-0	.000	0-2	.000	1	4	5	3.4	2	0	0	0	1	4	4.0
at Wake Forest	01/13/2024		07:57	0-3	.000	0-0	.000	0-0	.000	0	1	1	3.3	0	0	0	1	0	0	3.8
Virginia Tech	01/17/2024		11:22	4-5	.800	0-0	.000	0-0	.000	1	2	3	3.2	0	1	0	0	0	8	4.0
at Georgia Tech	01/20/2024		05:35	0-1	.000	0-0	.000	0-0	.000	0	1	1	3.1	0	0	0	0	0	0	3.8
NC State	01/24/2024		14:07	2-5	.400	0-0	.000	0-0	.000	3	5	8	3.4	1	0	0	1	0	4	3.8
at Louisville	01/27/2024		13:50	2-2	1.000	0-0	.000	0-0	.000	0	1	1	3.3	5	0	1	1	2	4	3.8
Notre Dame	01/31/2024		09:07	1-2	.500	0-0	.000	0-0	.000	3	2	5	3.3	0	1	1	0	0	2	3.7
at Clemson	02/03/2024		11:34	1-2	.500	0-0	.000	0-0	.000	2	0	2	3.3	2	0	0	0	0	2	3.6
Miami (FL)	02/05/2024		22:25	3-7	.429	0-0	.000	0-0	.000	0	2	2	3.2	3	0	0	2	1	6	3.7
at Florida St.	02/10/2024		24:25	2-4	.500	0-0	.000	0-0	.000	3	2	5	3.3	1	0	0	0	0	4	3.8
Totals		5	359:23	34-78	.436	0-0	.000	22-39	.564	34	45	79	3.3	42	10	13	18	12	90	3.8



1 DANTE HARRIS

R-Jr. • G • 6-0 • 171 • Washington, D.C. • Georgetown

2023-24 SEASON

- Scored seven points along with three assists in UVA debut vs. Tarleton State (11/6/23)
- Recorded six points and two assists vs. Florida (11/10/23)
- Totaled five rebounds, three assists, two steals and two blocked shots vs. North Carolina A&T (11/14/23)
- Scored six points on a pair of 3-pointers and added four rebounds vs. Texas Southern
- Tallied five points and five assists in return to action vs. Virginia Tech (1/17/24) after missing 10 games with an ankle injury

 Netted four points in road win at Georgia Tech (1/20/24)

 Tallied four points and three assists vs. Notre Dame (1/31/24)

- Dished out three assists vs. Miami (2/5/24)
- Recorded two points and four assists at Florida State (2/10/24)

CAREER STATS/HIGHLIGHTS

				Field G	oals	3-Poir	nt	F-Thre	ows	Rebounds						Scoring				
SEASON	TEAM	GP-GS	MIN/AVG	FG-FGA	FG%	3FG-3FGA	3FG%	FT-FTA	FT%	OFF	DEF	TOT	AVG	PF-FO	Α	TO	BLK	STL	PTS	AVG
2020-21	GTown	26-21	789/30.4	76-218	.349	20-77	.260	35-39	.897	15	74	89	3.4	41-0	82	59	1	30	207	8.0
2021-22	GTown	29-29	934/32.2	130-347	.375	28-102	.275	56-75	.747	13	91	104	3.6	53-1	118	74	2	44	344	11.9
2023-24	UVa	14-1	215/15.4	13-48	.271	2-13	.154	8-16	.500	2	26	28	2.0	19-0	28	11	5	8	36	2.6
TOTAL FO	OR UVa	14-1	215/15.4	13-48	.271	2-13	.154	8-16	.500	2	26	28	2.0	19-0	28	11	5	8	36	2.6
тот	AL	69-51	1939/28.1	219-613	.357	50-192	.260	99-130	.762	30	191	221	3.2	113-1	228	144	8	82	587	8.5

Single Came Highs

Siligle Gaille rights		
Statistic	Value	
Points	23	at Creighton 02/14/22, vs UConn 02/27/22
Rebounds	9	vs St. John's (NY) 02/03/22
Assists	8	vs Seton Hall 02/20/21, at DePaul 02/09/22
Steals	5	vs Marquette 03/10/21
Blocks	2	vs N.C. A&T 11/14/23
FG Made	9	at Creighton 02/14/22
FG Attempts	24	at Creighton 02/14/22
3FG Made	3	4 times
3FG Attempts	7	vs Villanova 01/22/22
FT Made	9	vs Marquette 01/07/22
FT Attempts	10	vs Marquette 01/07/22

2023-24 HARRIS GAME-BY-GAME

				Tota	al	3-Point	ers	Free th	rows	ı	Rebo	unds	5							
Opponent	Date	GS	MIN	FG-FGA	PCT	3FG-3FGA	PCT	FT-FTA	PCT	OFF	DEF	гот	AVG	PF	Α	то	BLK	STL	PTS	AVG
Tarleton St.	11/06/2023		23:31	1-3	.333	0-0	.000	5-8	.625	1	2	3	3.0	3	1	0	0	1	7	7.0
vs Florida	11/10/2023		15:17	3-5	.600	0-1	.000	0-0	.000	0	0	0	1.5	1	2	0	0	2	6	6.5
N.C. A&T	11/14/2023		25:09	0-2	.000	0-0	.000	2-4	.500	0	5	5	2.7	2	3	3	2	2	2	5.0
Texas Southern	11/16/2023	*	27:03	2-6	.333	2-2	1.000	0-0	.000	0	4	4	3.0	2	2	2	0	1	6	5.3
vs Wisconsin	11/20/2023		17:21	0-3	.000	0-1	.000	0-0	.000	0	1	1	2.6	1	0	2	0	0	0	4.2
vs West Virginia	11/22/2023		08:35	0-1	.000	0-1	.000	0-0	.000	0	2	2	2.5	1	0	0	0	0	0	3.5
Virginia Tech	01/17/2024		16:57	2-5	.400	0-2	.000	1-3	.333	0	2	2	2.4	3	5	0	1	1	5	3.7
at Georgia Tech	01/20/2024		10:48	2-6	.333	0-2	.000	0-0	.000	0	1	1	2.3	0	0	0	0	0	4	3.8
NC State	01/24/2024		19:30	0-5	.000	0-1	.000	0-0	.000	0	3	3	2.3	2	2	1	0	0	0	3.3
at Louisville	01/27/2024		08:39	0-2	.000	0-0	.000	0-0	.000	0	1	1	2.2	1	2	1	0	0	0	3.0
Notre Dame	01/31/2024		12:36	2-4	.500	0-1	.000	0-0	.000	0	0	0	2.0	1	3	0	1	0	4	3.1
at Clemson	02/03/2024		05:33	0-1	.000	0-0	.000	0-1	.000	0	1	1	1.9	0	1	0	0	0	0	2.8
Miami (FL)	02/05/2024		13:52	0-1	.000	0-0	.000	0-0	.000	0	2	2	1.9	1	3	0	1	1	0	2.6
at Florida St.	02/10/2024		10:29	1-4	.250	0-2	.000	0-0	.000	1	2	3	2.0	1	4	2	0	0	2	2.6
Totals		1	215:21	13-48	.271	2-13	.154	8-16	.500	2	26	28	2.0	19	28	11	5	8	36	2.6



2 REECE BEEKMAN

Sr. • G • 6-3 • 194 • Milwaukee, Wis. • Scotlandville Magnet (La.)

2023-24 SEASON

- Preseason All-ACC First Team
- Naismith Trophy Preseason 50 Watch List
- John R. Wooden Award Preseason Top-50 Watch List
- Fort Myers Tip-Off All-Tournament Team
- ACC Player of the Week (Jan. 22)
- Nasmith Men's Defensive Player of the Year Watch List
- Tallied game-high 16 points, seven assists and three steals vs. Tarleton State (11/6/23)
- Registered 13 points, five assists and three steals vs. Florida (11/10/23)
- Scored eight points and added a career-high three blocked shots and four steals vs. Texas Southern (11/16/23)
- Scored team-high 17 points along with seven assists and two steals vs. Wisconsin (11/20/23)
- Tallied 12 points, four rebounds, five assists and four steals vs. West Virginia (11/22/23)
- Recorded 12 points, five assists, three steals and two blocks vs. No. 14 Texas A&M (11/29/23)
- Scored 13 points along with eight assists vs. Syracuse (12/2/23)
- Scored a career-high 21 points with six rebounds and five assists vs. Northeastern (12/16/23)
- Led Virginia with 13 points at No. 23 Memphis (12/19/23)
- Registered 17 points, seven assists and two blocked shots vs. Morgan State (12/27/23)
- Netted 15 points along with four assists at Notre Dame (12/30/23)
- Scored 11 points and had eight assists vs. Louisville (1/3/24)
- Scored 12 points along with 10 assists at NC State (1/6/24)
- Led Virginia with 10 points and four assists at Wake Forest (1/13/24)
- Tallied 16 points, four assists and four steals vs. Virginia Tech (1/17/24)
- Recorded 19 points and matched a career high with 11 assists for fourth career double-double at Georgia Tech (1/20/24)
- Tallied 11 points, six assists and three steals vs. NC State (1/24/24)
- Scored nine points along with nine assists and five steals at Louisville (1/27/24)
- Tied a career best with 21 points & added six assists & four steals vs. Notre Dame (1/31/24)
- Surpassed 1,000 career points with 14 at Clemson (2/3/24)
- Netted 16 points along with seven assists vs. Miami (2/5/24)
- Tied a career high with 21 points and added five assists at Florida State (2/10/24)

CAREER STATS/HIGHLIGHTS

				Field G	oals	3-Poi	nt	F-Thro	ws		Rebo	unds							Scor	ring
SEASON	TEAM	GP-GS	MIN/AVG	FG-FGA	FG%	3FG-3FGA	3FG%	FT-FTA	FT%	OFF	DEF	TOT	AVG	PF-FO	Α	то	BLK	STL	PTS	AVG
2020-21	UVa	25-20	733/29.3	42-110	.382	9-37	.243	25-33	.758	5	66	71	2.8	37-0	75	29	10	30	118	4.7
2021-22	UVa	35-35	1228/35.1	115-256	.449	22-65	.338	35-46	.761	15	121	136	3.9	62-2	181	50	25	73	287	8.2
2022-23	UVa	32-32	1044/32.6	104-257	.405	27-77	.351	69-87	.793	17	80	97	3.0	51-0	168	50	17	57	304	9.5
2023-24	UVa	24-24	757/31.5	122-273	.447	22-73	.301	64-85	.753	8	63	71	3.0	30-0	146	48	13	57	330	13.8
TOTA	AL.	116-111	3763/32.4	383-896	.427	80-252	.317	193-251	.769	45	330	375	3.2	180-2	570	177	65	217	1039	9.0

Single Game Highs

g.o -u	,	
Statistic	Value	
Points	21	vs Northeastern 12/16/23, vs Notre Dame 01/31/24, at Florida St. 02/10/24
Rebounds	12	at Louisville 03/05/22
Assists	11	vs Louisville 01/24/22, vs Louisville 03/04/23, at Georgia Tech 01/20/24
Steals	6	vs Navy 11/09/21
Blocks	3	vs Texas Southern 11/16/23
FG Made	9	vs Northeastern 12/16/23
FG Attempts	18	vs Northeastern 12/16/23
3FG Made	4	vs Notre Dame 01/31/24
3FG Attempts	7	vs Notre Dame 01/31/24
FT Made	7	at Florida St. 02/10/24
FT Attempts	11	at Florida St. 02/10/24

2023-24 BEEKMAN GAME-BY-GAME

				Tota	I	3-Point	ers	Free t	hrows		Rebo	unds	5							
Opponent	Date	GS	MIN	FG-FGA	PCT	3FG-3FGA	PCT	FT-FTA	PCT	OFF	DEF	тот	AVG	PF	Α	то	BLK	STL	PTS	AVG
Tarleton St.	11/06/2023	*	27:27	5-9	.556	0-3	.000	6-7	.857	0	4	4	4.0	2	7	0	1	3	16	16.0
vs Florida	11/10/2023	*	33:40	5-13	.385	2-4	.500	1-4	.250	1	2	3	3.5	1	5	1	1	3	13	14.5
N.C. A&T	11/14/2023	*	20:52	2-9	.222	1-3	.333	0-0	.000	0	4	4	3.7	0	7	0	0	1	5	11.3
Texas Southern	11/16/2023	*	27:22	4-11	.364	0-4	.000	0-0	.000	0	3	3	3.5	3	4	3	3	4	8	10.5
vs Wisconsin	11/20/2023	*	34:05	6-12	.500	2-3	.667	3-3	1.000	1	3	4	3.6	1	7	2	0	2	17	11.8
vs West Virginia	11/22/2023	*	35:37	5-11	.455	1-4	.250	1-2	.500	0	4	4	3.7	0	5	4	0	4	12	11.8
Texas A&M	11/29/2023	*	34:30	4-8	.500	0-1	.000	4-4	1.000	0	1	1	3.3	2	5	1	2	3	12	11.9
Syracuse	12/02/2023	*	25:49	5-7	.714	1-1	1.000	2-2	1.000	0	1	1	3.0	0	8	0	1	1	13	12.0
N.C. Central	12/05/2023	*	19:48	3-7	.429	0-2	.000	2-2	1.000	0	4	4	3.1	0	4	0	0	4	8	11.6
Northeastern	12/16/2023	*	33:45	9-18	.500	0-2	.000	3-4	.750	2	4	6	3.4	1	5	1	0	2	21	12.5
at Memphis	12/19/2023	*	33:08	5-8	.625	2-3	.667	1-1	1.000	0	5	5	3.5	2	4	5	0	1	13	12.5
Morgan St.	12/27/2023	*	29:40	8-12	.667	1-3	.333	0-1	.000	0	2	2	3.4	0	7	1	2	1	17	12.9
at Notre Dame	12/30/2023	*	33:35	5-15	.333	0-4	.000	5-8	.625	1	2	3	3.4	1	4	5	0	0	15	13.1
Louisville	01/03/2024	*	30:46	4-7	.571	1-3	.333	2-3	.667	0	1	1	3.2	1	8	2	0	3	11	12.9
at NC State	01/06/2024	*	33:04	4-7	.571	0-0	.000	4-4	1.000	0	2	2	3.1	2	10	1	0	1	12	12.9
at Wake Forest	01/13/2024	*	30:25	3-12	.250	2-5	.400	2-2	1.000	0	2	2	3.1	3	4	1	0	1	10	12.7
Virginia Tech	01/17/2024	*	37:48	6-13	.462	2-3	.667	2-3	.667	0	4	4	3.1	0	4	4	0	4	16	12.9
at Georgia Tech	01/20/2024	*	33:27	7-16	.438	2-6	.333	3-3	1.000	0	6	6	3.3	1	11	3	0	2	19	13.2
NC State	01/24/2024	*	39:46	4-12	.333	0-1	.000	3-5	.600	2	2	4	3.3	1	6	3	1	3	11	13.1
at Louisville	01/27/2024	*	30:15	3-9	.333	0-3	.000	3-4	.750	0	0	0	3.2	2	9	2	1	5	9	12.9
Notre Dame	01/31/2024	*	33:33	7-13	.538	4-7	.571	3-4	.750	0	0	0	3.0	1	6	5	0	4	21	13.3
at Clemson	02/03/2024	*	35:36	5-17	.294	0-4	.000	4-4	1.000	0	0	0	2.9	0	4	0	0	3	14	13.3
Miami (FL)	02/05/2024	*	26:39	6-11	.545	1-1	1.000	3-4	.750	0	4	4	2.9	2	7	1	1	0	16	13.4
at Florida St.	02/10/2024	*	36:14	7-16	.438	0-3	.000	7-11	.636	1	3	4	3.0	4	5	3	0	2	21	13.8
Totals		24	756:51	122-273	.447	22-73	.301	64-85	.753	8	63	71	3.0	30	146	48	13	57	330	13.8



4 ANDREW ROHDE

So. • G • 6-6 • 202 • Milwaukee, Wis. • St. Thomas (Minn.)

2023-24 SEASON

- Tallied six points and three assists in UVA debut vs. Tarleton State (11/6/23)
- Recorded seven points, two rebounds, two assists and two steals vs. Florida (11/10/23)
- Totaled six points, five assists and three rebounds vs. North Carolina A&T (11/14/23)
- Recorded six points, three rebounds and three steals vs. Texas Southern (11/16/23)
- Totaled 13 points, six rebounds and three assists vs. No. 14 Texas A&M (11/29/23)
- Scored 10 points and added four assists and three rebounds vs. Syracuse (12/2/23) Dished out six assists vs. NCCU (12/5/23) and Northeastern (12/16/23)
- Collected 10 points, five rebounds, four assists and three steals vs. Morgan State (12/27/23) Scored eight points vs. Louisville (1/3/24)
- Netted six points at Wake Forest (1/13/24)
- Tallied five points, four assists and no turnovers at Georgia Tech (1/20/24)
- Scored seven points and added three steals at Louisville (1/27/24)
- Recorded eight points, four assists and one steal at Florida State (2/10/24)

CAREER STATS/HIGHLIGHTS


				Field G	oals	3-Poi	nt	F-Thro	ws		Rebo	unds	,						Sco	ring
SEASON	TEAM	GP-GS	MIN/AVG	FG-FGA	FG%	3FG-3FGA	3FG%	FT-FTA	FT%	OFF	DEF	TOT	AVG	PF-FO	Α	то	BLK	STL	PTS	AVG
2022-23	UST	31-31	1019/32.9	189-422	.448	56-175	.320	97-119	.815	25	91	116	3.7	67-0	113	69	3	52	531	17.1
2023-24	UVa	24-23	645/26.9	45-143	.315	22-80	.275	6-14	.429	1	48	49	2.0	21-0	70	29	1	15	118	4.9
TOTAL FO	OR UVa	24-23	645/26.9	45-143	.315	22-80	.275	6-14	.429	1	48	49	2.0	21-0	70	29	1	15	118	4.9
TOTA	4L	55-54	1664/30.3	234-565	.414	78-255	.306	103-133	.774	26	139	165	3.0	88-0	183	98	4	67	649	11.8

Single Game Highs

Statistic	Value	
Points	27	at North Dakota 02/25/23
Rebounds	9	at Montana St. 12/08/22
Assists	8	vs Merrimack 11/19/22, vs Omaha 01/07/23, vs South Dakota St. 01/26/23
Steals	5	at North Dakota St. 02/23/23
Blocks	1	4 times
FG Made	11	at North Dakota 02/25/23
FG Attempts	22	vs Oral Roberts 03/06/23
3FG Made	4	4 times
3FG Attempts	9	at South Dakota 12/29/22, vs South Dakota 01/28/23, vs Oral Roberts 03/06/23
FT Made	10	at Omaha 02/02/23
FT Attempts	10	at South Dakota 12/29/22, vs Omaha 01/07/23, at Omaha 02/02/23

2023-24 ROHDE GAME-BY-GAME

				Tota	al	3-Point	ers	Free tl	hrows		Rebo	unds	5							
Opponent	Date	GS	MIN	FG-FGA	PCT	3FG-3FGA	PCT	FT-FTA	PCT	OFF	DEF	тот	AVG	PF	Α	то	BLK	STL	PTS	AVG
Tarleton St.	11/06/2023	*	25:56	2-8	.250	2-5	.400	0-0	.000	0	3	3	3.0	0	1	2	0	0	6	6.0
vs Florida	11/10/2023	*	35:39	3-6	.500	1-3	.333	0-0	.000	1	1	2	2.5	1	2	1	0	2	7	6.5
N.C. A&T	11/14/2023	*	23:14	3-7	.429	0-3	.000	0-0	.000	0	3	3	2.7	0	5	2	0	0	6	6.3
Texas Southern	11/16/2023	*	28:34	2-5	.400	1-1	1.000	1-2	.500	0	3	3	2.8	0	3	3	0	1	6	6.3
vs Wisconsin	11/20/2023	*	30:01	2-6	.333	1-3	.333	0-0	.000	0	2	2	2.6	1	3	0	0	0	5	6.0
vs West Virginia	11/22/2023	*	28:30	2-4	.500	0-1	.000	2-4	.500	0	1	1	2.3	0	1	0	0	0	6	6.0
Texas A&M	11/29/2023	*	37:06	5-14	.357	3-8	.375	0-0	.000	0	6	6	2.9	2	3	3	0	0	13	7.0
Syracuse	12/02/2023	*	30:54	4-8	.500	2-4	.500	0-0	.000	0	3	3	2.9	0	4	1	0	1	10	7.4
N.C. Central	12/05/2023	*	21:52	1-4	.250	1-3	.333	0-2	.000	0	1	1	2.7	0	6	1	1	0	3	6.9
Northeastern	12/16/2023	*	31:28	0-5	.000	0-3	.000	0-1	.000	0	2	2	2.6	1	6	0	0	0	0	6.2
at Memphis	12/19/2023	*	22:21	0-5	.000	0-4	.000	0-0	.000	0	2	2	2.5	3	4	1	0	1	0	5.6
Morgan St.	12/27/2023	*	30:36	4-8	.500	2-5	.400	0-0	.000	0	5	5	2.8	0	4	1	0	3	10	6.0
at Notre Dame	12/30/2023	*	29:31	2-8	.250	1-4	.250	0-1	.000	0	2	2	2.7	1	1	0	0	0	5	5.9
Louisville	01/03/2024	*	30:33	3-9	.333	2-6	.333	0-0	.000	0	2	2	2.6	2	2	0	0	0	8	6.1
at NC State	01/06/2024	*	30:59	1-6	.167	0-3	.000	0-0	.000	0	3	3	2.7	0	2	3	0	0	2	5.8
at Wake Forest	01/13/2024		30:41	3-7	.429	0-3	.000	0-0	.000	0	1	1	2.6	2	2	1	0	1	6	5.8
Virginia Tech	01/17/2024	*	24:59	0-4	.000	0-3	.000	0-0	.000	0	2	2	2.5	1	3	0	0	1	0	5.5
at Georgia Tech	01/20/2024	*	31:05	2-6	.333	1-3	.333	0-0	.000	0	0	0	2.4	2	4	0	0	1	5	5.4
NC State	01/24/2024	*	11:55	0-2	.000	0-2	.000	0-0	.000	0	1	1	2.3	1	0	2	0	0	0	5.2
at Louisville	01/27/2024	*	28:28	2-6	.333	2-4	.500	1-2	.500	0	2	2	2.3	0	4	4	0	3	7	5.3
Notre Dame	01/31/2024	*	12:29	0-3	.000	0-2	.000	0-0	.000	0	0	0	2.2	0	3	0	0	0	0	5.0
at Clemson	02/03/2024	*	20:30	1-3	.333	1-2	.500	0-0	.000	0	1	1	2.1	0	1	2	0	0	3	4.9
Miami (FL)	02/05/2024	*	15:44	1-4	.250	0-2	.000	0-0	.000	0	1	1	2.1	1	2	1	0	0	2	4.8
at Florida St.	02/10/2024	*	31:46	2-5	.400	2-3	.667	2-2	1.000	0	1	1	2.0	3	4	1	0	1	8	4.9
Totals		23	644:50	45-143	.315	22-80	.275	6-14	.429	1	48	49	2.0	21	70	29	1	15	118	4.9



10 TAINE MURRAY

Jr. • G • 6-5 • 208 • Auckland, N.Z. • Rosmini College

2023-24 SEASON

- Scored five points off the bench vs. Tarleton State (11/6/23)
- Netted seven points, one assist and one blocked shot vs. North Carolina A&T (11/14/23)
- Tallied four points and three rebounds vs. Texas Southern (11/16/23)
- Scored seven points and had two rebounds vs. Syracuse (12/2/23)
- Netted three points and two assists vs. Morgan State (12/27/23)

- Netted tiffee points and two assists vs. Morgan state (12/27/25)
 Scored 12 points (5-6 FG) vs. Louisville (1/3/24)
 Drilled a 3-pointe at Wake Forest (1/13/24)
 Contributed 11 points (3-4 FGs, 2-2 3FGs, 3-4 FTs) vs. NC State (1/24/24)
 Scored four points along with a career-best four assists vs. Notre Dame (1/31/24)
- Scored three points and tied a career high with four assists vs. Miami (2/5/24)
- Recorded three points and one blocked shot at Florida State (2/10/24)

CAREER STATS/HIGHLIGHTS

				Field G	ioals	3-Poi	nt	F-Thr	ows		Rebo	unds	5						Sco	ring
SEASON	TEAM	GP-GS	MIN/AVG	FG-FGA	FG%	3FG-3FGA	3FG%	FT-FTA	FT%	OFF	DEF	тот	AVG	PF-FO	Α	то	BLK	STL	PTS	AVG
2021-22	UVa	19-0	143/7.5	13-33	.394	8-23	.348	4-8	.500	6	11	17	0.9	14-0	2	4	1	2	38	2.0
2022-23	UVa	13-0	93/7.2	6-19	.316	2-12	.167	4-6	.667	0	12	12	0.9	5-0	3	3	2	0	18	1.4
2023-24	UVa	23-0	295/12.8	24-46	.522	12-25	.480	10-16	.625	3	27	30	1.3	16-0	23	7	4	5	70	3.0
TOTA	٩L	55-0	532/9.7	43-98	.439	22-60	.367	18-30	.600	9	50	59	1.1	35-0	28	14	7	7	126	2.3

Single Game Highs

g.c -ag	-	
Statistic	Value	
Points	14	vs lowa 11/29/21
Rebounds	4	vs UMES 11/25/22, vs N.C. Central 12/05/23, at NC State 01/06/24
Assists	4	vs Notre Dame 01/31/24, vs Miami (FL) 02/05/24
Steals	1	7 times
Blocks	1	7 times
FG Made	5	vs Iowa 11/29/21, vs Louisville 01/03/24
FG Attempts	7	vs Iowa 11/29/21
3FG Made	4	vs Iowa 11/29/21
3FG Attempts	6	vs lowa 11/29/21
FT Made	3	vs NC State 01/24/24
FT Attempts	4	vs NC State 01/24/24

2023-24 MURRAY GAME-BY-GAME

				Tot	al	3-Point	ers	Free ti	nrows		Rebo	unds	5							
Opponent	Date	GS	MIN	FG-FGA	PCT	3FG-3FGA	PCT	FT-FTA	PCT	OFF	DEF	тот	AVG	PF	Α	то	BLK	STL	PTS	AVG
Tarleton St.	11/06/2023		10:57	2-2	1.000	0-0	.000	1-2	.500	0	1	1	1.0	2	0	1	0	0	5	5.0
N.C. A&T	11/14/2023		22:35	2-4	.500	1-2	.500	2-2	1.000	0	0	0	0.5	1	1	0	1	0	7	6.0
Texas Southern	11/16/2023		20:52	1-2	.500	1-2	.500	1-2	.500	0	3	3	1.3	1	0	2	0	0	4	5.3
vs Wisconsin	11/20/2023		05:59	0-2	.000	0-1	.000	0-0	.000	0	0	0	1.0	0	0	0	0	0	0	4.0
vs West Virginia	11/22/2023		05:00	0-0	.000	0-0	.000	0-0	.000	0	0	0	0.8	0	0	0	0	0	0	3.2
Texas A&M	11/29/2023		05:23	0-1	.000	0-0	.000	0-0	.000	0	1	1	0.8	0	1	0	0	0	0	2.7
Syracuse	12/02/2023		11:58	2-3	.667	2-3	.667	1-2	.500	1	1	2	1.0	0	0	1	0	1	7	3.3
N.C. Central	12/05/2023		16:43	0-0	.000	0-0	.000	0-0	.000	0	4	4	1.4	2	1	1	0	0	0	2.9
Northeastern	12/16/2023		03:16	0-0	.000	0-0	.000	0-0	.000	0	0	0	1.2	0	0	0	0	0	0	2.6
at Memphis	12/19/2023		18:00	0-2	.000	0-2	.000	0-0	.000	0	2	2	1.3	2	3	1	0	0	0	2.3
Morgan St.	12/27/2023		16:27	1-4	.250	1-4	.250	0-0	.000	0	1	1	1.3	1	2	0	0	1	3	2.4
at Notre Dame	12/30/2023		14:06	1-1	1.000	0-0	.000	0-2	.000	1	0	1	1.3	1	0	0	0	0	2	2.3
Louisville	01/03/2024		18:15	5-6	.833	2-3	.667	0-0	.000	0	0	0	1.2	0	2	0	0	1	12	3.1
at NC State	01/06/2024		17:47	0-2	.000	0-0	.000	0-0	.000	1	3	4	1.4	0	1	0	0	1	0	2.9
at Wake Forest	01/13/2024		09:11	1-1	1.000	1-1	1.000	0-0	.000	0	1	1	1.3	1	1	0	0	0	3	2.9
Virginia Tech	01/17/2024		02:34	0-1	.000	0-0	.000	0-0	.000	0	0	0	1.3	0	0	0	0	0	0	2.7
at Georgia Tech	01/20/2024		02:54	1-1	1.000	0-0	.000	0-0	.000	0	0	0	1.2	0	0	0	0	0	2	2.6
NC State	01/24/2024		18:36	3-4	.750	2-2	1.000	3-4	.750	0	2	2	1.2	0	1	0	0	0	11	3.1
at Louisville	01/27/2024		17:27	1-2	.500	0-1	.000	0-0	.000	0	2	2	1.3	1	1	0	1	0	2	3.1
Notre Dame	01/31/2024		20:03	2-6	.333	0-2	.000	0-0	.000	0	1	1	1.3	1	4	1	1	0	4	3.1
at Clemson	02/03/2024		08:47	0-0	.000	0-0	.000	2-2	1.000	0	2	2	1.3	1	1	0	0	0	2	3.0
Miami (FL)	02/05/2024		19:12	1-1	1.000	1-1	1.000	0-0	.000	0	3	3	1.4	0	4	0	0	1	3	3.0
at Florida St.	02/10/2024		09:18	1-1	1.000	1-1	1.000	0-0	.000	0	0	0	1.3	2	0	0	1	0	3	3.0
Totals		0	295:21	24-46	.522	12-25	.480	10-16	.625	3	27	30	1.3	16	23	7	4	5	70	3.0



1 ISAAC MCKNEELY

So. • G • 6-4 • 188 • Poca, W.Va. • Poca

2023-24 SEASON

- Scored 15 points and made four 3-pointers vs. Tarleton State (11/6/23)
- · Scored nine points and matched career high with six rebounds vs. Florida (11/10/23)
- Had eight points before leaving with ankle injury vs. North Carolina A&T (11/14/23)
- Missed the Texas Southern game (11/16/23) with an ankle injury
- Scored nine points vs. Wisconsin (11/20/23)
- Tallied eight points and five rebounds vs. West Virginia (11/22/23)
- Scored 10 points vs. No. 14 Texas A&M (11/29/23)
- Netted (22) on a career-high six 3-pointers vs. Syracuse (12/2/23)
 Collected 22 points and tied a career best with six 3-pointers vs. NCCU (12/5/23)
- Scored 18 points (7-11 FG) vs. Louisville (1/3/24)
- Scored 18 points (4-7 3FG) at NC State (1/6/24)
- Tied a career high with six 3-pointers en route to 20 points at Georgia Tech (1/20/24)
- Scored 10 points vs. NC State (1/24/24) Netted nine points on a trio of 3-pointers at Louisville (1/27/24)
- Scored 11 points (3-5 3FG) vs. Notre Dame (1/31/24)
- Converted four-point play en route to 14 points at Clemson (2/3/24)
- Scored nine points along with six rebounds and four assists vs. Miami (2/5/24)
- Scored a career-high 29 points (8-12 FG, 5-7 3FG, 8-9 FT) at Florida State (2/10/24)

CAREER STATS/HIGHLIGHTS

				Field G	oals	3-Poi	nt	F-Thr	ows		Rebo	unds	i						Sco	ring
SEASON	TEAM	GP-GS	MIN/AVG	FG-FGA	FG%	3FG-3FGA	3FG%	FT-FTA	FT%	OFF	DEF	TOT	AVG	PF-FO	Α	TO	BLK	STL	PTS	AVG
2022-23	UVa	33-1	708/21.5	77-182	.423	51-130	.392	17-24	.708	7	66	73	2.2	44-0	23	21	4	12	222	6.7
2023-24	UVa	23-23	721/31.4	97-230	.422	59-123	.480	31-35	.886	4	69	73	3.2	35-0	40	26	3	15	284	12.3
TOT	AL	56-24	1430/25.5	174-412	.422	110-253	.435	48-59	.814	11	135	146	2.6	79-0	63	47	7	27	506	9.0

Cinala Cama Highs

Single Game Hi	gns	
Statistic	Value	
Points	29	at Florida St. 02/10/24
Rebounds	6	at North Carolina 02/25/23, vs Florida 11/10/23, vs Miami (FL) 02/05/24
Assists	4	vs Tarleton St. 11/06/23, vs Morgan St. 12/27/23, vs Miami (FL) 02/05/24
Steals	2	5 times
Blocks	2	vs NC State 02/07/23
FG Made	8	vs Syracuse 12/02/23, vs N.C. Central 12/05/23, at Florida St. 02/10/24
FG Attempts	16	vs NC State 01/24/24
3FG Made	6	vs Syracuse 12/02/23, vs N.C. Central 12/05/23, at Georgia Tech 01/20/24
3FG Attempts	9	at Georgia Tech 01/20/24, vs NC State 01/24/24
FT Made	8	at Florida St. 02/10/24
FT Attempts	9	at Florida St. 02/10/24

2023-24 MCKNEELY GAME-BY-GAME

				Tota	ıl	3-Point	ers	Free t	hrows	l	Rebo	unds	5							
Opponent	Date	GS	MIN	FG-FGA	PCT	3FG-3FGA	PCT	FT-FTA	PCT	OFF	DEF	тот	AVG	PF	A	то	BLK	STL	PTS	AVG
Tarleton St.	11/06/2023	*	28:47	4-8	.500	4-8	.500	3-4	.750	0	4	4	4.0	3	4	3	0	1	15	15.0
vs Florida	11/10/2023	*	35:24	3-10	.300	2-4	.500	1-2	.500	0	6	6	5.0	2	1	1	1	0	9	12.0
N.C. A&T	11/14/2023	*	14:28	3-4	.750	2-2	1.000	0-0	.000	0	1	1	3.7	1	1	0	1	0	8	10.7
vs Wisconsin	11/20/2023	*	32:34	3-7	.429	1-1	1.000	2-2	1.000	0	1	1	3.0	1	0	1	0	1	9	10.3
vs West Virginia	11/22/2023	*	35:39	2-9	.222	2-5	.400	2-2	1.000	0	5	5	3.4	1	2	2	0	1	8	9.8
Texas A&M	11/29/2023	*	31:59	4-11	.364	2-7	.286	0-0	.000	0	1	1	3.0	1	2	1	0	0	10	9.8
Syracuse	12/02/2023	*	26:26	8-11	.727	6-8	.750	0-0	.000	0	5	5	3.3	2	2	0	0	0	22	11.6
N.C. Central	12/05/2023	*	25:57	8-11	.727	6-8	.750	0-0	.000	0	2	2	3.1	0	1	0	1	0	22	12.9
Northeastern	12/16/2023	*	36:44	3-12	.250	2-6	.333	0-0	.000	1	3	4	3.2	2	0	1	0	2	8	12.3
at Memphis	12/19/2023	*	32:05	1-8	.125	0-5	.000	4-4	1.000	0	1	1	3.0	1	2	4	0	0	6	11.7
Morgan St.	12/27/2023	*	25:15	2-7	.286	2-6	.333	0-0	.000	0	2	2	2.9	0	4	0	0	2	6	11.2
at Notre Dame	12/30/2023	*	33:24	2-7	.286	1-3	.333	2-3	.667	0	4	4	3.0	2	2	1	0	2	7	10.8
Louisville	01/03/2024	*	19:25	7-11	.636	4-7	.571	0-0	.000	0	2	2	2.9	4	2	0	0	0	18	11.4
at NC State	01/06/2024	*	31:54	6-13	.462	4-7	.571	2-2	1.000	0	3	3	2.9	2	0	3	0	2	18	11.9
at Wake Forest	01/13/2024	*	35:43	2-10	.200	0-2	.000	4-4	1.000	0	5	5	3.1	2	0	0	0	0	8	11.6
Virginia Tech	01/17/2024	*	34:21	3-8	.375	0-2	.000	2-2	1.000	0	2	2	3.0	1	3	1	0	1	8	11.4
at Georgia Tech	01/20/2024	*	37:30	7-13	.538	6-9	.667	0-0	.000	0	5	5	3.1	1	1	2	0	0	20	11.9
NC State	01/24/2024	*	41:57	4-16	.250	2-9	.222	0-0	.000	0	2	2	3.1	1	2	3	0	0	10	11.8
at Louisville	01/27/2024	*	30:15	3-8	.375	3-4	.750	0-0	.000	0	2	2	3.0	3	1	1	0	1	9	11.6
Notre Dame	01/31/2024	*	33:51	4-10	.400	3-5	.600	0-0	.000	0	2	2	3.0	1	2	0	0	0	11	11.6
at Clemson	02/03/2024	*	33:22	6-15	.400	1-5	.200	1-1	1.000	0	3	3	3.0	2	2	0	0	0	14	11.7
Miami (FL)	02/05/2024	*	30:03	4-9	.444	1-3	.333	0-0	.000	2	4	6	3.1	2	4	0	0	2	9	11.6
at Florida St.	02/10/2024	*	34:21	8-12	.667	5-7	.714	8-9	.889	1	4	5	3.2	0	2	2	0	0	29	12.3
Totals		23	721:24	97-230	.422	59-123	.480	31-35	.886	4	69	73	3.2	35	40	26	3	15	284	12.3



12 ELIJAH GERTRUDE

Fr. • G • 6-4 • 185 • Jersey City, N.J. • Hudson Regional Catholic

2023-24 SEASON

- Made his collegiate debut vs. No. 14 Texas A&M
 Scored six points and had two steals vs. Syracuse (12/2/23)
- Scored season-high 13 points vs. NCCU (12/5/23)
 Tallied five points and five rebounds vs. Northeastern
- (12/16/23)
 Scored four points and blocked two shots vs. Morgan State (12/27/23)
- Tallied six points, three rebounds and two steals at Notre Dame (12/30/23)
- Scored two points at Louisville (1/27/24)
- Contributed two points and two rebounds vs. Miami (2/5/24)

CAREER STATS/HIGHLIGHTS

				Field G	ioals	3-Poir	nt	F-Thr	ows	1	Rebo	und	5						Sco	ring
SEASON TE	AM	GP-GS	MIN/AVG	FG-FGA	FG%	3FG-3FGA	3FG%	FT-FTA	FT%	OFF	DEF	тот	AVG	PF-FO	Α	то	BLK	STL	PTS	AVG
2023-24 U	Va	12-0	118/9.8	17-43	.395	1-12	.083	7-10	.700	1	14	15	1.3	14-0	5	10	7	8	42	3.5
TOTAL		12-0	118/9.8	17-43	.395	1-12	.083	7-10	.700	1	14	15	1.3	14-0	5	10	7	8	42	3.5

Single Game Highs

Jiligie Gaille Highs	,	
Statistic	Value	
Points	13	vs N.C. Central 12/05/23
Rebounds	5	vs Northeastern 12/16/23
Assists	1	5 times
Steals	2	4 times
Blocks	2	vs Morgan St. 12/27/23
FG Made	6	vs N.C. Central 12/05/23
FG Attempts	11	vs N.C. Central 12/05/23
3FG Made	1	vs N.C. Central 12/05/23
3FG Attempts	5	vs N.C. Central 12/05/23
FT Made	3	vs Northeastern 12/16/23
FT Attempts	5	vs Northeastern 12/16/23

2023-24 GERTRUDE GAME-BY-GAME

				Tota	al	3-Pointe	ers	Free th	nrows		Rebo	und	5							
Opponent	Date	GS	MIN	FG-FGA	PCT	3FG-3FGA	PCT	FT-FTA	PCT	OFF	DEF	тот	AVG	PF	Α	то	BLK	STL	PTS	AVG
Texas A&M	11/29/2023		07:37	0-1	.000	0-1	.000	0-0	.000	0	1	1	1.0	1	0	0	1	0	0	0.0
Syracuse	12/02/2023		18:04	2-5	.400	0-1	.000	2-2	1.000	0	1	1	1.0	1	1	3	1	2	6	3.0
N.C. Central	12/05/2023		16:46	6-11	.545	1-5	.200	0-0	.000	0	0	0	0.7	4	1	0	0	0	13	6.3
Northeastern	12/16/2023		14:47	1-3	.333	0-0	.000	3-5	.600	0	5	5	1.8	1	0	0	1	2	5	6.0
at Memphis	12/19/2023		11:22	2-5	.400	0-1	.000	0-1	.000	0	1	1	1.6	2	0	3	0	2	4	5.6
Morgan St.	12/27/2023		12:52	2-3	.667	0-0	.000	0-0	.000	1	0	1	1.5	2	1	0	2	0	4	5.3
at Notre Dame	12/30/2023		10:34	2-4	.500	0-0	.000	2-2	1.000	0	3	3	1.7	0	0	2	0	2	6	5.4
Louisville	01/03/2024		07:06	0-3	.000	0-2	.000	0-0	.000	0	0	0	1.5	1	1	0	0	0	0	4.8
at NC State	01/06/2024		07:32	0-2	.000	0-1	.000	0-0	.000	0	1	1	1.4	1	0	0	1	0	0	4.2
at Wake Forest	01/13/2024		02:26	0-1	.000	0-0	.000	0-0	.000	0	0	0	1.3	0	1	1	0	0	0	3.8
at Louisville	01/27/2024		04:56	1-3	.333	0-1	.000	0-0	.000	0	0	0	1.2	0	0	0	0	0	2	3.6
Miami (FL)	02/05/2024		03:40	1-2	.500	0-0	.000	0-0	.000	0	2	2	1.3	1	0	1	1	0	2	3.5
Totals		0	117:42	17-43	.395	1-12	.083	7-10	.700	1	14	15	1.3	14	5	10	7	8	42	3.5



13 RYAN DUNN

So. • G • 6-8 • 216 • Freeport, N.Y. • Perkiomen School

2023-24 SEASON

- Nasmith Men's Defensive Player of the Year Watch List
 Collected nine points, seven rebounds, two blocks and one steal vs. Tarleton State (11/6/23)
- Tallied six points, eight rebounds along with school record-tying seven steals vs. Florida (11/10/23)
- Netted 13 points, 11 rebounds, three blocked shots

and two steals vs. North Carolina A&T (11/14/23)

- Scored 15 points along with career highs in free throws (8) and free throws attempted (9), and four blocked shots and added three steals vs. Texas Southern (11/16/23)
- Registered six points, six rebounds, two steals and five blocked shots vs. Wisconsin (11/20/23)
- Tallied 13 points, five rebounds, two steals and one blocked shot vs. West Virginia (11/22/23)
- Recorded 12 points, five rebounds, five blocked shots and three steals vs. No. 14 Texas A&M (11/29/23)
- Tallied six points, six rebounds and two assists vs. NCCU (12/5/23)
- Totaled 11 points, 11 rebounds, two blocked shots and two steals at No. 23 Memphis (12/19/23)
- Scored eight points along with a game-high 10 rebounds vs. Morgan State (12/27/23)
- Had 13 points and five rebounds at Notre Dame (12/30/23)
- Recorded third double-double with 15 points and 10 rebounds along with three blocked shots vs. Louisville (1/3/24)
- Scored 16 points (7-9 FG) and added seven rebounds at NC State (1/6/24)
- Registered six points, seven rebounds, one block and one steal vs. Virginia Tech (1/17/24)
- Tallied nine points and game highs in rebounds (10) and blocks (3) at Georgia Tech (1/20/24)
- Recorded 13 points, 12 rebounds and six blocked shots vs. NC State (1/24/24)
- Collected 19 points and 11 rebounds for his fifth double-double at Louisville (1/27/24)
- Scored five points and pulled down 10 rebounds at Clemson (2/3/24)
- Tallied eight points, eight rebounds, two blocked shots and two steals vs. Miami (2/5/24)

CAREER STATS/HIGHLIGHTS

				Field G	oals	3-Poir	nt	F-Thr	ows		Rebo	unds							Sco	ring
SEASON	TEAM	GP-GS	MIN/AVG	FG-FGA	FG%	3FG-3FGA	3FG%	FT-FTA	FT%	OFF	DEF	TOT	AVG	PF-FO	Α	то	BLK	STL	PTS	AVG
2022-23	UVa	31-0	401/12.9	33-62	.532	5-16	.313	11-22	.500	19	72	91	2.9	41-1	9	14	33	13	82	2.6
2023-24	UVa	24-24	650/27.1	87-149	.584	6-25	.240	37-64	.578	56	115	171	7.1	44-1	21	19	50	37	217	9.0
TOT	AL	55-24	1051/19.1	120-211	.569	11-41	.268	48-86	.558	75	187	262	4.8	85-2	30	33	83	50	299	5.4

Single Game Highs

Single Game Highs		
Statistic	Value	
Points	19	at Louisville 01/27/24
Rebounds	12	vs NC State 01/24/24
Assists	3	at Florida St. 02/10/24
Steals	7	vs Florida 11/10/23
Blocks	6	vs NC State 01/24/24
FG Made	8	at Louisville 01/27/24
FG Attempts	14	at Memphis 12/19/23
3FG Made	2	vs Texas A&M 11/29/23
3FG Attempts	4	vs Texas A&M 11/29/23
FT Made	8	vs Texas Southern 11/16/23
FT Attempts	9	vs Texas Southern 11/16/23

2023-24 DUNN GAME-BY-GAME

				Tota	al	3-Point	ers	Free t	nrows		Rebo	unds	3							
Opponent	Date	GS	MIN	FG-FGA	PCT	3FG-3FGA	PCT	FT-FTA	PCT	OFF	DEF	TOT	AVG	PF	Α	то	BLK	STL	PTS	AVG
Tarleton St.	11/06/2023	*	21:04	2-3	.667	1-2	.500	4-8	.500	2	5	7	7.0	2	1	0	2	1	9	9.0
vs Florida	11/10/2023	*	32:47	3-7	.429	0-3	.000	0-0	.000	1	7	8	7.5	2	2	1	0	7	6	7.5
N.C. A&T	11/14/2023	*	21:13	4-5	.800	0-0	.000	5-6	.833	4	7	11	8.7	1	1	0	3	2	13	9.3
Texas Southern	11/16/2023	*	24:47	3-5	.600	1-3	.333	8-9	.889	2	3	5	7.8	2	2	0	4	3	15	10.8
vs Wisconsin	11/20/2023	*	26:28	3-6	.500	0-2	.000	0-0	.000	0	6	6	7.4	3	0	1	5	2	6	9.8
vs West Virginia	11/22/2023	*	28:58	5-11	.455	0-3	.000	3-6	.500	2	3	5	7.0	3	0	1	1	2	13	10.3
Texas A&M	11/29/2023	*	36:07	4-8	.500	2-4	.500	2-2	1.000	0	5	5	6.7	0	0	1	5	3	12	10.6
Syracuse	12/02/2023	*	21:56	2-4	.500	0-2	.000	0-0	.000	1	3	4	6.4	3	2	0	2	2	4	9.8
N.C. Central	12/05/2023	*	20:33	3-3	1.000	0-0	.000	0-0	.000	1	5	6	6.3	2	2	0	1	1	6	9.3
Northeastern	12/16/2023	*	28:45	2-5	.400	0-1	.000	1-2	.500	1	3	4	6.1	1	1	2	2	0	5	8.9
at Memphis	12/19/2023	*	26:20	5-14	.357	0-1	.000	1-3	.333	8	3	11	6.5	2	0	1	2	2	11	9.1
Morgan St.	12/27/2023	*	24:23	3-9	.333	0-0	.000	2-6	.333	5	5	10	6.8	2	0	1	1	2	8	9.0
at Notre Dame	12/30/2023	*	24:09	6-9	.667	0-0	.000	1-2	.500	4	1	5	6.7	3	1	2	0	1	13	9.3
Louisville	01/03/2024	*	31:02	7-8	.875	0-0	.000	1-3	.333	2	8	10	6.9	1	1	1	3	1	15	9.7
at NC State	01/06/2024	*	32:11	7-9	.778	1-2	.500	1-3	.333	2	5	7	6.9	3	1	1	1	1	16	10.1
at Wake Forest	01/13/2024	*	23:02	1-4	.250	0-0	.000	2-2	1.000	0	1	1	6.6	0	0	1	1	3	4	9.8
Virginia Tech	01/17/2024	*	25:46	3-4	.750	0-0	.000	0-0	.000	1	6	7	6.6	2	0	1	1	1	6	9.5
at Georgia Tech	01/20/2024	*	32:11	4-4	1.000	1-1	1.000	0-2	.000	5	5	10	6.8	2	2	1	3	0	9	9.5
NC State	01/24/2024	*	35:30	6-10	.600	0-1	.000	1-2	.500	4	8	12	7.1	0	1	1	6	0	13	9.7
at Louisville	01/27/2024	*	29:20	8-10	.800	0-0	.000	3-4	.750	2	9	11	7.3	1	1	1	2	0	19	10.2
Notre Dame	01/31/2024	*	27:25	0-1	.000	0-0	.000	0-0	.000	2	3	5	7.1	1	0	1	2	1	0	9.7
at Clemson	02/03/2024	*	27:21	2-5	.400	0-0	.000	1-2	.500	4	6	10	7.3	3	0	1	1	0	5	9.5
Miami (FL)	02/05/2024	*	28:29	4-5	.800	0-0	.000	0-0	.000	2	6	8	7.3	0	0	0	2	2	8	9.4
at Florida St.	02/10/2024	*	19:45	0-0	.000	0-0	.000	1-2	.500	1	2	3	7.1	5	3	0	0	0	1	9.0
Totals		24	649:33	87-149	.584	6-25	.240	37-64	.578	56	115	171	7.1	44	21	19	50	37	217	9.0



22 JORDAN MINOR

Gr. • F • 6-8 • 242 • Kingston, Mass. • Merrimack

2023-24 SEASON

- Collected three rebounds in UVA debut vs. Tarleton State (11/6/23)
- Scored six points along with two rebounds vs. North Carolina A&T (11/14/23)
- Totaled two rebounds vs. No. 14 Texas A&M (11/29/23)
- Tallied two points and two rebounds at No. 23

Memphis (12/19/23)

- Scored six points along with two rebounds vs. Morgan State (12/27/23)
- Tallied six points and three rebounds at NC State (1/6/24)
- Registered nine point and five rebounds in 22 minutes in first start at Wake Forest (1/13/24)
- Scored season-high 16 points along with five rebounds in 26 minutes vs. Virginia Tech
- Reached double figures with 11 points in third start at Georgia Tech (1/20/24)
 Tallied 10 points and nine rebounds in 30 minutes vs. NC State (1/24/24)
- Collected six points and five rebounds vs. Notre Dame (1/31/24)
- Scored nine points along with nine rebounds and two blocked shots at Clemson (2/3/24)

CAREER STATS/HIGHLIGHTS

					Field Go	als	3-Poi	nt	F-Thro	ws		Rebo	unds							Sco	ring
SEASO	NC	TEAM	GP-GS	MIN/AVG	FG-FGA	FG%	3FG-3FGA	3FG%	FT-FTA	FT%	OFF	DEF	TOT	AVG	PF-FO	Α	то	BLK	STL	PTS	AVG
2019-	20	Merri	31-0	505/16.3	70-137	.511	2-5	.400	50-90	.556	79	58	137	4.4	76-0	24	40	32	7	192	6.2
2020-	21	Merri	18-18	527/29.3	83-173	.480	1-7	.143	49-84	.583	54	91	145	8.1	69-7	32	56	25	15	216	12.0
2021-	22	Merri	30-30	910/30.3	182-346	.526	1-11	.091	88-143	.615	95	152	247	8.2	101-5	36	61	73	44	453	15.1
2022-	23	Merri	28-28	935/33.4	186-361	.515	1-9	.111	115-196	.587	91	171	262	9.4	84-4	65	78	72	39	488	17.4
2023-	24	UVa	22-9	291/13.2	38-75	.507	0-0	.000	18-30	.600	31	34	65	3.0	40-1	6	12	6	8	94	4.3
TOTAL	. FO	R UVa	22-9	291/13.2	38-75	.507	0-0	.000	18-30	.600	31	34	65	3.0	40-1	6	12	6	8	94	4.3
T	ОТА	L	129-85	3168/24.6	559-1092	.512	5-32	.156	320-543	.589	350	506	856	6.6	370-17	163	247	208	113	1443	11.2

Cinala Cama Highs

Single Game Highs		
Statistic	Value	
Points	28	vs Central Conn. St. 02/10/22
Rebounds	20	at Sacred Heart 02/18/23
Assists	7	vs LIU 02/02/23
Steals	6	vs Brown 12/07/21
Blocks	8	at Central Conn. St. 01/08/22, at Bucknell 12/18/22
FG Made	12	vs Central Conn. St. 02/10/22, at Sacred Heart 02/15/22
FG Attempts	19	at Gonzaga 12/09/21, vs Stonehill 02/09/23, at LIU 02/25/23
3FG Made	2	vs Jacksonville 11/17/19
3FG Attempts	3	vs Jacksonville 11/17/19, at Gonzaga 12/09/21
FT Made	11	at Wagner 12/31/22
FT Attempts	13	4 times

2023-24 MINOR GAME-BY-GAME

				Tot	al	3-Pointe	ers	Free th	nrows	F	Rebo	unds	;							
Opponent	Date	GS	MIN	FG-FGA	PCT	3FG-3FGA	PCT	FT-FTA	PCT	OFF	DEF	тот	AVG	PF	Α	то	BLK	STL	PTS	AVG
Tarleton St.	11/06/2023		11:42	0-1	.000	0-0	.000	0-0	.000	2	1	3	3.0	1	0	1	1	0	0	0.0
N.C. A&T	11/14/2023		12:14	2-3	.667	0-0	.000	2-2	1.000	1	1	2	2.5	2	0	1	0	0	6	3.0
Texas Southern	11/16/2023		07:04	1-3	.333	0-0	.000	0-0	.000	3	0	3	2.7	1	1	0	0	0	2	2.7
vs Wisconsin	11/20/2023		04:55	0-0	.000	0-0	.000	0-0	.000	0	0	0	2.0	1	0	0	0	0	0	2.0
vs West Virginia	11/22/2023		01:40	1-1	1.000	0-0	.000	0-0	.000	0	0	0	1.6	2	0	0	0	0	2	2.0
Texas A&M	11/29/2023		02:35	0-0	.000	0-0	.000	0-0	.000	0	2	2	1.7	1	0	0	0	0	0	1.7
Syracuse	12/02/2023		07:19	0-2	.000	0-0	.000	0-0	.000	1	0	1	1.6	3	0	0	0	0	0	1.4
N.C. Central	12/05/2023		11:41	0-4	.000	0-0	.000	0-0	.000	0	3	3	1.8	2	2	2	0	0	0	1.3
at Memphis	12/19/2023		03:18	1-1	1.000	0-0	.000	0-1	.000	1	1	2	1.8	0	0	0	0	0	2	1.3
Morgan St.	12/27/2023		11:49	3-5	.600	0-0	.000	0-0	.000	2	0	2	1.8	0	1	1	0	1	6	1.8
at Notre Dame	12/30/2023		08:37	1-2	.500	0-0	.000	0-0	.000	2	0	2	1.8	0	0	1	0	0	2	1.8
Louisville	01/03/2024		02:00	0-0	.000	0-0	.000	0-0	.000	0	0	0	1.7	0	0	0	0	0	0	1.7
at NC State	01/06/2024		07:31	2-2	1.000	0-0	.000	2-2	1.000	1	2	3	1.8	0	0	0	0	0	6	2.0
at Wake Forest	01/13/2024	*	22:18	3-8	.375	0-0	.000	3-5	.600	1	4	5	2.0	2	0	1	1	1	9	2.5
Virginia Tech	01/17/2024	*	26:29	5-8	.625	0-0	.000	6-8	.750	2	3	5	2.2	3	2	1	0	2	16	3.4
at Georgia Tech	01/20/2024	*	24:07	4-5	.800	0-0	.000	3-6	.500	1	1	2	2.2	4	0	1	0	1	11	3.9
NC State	01/24/2024	*	30:22	5-9	.556	0-0	.000	0-2	.000	6	3	9	2.6	2	0	1	1	1	10	4.2
at Louisville	01/27/2024	*	09:44	2-4	.500	0-0	.000	0-0	.000	0	4	4	2.7	4	0	1	0	0	4	4.2
Notre Dame	01/31/2024	*	28:28	2-4	.500	0-0	.000	1-2	.500	3	3	6	2.8	2	0	0	1	2	5	4.3
at Clemson	02/03/2024	*	29:30	4-7	.571	0-0	.000	1-2	.500	4	5	9	3.2	5	0	1	2	0	9	4.5
Miami (FL)	02/05/2024	*	16:24	1-4	.250	0-0	.000	0-0	.000	0	1	1	3.0	2	0	0	0	0	2	4.4
at Florida St.	02/10/2024	*	11:31	1-2	.500	0-0	.000	0-0	.000	1	0	1	3.0	3	0	0	0	0	2	4.3
Totals		9	291:18	38-75	.507	0-0	.000	18-30	.600	31	34	65	3.0	40	6	12	6	8	94	4.3



34 JAKE GROVES

Gr. • F • 6-9 • 211 • Spokane, Wash. • Oklahoma

2023-24 SEASON

- Scored nine points on 3 of 43-pointers vs. Tarleton State (11/6/23)
- Scored 12 points vs. Florida (11/10/23)
- Recorded 11 points and matched a career high with nine rebounds vs. North Carolina A&T (11/14/23)
- Registered 12 points, four rebounds and three assists

vs. No. 14 Texas A&M (11/29/23)

- Netted eight points vs. Syracuse (12/2/23) and Northeastern (12/16/23)

 Tallied 12 points on 5 of 7 field goals at No. 23 Memphis (12/19/23)

 Scored 10 points (3 of 4 3FG) vs. Morgan State (12/27/23)

- Recored seven points and matched a career high with nine rebounds vs. Louisville (1/3/24) Scored six points on a pair of 3-pointers vs. Virginia Tech (1/17/24)
- Scored five points, including key 3-pointer, at Georgia Tech (1/20/24)
- Contributed nine points on a trio of 3-pointers at Louisville (1/27/24)
- Drilled a career-high six 3-pointers en route to a season-high 18 points vs. Notre Dame (1/31/24)
- Scored team-high 17 points on 7 of 9 shooting (3 of 4 3FG) at Clemson (2/3/24)
- Netted 12 points on 5 of 9 shooting vs. Miami (2/5/24)
- Scored 10 points (2-2 3FG) and added three rebounds at Florida State (2/10/24)

CAREER STATS/HIGHLIGHTS

				Field G	oals	3-Poir	nt	F-Thre	ows		Rebo	unds							Sco	ring
SEASON	TEAM	GP-GS	MIN/AVG	FG-FGA	FG%	3FG-3FGA	3FG%	FT-FTA	FT%	OFF	DEF	TOT	AVG	PF-FO	Α	то	BLK	STL	PTS	AVG
2019-20	EWU	24-0	154/6.4	25-49	.510	2-14	.143	9-16	.563	11	26	37	1.5	23-0	7	15	0	6	61	2.5
2020-21	EWU	24-14	522/21.8	90-163	.552	16-44	.364	28-37	.757	23	77	100	4.2	60-2	22	29	3	11	224	9.3
2021-22	ΟU	34-12	587/17.3	60-139	.432	23-75	.307	14-23	.609	24	73	97	2.9	49-1	15	22	3	8	157	4.6
2022-23	OU	32-22	655/20.5	81-185	.438	37-97	.381	17-24	.708	17	64	81	2.5	38-0	26	27	2	13	216	6.8
2023-24	UVa	24-11	461/19.2	71-140	.507	37-72	.514	14-20	.700	16	44	60	2.5	52-0	16	8	5	13	193	8.0
TOTAL FO	R UVa	24-11	461/19.2	71-140	.507	37-72	.514	14-20	.700	16	44	60	2.5	52-0	16	8	5	13	193	8.0
TOTA	AL.	138-59	2379/17.2	327-676	.484	115-302	.381	82-120	.683	91	284	375	2.7	222-3	86	101	13	51	851	6.2

Single Game Highs

Statistic	Value	
Points	26	vs Central Ark. 12/17/22
Rebounds	9	5 times
Assists	3	6 times
Steals	3	4 times
Blocks	1	13 times
FG Made	10	vs Montana 03/12/21, vs Central Ark. 12/17/22
FG Attempts	16	at Washington St. 11/28/20
3FG Made	6	vs Notre Dame 01/31/24
3FG Attempts	9	vs Texas 12/31/22
FT Made	4	4 times
FT Attempts	6	vs Montana 01/09/20

2023-24 GROVES GAME-BY-GAME

				Tota	ıl	3-Point	ers	Free tl	nrows		Rebo	unds	5							
Opponent	Date	GS	MIN	FG-FGA	PCT	3FG-3FGA	PCT	FT-FTA	PCT	OFF	DEF	тот	AVG	PF	Α	то	BLK	STL	PTS	AVG
Tarleton St.	11/06/2023	*	14:42	3-4	.750	3-4	.750	0-0	.000	0	1	1	1.0	4	1	0	0	1	9	9.0
vs Florida	11/10/2023	*	16:19	4-7	.571	2-3	.667	2-2	1.000	0	0	0	0.5	4	2	0	0	1	12	10.5
N.C. A&T	11/14/2023		20:41	4-6	.667	2-2	1.000	1-2	.500	3	6	9	3.3	1	2	1	1	1	11	10.7
Texas Southern	11/16/2023		16:33	3-6	.500	0-3	.000	1-1	1.000	1	1	2	3.0	2	0	0	0	0	7	9.8
vs Wisconsin	11/20/2023		20:47	1-7	.143	0-3	.000	2-2	1.000	0	2	2	2.8	1	0	1	0	0	4	8.6
vs West Virginia	11/22/2023		21:01	2-5	.400	1-3	.333	0-0	.000	0	0	0	2.3	2	0	0	0	1	5	8.0
Texas A&M	11/29/2023	*	31:30	5-8	.625	2-4	.500	0-0	.000	1	3	4	2.6	2	3	0	0	0	12	8.6
Syracuse	12/02/2023	*	23:06	2-4	.500	1-2	.500	3-4	.750	1	2	3	2.6	1	1	1	0	0	8	8.5
N.C. Central	12/05/2023	*	13:29	1-3	.333	0-2	.000	0-0	.000	0	1	1	2.4	2	2	0	0	0	2	7.8
Northeastern	12/16/2023	*	21:32	3-5	.600	0-2	.000	2-2	1.000	0	1	1	2.3	3	0	1	1	0	8	7.8
at Memphis	12/19/2023	*	25:45	5-7	.714	2-3	.667	0-0	.000	0	3	3	2.4	2	0	0	0	2	12	8.2
Morgan St.	12/27/2023	*	14:36	3-6	.500	3-4	.750	1-2	.500	1	0	1	2.3	2	0	0	0	2	10	8.3
at Notre Dame	12/30/2023	*	18:13	2-3	.667	0-0	.000	0-0	.000	0	1	1	2.2	3	0	0	0	1	4	8.0
Louisville	01/03/2024	*	33:43	2-8	.250	1-5	.200	2-2	1.000	3	6	9	2.6	3	1	0	0	0	7	7.9
at NC State	01/06/2024		12:00	1-6	.167	0-2	.000	0-0	.000	0	1	1	2.5	0	0	0	0	0	2	7.5
at Wake Forest	01/13/2024	*	17:25	1-4	.250	1-1	1.000	0-0	.000	2	2	4	2.6	3	1	1	0	0	3	7.3
Virginia Tech	01/17/2024		14:49	2-5	.400	2-4	.500	0-0	.000	1	2	3	2.6	1	0	0	0	0	6	7.2
at Georgia Tech	01/20/2024		12:56	2-5	.400	1-2	.500	0-0	.000	1	0	1	2.6	2	0	1	0	0	5	7.1
NC State	01/24/2024		09:57	0-1	.000	0-1	.000	0-0	.000	0	1	1	2.5	0	1	0	0	0	0	6.7
at Louisville	01/27/2024		12:03	3-4	.750	3-4	.750	0-0	.000	1	0	1	2.4	4	0	0	0	1	9	6.8
Notre Dame	01/31/2024		22:28	6-10	.600	6-8	.750	0-0	.000	0	4	4	2.5	2	2	1	1	1	18	7.3
at Clemson	02/03/2024		27:46	7-9	.778	3-4	.750	0-1	.000	0	4	4	2.5	4	0	1	1	0	17	7.8
Miami (FL)	02/05/2024		17:30	5-9	.556	2-4	.500	0-2	.000	0	1	1	2.5	0	0	0	1	0	12	8.0
at Florida St.	02/10/2024		22:11	4-8	.500	2-2	1.000	0-0	.000	1	2	3	2.5	4	0	0	0	2	10	8.0
Totals		11	461:02	71-140	.507	37-72	.514	14-20	.700	16	44	60	2.5	52	16	8	5	13	193	8.0

Player Averages

Games	Minutes/	Points/	EG Det	3FG	FT Pct	Rebounds/	Assists/	Turnovers/	Assist/Turnover	Steals/	Blocks/
Played	game	game	rd rcc	Pct	FIFCE	game	game	game	ratio	game	game



35 LEON BOND III

R-Fr. • G/F • 6-5 • 203 • Wauwatosa, Wis. • Wauwatosa East

2023-24 SEASON

- Recorded 12 points, nine rebounds and two steals in collegiate debut vs. Tarleton State (11/6/23)
- Scored 16 points on 8 of 10 field goals vs. North Carolina A&T (11/14/23)
- Tallied eight points and three rebounds vs. Texas
- Southern (11/16/23)

 Registered eight points and team-high seven rebounds vs. West Virginia (11/22/23)
- Had six points and team-high six rebounds vs. Syracuse (12/2/23)
- Collected 14 points and a game-high nine rebounds and two blocked shots vs. NCCU
- Scored six points vs. Northeastern (12/16/23)
- Recorded 10 points and seven rebounds vs. Morgan State (12/27/23)
- Tallied four points, three rebounds and two steals at Louisville (1/27/24)

CAREER HIGHLIGHTS

			Field G	ioals	3-Poir	nt	F-Thr	ows		Rebo	und	5						Sco	ring
SEASON TEAM	GP-GS	MIN/AVG	FG-FGA	FG%	3FG-3FGA	3FG%	FT-FTA	FT%	OFF	DEF	тот	AVG	PF-FO	Α	то	BLK	STL	PTS	AVG
2023-24 UVa	21-0	282/13.4	43-91	.473	1-2	.500	9-14	.643	27	39	66	3.1	18-0	15	8	5	13	96	4.6
TOTAL	21-0	282/13.4	43-91	.473	1-2	.500	9-14	.643	27	39	66	3.1	18-0	15	8	5	13	96	4.6

Single Game Highs

Siligle Gaille Highs		
Statistic	Value	
Points	16	vs N.C. A&T 11/14/23
Rebounds	9	vs Tarleton St. 11/06/23, vs N.C. Central 12/05/23
Assists	3	vs N.C. Central 12/05/23
Steals	3	vs Texas Southern 11/16/23
Blocks	2	vs N.C. Central 12/05/23
FG Made	8	vs N.C. A&T 11/14/23
FG Attempts	10	vs N.C. A&T 11/14/23
3FG Made	1	vs N.C. Central 12/05/23
3FG Attempts	1	vs N.C. Central 12/05/23, vs West Virginia 11/22/23
FT Made	4	vs Tarleton St. 11/06/23
FT Attempts	6	vs Tarleton St. 11/06/23

2023-24 BOND III GAME-BY-GAME

				Tota	al	3-Point	ers	Free th	irows		Rebo	unds	5							
Opponent	Date	GS	MIN	FG-FGA	PCT	3FG-3FGA	PCT	FT-FTA	PCT	OFF	DEF	тот	AVG	PF	A	TO E	3LK	STL	PTS	AVG
Tarleton St.	11/06/2023		16:42	4-5	.800	0-0	.000	4-6	.667	5	4	9	9.0	0	0	0	0	2	12	12.0
vs Florida	11/10/2023		04:02	1-3	.333	0-0	.000	0-0	.000	1	0	1	5.0	1	0	0	0	0	2	7.0
N.C. A&T	11/14/2023		18:47	8-10	.800	0-0	.000	0-0	.000	2	1	3	4.3	0	0	1	1	0	16	10.0
Texas Southern	11/16/2023		20:09	4-7	.571	0-0	.000	0-0	.000	1	2	3	4.0	2	1	0	0	3	8	9.5
vs Wisconsin	11/20/2023		13:21	0-1	.000	0-0	.000	0-0	.000	0	0	0	3.2	0	0	0	1	0	0	7.6
vs West Virginia	11/22/2023		21:05	4-8	.500	0-1	.000	0-0	.000	4	3	7	3.8	1	2	1	0	0	8	7.7
Texas A&M	11/29/2023		07:41	0-2	.000	0-0	.000	0-0	.000	0	0	0	3.3	0	0	0	0	1	0	6.6
Syracuse	12/02/2023		18:04	2-7	.286	0-0	.000	2-2	1.000	2	4	6	3.6	2	2	2	0	0	6	6.5
N.C. Central	12/05/2023		21:18	6-8	.750	1-1	1.000	1-2	.500	1	8	9	4.2	3	3	0	2	0	14	7.3
Northeastern	12/16/2023		13:38	3-4	.750	0-0	.000	0-0	.000	0	1	1	3.9	1	0	0	0	0	6	7.2
at Memphis	12/19/2023		21:41	3-5	.600	0-0	.000	0-0	.000	1	0	1	3.6	0	0	1	0	0	6	7.1
Morgan St.	12/27/2023		18:42	4-9	.444	0-0	.000	2-2	1.000	2	5	7	3.9	1	2	0	1	1	10	7.3
at Notre Dame	12/30/2023		19:17	0-3	.000	0-0	.000	0-0	.000	1	2	3	3.8	0	2	0	0	2	0	6.8
Louisville	01/03/2024		07:56	0-1	.000	0-0	.000	0-0	.000	3	1	4	3.9	0	2	0	0	1	0	6.3
at NC State	01/06/2024		03:38	0-3	.000	0-0	.000	0-0	.000	0	0	0	3.6	1	0	0	0	0	0	5.9
at Wake Forest	01/13/2024		20:52	2-7	.286	0-0	.000	0-2	.000	2	2	4	3.6	2	0	1	0	1	4	5.8
Virginia Tech	01/17/2024		04:54	0-1	.000	0-0	.000	0-0	.000	0	1	1	3.5	0	0	0	0	0	0	5.4
at Georgia Tech	01/20/2024		09:27	0-1	.000	0-0	.000	0-0	.000	0	0	0	3.3	2	1	0	0	0	0	5.1
NC State	01/24/2024		03:19	0-1	.000	0-0	.000	0-0	.000	0	2	2	3.2	0	0	2	0	0	0	4.8
at Louisville	01/27/2024		13:20	2-4	.500	0-0	.000	0-0	.000	2	1	3	3.2	1	0	0	0	2	4	4.8
Miami (FL)	02/05/2024		03:40	0-1	.000	0-0	.000	0-0	.000	0	2	2	3.1	1	0	0	0	0	0	4.6
Totals		0	281:33	43-91	.473	1-2	.500	9-14	.643	27	39	66	3.1	18	15	8	5	13	96	4.6

Player Averages

Games Played	Minutes/ game	Points/ game	FG Pct	3FG Pct	FT Pct	Rebounds/ game	Assists/ game	Turnovers/ game	Assist/Turnover ratio	Steals/ game	Blocks/ game
21	13.4	4.6	47.3	50.0	64.3	3.1	0.7	0.4	1.9	0.6	0.2



2023-24 Virginia Men's Basketball Combined Team Statistics All games

Page 1/1 as of Feb 11, 2024

Game Records

Record	Overall	Home	Away	Neutral
ALL GAMES	19-5	13-0	4-4	2-1
CONFERENCE	10-3	6-0	4-3	0-0
NON-CONFERENCE	9-2	7-0	0-1	2-1

Score by Periods

l	Team	1st	2nd	ОТ	тот
l	Virginia	776	790	12	1578
l	Opponents	585	794	6	1385

Team Box Score

Na	Player				Tota	l	3-Poir	nt	F-Thr	ow		Rebo	unds	i								
NO.	riayer	GP-GS	MIN	AVG	FG-FGA	FG%	3FG-3FGA	3FG%	FT-FTA	FT%	OFF	DEF	TOT	AVG	PF	DQ	Α	то	BLK	STL	PTS	AVG
2	BEEKMAN, Reece	24-24	756:51	31.5	122-273	.447	22-73	.301	64-85	.753	8	63	71	3.0	30	0	146	48	13	57	330	13.8
11	MCKNEELY, Isaac	23-23	721:24	31.4	97-230	.422	59-123	.480	31-35	.886	4	69	73	3.2	35	0	40	26	3	15	284	12.3
13	DUNN, Ryan	24-24	649:33	27.1	87-149	.584	6-25	.240	37-64	.578	56	115	171	7.1	44	1	21	19	50	37	217	9.0
34	GROVES, Jacob	24-11	461:02	19.2	71-140	.507	37-72	.514	14-20	.700	16	44	60	2.5	52	0	16	8	5	13	193	8.0
4	ROHDE, Andrew	24-23	644:50	26.9	45-143	.315	22-80	.275	6-14	.429	1	48	49	2.0	21	0	70	29	1	15	118	4.9
35	BOND III, Leon	21-0	281:33	13.4	43-91	.473	1-2	.500	9-14	.643	27	39	66	3.1	18	0	15	8	5	13	96	4.6
22	MINOR, Jordan	22-9	291:18	13.2	38-75	.507	0-0	.000	18-30	.600	31	34	65	3.0	40	1	6	12	6	8	94	4.3
0	BUCHANAN, Blake	24-5	359:23	15.0	34-78	.436	0-0	.000	22-39	.564	34	45	79	3.3	42	2	10	13	18	12	90	3.8
12	GERTRUDE, Elijah	12-0	117:42	9.8	17-43	.395	1-12	.083	7-10	.700	1	14	15	1.3	14	0	5	10	7	8	42	3.5
10	MURRAY, Taine	23-0	295:21	12.8	24-46	.522	12-25	.480	10-16	.625	3	27	30	1.3	16	0	23	7	4	5	70	3.0
1	HARRIS, Dante	14-1	215:21	15.4	13-48	.271	2-13	.154	8-16	.500	2	26	28	2.0	19	0	28	11	5	8	36	2.6
42	WALKER, Bryce	6-0	14:04	2.3	1-3	.333	1-2	.500	1-2	.500	0	1	1	0.2	0	0	1	0	0	0	4	0.7
24	HOW, Tristan	8-0	16:37	2.1	2-5	.400	0-1	.000	0-1	.000	1	0	1	0.1	1	0	1	0	0	0	4	0.5
Tea	ım										28	47	75					10				
Tot	:al	24	4825		594-1324	.449	163-428	.381	227-346	.656	212	572	784	32.7	332	4	382	201	117	191	1578	65.8
Op	ponents	24	4825		491-1247	.394	152-495	.307	249-340	.732	228	580	808	33.7	322	6	252	317	66	128	1385	57.7

Team Statistics

	UVA	OPP
Scoring	1578	1385
Points per game	65.8	57.7
Scoring margin	+8.0	-
Field goals-att	594-1324	491-1247
Field goal pct	.449	.394
3 point fg-att	163-428	152-495
3-point FG pct	.381	.307
3-pt FG made per game	6.8	6.3
Free throws-att	227-346	249-340
Free throw pct	.656	.732
F-Throws made per game	9.5	10.4
Rebounds	784	808
Rebounds per game	32.7	33.7
Rebounding margin	-1.0	-
Assists	382	252
Assists per game	15.9	10.5
Turnovers	201	317
Turnovers per game	8.4	13.2
Turnover margin	+4.8	-
Assist/turnover ratio	1.9	0.8
Steals	191	128
Steals per game	8.0	5.3
Blocks	117	66
Blocks per game	4.9	2.8
Winning streak	8	-
Home win streak	13	-
Attendance	180863	81300
Home games-Avg/Game	13-13913	8-10163
Neutral site-Avg/Game	-	3-4594

Team Results

Date	Opponent		Score	Att.
11/06/2023	Tarleton St.	W	80-50	14080
11/10/2023	vs Florida	W	73-70	6783
11/14/2023	N.C. A&T	w	80-51	12905
11/16/2023	Texas Southern	W	62-33	13099
11/20/2023	vs Wisconsin	L	41-65	3500
11/22/2023	vs West Virginia	W	56-54	3500
11/29/2023	Texas A&M	w	59-47	14061
12/02/2023	Syracuse	W	84-62	14637
12/05/2023	N.C. Central	W	77-47	13459
12/16/2023	Northeastern	W	56-54	13676
12/19/2023	at Memphis	L	54-77	13554
12/27/2023	Morgan St.	W	79-44	14637
12/30/2023	at Notre Dame	L	54-76	7784
01/03/2024	Louisville	W	77-53	13703
01/06/2024	at NC State	L	60-76	14821
01/13/2024	at Wake Forest	L	47-66	9855
01/17/2024	Virginia Tech	w	65-57	14547
01/20/2024	at Georgia Tech	W	75-66	6380
01/24/2024	NC State	Wot	59-53	13947
01/27/2024	at Louisville	W	69-52	11381
01/31/2024	Notre Dame	w	65-53	13947
02/03/2024	at Clemson	W	66-65	9000
02/05/2024	Miami (FL)	w	60-38	14165
02/10/2024	at Florida St.	w	80-76	8525





2023-24 Virginia Men's Basketball Combined Team Statistics In Conference games

Page 1/1 as of Feb 11, 2024

Game Records

Record	Overall	Home	Away	Neutral
ALL GAMES	10-3	6-0	4-3	0-0
CONFERENCE	10-3	6-0	4-3	0-0
NON-CONFERENCE	0-0	0-0	0-0	0-0

Score by Periods				
Team	1st	2nd	ОТ	тот
Virginia	408	441	12	861
Opponents	320	467	6	793

Team Box Score

					Tota	al	3-Poi	nt	F-Thr	ow		Rebo	ounds									
No.	Player	GP-GS	MIN	AVG	FG-FGA		3FG-3FGA		FT-FTA	FT%	OFF		тот		PF	DQ	Α	то	BLK	STL	PTS	AVG
2	BEEKMAN, Reece	13-13	426:57	32.8	66-155	.426	13-41	.317	43-57	.754	4	27	31	2.4	18	0	86	30	4	29	188	14.5
11	MCKNEELY, Isaac	13-13	422:32	32.5	64-143	.448	36-71	.507	19-21	.905	3	43	46	3.5	23	0	23	13	0	8	183	14.1
13	DUNN, Ryan	13-13	358:08	27.5	50-73	.685	2-6	.333	11-22	.500	30	63	93	7.2	24	1	12	11	24	12	113	8.7
34	GROVES, Jacob	13-4	244:07	18.8	37-76	.487	22-39	.564	5-9	.556	10	26	36	2.8	27	0	6	5	3	5	101	7.8
22	MINOR, Jordan	13-9	224:20	17.3	30-57	.526	0-0	.000	16-27	.593	22	26	48	3.7	30	1	2	7	5	7	76	5.8
4	ROHDE, Andrew	13-12	329:33	25.4	21-71	.296	11-41	.268	3-5	.600	0	19	19	1.5	13	0	32	15	0	8	56	4.3
10	MURRAY, Taine	13-0	170:09	13.1	18-29	.621	9-14	.643	6-10	.600	3	15	18	1.4	7	0	15	2	3	4	51	3.9
0	BUCHANAN, Blake	13-1	184:15	14.2	21-45	.467	0-0	.000	4-6	.667	15	25	40	3.1	21	1	3	3	7	5	46	3.5
12	GERTRUDE, Elijah	7-0	54:18	7.8	6-20	.300	0-5	.000	4-4	1.000	0	7	7	1.0	4	0	3	7	3	4	16	2.3
1	HARRIS, Dante	8-0	98:25	12.3	7-28	.250	0-8	.000	1-4	.250	1	12	13	1.6	9	0	20	4	3	2	15	1.9
35	BOND III, Leon	10-0	104:27	10.4	6-29	.207	0-0	.000	2-4	.500	10	15	25	2.5	9	0	7	5	0	6	14	1.4
24	HOW, Tristan	3-0	04:24	1.5	1-1	1.000	0-0	.000	0-1	.000	1	0	1	0.3	0	0	0	0	0	0	2	0.7
42	WALKER, Bryce	2-0	03:24	1.7	0-0	.000	0-0	.000	0-0	.000	0	0	0	0.0	0	0	1	0	0	0	0	0.0
Tea	im										17	26	43					6				
Tot	al	13	2625		327-727	.450	93-225	.413	114-170	.671	116	304	420	32.3	185	3	210	108	52	90	861	66.2
Op	ponents	13	2625		279-664	.420	89-273	.326	146-192	.760	101	314	415	31.9	161	3	135	156	41	65	793	61.0

Team Statistics

	UVA	OPF
Scoring	861	793
Points per game	66.2	61.0
Scoring margin	+5.2	-
Field goals-att	327-727	279-664
Field goal pct	.450	.420
3 point fg-att	93-225	89-273
3-point FG pct	.413	.326
3-pt FG made per game	7.2	6.8
Free throws-att	114-170	146-192
Free throw pct	.671	.760
F-Throws made per game	8.8	11.2
Rebounds	420	415
Rebounds per game	32.3	31.9
Rebounding margin	+0.4	-
Assists	210	135
Assists per game	16.2	10.4
Turnovers	108	156
Turnovers per game	8.3	12.0
Turnover margin	+3.7	-
Assist/turnover ratio	1.9	0.9
Steals	90	65
Steals per game	6.9	5.0
Blocks	52	41
Blocks per game	4.0	3.2
Winning streak	8	-
Home win streak	6	-
Attendance	84946	67746
Home games-Avg/Game	6-14158	7-9678
Neutral site-Avg/Game	-	0-0

Team Results

D-t-	0		C	Att.
Date	Opponent		Score	Att.
12/02/2023	Syracuse	l W	84-62	14637
12/30/2023	at Notre Dame	L	54-76	7784
01/03/2024	Louisville	l w	77-53	13703
01/06/2024	at NC State	L	60-76	14821
01/13/2024	at Wake Forest	L	47-66	9855
01/17/2024	Virginia Tech	W	65-57	14547
01/20/2024	at Georgia Tech	w	75-66	6380
01/24/2024	NC State	Wot	59-53	13947
01/27/2024	at Louisville	w	69-52	11381
01/31/2024	Notre Dame	W	65-53	13947
02/03/2024	at Clemson	w	66-65	9000
02/05/2024	Miami (FL)	W	60-38	14165
02/10/2024	at Florida St.	w	80-76	8525





2023-24 Virginia Men's Basketball Team Game-by-Game All games

Page 1/1 as of Feb 11, 2024

				Total		3-Pointe	ers	Free th	rows		Rebo	unds								
Opponent	Date	Score		FG-FGA	PCT	3FG-3FGA	PCT	FT-FTA	PCT	OFF	DEF	тот	AVG	PF	Α	то	BLK	STL	PTS	AVG
Tarleton St.	11/06/2023	80-50	W	23-47	.489	10-22	.455	24-39	.615	10	30	40	40.0	19	15	8	5	9	80	80.0
vs Florida	11/10/2023	73-70	W	26-58	.448	7-18	.389	14-24	.583	9	21	30	35.0	14	15	6	2	15	73	76.5
N.C. A&T	11/14/2023	80-51	W	31-57	.544	6-13	.462	12-16	.750	11	31	42	37.3	11	22	8	10	7	80	77.7
Texas Southern	11/16/2023	62-33	W	21-48	.438	5-16	.313	15-21	.714	10	24	34	36.5	15	13	11	10	13	62	73.8
vs Wisconsin	11/20/2023	41-65	L	15-46	.326	4-14	.286	7-7	1.000	3	18	21	33.4	10	10	8	8	5	41	67.2
vs West Virginia	11/22/2023	56-54	W	21-52	.404	4-18	.222	10-16	.625	6	22	28	32.5	15	10	9	3	8	56	65.3
Texas A&M	11/29/2023	59-47	W	22-53	.415	9-25	.360	6-6	1.000	7	23	30	32.1	11	14	10	8	8	59	64.4
Syracuse	12/02/2023	84-62	W	30-55	.545	12-21	.571	12-15	.800	8	25	33	32.3	13	21	10	4	8	84	66.9
N.C. Central	12/05/2023	77-47	W	32-59	.542	9-21	.429	4-8	.500	6	34	40	33.1	17	24	5	6	7	77	68.0
Northeastern	12/16/2023	56-54	W	22-53	.415	2-14	.143	10-18	.556	6	22	28	32.6	10	13	5	4	8	56	66.8
at Memphis	12/19/2023	54-77	L	22-56	.393	4-19	.211	6-10	.600	11	21	32	32.5	16	14	18	2	8	54	65.6
Morgan St.	12/27/2023	79-44	W	32-68	.471	10-23	.435	5-11	.455	17	22	39	33.1	9	22	5	7	13	79	66.8
at Notre Dame	12/30/2023	54-76	L	21-55	.382	2-11	.182	10-18	.556	10	17	27	32.6	14	10	11	1	8	54	65.8
Louisville	01/03/2024	77-53	W	30-58	.517	10-26	.385	7-10	.700	9	25	34	32.7	15	20	3	4	6	77	66.6
at NC State	01/06/2024	60-76	L	23-53	.434	5-15	.333	9-13	.692	5	26	31	32.6	11	14	8	2	6	60	66.1
at Wake Forest	01/13/2024	47-66	L	16-57	.281	4-12	.333	11-15	.733	7	20	27	32.3	15	9	7	3	7	47	64.9
Virginia Tech	01/17/2024	65-57	W	25-54	.463	4-14	.286	11-16	.688	5	28	33	32.3	11	18	7	2	10	65	64.9
at Georgia Tech	01/20/2024	75-66	W	29-58	.500	11-23	.478	6-11	.545	9	20	29	32.1	14	19	9	3	4	75	65.5
NC State	01/24/2024	59-53	Wot	24-65	.369	4-17	.235	7-13	.538	20	34	54	33.3	8	13	15	9	4	59	65.2
at Louisville	01/27/2024	69-52	W	27-54	.500	8-17	.471	7-10	.700	5	23	28	33.0	22	18	11	5	14	69	65.4
Notre Dame	01/31/2024	65-53	W	24-53	.453	13-25	.520	4-6	.667	10	15	25	32.6	9	21	10	6	8	65	65.3
at Clemson	02/03/2024	66-65	W	26-59	.441	5-15	.333	9-13	.692	15	23	38	32.9	17	9	6	4	3	66	65.4
Miami (FL)	02/05/2024	60-38	W	26-54	.481	5-11	.455	3-6	.500	4	30	34	32.9	13	20	3	8	7	60	65.1
at Florida St.	02/10/2024	80-76	W	26-52	.500	10-18	.556	18-24	.750	9	18	27	32.7	23	18	8	1	5	80	65.8
Total		1578		594-1324	.449	163-428	.381	227-346	.656	212	572	784	32.7	332	382	201	117	191	1578	65.8
Opponents		1385		491-1247	.394	152-495	.307	249-340	.732	228	580	808	33.7	322	252	317	66	128	1385	57.7

Virginia Averages

g <i>.</i>		·								
Games Played	Points/ game	FG Pct	3FG Pct	FT Pct	Rebounds/ game	Assists/ game	Turnovers/ game	Assist/Turnover ratio	Steals/ game	Blocks/ game
24	65.8	44.9	38.1	65.6	32.7	15.9	8.4	1.9	8.0	4.9





2023-24 Virginia Men's Basketball Opponents Game-by-Game All games

Page 1/1 **as of Feb 11, 2024**

				Total		3-Pointe	ers	Free th	rows		Rebo	ounds								
Opponent	Date	Score		FG-FGA	PCT	3FG-3FGA	PCT	FT-FTA	PCT	OFF	DEF	TOT	AVG	PF	Α	то	BLK	STL	PTS	AVG
Tarleton St.	11/06/2023	80-50	W	16-48	.333	3-13	.231	15-21	.714	7	20	27	27.0	28	8	16	3	6	50	50.0
vs Florida	11/10/2023	73-70	W	26-65	.400	7-25	.280	11-15	.733	21	26	47	37.0	19	16	16	4	4	70	60.0
N.C. A&T	11/14/2023	80-51	W	17-53	.321	8-31	.258	9-12	.750	6	18	24	32.7	13	11	11	2	4	51	57.0
Texas Southern	11/16/2023	62-33	W	12-46	.261	3-16	.188	6-11	.545	13	21	34	33.0	17	5	20	3	8	33	51.0
vs Wisconsin	11/20/2023	41-65	L	25-62	.403	8-18	.444	7-8	.875	20	28	48	36.0	7	15	9	1	4	65	53.8
vs West Virginia	11/22/2023	56-54	W	19-51	.373	7-21	.333	9-13	.692	12	29	41	36.8	13	12	16	2	3	54	53.8
Texas A&M	11/29/2023	59-47	W	17-56	.304	4-23	.174	9-12	.750	18	24	42	37.6	12	7	16	1	7	47	52.9
Syracuse	12/02/2023	84-62	W	22-54	.407	5-20	.250	13-19	.684	10	17	27	36.3	14	10	14	2	6	62	54.0
N.C. Central	12/05/2023	77-47	W	15-51	.294	3-17	.176	14-21	.667	7	23	30	35.6	11	8	9	3	5	47	53.2
Northeastern	12/16/2023	56-54	W	24-51	.471	6-23	.261	0-3	.000	7	28	35	35.5	17	18	17	2	3	54	53.3
at Memphis	12/19/2023	54-77	L	26-56	.464	9-23	.391	14-17	.824	6	26	32	35.2	14	12	12	2	15	77	55.5
Morgan St.	12/27/2023	79-44	W	15-44	.341	5-12	.417	9-15	.600	10	23	33	35.0	10	5	19	2	4	44	54.5
at Notre Dame	12/30/2023	54-76	L	26-51	.510	11-23	.478	13-17	.765	10	30	40	35.4	14	14	14	1	8	76	56.2
Louisville	01/03/2024	77-53	W	19-47	.404	6-25	.240	9-13	.692	5	22	27	34.8	11	10	8	2	2	53	55.9
at NC State	01/06/2024	60-76	L	28-57	.491	10-28	.357	10-12	.833	5	27	32	34.6	9	14	6	2	6	76	57.3
at Wake Forest	01/13/2024	47-66	L	25-50	.500	10-21	.476	6-7	.857	5	35	40	34.9	15	13	17	8	4	66	57.8
Virginia Tech	01/17/2024	65-57	W	21-54	.389	11-30	.367	4-4	1.000	4	28	32	34.8	14	14	15	1	3	57	57.8
at Georgia Tech	01/20/2024	75-66	W	23-51	.451	9-27	.333	11-15	.733	8	21	29	34.4	13	12	13	2	4	66	58.2
NC State	01/24/2024	59-53	Wot	22-63	.349	4-14	.286	5-6	.833	7	25	32	34.3	16	7	9	7	10	53	57.9
at Louisville	01/27/2024	69-52	W	15-42	.357	3-11	.273	19-24	.792	8	23	31	34.2	14	5	18	2	5	52	57.7
Notre Dame	01/31/2024	65-53	W	20-43	.465	9-18	.500	4-6	.667	8	20	28	33.9	6	10	18	0	8	53	57.4
at Clemson	02/03/2024	66-65	W	20-56	.357	7-20	.350	18-21	.857	13	20	33	33.8	11	9	4	2	3	65	57.8
Miami (FL)	02/05/2024	60-38	W	14-49	.286	2-20	.100	8-15	.533	9	26	35	33.9	6	9	11	4	3	38	56.9
at Florida St.	02/10/2024	80-76	W	24-47	.511	2-16	.125	26-33	.788	9	20	29	33.7	18	8	9	8	3	76	57.7
Total		1385		491-1247	.394	152-495	.307	249-340	.732	228	580	808	33.7	322	252	317	66	128	1385	57.7
Virginia		1578		594-1324	.449	163-428	.381	227-346	.656	212	572	784	32.7	332	382	201	117	191	1578	65.8

Opponents Averages

Games Played	Points/ game	FG Pct	3FG Pct	FT Pct	Rebounds/ game	Assists/ game	Turnovers/ game	Assist/Turnover ratio	Steals/ game	Blocks/ game
24	57.7	39.4	30.7	73.2	33.7	10.5	13.2	0.8	5.3	2.8






2023-24 Virginia Men's Basketball



0 · Blake Buchanan Fr. · F · 6-11 · 225 Coeur d'Alene, Idaho



 $\begin{array}{l} \textbf{1} \cdot \textbf{Dante Harris} \\ \text{R-Jr.} \cdot \text{G} \cdot \text{6-0} \cdot 171 \\ \text{Washington, D.C.} \end{array}$




2 · Reece Beekman Sr. · G · 6-3 · 194 Milwaukee, Wis.




4 · Andrew Rohde So. · G · 6-6 · 202 Milwaukee, Wis.



5 · Desmond Roberts Fr. · G · 6-4 · 206 Charlottesville, Va.



10 · Taine Murray Jr. · G · 6-5 · 208 Auckland, N.Z.



11 · Isaac McKneely So. · G · 6-4 · 188 Poca, W.Va.



12 · Elijah Gertrude Fr. · G · 6-4 · 185 Jersey City, N.J.



13 · Ryan Dunn So. · G · 6-8 · 216 Freeport, N.Y.



21 · Anthony Robinson Fr. · F · 6-10 · 238 Peachtree City, Ga.




22 · Jordan Minor Gr. · F · 6-8 · 242 Kingston, Mass.



24 · Tristan How Sr. · F · 6-7 · 210 Virginia Beach, Va.




34 · Jake Groves Gr. · F · 6-9 · 211 Spokane, Wash.



30 · Christian Bliss Fr. · G · 6-4 · 198 Queens, N.Y.



35 · Leon Bond III R-Fr. · G/F · 6-5 · 203 Wauwatosa, Wis.



42 · Bryce Walker Jr. · G · 6-2 · 200 Beltsville, Md.



Tony Bennett Head Coach 15th Season