VIRGINIA TECH

13 NCAA APPEARANCES / 14 NIT APPEARANCES (2 CHAMPIONSHIPS) / 19 ALL-ACC SELECTIONS / 10 ALL-AMERICANS / 20 NBA DRAFT PICKS

THE MATCHUP **VIRGINIA TECH HOKIES VIRGINIA CAVALIERS** VS 14-11. 6-8 ACC 20-6. 11-4 ACC Head Coach: Mike Young (Emory & Henry, 1986) Head Coach: Tony Bennett (Green Bay, 1992) Record at Virginia Tech: 87-62 (5th Season) Record at Virginia: 361-131 (15th Season) Career Record: 386-306 (22nd Season) Career Record: 430-164 (18th Season) vs. Virginia: 3-7 (3-5 at VT) vs. Virginia Tech: 19-9 GAME 26 | VIRGINIA TECH vs. VIRGINIA - FEB. 19, 2024 | 7PM | ESPN | BLACKSBURG, VA. | CASSELL COLISEUM (8,925) **BROADCAST INFORMATION** TV | ESPN **RADIO** | VT Sports Network Dave O'Brien, PxP Zach Mackey, PxP Cory Alexander, Analyst Mike Burnop, Analyst Angel Gray, Sideline **VIDEO STREAM** LIVE STATS ESPN.com and ESPN app stats.hokiesports.com @HokiesMBB



@UVAMensHoops

3rd in ACC with 4.5 apg

82.1 FT% (23-28)

315 career 3FG (VT record)

56 assists (2nd-most on team)

Other

PROJECTED STARTERS

Virginia Tech				
G	3	Sean Pedulla		
G	0	Hunter Cattoor		
G	2	MJ Collins		
=	31	Robbie Beran		
=	15	Lynn Kidd		





Ht. Wt. Yr.

6-1 195 Jr.

6-3

6-4 195 So

6-9 215 Gr.

6-10

200

235

Gr.



Hometown

Edmond, Okla.

Orlando, Fla.

Richmond, Va.

Clover, S.C.



PPG RPG

15.5

14.3 2.9

63 25

5.8 3.8

4.1



KEY STORYLINES

THE SERIES

- UVA owns a 98-59 advantage in the all-time series, which dates back to Feb. 20, 1915.
- The season series has been split with each team winning on its home court the last two years.
- The Hokies are 32-24 against UVA in Blacksburg. They have won three straight against the Hoos inside Cassell Coliseum for the first time since 2007-10 when VT won four straight against its in-state rival.
- UVA defeated the Hokies 65-57 in Charlottesville on Jan. 17 in this season's first meeting. Jordan Minor and Reece Beekman contributed 16 points apiece in the

victory, which jump-started Virginia's eight-game winning streak. Sean Pedulla led three Hokies in double figures with 18 points, followed by Hunter Cattoor (12) and Robbie Beran (10).

COMMONWEALTH CLASH

- A half point is up for grabs in the Smithfield Commonwealth Clash. UVA currently leads, 5.5-2.5.
- Tech has scored one point each from football and wrestling, while women's basketball secured a half-point for its win in the first of two regularseason meetings with the Cavaliers.

EFFECTIVE HUNT

- Hunter Cattoor is one of the more underrated players in the ACC, perhaps because he does all the little things very well (screening, cutting, etc.).
- In ACC games alone, Cattoor leads the league in offensive rating (135.7) and is second in effective field-goal percentage (67.6%) per KenPom. He led the ACC in eFG% last season at 63.4% in league play.
- In ACC games alone, Cattoor is shooting 47.2% from three (34-72), which ranks second behind Virginia's Isaac McKneely's 48.1% (39-81).

2023-24 SCHEDULE

REC	ORD		14-11
Α	1		6-8
NON-C	8-3		
HOME			11-2
AWAY			1-7
NEUTR	AL		2-2
Date	Opponent	TV	Time/Result
11/6	Coppin State	ACCNX	W. 100-55
11/10	South Carolina ¹	ACCN	L. 77-79
11/15	Campbell	ACCNX	W, 60-44
11/19	Wofford	ACCNX	W, 98-76
11/23	Boise State ²	ESPNU	W, 82-75
11/24	lowa State ²	ESPN2	W, 71-62
11/26	#19 Florida Atlantic ²	ESPN	L, 50-84
11/29	at Auburn ³	ESPN2	L, 57-74
10/0	Leuterille *	1001	W 75 00
12/3	Louisville *	ACCN	W, 75-68
12/9 12/16	Valparaiso Vermont	CW	W, 71-50
12/16	American	ACCN ACCNX	W, 73-51
12/21	at Wake Forest *	ESPN2	<u>W, 77-55</u> L. 63-86
12/30	al make laiest	EOLINZ	L, 03-00
1/6	at Florida State *	ACCN	L, 74-77
1/10	#21 Clemson *	ESPN2	W, 87-72
1/13	Miami *	ACCN	L, 71-75
1/17	at Virginia *	ESPNU	L, 57-65
1/20	at NC State *	CW	W, 84-78
1/23	Boston College *	ACCN	W, 76-71
1/27	Georgia Tech *	ACCN	W, 91-67
1/29	#7 Duke *	ESPN	L, 67-77
2/3	at Miami *	ESPN	L, 74-82
2/10	at Notre Dame *	CW	L, 74-02 L, 66-74
2/13	Florida State *	ESPNU	W, 83-75
2/17	at #7 North Carolina *	ACCN	L, 81-96
2/19	Virginia *	ESPN	7 PM
2/24	at Pitt *	CW	5:30 PM
2/27	at Syracuse *	-	7 PM
3/2	Wake Forest *	CW	5:30 PM
3/5	at Louisville *	-	7 PM
3/9	Notre Dame *	ESPNU	2:30 PM
3/12-16	ACC Tournament ⁴	ESPN	-

All Times Eastern * - ACC Game

- 1 Hall of Fame Series Charlotte (Charlotte, N.C.)
- 2 ESPN Events Invitational (Orlando, Fla.)
- 3 ACC/SEC Challenge (Auburn, Ala.)
- 4 New York Life ACC Tournament (Washington, D.C.)



CONTACT INFO

Brian Cox | Phone: (540) 250-0624 Email: bcox90@vt.edu Associate AD, Creative Communications

Will Copeland | Phone: (757) 814-0930 Email: cwill99@vt.edu Associate Director, Creative Communications

QUICK FACTS

THE BASICS

University Name: Virginia Tech Location: Blacksburg, Va. Founded : 1872 Enrollment: 37,000 President: Dr. Tim Sands Director of Athletics: Whit Babcock Nickname. Hokies Mascot: HokieBird Colors: Chicago Maroon and Burnt Orange Affiliation: NCAA Division I Conference: Atlantic Coast (18th Season)

FACILITY FACTS

CASSELL COLISEUM Capacity: 8,925 Record in Arena: 659-214 (.755) First Game: VT vs. Alabama (Jan. 3, 1962) Largest Crowd: 11,500 (vs. Purdue; Dec. 3, 1966)

TEAM INFORMATION

2022-23 Record: 19-15 Home/Away/Neutral: 13-4/2-10/4-1 Conference Record: 8-12 Home/Away: 6-4/2-8 Conference Finish: 11th Conference Tournament: Second Round Starters Returning/Lost: 2/3 Letterwinners Returning/Lost: 5/3 Newcomers: 7

Total seasons: 116 First season: 1908-09 All-Time Record: 1,551-1,283 All-Time ACC Record: 152-189 All-Time ACC Tournament Record: 15-18 ACC Championship Game Appearances (Titles): 1 (1 - 2022) NCAA Tournament Appearances (Last): 13 (2022) All-Time NCAA Record: 8-13



MEDIA INFORMATION

CREDENTIALS

Outlets interested in obtaining credentials to cover Virginia Tech basketball home games must apply for credentials via: media.hokiesports.com/credentials.

You may also email: bcox90@vt.edu.

All credentials for Virginia Tech home games this season will be issued on a single-game basis, and media seating is extremely limited.

INTERVIEW POLICY

During ACC play, Mike Young conducts weekly media press conferences, via Zoom. To request the Zoom link for a particular week, please email Brian Cox (bcox90@vt.edu).

Gamedays: Coach Mike Young and select players will be available to the media following a 10-minute cooling off period after the game. For home games, interviews of Coach Young and players will be conducted in-person in the Cassell Coliseum media center.

Non-Gamedays: All coach and player interview requests need to be arranged through the Virginia Tech Creative Communications Office - contact Brian Cox (c: 540-250-0624; e: bcox90@vt.edu). Players and coaches should not be contacted directly under any circumstances.



2023-24 VIRGINIA TECH NUMERICAL ROSTER

No.	Name	CI.	Pos.	Ht.	Wt.	Hometown	Previous School
0	Hunter Cattoor	Gr.	G	6-3	200	Orlando, Fla.	Bishop Moore
2	MJ Collins	So.	G	6-4	195	Clover, S.C.	Combine Academy
3	Sean Pedulla	Jr.	G	6-1	195	Edmond, Okla.	Edmond Memorial
4	Mekhi Long	Gr.	F	6-7	200	Bryans Road, Md.	Old Dominion
5	Patrick Wessler	r-Fr.	С	7-0	255	Matthews, N.C.	Combine Academy
10	Brandon Rechsteiner	Fr.	G	6-1	185	Acworth, Ga.	Etowah
11	John Camden	r-So.	F	6-8	220	Downingtown, Pa.	Memphis
13	Jaydon Young	Fr.	G	6-4	205	Goldsboro, N.C.	Greensboro Day School
15	Lynn Kidd	Sr.	С	6-10	235	Gainesville, Fla.	Clemson
23	Tyler Nickel	So.	G/F	6-7	220	Harrisonburg, Va.	North Carolina
31	Robbie Beran	Gr.	F	6-9	215	Richmond, Va.	Northwestern
33	Michael Ward	So.	G	6-2	175	Bethesda, Md.	Walt Whitman
34	Mylyjael Poteat	Sr.	F	6-9	265	Reidsville, N.C.	Rice
55	Conner Venable	Fr.	G	6-3	190	Washington, D.C.	The Heights School

COACHING & SUPPORT STAFF

Head Coach: Mike Young (Emory & Henry, 1986) Record at VT: 87-62 (5th Year) Overall Record: 386-306 (22nd Year) Assistant Coach: J.D. Byers (1st Year) Assistant Coach: Kevin Giltner (5th Year) Assistant Coach: Christian Webster (8th Year) Chief of Staff: Stephanie Ballein (5th Year) Special Assistant for Recruiting: Matt Olinger (5th Year) Director of Player Personnel: Ryan Nadeau (6th Year) Special Assistant to the Head Coach: Ace Custis (5th Year) Strength & Conditioning: David Jackson (16th Year) Athletic Trainer: Hisham Ziyout (5th Year)

PRONUNCIATION GUIDE

cuh-TOUR
puh-DOOL-uh
WES-lerr
WRECK-stein-er
BARE-in
Muh-LIE-juhl POH-teet

ROSTER BY CLASS				
Freshmen (4)	Sophomores (4)	Juniors (1)	Seniors (5)	
Brandon Rechsteiner	John Camden*	Sean Pedulla	Robbie Beran^	
Jaydon Young	MJ Collins		Hunter Cattoor [^]	
Conner Venable	Tyler Nickel		Lynn Kidd	
Patrick Wessler*	Michael Ward		Mekhi Long^	
			Mylyjael Poteat	

* = Redshirt ^ = Graduate Student



BY THE NUMBERS



Virginia Tech will be going for its fourth straight home victory vs. UVA. The Hokies' last home loss to the Hoos was Feb. 26, 2020 (56-53). Tech is winning by a 9.7 margin in those three games.



Six Hokies scored in double figures at No. 7 North Carolina on Saturday, led by **MJ Collins' 18**. Others: M. Poteat (15), T. Nickel (14), H. Cattoor (11), L. Kidd (11) and S. Pedulla (10).



Hunter Cattoor now has 315 career threes made. Against Duke, he became the 13th ACC player to eclipse the mark, and only the second active player, joining Clemson's Joe Girard III.

NOTEWORTHY

MAROON OUT VS. UVA

- Big Monday returns to Cassell for the second time in three weeks when Tech hosts instate rival Virginia at 7 p.m.
- The game is Tech's annual Maroon Out with the Hokies wearing their maroon jerseys and fans encouraged to wear maroon. VT is 0-3 this season in its maroon jerseys, including the 65-57 loss at UVA on Jan. 17.

BRICKS FOR BACON

- If UVA misses two consecutive free throws during the same trip to the line in the second half or overtime, fans in attendance will get a free coupon for Smithfield bacon.
- In conjunction with the promo, Smithfield and Virginia Tech have partnered to make available 2,000 foam bricks in the Cassell Guard student section Monday night.
- Tech is 8-2 all-time when the Smithfield Bricks for Bacon promo is activated, including the Hokies' 60-52 win over No.
 6 UVA last season when Jayden Gardner missed a pair of free throws at the 4:52 mark. The Hoos went 1-11 (9.1%) from the line Saturday vs. Wake Forest.

CHANGE OF PACE

- Nearly 48 hours after facing one of the nation's most up-tempo teams in North Carolina (41st with a 71.0 adjusted tempo per KenPom), Tech must brace for a different style in UVA, which ranks dead last at 362nd with a 60.4 adjusted tempo.
- "Another good team that's going to challenge us," Tyler Nickel said after the UNC game. "We have to find a way to get the job done."

RESUME BUILDING

• Tech, ranked No. 63 in the NET, has plenty of work to do to improve its NCAA tournament chances (resume below).

Quad	Record
1	3-6
2	1-3
3	4-2
4	6-0

ALL GAS, NO BRAKES FOR PEDULLA

- Sean Pedulla ranks seventh among ACC players in conference-only scoring.
- He averages 16.8 points per game in ACC play.

Player	School	PPG
RJ Davis	North Carolina	21.5
DJ Horne	NC State	19.3
PJ Hall	Clemson	18.9
Blake Hinson	Pitt	18.8
Hunter Sallis	Wake Forest	18.7
Norchad Omier	Miami	17.7
Sean Pedulla	Virginia Tech	16.8

- Mike Young joked that Pedulla is "all gas, there's not a brake on that boy."
- Sean Pedulla dialed up back-to-back 30-balls three weeks ago vs. then-No. 21 Clemson and Miami, earning him ACC player of the week honors.
- He joined former teammate Grant Basile as the only two Tech men's basketball players since 2004 to have back-to-back games of at least 30 points.
- Pedulla's 13 made field goals against the Hurricanes tied Basile for the Virginia Tech single-game record for a player in an ACC game.

PERFECT FROM THE LINE

- The Hokies went 16 for 16 from the freethrow line against Boston College. It was the first time since Nov. 13, 2022 Tech did not miss a free throw with double-digit attempts.
- The last time Tech hit at least 16 free throws without a miss was March 4, 2009 against No. 1 North Carolina in the ACC tournament in Atlanta, Ga. (17-17).
- VT ranks first in the ACC and third nationally in free-throw percentage at 80.0, trailing only Villanova (81.7) and Princeton (81.0).

DIALING IT UP FROM DEEP

- Tech hit 11 3-pointers vs. Florida State on Feb. 13, marking the 12th time this season it has reached double-digit threes.
- The Hokies are 8-4 this season when knocking down at least 10 triples in a game.
- Under Mike Young, Tech is 43-12 when hitting double-digit threes in a game. Five of those losses came in Young's first season at VT.

WE DON'T TURN THE BALL OVER HERE

- If one attends a VT men's basketball practice, you are almost guaranteed to hear head coach Mike Young say at some point: "We don't turn the ball over here."
- Over the last six seasons, only one Mike

Young team has ranked outside the top 65 in the nation for turnovers per game – this one.

Season	Turnovers Per Game	Rank
2023-24	11.6	134
2022-23	9.9	12
2021-22	10.9	37
2020-21	11.6	63
2019-20	9.9	4
2018-19	10.9	30

NEW KIDD ON THE BLOCK

 Lynn Kidd is one of the breakout stories in the ACC. From a player who only saw action in seven games his freshman season at Clemson*, to averaging 12.9 points and 6.6 rebounds per game as a senior at Virginia Tech, Mike Young and his staff have developed a force to be reckoned with down low.

Season	PPG	RPG	MPG	FG%
2020-21*	1.1	1.0	4.7	.333
2021-22	0.7	1.1	2.5	.375
2022-23	5.0	3.4	12.7	.664
2023-24	12.9	6.6	23.4	.643

 Entering this week, here's where Kidd ranks among ACC players in a few statistical categories.

Stat	#	Rank
Rebounding	6.6	14th
FG%	.643	1st
FT%	.870	4th
Double-Doubles	5	9th

HISTORY MADE IN HIS HOMETOWN

 Hunter Cattoor surpassed A.D. Vassallo for the most 3-pointers made in a career in program history against Boise State on Nov.
 23. The record came in Cattoor's hometown of Orlando and was achieved in nine fewer games than Vassallo.

Seasons	Name	GP	3FG
2019-pr.	Hunter Cattoor	143	315
2005-09	A.D. Vassallo	133	267
2007-11	Malcolm Delaney	136	264
1986-89	Wally Lancaster	82	257
2014-18	Justin Bibbs	128	254

HUNT IN HIS BAG OFF THE COURT, TOO

- This past June, Hunter Cattoor and longtime girlfriend Chloe Brooks got engaged.
- His IG caption read: "Added another ring to our collection." Cattoor won the 2022 ACC title, while Brooks, a guard for VT women's basketball, won the 2023 ACC championship

en route to the program's first-ever Final Four.

• Chloe Brooks is the second of Tech women's basketball head coach Kenny Brooks' three daughters.

YOUNG MOVING UP THE RANKS

• Mike Young is in his fifth season in Blacksburg and ranks eighth in all-time wins at VT.

Name	Seasons	Record
Charles Moir	11 (1976-87)	213-119 (.642)
Seth Greenberg	9 (2003-12)	170-123 (.580)
Chuck Noe	7 (1955-62)	109-51 (.681)
Howie Shannon	7 (1964-71)	104-68 (.605)
Bill Foster	6 (1991-97)	101-78 (.564)
Buzz Williams	5 (2014-19)	100-69 (.592)
Don DeVoe	5 (1971-76)	88-45 (.662)
Mike Young	5 (2019-pr.)	87-61 (.588)

NON-CON NO JOKE

• According to the KenPom rankings, Tech played the second-toughest nonconference schedule since the service began keeping the metric.

Season	Nonconference Schedule Ranking
2006-07	135
2023-24	141
2007-08	150
2011-12	152
2010-11	158
2021-22	174

GRANDPA HUNT

- Hunter Cattoor played in his 137th career game last Tuesday vs. Boston College, setting a new program record. He passed Malcolm Delaney at 136 games played.
- "It's pretty cool, especially the whole kind of journey that I've had," Cattoor said. "And I wasn't supposed to be here. Early in my senior year, I thought I was going to be playing in the SoCon (originally committed to Wofford), so to have the most games at an ACC school is pretty cool and I feel super blessed."

SEVEN STRAIGHT TRIPS TO THE POSTSEASON

• With the Hokies' selection into the 2023 NIT, they have now been selected for a postseason tournament in seven consecutive seasons.

Year	Postseason Tournament	Head Coach
2023	NIT	Mike Young
2022	NCAA	Mike Young
2021	NCAA	Mike Young
2019	NCAA	Buzz Williams
2018	NCAA	Buzz Williams
2017	NCAA	Buzz Williams
2016	NIT	Buzz Williams

• A pretty remarkable turnaround for a program that prior to 2017 had only gone to the NCAA Tournament once (2007) in 20 years. Tech has been to the Big Dance a total of 13 times in program history and 14 times to the NIT.

SHENANDOAH VALLEY STAND UP!

- Tyler Nickel hails from Harrisonburg, Va., in the Shenandoah Valley, the home region of two other Commonwealth basketball greats in Dell Curry and Ralph Sampson. Curry went on to play at Virginia Tech, finishing as the program's No. 2 all-time leading scorer with 2,385 career points and was drafted by the Utah Jazz in 1986. Sampson was a three-time national player of the year at Virginia, before being drafted as the No. 1 overall pick in the 1983 NBA Draft.
- However, it is Nickel who is the Virginia High School League's all-time leading scorer with 2,909 career points, passing the likes of Mac McClung, J.J. Redick, Moses Malone, Alonzo Mourning, Grant Hill and Allen Iverson on the way to the top.



ACC ACTIVE CAREER 3FG LEADERS

	NAME (SCHOOL)	3FG	GP
1.	Joe Girard III (Clemson)	373	150
2.	Darin Green, Jr. (Florida State)	358	139
3.	DJ Horne (NC State)	328	145
4.	Hunter Cattoor (Virginia Tech)	315	143
5.	Nijel Pack (Miami)	288	111
6.	Blake Hinson (Pitt)	279	121
7.	Cormac Ryan (North Carolina)	257	141
8.	RJ Davis (North Carolina)	243	127
9.	Damari Monsanto (Wake Forest)	188	77
10.	Casey Morsell (NC State)	165	142

ACC ACTIVE CAREER 3FG% LEADERS

	NAME (SCHOOL)	3FG-3FGA	3FG%
1.	Isaac McKneely (Virginia)	113-263	43.0
2.	Alex Hemenway (Clemson)	124-289	42.9
3.	Hunter Cattoor (Virginia Tech)	315-750	42.0
4.	Nijel Pack (Miami)	288-708	40.7
5.	Jake Heidbreder (Clemson)	119-304	39.1
6.	DJ Horne (NC State)	328-840	39.0
7.	Jaeden Zackery (Boston College)	100-259	38.6
8.	Damari Monsanto (Wake Forest)	188-489	38.4
9.	Wooga Poplar (Miami)	100-261	38.3
10.	Darin Green (Florida State)	358-940	38.1

VT CAREER GAMES PLAYED

	NAME (YEARS)	GP
1.	Hunter Cattoor (2019-pr.)	143
2.	Malcolm Delaney (2007-11)	136
3.	Dorenzo Hudson (2007-12)	135
4.	Ahmed Hill (2014-19)	134
	Jeff Allen (2007-11)	134
6.	Terrell Bell (2007-11)	133
	A.D. Vassallo (2005-09)	133
8.	Devin Wilson (2013-18)	129
	Erick Green (2009-13)	129
10.	Justin Bibbs (2014-18)	128
	Bobby Beecher (1982-86)	128

VT CAREER 3FG%

	NAME (YEARS)	3FG-3FGA	3FG%
1.	Ty Outlaw (2015-19)	136-291	46.7
2.	Justin Bibbs (2014-18)	254-599	42.4
3.	Hunter Cattoor (2019-pr.)	315-750	42.0
4.	Eddie Lucas (1997-99)	121-294	41.2
5.	Jalen Cone (2019-21)	101-246	41.1

TEAM COMPARISON

VT	Stat	UVA
74.6	Points Per Game	65.0
70.7	Opponents Points Per Game	57.9
+3.9	Scoring Margin	+7.1
32.6	Rebounds Per Game	32.5
+0.8	Rebounding Margin	-1.4
.461	FG Percentage	.449
.448	FG Percentage Defense	.394
.361	3FG Percentage	.376
.339	3FG Percentage Defense	.312
8.5	3FG Made Per Game	6.6
.800	FT Percentage	.641
15.1	Assists Per Game	15.8
11.6	Turnovers Per Game	8.2

DANCIN' IN BACK-TO-BACK SEASONS

- In previous seasons in Virginia Tech history, the fastest head coach to make the NCAA Tournament was in Year Three. Those Hokies were Howie Shannon, Charlie Moir and Buzz Williams.
- Therefore, with Mike Young doing so in Year Two, he became the fastest Tech coach to make The Dance.
- The Hokies have also never had a head coach lead them to the NCAA Tournament in two of their first three seasons.
- Mike Young becomes just the third head coach in program history to register multiple trips to the NCAA Tournament, joining Charlie Moir and Buzz Williams.
- Here's a rundown of the head coaches who have guided Tech to the NCAA Tournament.

Head Coach	NCAAT Years	# of App.
Charlie Moir	1979, 1980, 1985,	4
	1986	
Buzz Williams	2017, 2018, 2019	3
Mike Young	2021, 2022	2
Don DeVoe	1976	1
Bill Foster	1996	1
Seth Greenberg	2007	1
Howie Shannon	1967	1

ONE BIG FAMILY

- The camaraderie between the VT men's and women's basketball teams as described by Hunter Cattoor:
- "I'd say it's like a whole big family there. We play and practice in the same facility, so we see them every day, whether that's working out on our own time or during lift and practice. We see them all around. We're saying hey to them. I know Coach Brooks is doing a great job over there with that team. But I look at them as family. ... I think it's great for both programs to be together and support each other and want each other to do well."

50 SPOT

- Tech shot over 50% in a game five times during the 2020-21 season going 5-0.
- Since Young got to Blacksburg, the Hokies are 40-5 in contests shooting 50% or greater only losses: vs. BYU (11/27/19), vs.

Miami (1/26/22), at College of Charleston (11/20/22), at Miami (1/31/23), vs. South Carolina (11/10/23).

• Since the 2010-11 season, Tech is 111-16 when shooting 50% or better.

COACH HUNT

- Mike Young had never let a player install a play before in his 38 years of coaching. He'd never had a player like Hunter Cattoor before, though.
- "He wants to be a coach," Young said on Oct. 3. "I had him install [a play] yesterday.
 I don't think I've ever done that in 38 years as a coach.
- "He commands a great deal of admiration and respect for what he's done here. [It] permeates throughout the program. I think he has embraced that and has done quite a good job thus far, and it'll be very important for this bunch."
- With defense being a point of emphasis for the entire Tech team heading into the season, Cattoor's tutelage will be crucial — and the teaching role is one he hopes to continue into the future. H/T Jack Brizendine


FOCUSED ON TEAM SUCCESS

- As Cattoor wraps up his career in Blacksburg this season, his focus will be on getting the team back to the top of the ACC

 and he knows everyone's personal goals will come to fruition in the process.
- "At the end of the day, you want to go out on a high note. You want to compete for another ACC championship. You want to make it to the big dance and make a run," he said.
- "I think that's just the main thing to worry about — team success — and the individual success will come along." H/T Jack Brizendine

BYERS BOUGHT IN ON DEFENSIVE END

- J.D. Byers was hired as an assistant coach in April, bringing 13 years of experience at the Division I level with him to Blacksburg. He worked three stints with current Penn State head coach Mike Rhoades, most recently at VCU from 2017 to 2023.
- According to KenPom, VCU ranked 15th in adjusted defensive efficiency last season. Its three rankings the previous four seasons: seventh, 14th, 45th and seventh. Tech has only posted a top-40 defense five times since joining the ACC in 2004, the last time being 2019-20 under Buzz Williams (No. 20). H/T David Cunningham
- Though he wasn't necessarily the main reason why the Rams were so stingy on defense, Byers brought those lessons to Blacksburg. He watched Tech's games from last season through a unique lens since he wasn't involved, and the players said his feedback in specific areas has really helped.



SPECIALTY STAT TRACKER

Opponent	Off TOs	Paint	2nd Chance	FB	Bench
Coppin State	30	36	8	10	50
South Carolina	11	36	7	6	17
Campbell	12	30	11	6	9
Wofford	23	44	18	19	33
Boise State	27	32	2	19	22
Iowa State	7	16	10	5	15
Florida Atlantic	11	32	6	2	17
at Auburn	5	14	14	3	29
Louisville	17	36	10	5	31
Valparaiso	17	22	11	4	15
Vermont	17	24	8	7	24
American	15	48	6	4	28
at Wake Forest	7	30	0	5	25
at Florida State	8	22	11	2	14
Clemson	19	34	8	6	39
Miami	12	32	11	8	2
at Virginia	6	20	6	17	12
at NC State	22	32	5	14	20
Boston College	19	28	4	6	13
Georgia Tech	4	36	9	0	32
Duke	11	36	8	2	4
at Miami	13	32	10	3	18
at Notre Dame	5	32	10	8	23
Florida State	23	16	10	7	23
at North Carolina	20	36	9	2	31
Virginia					
at Pitt					
at Syracuse					
Wake Forest					
at Louisville					
Notre Dame					
Total +/-	+50	-60	-68	+12	+61
Season Highs	30	48	18	19	50

FAST BREAK

Tech has registered **two** wins over **top five** programs under head coach Mike Young - most recently an 81-73 win over No. 3 Villanova on Nov. 28, 2020.

SCHOOL RECORDS

INDIVIDUAL

INDIVIDUAL	
Games Played (Season)	36, by 5 players
Games Started (Season)	36, by 5 players
Games Played (Career)	143, Hunter Cattoor (2019-pr.)
Games Started (Career)	126, Dell Curry (1982-86);
	Bobby Beecher (1982-86)
Consecutive Starts	123, Ace Custis (1993-97)
Minutes Played (Game)	55, by 3 players
Minutes Played (Season)	1,300, Malcolm Delaney (2010-11), 34 games
Minutes Played (Highest Season Average)	38.6, Jay Purcell (1991-92), 28 games
Minutes Played (Career)	4,688, Malcolm Delaney (2007-11)
Minutes Played (Highest Career Average)	35.1, Dale Solomon, 1978-82
Points (Overall Game)	52, Allan Bristow vs. George Washington
Points (ACC Game)	(2-21-73) 37, Malcolm Delaney vs. Clemson (1-29-09)
Points (ACC Tournament Game)	32, Jalen Hudson vs. Wake Forest (3-10-15)
Points (NCAA Tournament)	29, Glen Combs vs. Indiana (3-17-67)
Points (NIT)	33, A.D. Vasallo vs. Duquesne (3-18-09)
Points (Season)	801, Erick Green (2012-13), 32 games
Points (ACC Season)	469, Erick Green (2012-13), 18 games
Points (Season Average)	26.6, Bimbo Coles (1988-89), 27 games
Points (Double-Figure Games, Season)	34, Dell Curry (1983-84), 35 games
Points (Career)	2,484, Bimbo Coles (1986-90)
Points (Career Average)	23.1, Allan Bristow (1970-73)
Points (Double-Figure Games, Career)	115, Dell Curry (1982-86)
Field Goals Made (Game)	22, Allan Bristow vs. George Washington
	(2-21-73)
3-Pointers Made (Game)	9, Hunter Cattoor at Florida State (1-29-22);
	Justin Robinson vs. Syracuse (1-26-19)
Field Goals Made (Season)	305, Dell Curry (1985-86), 30 games
3-Pointers Made (Season)	106, Wally Lancaster (1987-88), 29 games
Field Goals Made (Career)	1,021, Dell Curry (1982-86)
3-Pointers Made (Career)	315, Hunter Cattoor (2019-pr.)
Free Throws Made (Game)	20, by 3 players
Free Throws Made (Season)	230, Malcolm Delaney (2009-10), 33 games
Free Throws Made (Career)	721, Malcolm Delaney (2007-11)
Rebounds (Game)	36, Chris Smith vs. Washington & Lee (1-9-59)
Rebounds (Season)	495, Chris Smith (1959-60), 26 games
Rebounds (Career)	1,508, Chris Smith (1957-61)
Assists (Game)	12, by 3 players
Assists (Season)	192, Dave Sensibaugh (1975-76), 28 games
Assists (Career)	547, Bimbo Coles (1986-90)
Steals (Game)	8, by 3 players
Steals (Season)	94, Jamon Gordon (2006-07), 34 games
Steals (Career)	295, Dell Curry (1982-86)
Blocks (Game)	9, Roy Brow vs. James Madison (12-6-86); vs. Baptist College (12-12-87)
Blocks (Season)	100, Roy Brow (1987-88), 28 games
Blocks (Career)	251, Roy Brow (1987-86), 20 games
TEAM	251, ROY BIOW (1904-00)
	141 va Cauthara Miss (2.C. 00)
Points (Game)	141, vs. Southern Miss (2-6-88)
Points (Season)	2,646, 1987-88, 29 games
Field Goals Made (Game) Field Goals Made (Season)	52, vs. VMI (2-20-59) 1.058, 1983-84, 35 games
FG Percentage (Game)	.722 (39-54), vs. Syracuse (1-28-76)
FG Percentage (Season)	.517 (1,030-1,993), 1981-82
3-Pointers Made (Game)	21, vs. Delaware State (11-20-19)
3-Pointers Made (Game) 3-Pointers Made (Season)	327, 2018-19, 35 games
3FG Percentage (Game)	.720 (18-25), at Florida State (1-29-22)
3FG Percentage (Season)	.403 (290-720), 2016-17
Rebounds (Game)	83, vs. VMI (2-19-61)
Assists (Game)	36, vs. The Citadel (11-12-17)
Steals (Game)	21, at Clemson (2-8-06)
Blocks (Game)	15 (2x), last vs. VMI (12-9-09)

2023-24 HONORS WATCH



Sean Pedulla The Almanac Top 100 • Ranked No. 96


- ACC Player of the Week
- Jan. 15, 2024

Hunter Cattoor

ESPN Events Invitational • All-Tournament team


Lynn Kidd

ACC Co-Player of the Week • Dec. 26, 2023



BLUE COLLAR MENTALITY

• Fifth-year guard Hunter Cattoor talks about the work ethic and mentality a Coach Young team possesses.



EMBRACING ALL ASPECTS OF LIFE

- Robbie Beran has a deep connection with animals. He's pursuing a master's degree in applied animal behavior and welfare at Virginia Tech. Under his roof, Beran has his two dogs - Smokey (chihuahua) and Stella (a Labrador retriever/mutt mix) - then his girlfriend's dog, Ivy (golden retriever).
- The COVID-19 pandemic allowed Beran to embrace his connection with them and the emotional support they have to offer.
- Beran is also thrilled to be playing his final season of college basketball in the Commonwealth. The Richmond, Va., native is reunited with his sister, Annemarie, who attends the Edward Via College of Osteopathic Medicine (VCOM) in Blacksburg.

LEADING AT THE BREAK

- Over the last four seasons, Tech is 63-14 when leading at halftime.
- The Hokies are 75-19 in the Mike Young era when up at half.



NATIONAL POLLS

ASSOCIATED PRESS POLL

Updated: Feb. 12

Updat	'ed: Feb. 12		
Rank	School	Record	Points
1	UConn (45)	22-2	1509
2	Purdue (16)	22-2	1480
3	Houston	21-3	1386
4	Marquette	18-5	1273
5	Arizona	19-5	1241
6	Kansas	19-5	1227
7	North Carolina	19-5	1216
8	Tennessee	17-6	1033
9	Duke	18-5	1025
10	Iowa State	18-5	969
<u>11</u>	South Carolina	21-3	921
12	Baylor	17-6	811
13	Auburn	19-5	799
14	Illinois	17-6	728
<u>15</u>	Alabama	17-7	618
16	Dayton	19-4	425
17	Creighton	17-7	410
18	Saint Mary's	20-6	296
19	BYU	17-6	294
20	Wisconsin	16-8	249
<u>21</u>	Virginia	19-5	218
22	Kentucky	16-7	217
23	Indiana State	22-3	209
24	Florida Atlantic	19-5	206
25	Oklahoma	18-6	178

Receiving Votes: Utah State 160, Colorado State 145, Texas Tech 111, San Diego State 84, Washington State 82, Nevada 57, Clemson 57, Gonzaga 50, New Mexico 27, Florida 19, Michigan State 17, Texas A&M 16, Grand Canyon 13, Ole Miss 12, TCU 10, Texas 9, Memphis 8, South Florida 7, Northwestern 2, UNC Wilmington 1

Dropped from Rankings: Utah State 22, Texas Tech 23, San Diego State 24, New Mexico 25

USA TODAY COACHES' POLL

Updat	ed: Feb. 12		
Rank	School	Record	Points
1	UConn (24)	22-2	792
2	Purdue (8)	22-2	776
3	Houston	21-3	722
4	Marquette	18-5	647
5	North Carolina	19-5	643
6	Arizona	19-5	642
7	Kansas	19-5	635
8	Duke	18-5	529
9	Tennessee	17-6	524
10	Iowa State	18-5	510
11	South Carolina	21-3	475
12	Auburn	19-5	421
<u>13</u>	Baylor	17-6	402
14	Illinois	17-6	356
<u>15</u>	Alabama	17-7	337
16	Creighton	17-7	242
17	BYU	17-6	202
<u>18</u>	Dayton	19-4	195
19	Saint Mary's	20-6	185
20	Kentucky	16-7	136
<u>21</u>	Wisconsin	16-8	117
	Oklahoma	18-6	117
<u>23</u>	Virginia	19-5	109
24	Indiana State	22-3	106
<u>25</u>	Colorado State	19-5	96

Receiving Votes: Utah State 94, Texas Tech 89, Florida Atlantic 63, Clemson 38, Gonzaga 35, San Diego State 34, Nevada 27, TCU 20, Washington St. 18, GCU 13, Texas A&M 9, New Mexico 8, Florida 8, Northwestern 6, USF 5, VCU 4, Wake Forest 4, Michigan State 4, JMU 3

Dropped from Rankings: Utah State 21, FAU 22, Texas Tech 23, San Diego State 24, New Mexico 25

TRACKING TECH

	AP	Coaches
Preseason	-	-
11/13	-	-
11/20	-	-
11/27	-	-
12/4	-	-
12/11	-	-
12/18	-	-
12/25	-	-
1/1	-	-
1/8	-	-
1/15	-	-
1/22	-	-
1/29	-	-
2/5	-	-
2/12	-	-
2/19	-	-
2/26	-	-
3/4	-	-
3/11	-	-
3/18	-	-
Final	-	-
Ratings Tracker	(throug	
ESPN.com BPI		49
KenPom.com		62
Massey		71
NCAA NET Rank	kings	63
Bart Torvik		59
Virginia Tech's '	"Best" l	
Iowa State		8
Clemson		28
Boise State		43
NC State		76
Boston College		89
Florida State		94

2023-24 RANKING SUMMARY

	National	Conference			Value Conference Value		
Statistic	Rank	Rank	Value	National Leader	Value	Leader	value
Assist/Turnover Ratio (351 ranked)	87	8	1.31	Virginia	1.93	Virginia	1.93
Assists Per Game (351 ranked)	70	4	15.1	Kansas	19.8	Virginia	15.8
Bench Points per game (351 ranked)	119	3	21.84	Cornell	36.87	Florida St.	29.36
Blocks Per Game (351 ranked)	295	15	2.6	App State	7.1	Virginia	5.2
Effective FG pct (351 ranked)	61	5	0.537	' Indiana St.	0.596	Duke	0.549
Fastbreak Points (351 ranked)	299	11	6.96	TCU	19.64	NC State	13.96
Field Goal Percentage (351 ranked)	102	6	46.1	Wright St.	53.3	Duke	48.0
Field Goal Percentage Defense (351 ranked)	239	13	44.8	Houston	37.2	Virginia	39.4
Fouls Per Game (351 ranked)	124	10	16.2	Creighton	11.2	Miami (FL)	13.1
Free Throw Attempts Per Game (351 ranked)	192	7	19.0	Winthrop	27.1	North Carolina	23.9
Free Throw Percentage (351 ranked)	3	1	80.0	Villanova	81.7	Virginia Tech	80.0
Free Throws Made Per Game (351 ranked)	88	5	15.2	High Point	20.8	North Carolina	18.0
Rebound Margin (351 ranked)	183	10	0.8	Saint Mary's (CA)	12.0	North Carolina	7.0
Rebounds (Defensive) Per Game (351 ranked)	237	13	24.64	UT Martin	31.00	North Carolina	28.73
Rebounds (Offensive) Per Game (351 ranked)	327	15	7.92	Texas A&M	18.00	North Carolina	12.35
Rebounds Per Game (351 ranked)	316	14	32.56	Florida	44.16	North Carolina	41.08
Scoring Defense (351 ranked)	142	6	70.7	'Houston	55.0	Virginia	57.8
Scoring Margin (351 ranked)	144	9	3.9	McNeese	19.5	Duke	12.7
Scoring Offense (351 ranked)	162	11	74.6	Alabama	90.7	North Carolina	82.8
				Arizona	90.7		
Steals Per Game (351 ranked)	310	13	5.3	UTEP	11.9	Syracuse	9.5
Three Point Attempts Per Game (351 ranked)	108	6	23.5	North Florida	33.6	Pittsburgh	27.3
Three Point Percentage (351 ranked)	70	6	36.1	Kentucky	40.5	Duke	37.6
Three Point Percentage Defense (351 ranked)	216	10	33.9	Louisiana	26.5	Pittsburgh	29.7
Three Pointers Per Game (351 ranked)	78	3	8.5	North Florida	12.1	Pittsburgh	9.6
Turnover Margin (351 ranked)	175	10	0.3	Houston	7.4	Virginia	4.7
Turnovers Forced Per Game (351 ranked)	193	7	11.88	UTEP	19.27	Florida St.	15.12
Turnovers Per Game (351 ranked)	134	10	11.6	Virginia	8.2	Virginia	8.2
Winning Percentage (351 ranked)	156	11	56.0	Grand Canyon		Duke	80.0
				UConn	92.3		

GAMES STARTED

	Streak	23-24	Career	ACC
Hunter Cattoor	9	24	95	52
MJ Collins	11	19	35	25
Sean Pedulla	13	23	57	34
Mekhi Long	-	5	69	2
Patrick Wessler	-	-	-	
Brandon Rechsteir	ner -	2	2	
John Camden	-	-	-	
Jaydon Young	-	-	-	_
Lynn Kidd	25	25	30	17
Tyler Nickel	-	7	7	3
Robbie Beran	11	20	120	12
Michael Ward	-	-	-	
Mylyjael Poteat	-	-	3	
Conner Venable	-	-	-	_



NON-CONFERENCE BREAKDOWN

Team	NET	Result
Coppin State	360	W, 100-55
South Carolina	43	L, 77-79
<u>Campbell</u>	294	W, 60-44
Wofford	162	W, 98-76
Boise State	75	W, 82-75
lowa State	5	W, 71-62
<u>#19 Florida Atlantic</u>	6	L, 50-84
Auburn	21	L, 57-74
Valparaiso	317	W, 71-50
Vermont	116	W, 73-51
<u>American</u>	301	W, 77-55



Hunter Cattoor is first all-time at VT in career 3-pointers made with 315.



SEASON BREAKDOWN

TECH'S RECORD WHEN...

Overall14-11ACC6-8At home11-7At neutral sites2-2After a win8-6After a loss5-5In overtime0-0vs. ranked opponents1-3Winning the opening tip7-5Losing the opening tip7-6Decided by 1-4 points or OT0-3Decided by 5-10 points6-4Decided by 5-10 points5-2Leading at half1-0Trailing at half0-7VT shoots 50% or better6-1VT shoots 50% or better6-1VT shoots 50% or better9-10Opp. out-shoots VT4-7Opp. shoots less than 40%5-1VT out-shoots vT4-7Opp. shoots less than 40%5-1VT out-rebounds opponent9-3Opp. out-rebounds vT5-8Rebounds are tied0-0VT has more FT attempts12-8VT makes more 3-pointers5-4VT wins turnover battle9-4Opp. makes more 3-pointers5-4VT scores 90-99 points2-0VT scores 70-79 points6-6Opp. scores 70-79 points0-3Opp. scores 50-59 points0-3Opp. scores 50-59 points0-3Opp. scores 50-59 points0-3Opp. scores 50-59 points0-10Opp. scores 50-59 points0-10Opp. scores 50-59 points0-10Opp. scores 50-59 points0-3Opp. scores 50-59 points0-10Opp. scores 50-5		2023-24
At home11-2On the road1-7At neutral sites2-2After a win8-6After a loss5-5In overtime0-0ys. ranked opponents1-3Winning the opening tip7-5Losing the opening tip7-6Decided by 1-4 points or OT0-3Decided by 5-10 points6-4Decided by 2-10 points3-2Decided by 2-10 points5-2Leading at half13-4Tied at half1-0Trailing at half0-7VT shoots 50% or better6-1VT shoots 50% or better6-1VT shoots 100% or better9-10Opp. shoots less than 40%1-3VT out-shoots VT4-7Opp. shoots less than 40%5-1VT out-shoots VT4-7Opp. shoots less than 40%5-1VT out-rebounds opponent9-3Opp. out-rebounds VT5-8Rebounds are tied0-0VT has more FT attempts12-3Opp. has more 3-pointers9-6Opp. wins turnover battle9-4Opp. wins turnover battle9-4VT scores 90-99 points0-1VT scores 90-99 points0-3VT scores 50-59 points0-3Opp. scores 60-69 points3-1Opp. scores 50-59 points0-1Opp. scores 50-59 points0-1Opp. scores 50-59 points0-1Opp. scores 50-59 points0-3Opp. scores 50-59 points0-3Opp. scores	Overall	
On the road1-7At neutral sites2-2After a win8-6After a loss5-5In overtime0-0ys. ranked opponents1-3Winning the opening tip7-5Losing the opening tip7-5Decided by 1-4 points or OT0-3Decided by 1-4 points6-4Decided by 1-10 points5-2Leading at half1-0Trailing at half0-7VT shoots 50% or better6-1VT shoots 50% or better6-1VT shoots 40-49.9%7-7VT shoots bots vT4-7Opp. out-shoots VT4-7Opp. out-shoots VT4-7Opp. shoots 40% or better9-10Opp. shoots 40% or better9-10Opp. shoots 40% or better9-10Opp. out-rebounds vT5-8Rebounds are tied0-0VT has more FT attempts2-8VT makes more 3-pointers9-6Opp. wins turnover battle9-4Opp. wins turnover battle9-4UT scores 70-79 points6-4VT scores 80-89 points0-3VT scores 50-59 points0-3VT scores 50-59 points0-7VT scores 50-59 points0-7Opp. scores 50-59 points0-7 <tr< td=""><td>ACC</td><td>6-8</td></tr<>	ACC	6-8
At neutral sites2-2After a win8-6After a loss5-5In overtime0-0ys. ranked opponents1-3Winning the opening tip7-6Decided by 1-4 points or OT0-3Decided by 1-20 points6-4Decided by 1-20 points5-2Leading at half13-4Tied at half1-0Trailing at half0-7VT shoots 50% or better6-1VT shoots 40-49.9%7-7VT shoots sopponent10-4Opp. out-shoots VT4-7Opp. out-shoots VT4-7Opp. shoots less than 40%5-1VT out-rebounds opponent9-3Opp. out-rebounds VT5-8Rebounds are tied0-0VT has more FT attempts12-3Opp. makes more 3-pointers9-6Opp. makes more 3-pointers9-4VT wins turnover battle9-4Opp. scores 90-99 points2-0VT scores 70-79 points6-4VT scores 70-79 points6-4VT scores 50-59 points0-3Opp. scores 80-89 points0-1Opp. scores 50-59 points0-1Opp. scores 80-89 points0-1Opp. scores 50-59 points0-1 <td>At home</td> <td>11-2</td>	At home	11-2
After a win8-6After a loss5-5In overtime0-0vs. ranked opponents1-3Winning the opening tip7-5Losing the opening tip7-6Decided by 1-4 points or OT0-3Decided by 1-20 points6-4Decided by 21+ points5-2Leading at half13-4Tied at half1-0Trailing at half0-7VT shoots 50% or better0-7VT shoots 40-49.9%7-7VT shoots 1ess than 40%1-3VT out-shoots opponent10-4Opp. out-shoots VT4-7Opp. shoots less than 40%5-1VT out-rebounds opponent9-10Opp. shoots less than 40%5-1VT out-rebounds VT5-8Rebounds are tied0-0VT has more FT attempts12-3Opp. nut-rebounds VT5-8Rebounds are tied0-0VT has more FT attempts2-8VT makes more 3-pointers5-4VT wins turnover battle9-4Opp. wins turnover battle9-4Opp. scores 80-89 points4-1VT scores 50-59 points0-3VT scores 50-59 points0-1Opp. scores 50-59 points0-1 <td></td> <td></td>		
After a loss5-5In overtime0-0vs. ranked opponents1-3Winning the opening tip7-5Losing the opening tip7-6Decided by 1-4 points or OT0-3Decided by 5-10 points6-4Decided by 1-20 points3-2Decided by 1-20 points5-2Leading at half13-4Tied at half1-0Trailing at half0-7VT shoots 50% or better6-1VT shoots 40-49.9%7-7VT shoots less than 40%1-3VT out-shoots vT4-7Opp. out-shoots VT4-7Opp. shoots 40% or better9-10Opp. shoots 40% or better9-10Opp. shoots 40% or better9-10Opp. shoots less than 40%5-1VT out-rebounds opponent9-3Opp. out-rebounds VT5-8Rebounds are tied0-0VT has more FT attempts2-8VT makes more 3-pointers9-6Opp. wins turnover battle9-4Opp. wins turnover battle9-4Opp. wins turnover battle9-4VT scores 90-99 points0-3VT scores 60-69 points1-3VT scores 70-79 points6-6Opp. scores 80-89 points0-1Opp. scores 50-59 points0-0Opp. scores 50-59 points0-10Opp. scores		
In overtimeO-Ovs. ranked opponents1-3Winning the opening tip7-5Losing the opening tip7-6Decided by 1-4 points or OT0-3Decided by 5-10 points6-4Decided by 21+ points5-2Leading at half13-4Tied at half1-0Trailing at half0-7VT shoots 50% or better6-1VT shoots 40-49.9%7-7VT shoots less than 40%1-3VT out-shoots opponent10-4Opp. out-shoots VT4-7Opp. out-shoots VT5-8Rebounds are tied0-0VT has more FT attempts12-3Opp. out-rebounds VT5-8Rebounds are tied0-0VT has more FT attempts12-3Opp. makes more 3-pointers9-6Opp. wins turnover battle9-4Opp. wins turnover battle9-4UT scores 100+1-0VT scores 20-99 points0-3VT scores 50-59 points0-3VT scores 50-59 points0-3VT scores 50-99 points0-10Opp. scores 50-90 points0-3VT scores 50-90 points0-10Opp. scores 50-90		
vs. ranked opponents1-3Winning the opening tip7-5Losing the opening tip7-6Decided by 1-4 points or OT0-3Decided by 1-20 points6-4Decided by 21+ points5-2Leading at half13-4Tied at half1-0Trailing at half0-7VT shoots 50% or better6-1VT shoots 40-49.9%7-7VT shoots 1ess than 40%1-3VT out-shoots opponent10-4Opp. out-shoots VT4-7Opp. shoots less than 40%5-1VT out-rebounds opponent9-3Opp. out-shoots VT5-8Rebounds are tied0-0VT has more FT attempts12-3Opp. makes more 3-pointers5-4VT wins turnover battle9-4Opp. wins turnover battle9-4VT scores 100+1-0VT scores 90-99 points0-3Opp. scores 50-59 points0-3VT scores 50-59 points0-3VT scores 50-59 points0-3VT scores 60-69 points0-1Opp. scores 70-79 points6-6Opp. scores 70-79 points0-10Opp. scores 50-59 points0-3Opp. scores 50-59 points0-3Opp. scores 50-59 points0-3Opp. scores 50-59 points0-10Opp. scores 50-59 points0-20		
Winning the opening tip7-5Losing the opening tip7-6Decided by 1-4 points or OT0-3Decided by 5-10 points6-4Decided by 11-20 points3-2Decided by 21+ points5-2Leading at half13-4Tied at half1-0Trailing at half0-7VT shoots 50% or better6-1VT shoots 40-49.9%7-7VT shoots less than 40%1-3VT out-shoots opponent10-4Opp. out-shoots VT4-7Opp. shoots less than 40%5-1VT out-rebounds opponent9-3Opp. out-rebounds VT5-8Rebounds are tied0-0VT has more FT attempts2-8VT makes more 3-pointers9-6Opp. makes more 3-pointers9-6Opp. makes more 3-pointers9-4VT scores 90-99 points2-0VT scores 90-99 points2-0VT scores 80-89 points4-1VT scores 50-59 points0-3VT scores 50-59 points0-1Opp. scores 50-59 points0-2Playing on Tuesday2-2 <tr< td=""><td></td><td></td></tr<>		
Losing the opening tip7-6Decided by 1-4 points or OT0-3Decided by 1-10 points6-4Decided by 11-20 points3-2Decided by 21+ points5-2Leading at half13-4Tied at half1-0Trailing at half0-7VT shoots 50% or better6-1VT shoots 40-49.9%7-7VT shoots less than 40%1-3VT out-shoots opponent10-4Opp. out-shoots VT4-7Opp. shoots 40% or better9-10Opp. shoots less than 40%5-1VT out-rebounds VT5-8Rebounds are tied0-0VT has more FT attempts12-3Opp. nut-rebounds VT5-8Rebounds are tied0-0VT has more FT attempts2-8VT makes more 3-pointers9-6Opp. makes more 3-pointers9-6Opp. makes more 3-pointers9-4Opp. wins turnover battle9-4Opp. wins turnover battle9-4VT scores 90-99 points2-0VT scores 70-79 points6-6Opp. scores 40-69 points1-3VT scores 50-59 points0-1Opp. scores 50-59 points0-1<		
Decided by 1-4 points or OT 0-3 Decided by 5-10 points 6-4 Decided by 11-20 points 3-2 Decided by 11-20 points 5-2 Leading at half 13-4 Tied at half 1-0 Trailing at half 0-7 VT shoots 50% or better 6-1 VT shoots 40-49.9% 7-7 VT shoots opponent 10-4 Opp. out-shoots VT 4-7 Opp. shoots 40% or better 9-10 Opp. shoots 40% or better 9-10 Opp. shoots less than 40% 5-1 VT out-rebounds opponent 9-3 Opp. out-rebounds VT 5-8 Rebounds are tied 0-0 VT has more FT attempts 12-3 Opp. has more FT attempts 2-8 VT wins turnover battle 9-4 Opp. wins turnover battle 9-4 Opp. wins turnover battle 9-4 Opp. wins turnover battle 9-4 VT scores 100+ 1-0 VT scores 90-99 points 0-0 Opp. scores 80-89 points		
Decided by 5-10 points6-4Decided by 11-20 points3-2Decided by 21+ points5-2Leading at half13-4Tied at half1-0Trailing at half0-7VT shoots 50% or better6-1VT shoots 40-49.9%7-7VT shoots less than 40%1-3VT out-shoots opponent10-4Opp. out-shoots VT4-7Opp. shoots less than 40%5-1VT out-rebounds opponent9-10Opp. out-rebounds VT5-8Rebounds are tied0-0VT has more FT attempts12-3Opp. has more FT attempts2-8VT makes more 3-pointers9-6Opp. wins turnover battle9-4Opp. wins turnover battle9-4Opp. wins turnover battle9-10VT scores 100+1-0VT scores 90-99 points2-0VT scores 50-59 points0-10Opp. scores 80-89 points0-13VT scores 50-59 points0-14Opp. scores 50-59 points0-15Opp. scores 50-59 points0-10Opp. scores 50-59 points <t< td=""><td></td><td>0-3</td></t<>		0-3
Decided by 11-20 points 3-2 Decided by 21+ points 5-2 Leading at half 13-4 Tied at half 1-0 Trailing at half 0-7 VT shoots 50% or better 6-1 VT shoots less than 40% 1-3 VT out-shoots opponent 10-4 Opp. out-shoots VT 4-7 Opp. shoots less than 40% 5-1 VT out-rebounds opponent 9-3 Opp. out-rebounds VT 5-8 Rebounds are tied 0-0 VT has more FT attempts 12-3 Opp. has more FT attempts 2-8 VT makes more 3-pointers 9-6 Opp. makes more 3-pointers 9-4 Opp. wins turnover battle 9-4 Opp. wins turnover battle 9-4 Opp. wins turnover battle 9-4 Opp. scores 90-99 points 2-0 VT scores 100+ 1-0 VT scores 60-69 points 1-3 VT scores 60-69 points 0-3 VT scores 60-69 points 0-3 VT scores 50-59 points		
Decided by 21+ points5-2Leading at half13-4Tied at half1-0Trailing at half0-7VT shoots 50% or better6-1VT shoots 40-49.9%7-7VT shoots less than 40%1-3VT out-shoots opponent10-4Opp. out-shoots VT4-7Opp. shoots 40% or better9-10Opp. shoots less than 40%5-1VT out-rebounds opponent9-3Opp. out-rebounds VT5-8Rebounds are tied0-0VT has more FT attempts12-3Opp. has more FT attempts2-8VT makes more 3-pointers9-6Opp. wins turnover battle9-4Opp. wins turnover battle9-4Opp. wins turnover battle9-4VT scores 100+1-0VT scores 90-99 points2-0VT scores 50-59 points0-3VT scores 50-59 points0-3VT scores 60-69 points1-3VT scores 60-69 points0-1Opp. scores 50-59 points0-1Opp. scores 50-59 points0-3Opp. scores 50-59 points0-1Opp. scores 50-59 points3-1Opp. scores 50-59 points3-1Opp. scores 50-59 points4-6Playing on Tuesday2-0Playing on Tuesday2-0Playing on Tuesday2-0Playing on Tuesday2-0Playing on Saturday4-6Playing on Saturday4-6Playing on Saturday4-6Playing on Saturday4-6<		
Leading at half13-4Tied at half1-0Trailing at half0-7VT shoots 50% or better6-1VT shoots 40-49.9%7-7VT shoots less than 40%1-3VT out-shoots opponent10-4Opp. out-shoots VT4-7Opp. shoots 40% or better9-10Opp. shoots less than 40%5-1VT out-rebounds opponent9-3Opp. out-rebounds vT5-8Rebounds are tied0-0VT has more FT attempts12-3Opp. has more FT attempts2-8VT makes more 3-pointers9-6Opp. wins turnover battle9-4Opp. wins turnover battle9-4Opp. wins turnover battle9-4VT scores 100+1-0VT scores 90-99 points2-0VT scores 50-59 points0-3VT scores 50-59 points0-3VT scores 60-69 points1-3VT scores 50-59 points0-1Opp. scores 50-59 points0-1Opp. scores 50-59 points0-1Opp. scores 50-59 points3-1Opp. scores 50-59 points3-1Opp. scores 50-59 points3-1Opp. scores 50-59 points4-6Playing on Tuesday2-0Playing on Tuesday2-0Playing on Tuesday2-2Playing on Tuesday2-1In November5-3In December4-1In January4-4In February1-3In March0-0Playing on Sturday4-		
Trailing at half 0-7 VT shoots 50% or better 6-1 VT shoots 40-49.9% 7-7 VT shoots less than 40% 1-3 VT out-shoots opponent 10-4 Opp. out-shoots VT 4-7 Opp. shoots less than 40% 5-1 VT out-rebounds opponent 9-3 Opp. out-rebounds VT 5-8 Rebounds are tied 0-0 VT has more FT attempts 12-3 Opp. nakes more 3-pointers 9-6 Opp. makes more 3-pointers 9-6 Opp. makes more 3-pointers 5-4 VT wins turnover battle 9-4 Opp. wins turnover battle 9-4 Opp. wins turnover battle 9-4 VT scores 100+ 1-0 VT scores 20-99 points 2-0 VT scores 80-89 points 0-3 VT scores 50-59 points 0-3 VT scores 50-59 points 0-10 Opp. scores 70-79 points 6-6 Opp. scores 50-59 points 0-10 Opp. scores 50-59 points 0-10 Opp. scores 50-59 points 0-10 Opp. scores 50-59 points <td></td> <td></td>		
VT shoots 50% or better 6-1 VT shoots 40-49.9% 7-7 VT shoots less than 40% 1-3 VT out-shoots opponent 10-4 Opp. out-shoots VT 4-7 Opp. shoots 40% or better 9-10 Opp. shoots less than 40% 5-1 VT out-rebounds opponent 9-3 Opp. out-rebounds VT 5-8 Rebounds are tied 0-0 VT has more FT attempts 12-3 Opp. has more FT attempts 2-8 VT makes more 3-pointers 9-6 Opp. makes more 3-pointers 9-6 Opp. makes more 3-pointers 5-4 VT wins turnover battle 9-4 Opp. wins turnover battle 9-4 Opp. wins turnover battle 9-4 VT scores 100+ 1-0 VT scores 80-89 points 2-0 VT scores 80-89 points 0-3 VT scores 50-59 points 0-3 VT scores 50-59 points 0-0 Opp. scores 70-79 points 6-6 Opp. scores 50-59 points 0-1 Opp. sco	Tied at half	1-0
VT shoots 40-49.9%7-7VT shoots less than 40%1-3VT out-shoots opponent10-4Opp. out-shoots VT4-7Opp. shoots less than 40%5-1VT out-rebounds opponent9-3Opp. out-rebounds VT5-8Rebounds are tied0-0VT has more FT attempts12-3Opp. has more FT attempts2-8VT makes more 3-pointers9-6Opp. makes more 3-pointers9-6Opp. wins turnover battle9-4Opp. wins turnover battle9-4Opp. wins turnover battle9-4VT scores 100+1-0VT scores 100+1-0VT scores 80-89 points2-0VT scores 60-69 points1-3VT scores 50-59 points0-0Opp. scores > 99 points0-1Opp. scores 90-99 points0-1Opp. scores 70-79 points6-6Opp. scores 70-79 points0-1Opp. scores 50-59 points0-1Opp. scores 50-59 points0-1Opp. scores 50-59 points0-1Opp. scores 50-59 points1-0Playing on Monday1-1Playing on Sturday2-0Playing on Sturday2-0Playing on Friday1-1Playing on Sturday2-1In November5-3In December4-1In January4-4In February1-3In March0-0Playing during the day3-5Playing during the day3-5Playing during the	Trailing at half	0-7
VT shoots less than 40%1-3VT out-shoots opponent10-4Opp. out-shoots VT4-7Opp. shoots 40% or better9-10Opp. shoots less than 40%5-1VT out-rebounds opponent9-3Opp. out-rebounds VT5-8Rebounds are tied0-0VT has more FT attempts12-3Opp. has more FT attempts2-8VT makes more 3-pointers9-6Opp. makes more 3-pointers9-4Opp. wins turnover battle9-4Opp. wins turnover battle4-6Turnovers are tied1-1VT scores 100+1-0VT scores 00-99 points2-0VT scores 70-79 points6-4VT scores 50-59 points0-0Opp. scores 50-59 points0-0Opp. scores 50-99 points0-1Opp. scores 50-99 points0-1Opp. scores 50-99 points0-1Opp. scores 50-59 points1-0Playing on Monday1-1Playing on Tursday2-0Playing on Fiday1-1Playing on Fiday1-1Playing on Sunday2-1In November5-3In December4-1In January4-4In February1-3In March0-0Playing during the day3-5Playing du		
VT out-shoots opponent10-4Opp. out-shoots VT4-7Opp. shoots less than 40%5-1VT out-rebounds opponent9-3Opp. out-rebounds VT5-8Rebounds are tied0-0VT has more FT attempts12-3Opp. has more FT attempts2-8VT makes more 3-pointers9-6Opp. makes more 3-pointers9-6Opp. makes more 3-pointers9-4Opp. wins turnover battle9-4VT scores 100+1-0VT scores 100+1-0VT scores 80-89 points4-1VT scores 60-69 points1-3VT scores 50-59 points0-0Opp. scores 50-59 points0-0Opp. scores 50-99 points0-1Opp. scores 50-99 points0-1Opp. scores 50-99 points0-1Opp. scores 50-99 points0-2Opp. scores 50-99 points0-3VT scores 50-99 points0-4Opp. scores 50-99 points0-1Opp. scores 50-99 points0-1Opp. scores 50-99 points0-1Opp. scores 50-99 points0-2Opp. scores 50-99 points0-2Playing on Monday1-1Playing on Tuesday2-0Playing on Friday1-1Playing on Suturday4-6Playing on Suturday2-1In November5-3In December4-1In January4-4In February1-3In March0-0Playing during the day3-5Playing du		
Opp. out-shoots VT 4-7 Opp. shoots 40% or better 9-10 Opp. shoots less than 40% 5-1 VT out-rebounds opponent 9-3 Opp. out-rebounds VT 5-8 Rebounds are tied 0-0 VT has more FT attempts 12-3 Opp. has more FT attempts 2-8 VT makes more 3-pointers 9-6 Opp. makes more 3-pointers 5-4 VT wins turnover battle 9-4 Opp. wins turnover battle 9-4 Opp. wins turnover battle 1-1 VT scores 100+ 1-0 VT scores 80-89 points 2-0 VT scores 70-79 points 6-4 VT scores 60-69 points 1-3 VT scores 50-59 points 0-0 Opp. scores 50-59 points 0-0 Opp. scores 60-69 points 3-1 VT scores 50-59 points 0-3 Opp. scores 60-69 points 3-1 Opp. scores 50-59 points 0-1 Opp. scores 50-59 points 0-1 Opp. scores 50-59 points 1-0 Pla		
Opp. shoots 40% or better9-10Opp. shoots less than 40%5-1VT out-rebounds opponent9-3Opp. out-rebounds VT5-8Rebounds are tied0-0VT has more FT attempts12-3Opp. has more FT attempts2-8VT makes more 3-pointers9-6Opp. makes more 3-pointers9-6Opp. wins turnover battle9-4Opp. wins turnover battle9-4Opp. wins turnover battle1-1VT scores 100+1-0VT scores 00-99 points2-0VT scores 70-79 points6-4VT scores 60-69 points1-3VT scores 50-59 points0-3VT scores 50-59 points0-0Opp. scores 90 pointsOpp. scores 50-59 points0-1Opp. scores 50-59 points0-1Opp. scores 50-59 points0-3VT scores 50-59 points0-4Opp. scores 50-59 points0-1Opp. scores 50-59 points1-0Playing on Monday1-1Playing on Tuesday2-0Playing on Friday1-1Playing on Suturday2-1In November5-3In December4-1In January4-4In February1-3In March0-0Playing during the day3-5Playing during the day3-5 <t< td=""><td>VT out-shoots opponent</td><td></td></t<>	VT out-shoots opponent	
Opp. shoots less than 40%5-1VT out-rebounds opponent9-3Opp. out-rebounds VT5-8Rebounds are tied0-0VT has more FT attempts12-3Opp. has more FT attempts2-8VT makes more 3-pointers9-6Opp. makes more 3-pointers9-4Opp. wins turnover battle9-4Opp. wins turnover battle9-4VT wins turnover battle1-1VT scores 100+1-0VT scores 100+1-0VT scores 80-89 points2-0VT scores 60-69 points1-3VT scores 50-59 points0-3VT scores 50-59 points0-0Opp. scores > 90 points0-1Opp. scores > 90 points0-1Opp. scores 50-59 points0-3VT scores 80-89 points0-3Opp. scores 50-59 points0-3Opp. scores 50-59 points0-1Opp. scores 50-59 points0-1Opp. scores 50-59 points0-1Opp. scores 50-59 points4-0Opp. scores 50 points1-0Playing on Monday1-1Playing on Tuesday2-0Playing on Tuesday2-0Playing on Friday1-1Playing on Saturday4-6Playing on Sunday2-1In November5-3In December4-1In January4-4In February1-3In March0-0Playing during the day3-5Playing at night11-6Wearing White10-3		
VT out-rebounds opponent9-3Opp. out-rebounds VT5-8Rebounds are tied0-0VT has more FT attempts12-3Opp. has more FT attempts2-8VT makes more 3-pointers9-6Opp. makes more 3-pointers9-4Opp. wins turnover battle9-4Opp. wins turnover battle9-4Opp. wins turnover battle1-0VT scores 100+1-0VT scores 90-99 points2-0VT scores 80-89 points4-1VT scores 60-69 points1-3VT scores 50-59 points0-3VT scores 50-59 points0-0Opp. scores > 99 points0-1Opp. scores > 90-99 points0-1Opp. scores > 90-99 points0-1Opp. scores > 90-99 points0-1Opp. scores > 0-59 points0-3Opp. scores 50-59 points0-3Opp. scores 50-59 points0-1Opp. scores 50-59 points0-1Opp. scores 50-59 points4-0Opp. scores 50-59 points4-0Playing on Monday1-1Playing on Medneday2-2Playing on Tuesday2-2Playing on Friday1-1Playing on Saturday4-6Playing on Sunday2-1In November5-3In December4-1In January4-4In February1-3In March0-0Playing during the day3-5Playing during the day3-5Playing during the day3-5		
Opp. out-rebounds VT5-8Rebounds are tied0-0VT has more FT attempts12-3Opp. has more FT attempts2-8VT makes more 3-pointers9-6Opp. makes more 3-pointers5-4VT wins turnover battle9-4Opp. wins turnover battle4-6Turnovers are tied1-1VT scores 100+1-0VT scores 90-99 points2-0VT scores 80-89 points4-1VT scores 60-69 points1-3VT scores 50-59 points0-3VT scores 90-99 points0-0Opp. scores > 99 points0-1Opp. scores 90-99 points0-1Opp. scores 50-59 points0-1Opp. scores 50-59 points4-0Opp. scores 50-59 points4-0Opp. scores 50-59 points4-0Opp. scores 50 points1-1Playing on Monday1-1Playing on Tuesday2-0Playing on Friday1-1Playing on Saturday4-6Playing on Sunday2-1In November5-3In December4-1In January4-4In February1-3In March0-0Playing during the day3-5Playing at night11-6Wearing White10-3Wearing Maroon0-3<		
Rebounds are tiedO-OVT has more FT attempts12-3Opp. has more FT attempts2-8VT makes more 3-pointers9-6Opp. makes more 3-pointers9-6Opp. makes more 3-pointers5-4VT wins turnover battle9-4Opp. wins turnover battle9-4Opp. wins turnover battle4-6Turnovers are tied1-1VT scores 100+1-0VT scores 90-99 points2-0VT scores 80-89 points4-1VT scores 60-69 points1-3VT scores 50-59 points0-3VT scores 50-59 points0-0Opp. scores > 99 points0-1Opp. scores 90-99 points0-1Opp. scores 90-99 points0-1Opp. scores 90-99 points0-1Opp. scores 70-79 points6-6Opp. scores 50-59 points4-0Opp. scores 50-59 points4-0Opp. scores 50 points1-1Playing on Monday1-1Playing on Nednesday2-2Playing on Tursday2-0Playing on Friday1-1Playing on Saturday4-6Playing on Sunday2-1In November5-3In December4-1In January4-4In February1-3In March0-0Playing during the day3-5Playing at night11-6Wearing White10-3Wearing Maroon0-3Wearing Orange2-3		
VT has more FT attempts 12-3 Opp. has more FT attempts 2-8 VT makes more 3-pointers 9-6 Opp. makes more 3-pointers 5-4 VT wins turnover battle 9-4 Opp. wins turnover battle 9-4 Opp. wins turnover battle 4-6 Turnovers are tied 1-1 VT scores 100+ 1-0 VT scores 90-99 points 2-0 VT scores 70-79 points 6-4 VT scores 60-69 points 1-3 VT scores 50-59 points 0-3 VT scores 50-59 points 0-0 Opp. scores 20-99 points 0-1 Opp. scores 20-99 points 0-1 Opp. scores 20-99 points 0-1 Opp. scores 70-79 points 6-6 Opp. scores 70-79 points 6-6 Opp. scores 50-59 points 3-1 Opp. scores 50-59 points 4-0 Opp. scores 50 points 1-1 Playing on Monday 1-1 Playing on Tuesday 2-0 Playing on Friday 1-1 Playing on Saturda		
Opp. has more FT attempts2-8VT makes more 3-pointers9-6Opp. makes more 3-pointers5-4VT wins turnover battle9-4Opp. wins turnover battle9-4Opp. wins turnover battle1-1VT scores 100+1-0VT scores 90-99 points2-0VT scores 80-89 points4-1VT scores 70-79 points6-4VT scores 60-69 points1-3VT scores 50-59 points0-3VT scores 50-59 points0-0Opp. scores >9 points0-1Opp. scores 90-99 points0-1Opp. scores 90-99 points0-1Opp. scores 90-99 points0-3Opp. scores 50-59 points0-3Opp. scores 50-59 points0-10Opp. scores 50-59 points4-0Opp. scores 50-59 points4-0Opp. scores 50-59 points4-0Opp. scores 50-59 points1-0Playing on Monday1-1Playing on Tuesday2-2Playing on Tuesday2-2Playing on Friday1-1Playing on Suturday4-6Playing on Sunday2-1In November5-3In December4-1In January4-4In February1-3In March0-0Playing during the day3-5Playing at night11-6Wearing White10-3Wearing Maroon0-3Wearing Orange2-3		
VT makes more 3-pointers9-6Opp. makes more 3-pointers5-4VT wins turnover battle9-4Opp. wins turnover battle4-6Turnovers are tied1-1VT scores 100+1-0VT scores 90-99 points2-0VT scores 80-89 points4-1VT scores 70-79 points6-4VT scores 50-59 points0-3VT scores 50-59 points0-3VT scores 99 points0-0Opp. scores >0-99 points0-0Opp. scores 90-99 points0-1Opp. scores 90-99 points0-3Opp. scores 70-79 points6-6Opp. scores 70-79 points6-6Opp. scores 50-59 points0-1Opp. scores 50-59 points0-1Opp. scores 50-59 points4-0Opp. scores 50-59 points4-0Opp. scores 50-59 points1-0Playing on Monday1-1Playing on Tuesday2-0Playing on Tuesday2-2Playing on Tuesday2-2Playing on Suturday4-6Playing on Sunday2-1In November5-3In December4-1In January4-4In February1-3In March0-0Playing during the day3-5Playing during the day3-5Playing at night11-6Wearing White10-3Wearing Maroon0-3Wearing Orange2-3		
Opp. makes more 3-pointers5-4VT wins turnover battle9-4Opp. wins turnover battle4-6Turnovers are tied1-1VT scores 100+1-0VT scores 90-99 points2-0VT scores 80-89 points4-1VT scores 70-79 points6-4VT scores 60-69 points1-3VT scores 50-59 points0-3VT scores 50-59 points0-0Opp. scores > 99 points0-1Opp. scores 90-99 points0-1Opp. scores 90-99 points0-3Opp. scores 90-99 points0-3Opp. scores 50-59 points0-3Opp. scores 50-59 points1-0Pp. scores 50-59 points1-0Opp. scores 50-59 points1-0Playing on Monday1-1Playing on Tuesday2-0Playing on Tuesday2-2Playing on Tuesday2-2Playing on Saturday4-6Playing on Sunday2-1In November5-3In December4-1In January4-4In February1-3In March0-0Playing during the day3-5Playing an night11-6Wearing White10-3Wearing Maroon0-3Wearing Orange2-3		
VT wins turnover battle9-4Opp. wins turnover battle4-6Turnovers are tied1-1VT scores 100+1-0VT scores 90-99 points2-0VT scores 80-89 points4-1VT scores 70-79 points6-4VT scores 60-69 points1-3VT scores 50-59 points0-3VT scores 50-99 points0-0Opp. scores > 99 points0-0Opp. scores 90-99 points0-1Opp. scores 90-99 points0-3Opp. scores 80-89 points0-3Opp. scores 50-59 points4-0Opp. scores 50-59 points4-0Opp. scores 50-59 points4-0Opp. scores 50-59 points1-0Playing on Monday1-1Playing on Tuesday2-0Playing on Tuesday2-2Playing on Friday1-1Playing on Suturday4-6Playing on Sunday2-1In November5-3In December4-1In January4-4In February1-3In March0-0Playing during the day3-5Playing an night11-6Wearing White10-3Wearing Maroon0-3Wearing Orange2-3		
Turnovers are tied 1-1 VT scores 100+ 1-0 VT scores 90-99 points 2-0 VT scores 80-89 points 4-1 VT scores 60-69 points 1-3 VT scores 50-59 points 0-3 VT scores 50-59 points 0-0 Opp. scores 50-59 points 0-0 Opp. scores 90-99 points 0-1 Opp. scores 90-99 points 0-1 Opp. scores 70-79 points 6-6 Opp. scores 60-69 points 3-1 Opp. scores 60-69 points 3-1 Opp. scores 50-59 points 4-0 Opp. scores 50-59 points 4-0 Opp. scores 50-59 points 1-0 Playing on Monday 1-1 Playing on Tuesday 2-0 Playing on Tuesday 2-0 Playing on Friday 1-1 Playing on Suturday 4-6 Playing on Sunday 2-1 In November 5-3 In December 4-1 In January 4-4 In February 1-3 In March		
VT scores 100+ 1-0 VT scores 90-99 points 2-0 VT scores 80-89 points 4-1 VT scores 70-79 points 6-4 VT scores 50-59 points 0-3 VT scores 50-59 points 0-0 Opp. scores 50 points 0-0 Opp. scores 99 points 0-1 Opp. scores 90-99 points 0-1 Opp. scores 80-89 points 0-3 Opp. scores 70-79 points 6-6 Opp. scores 60-69 points 3-1 Opp. scores 50-59 points 4-0 Opp. scores 50-59 points 4-0 Opp. scores 50-59 points 1-0 Playing on Monday 1-1 Playing on Tuesday 2-0 Playing on Tuesday 2-0 Playing on Friday 1-1 Playing on Saturday 4-6 Playing on Sunday 2-1 In November 5-3 In December 4-1 In January 4-4 In February 1-3 In March 0-0 Playing during the day </td <td></td> <td>4-6</td>		4-6
VT scores 90-99 points2-0VT scores 80-89 points4-1VT scores 70-79 points6-4VT scores 60-69 points1-3VT scores 50-59 points0-0Opp. scores > 99 points0-0Opp. scores > 99 points0-1Opp. scores 90-99 points0-1Opp. scores 80-89 points0-3Opp. scores 90-99 points0-1Opp. scores 70-79 points6-6Opp. scores 60-69 points3-1Opp. scores 50-59 points4-0Opp. scores 50-59 points1-0Playing on Monday1-1Playing on Tuesday2-0Playing on Tuesday2-0Playing on Friday1-1Playing on Saturday4-6Playing on Sunday2-1In November5-3In December4-1In January4-4In February1-3In March0-0Playing during the day3-5Playing an night11-6Wearing White10-3Wearing Maroon0-3Wearing Orange2-3		
VT scores 80-89 points 4-1 VT scores 70-79 points 6-4 VT scores 60-69 points 1-3 VT scores 50-59 points 0-3 VT scores > 90 points 0-0 Opp. scores > 90 points 0-1 Opp. scores > 90 points 0-1 Opp. scores 80-89 points 0-3 Opp. scores 80-89 points 0-1 Opp. scores 80-89 points 0-3 Opp. scores 60-69 points 3-1 Opp. scores 50-59 points 4-0 Opp. scores 50-59 points 1-0 Playing on Monday 1-1 Playing on Tuesday 2-0 Playing on Tuesday 2-0 Playing on Friday 1-1 Playing on Saturday 4-6 Playing on Sunday 2-1 In November 5-3 In December 4-1 In January 4-4 In February 1-3 In March 0-0 Playing during the day 3-5 Playing during the day 3-5 Playing during the day 3-5 Playing during the day <		
VT scores 70-79 points 6-4 VT scores 60-69 points 1-3 VT scores 50-59 points 0-3 VT scores > 90 points 0-0 Opp. scores > 90 points 0-1 Opp. scores > 90 points 0-3 Opp. scores > 90 points 0-1 Opp. scores 80-89 points 0-3 Opp. scores 70-79 points 6-6 Opp. scores 60-69 points 3-1 Opp. scores 50-59 points 4-0 Opp. scores 50 points 1-0 Playing on Monday 1-1 Playing on Tuesday 2-0 Playing on Tuesday 2-2 Playing on Friday 1-1 Playing on Saturday 4-6 Playing on Sunday 2-1 In November 5-3 In December 4-1 In January 4-4 In February 1-3 In March 0-0 Playing during the day 3-5 Playing at night 11-6 Wearing Maroon 0-3 Wearing Orange		
VT scores 60-69 points 1-3 VT scores 50-59 points 0-3 VT scores < 50 points		
VT scores 50-59 points 0-3 VT scores < 50 points		
VT scores < 50 points0-0Opp. scores > 99 points0-1Opp. scores 90-99 points0-3Opp. scores 80-89 points0-3Opp. scores 70-79 points6-6Opp. scores 60-69 points3-1Opp. scores 50-59 points4-0Opp. scores 50 points1-0Playing on Monday1-1Playing on Tuesday2-0Playing on Thursday2-0Playing on Friday1-1Playing on Saturday4-6Playing on Sunday2-1In November5-3In December4-1In January4-4In February1-3Playing during the day3-5Playing an night11-6Wearing White10-3Wearing Maroon0-3Wearing Orange2-3		
Opp. scores > 99 pointsO-0Opp. scores 90-99 pointsO-1Opp. scores 80-89 pointsO-3Opp. scores 70-79 points6-6Opp. scores 60-69 points3-1Opp. scores 50-59 points4-0Opp. scores 50-59 points1-0Playing on Monday1-1Playing on Tuesday2-0Playing on Tuesday2-2Playing on Tuesday2-0Playing on Friday1-1Playing on Saturday4-6Playing on Sunday2-1In November5-3In December4-1In January4-4In February1-3In March0-0Playing during the day3-5Playing an night11-6Wearing White10-3Wearing Maroon0-3Wearing Orange2-3		
Opp. scores 90-99 pointsO-1Opp. scores 80-89 pointsO-3Opp. scores 70-79 points6-6Opp. scores 60-69 points3-1Opp. scores 50-59 points4-0Opp. scores 50-59 points1-0Playing on Monday1-1Playing on Tuesday2-0Playing on Tuesday2-2Playing on Tuesday2-0Playing on Tuesday2-0Playing on Tuesday2-1Playing on Saturday4-6Playing on Sunday2-1In November5-3In December4-1In January4-4In February1-3In March0-0Playing during the day3-5Playing an night11-6Wearing White10-3Wearing Maroon0-3Wearing Orange2-3		
Opp. scores 70-79 points6-6Opp. scores 60-69 points3-1Opp. scores 50-59 points4-0Opp. scores 50-59 points1-0Playing on Monday1-1Playing on Tuesday2-0Playing on Wednesday2-2Playing on Thursday2-0Playing on Friday1-1Playing on Saturday4-6Playing on Saturday2-1In November5-3In December4-1In January4-4In February1-3In March0-0Playing at night11-6Wearing White10-3Wearing Maroon0-3Wearing Orange2-3		
Opp. scores 60-69 points3-1Opp. scores 50-59 points4-0Opp. scores < 50 points	Opp. scores 80-89 points	0-3
Opp. scores 50-59 points4-0Opp. scores < 50 points	Opp. scores 70-79 points	6-6
Opp. scores < 50 points1-0Playing on Monday1-1Playing on Tuesday2-0Playing on Wednesday2-2Playing on Thursday2-0Playing on Friday1-1Playing on Saturday4-6Playing on Sunday2-1In November5-3In December4-1In January4-4In February1-3In March0-0Playing during the day3-5Playing at night11-6Wearing White10-3Wearing Maroon0-3Wearing Orange2-3		3-1
Playing on Monday1-1Playing on Tuesday2-0Playing on Wednesday2-2Playing on Thursday2-0Playing on Thursday2-0Playing on Friday1-1Playing on Saturday4-6Playing on Sunday2-1In November5-3In December4-1In January4-4In February1-3In March0-0Playing during the day3-5Playing at night11-6Wearing White10-3Wearing Maroon0-3Wearing Orange2-3		
Playing on Tuesday2-0Playing on Wednesday2-2Playing on Thursday2-0Playing on Thursday2-0Playing on Friday1-1Playing on Saturday4-6Playing on Saturday2-1In November5-3In December4-1In January4-4In February1-3In March0-0Playing during the day3-5Playing at night11-6Wearing White10-3Wearing Maroon0-3Wearing Orange2-3	Opp. scores < 50 points	1-0
Playing on Wednesday2-2Playing on Thursday2-0Playing on Friday1-1Playing on Saturday4-6Playing on Sunday2-1In November5-3In December4-1In January4-4In February1-3In March0-0Playing during the day3-5Playing at night11-6Wearing White10-3Wearing Maroon0-3Wearing Orange2-3	Playing on Monday	1-1
Playing on Thursday2-0Playing on Friday1-1Playing on Saturday4-6Playing on Sunday2-1In November5-3In December4-1In January4-4In February1-3In March0-0Playing during the day3-5Playing at night11-6Wearing White10-3Wearing Maroon0-3Wearing Orange2-3		
Playing on Friday1-1Playing on Saturday4-6Playing on Sunday2-1In November5-3In December4-1In January4-4In February1-3In March0-0Playing during the day3-5Playing at night11-6Wearing White10-3Wearing Maroon0-3Wearing Orange2-3		
Playing on Saturday4-6Playing on Sunday2-1In November5-3In December4-1In January4-4In February1-3In March0-0Playing during the day3-5Playing at night11-6Wearing White10-3Wearing Maroon0-3Wearing Orange2-3	Playing on Friday	<u> </u>
Playing on Sunday2-1In November5-3In December4-1In January4-4In February1-3In March0-0Playing during the day3-5Playing at night11-6Wearing White10-3Wearing Maroon0-3Wearing Orange2-3	Playing on Saturday	4-6
In November5-3In December4-1In January4-4In February1-3In March0-0Playing during the day3-5Playing at night11-6Wearing White10-3Wearing Maroon0-3Wearing Orange2-3	Plaving on Sunday	2-1
In December4-1In January4-4In February1-3In March0-0Playing during the day3-5Playing at night11-6Wearing White10-3Wearing Maroon0-3Wearing Orange2-3	In November	5-3
In January4-4In February1-3In March0-0Playing during the day3-5Playing at night11-6Wearing White10-3Wearing Maroon0-3Wearing Orange2-3		
In MarchO-OPlaying during the day3-5Playing at night11-6Wearing White10-3Wearing Maroon0-3Wearing Orange2-3		
In March0-0Playing during the day3-5Playing at night11-6Wearing White10-3Wearing Maroon0-3Wearing Orange2-3	In February	1-3
Playing at night11-6Wearing White10-3Wearing Maroon0-3Wearing Orange2-3	In March	0-0
Wearing White10-3Wearing Maroon0-3Wearing Orange2-3	Playing during the day	3-5
Wearing White10-3Wearing Maroon0-3Wearing Orange2-3	Playing at night	11-6
Wearing Orange 2-3	Wearing White	10-3
wearing Orange 2-3	Wearing Maroon	0-3
Mooring Plack	Wearing Orange Wearing Black	2-3
	WEATING DIACK	

STARTING LINEUPS

k

Margin of Victory/Defeat

	1	2	3	4	5	6	7	8	9	10	11-19	20+
Wins	-	-	-	-	1	1	2	1	1	-	3	5
Losses	-	1	1	1	-	-	-	3	-	1	2	2

4

1 12

5 5 3

2

3

4

3

1

3 17

> 6 9

> 6

4

3

7

8

1

2

Lynn Kidd

Sean Pedulla

10+ Rebounds Robbie Beran

Lynn Kidd

Sean Pedulla

Most First Half Points

53 vs. Clemson (1/10/24) Virginia Tech Opponents 50 by North Carolina (2/17/24)

Fewest First Half Points

Virginia Tech 18 at Virginia (1/17/24) Opponents 16 by Campbell (11/15/23)

Largest Halftime Lead

Virginia Tech 26 vs. Coppin State (11/6/23) Opponents 20 by Wake Forest (12/30/23)

MISCELLANEOUS

MITOOFFFUILTOOO		
How 1st Points Were Scored		
Layup	5	
3FG	9	
Jumper	5	
Dunk	2	
Free Throw	4	
Tip-in	-	
Scored VT's 1st Po	ints	
Robbie Beran	3	

Robbie Beran Hunter Cattoor 7 MJ Collins 3 Lynn Kidd 5 Tyler Nickel 1 Sean Pedulla 6

First Off VT Bench

Robbie Beran	2
MJ Collins	1
Mekhi Long	11
Tyler Nickel	5
Mylyjael Poteat	18
Brandon Rechsteiner	2

Points Leader

Hunter Cattoor	10
MJ Collins	3
Lynn Kidd	7
Sean Pedulla	8
Mylyjael Poteat	1

1

Tyler Nickel

Sean Pedulla

Mylyjael Poteat

Jaydon Young

Brandon Rechsteiner 2

Most Second Half Points Virginia Tech 55 (2x). last vs. Wofford (11/19/23)

virginia rech	55 (ZX), Idst vs. vv011010 (11/19/25)
Opponents	56 by Miami (2/3/24)

Fewest Second Half Points

Virginia Tech	26 vs. FAU (11/26/23)
Opponents	26 by American (12/21/23)

Largest Margin of Victory

Virginia Tech	45 vs. Coppin State (11/6/23)
Opponents	34 by FAU (11/26/23)

Blocks Leader		15+ Rebounds
Robbie Beran	15	Lynn Kidd
Hunter Cattoor	3	
MJ Collins	1	20+ Rebounds
Lynn Kidd	7	-
Mekhi Long	2	
Tyler Nickel	3	5+ Assists
Sean Pedulla	1	Hunter Cattoor
Mylyjael Poteat	4	MJ Collins
Patrick Wessler	1	Sean Pedulla
		Brandon Rechst
10+ Points		Jaydon Young
Robbie Beran	4	
Hunter Cattoor	22	10+ Assists
MJ Collins	6	Sean Pedulla
Lynn Kidd	18	Brandon Rechst
Tyler Nickel	13	
Brandon Rechstei	ner 1	5+ Steals
Sean Pedulla	17	-
Mylyjael Poteat	3	
		5+ Blocks
20+ Points		-
Hunter Cattoor	1	
MJ Collins	1	Double-Double
Lynn Kidd	3	Lynn Kidd
Tyler Nickel	1	Sean Pedulla
Sean Pedulla	5	
		Triple-Doubles
30+ Points		-

1

2

1

6

1

Hunter Cattoor MJ Collins Sean Pedulla Brandon Rechsteiner Jaydon Young	1 2 12 1
10+ Assists Sean Pedulla Brandon Rechsteiner	1 1
5+ Steals	
-	-
5+ Blocks -	-
Double-Doubles Lynn Kidd Sean Pedulla	5 2
Triple-Doubles -	-

2

THE LAST TIME

LAST TIME VIRGINIA TECH...

LAGT TIME VINCINIA TEGA	
Scored 100+ points and won	100-55, vs. Coppin State, 11/6/23
Scored 100+ points and lost	100-104 (20T), vs. Maryland, 2/27/10
Played in OT	65-70 (OT), at Boston College, 12/21/22
Played in consecutive OTs	82-77 (OT), vs. UAB, 11/28/15;
	79-81 (OT), vs. Northwestern, 12/1/15
Played in 20T	79-77 (20T), vs. North Carolina, 1/22/20
Played in 3OT	95-102 (30T), vs. Miami (Fla.), 2/19/20
Scored 100+ points	100-55, vs. Coppin State, 11/6/23
Scored 90-99 points	91-67, vs. Georgia Tech, 1/27/24
Scored 80-89 points	81-96, at #7 North Carolina, 2/17/24
Scored 70-79 points	
	74-82, at Miami, 2/3/24
Scored 60-69 points	66-74, at Notre Dame, 2/10/24
Scored 50-59 points	57-65, at Virginia, 1/17/24
Scored 40-49 points	47-24, at #23 NC State, 2/2/19
Scored 30-39 points	39-65, at #19 Virginia, 1/4/20
Scored 20-29 points	27-40, at McGuire Hospital, 2/2/46
Scored 10-19 points	16-45, at Virginia, 1/30/39
Scored less than 10 points	9-29, vs. North Carolina, 1/12/35
Allowed 100+ points	95-102 (30T), vs. Miami (Fla.), 1/19/20
Allowed 90-99 points	81-96, at #7 North Carolina, 2/17/24
Allowed 80-89 points	74-82, at Miami, 2/3/24
Allowed 70-79 points	83-75, vs. Florida State, 2/13/24
Allowed 60-69 points	91-67, vs. Georgia Tech, 1/27/24
Allowed 50-59 points	77-55, vs. American, 12/21/23
Allowed 40-49 points	
	60-44, vs. Campbell, 11/15/23
Allowed 30-39 points	65-39, vs. Radford, 11/15/21
Allowed 20-29 points	47-24, at #23 NC State, 2/2/19
Allowed 10-19 points	60-19, vs. Lynchburg, 1/9/46
Allowed less than 10 points	28-9, vs. Hampden-Sydney, 1/17/1923
Scored at least 60 points in a half	66, 2nd Half, vs. The Citadel, 11/12/17
Largest margin of victory	83, vs. Randolph-Macon (87-4), 1/10/1911
Largest margin of victory	83, vs. Randolph-Macon (87-4), 1/10/1911
Largest margin of victory Largest margin of victory in ACC	83, vs. Randolph-Macon (87-4), 1/10/1911 38, vs. Wake Forest (84-46), 2/27/21
Largest margin of victory Largest margin of victory in ACC Defeated a ranked opponent on the road	83, vs. Randolph-Macon (87-4), 1/10/1911 38, vs. Wake Forest (84-46), 2/27/21 47-24, at #23 NC State, 2/2/19
Largest margin of victory Largest margin of victory in ACC Defeated a ranked opponent on the road Defeated a ranked opponent at home Defeated a ranked opponent on a neutral court	83, vs. Randolph-Macon (87-4), 1/10/1911 38, vs. Wake Forest (84-46), 2/27/21 47-24, at #23 NC State, 2/2/19 87-72, vs. #21 Clemson, 1/10/24 82-67, vs. #7 Duke, 3/12/22
Largest margin of victory Largest margin of victory in ACC Defeated a ranked opponent on the road Defeated a ranked opponent at home Defeated a ranked opponent on a neutral court Defeated a defending national champion	83, vs. Randolph-Macon (87-4), 1/10/1911 38, vs. Wake Forest (84-46), 2/27/21 47-24, at #23 NC State, 2/2/19 87-72, vs. #21 Clemson, 1/10/24 82-67, vs. #7 Duke, 3/12/22 65-51, vs. #8 Virginia, 1/30/21
Largest margin of victory Largest margin of victory in ACC Defeated a ranked opponent on the road Defeated a ranked opponent at home Defeated a ranked opponent on a neutral court Defeated a defending national champion Held opponent without a double-figure scorer	83, vs. Randolph-Macon (87-4), 1/10/1911 38, vs. Wake Forest (84-46), 2/27/21 47-24, at #23 NC State, 2/2/19 87-72, vs. #21 Clemson, 1/10/24 82-67, vs. #7 Duke, 3/12/22 65-51, vs. #8 Virginia, 1/30/21 65-39, vs. Radford, 11/15/21
Largest margin of victory Largest margin of victory in ACC Defeated a ranked opponent on the road Defeated a ranked opponent at home Defeated a ranked opponent on a neutral court Defeated a defending national champion Held opponent without a double-figure scorer Failed to have a double-figure scorer	83, vs. Randolph-Macon (87-4), 1/10/1911 38, vs. Wake Forest (84-46), 2/27/21 47-24, at #23 NC State, 2/2/19 87-72, vs. #21 Clemson, 1/10/24 82-67, vs. #7 Duke, 3/12/22 65-51, vs. #8 Virginia, 1/30/21 65-39, vs. Radford, 11/15/21 41-57, vs. Temple, 2/25/96
Largest margin of victory Largest margin of victory in ACC Defeated a ranked opponent on the road Defeated a ranked opponent at home Defeated a ranked opponent on a neutral court Defeated a defending national champion Held opponent without a double-figure scorer Failed to have a double-figure scorer Had 5 or more players score in double figures	83, vs. Randolph-Macon (87-4), 1/10/1911 38, vs. Wake Forest (84-46), 2/27/21 47-24, at #23 NC State, 2/2/19 87-72, vs. #21 Clemson, 1/10/24 82-67, vs. #7 Duke, 3/12/22 65-51, vs. #8 Virginia, 1/30/21 65-39, vs. Radford, 11/15/21 41-57, vs. Temple, 2/25/96 6, at #7 North Carolina, 2/17/24
Largest margin of victory Largest margin of victory in ACC Defeated a ranked opponent on the road Defeated a ranked opponent at home Defeated a ranked opponent on a neutral court Defeated a defending national champion Held opponent without a double-figure scorer Failed to have a double-figure scorer Had 5 or more players score in double figures Had 6 or more players score in double figures	83, vs. Randolph-Macon (87-4), 1/10/1911 38, vs. Wake Forest (84-46), 2/27/21 47-24, at #23 NC State, 2/2/19 87-72, vs. #21 Clemson, 1/10/24 82-67, vs. #7 Duke, 3/12/22 65-51, vs. #8 Virginia, 1/30/21 65-39, vs. Radford, 11/15/21 41-57, vs. Temple, 2/25/96 6, at #7 North Carolina, 2/17/24 at #7 North Carolina, 2/17/24
Largest margin of victoryLargest margin of victory in ACCDefeated a ranked opponent on the roadDefeated a ranked opponent at homeDefeated a ranked opponent on a neutral courtDefeated a defending national championHeld opponent without a double-figure scorerFailed to have a double-figure scorerHad 5 or more players score in double figuresHad 6 or more players score in double figuresHad 7 or more players score in double figures	83, vs. Randolph-Macon (87-4), 1/10/1911 38, vs. Wake Forest (84-46), 2/27/21 47-24, at #23 NC State, 2/2/19 87-72, vs. #21 Clemson, 1/10/24 82-67, vs. #7 Duke, 3/12/22 65-51, vs. #8 Virginia, 1/30/21 65-39, vs. Radford, 11/15/21 41-57, vs. Temple, 2/25/96 6, at #7 North Carolina, 2/17/24 at #7 North Carolina, 2/17/24 vs. Cornell, 12/8/21
Largest margin of victoryLargest margin of victory in ACCDefeated a ranked opponent on the roadDefeated a ranked opponent at homeDefeated a ranked opponent on a neutral courtDefeated a defending national championHeld opponent without a double-figure scorerFailed to have a double-figure scorerHad 5 or more players score in double figuresHad 6 or more players score in double figuresHad 7 or more players score in double figuresDid not make a 3FG	83, vs. Randolph-Macon (87-4), 1/10/1911 38, vs. Wake Forest (84-46), 2/27/21 47-24, at #23 NC State, 2/2/19 87-72, vs. #21 Clemson, 1/10/24 82-67, vs. #7 Duke, 3/12/22 65-51, vs. #8 Virginia, 1/30/21 65-39, vs. Radford, 11/15/21 41-57, vs. Temple, 2/25/96 6, at #7 North Carolina, 2/17/24 at #7 North Carolina, 2/17/24 vs. Cornell, 12/8/21 at Providence, 2/1/03
Largest margin of victoryLargest margin of victory in ACCDefeated a ranked opponent on the roadDefeated a ranked opponent at homeDefeated a ranked opponent on a neutral courtDefeated a defending national championHeld opponent without a double-figure scorerFailed to have a double-figure scorerHad 5 or more players score in double figuresHad 6 or more players score in double figuresDid not make a 3FGOpponent did not make a 3FG	83, vs. Randolph-Macon (87-4), 1/10/1911 38, vs. Wake Forest (84-46), 2/27/21 47-24, at #23 NC State, 2/2/19 87-72, vs. #21 Clemson, 1/10/24 82-67, vs. #7 Duke, 3/12/22 65-51, vs. #8 Virginia, 1/30/21 65-39, vs. Radford, 11/15/21 41-57, vs. Temple, 2/25/96 6, at #7 North Carolina, 2/17/24 at #7 North Carolina, 2/17/24 vs. Cornell, 12/8/21 at Providence, 2/1/03 vs. Virginia, 2/14/22
Largest margin of victoryLargest margin of victory in ACCDefeated a ranked opponent on the roadDefeated a ranked opponent at homeDefeated a ranked opponent at nomeDefeated a ranked opponent on a neutral courtDefeated a defending national championHeld opponent without a double-figure scorerFailed to have a double-figure scorerHad 5 or more players score in double figuresHad 6 or more players score in double figuresDid not make a 3FGOpponent did not make a 3FGDid not shoot a FT in the first half	83, vs. Randolph-Macon (87-4), 1/10/1911 38, vs. Wake Forest (84-46), 2/27/21 47-24, at #23 NC State, 2/2/19 87-72, vs. #21 Clemson, 1/10/24 82-67, vs. #7 Duke, 3/12/22 65-51, vs. #8 Virginia, 1/30/21 65-39, vs. Radford, 11/15/21 41-57, vs. Temple, 2/25/96 6, at #7 North Carolina, 2/17/24 at #7 North Carolina, 2/17/24 vs. Cornell, 12/8/21 at Providence, 2/1/03 vs. Virginia, 2/14/22 vs. Miami, 1/13/24
Largest margin of victoryLargest margin of victory in ACCDefeated a ranked opponent on the roadDefeated a ranked opponent at homeDefeated a ranked opponent at nomeDefeated a ranked opponent on a neutral courtDefeated a defending national championHeld opponent without a double-figure scorerFailed to have a double-figure scorerHad 5 or more players score in double figuresHad 6 or more players score in double figuresDid not make a 3FGOpponent did not make a 3FGDid not shoot a FT in the first halfDid not shoot a FT in the second half	83, vs. Randolph-Macon (87-4), 1/10/1911 38, vs. Wake Forest (84-46), 2/27/21 47-24, at #23 NC State, 2/2/19 87-72, vs. #21 Clemson, 1/10/24 82-67, vs. #7 Duke, 3/12/22 65-51, vs. #8 Virginia, 1/30/21 65-39, vs. Radford, 11/15/21 41-57, vs. Temple, 2/25/96 6, at #7 North Carolina, 2/17/24 at #7 North Carolina, 2/17/24 vs. Cornell, 12/8/21 at Providence, 2/1/03 vs. Virginia, 2/14/22 vs. Miami, 1/13/24 at #10 Virginia, 1/18/23
Largest margin of victoryLargest margin of victory in ACCDefeated a ranked opponent on the roadDefeated a ranked opponent at homeDefeated a ranked opponent at nomeDefeated a ranked opponent on a neutral courtDefeated a defending national championHeld opponent without a double-figure scorerFailed to have a double-figure scorerHad 5 or more players score in double figuresHad 6 or more players score in double figuresDid not make a 3FGOpponent did not make a 3FGDid not shoot a FT in the first halfDid not shoot a FT in the second halfOpponent did not shoot a FT	83, vs. Randolph-Macon (87-4), 1/10/1911 38, vs. Wake Forest (84-46), 2/27/21 47-24, at #23 NC State, 2/2/19 87-72, vs. #21 Clemson, 1/10/24 82-67, vs. #7 Duke, 3/12/22 65-51, vs. #8 Virginia, 1/30/21 65-39, vs. Radford, 11/15/21 41-57, vs. Temple, 2/25/96 6, at #7 North Carolina, 2/17/24 at #7 North Carolina, 2/17/24 vs. Cornell, 12/8/21 at Providence, 2/1/03 vs. Virginia, 2/14/22 vs. Miami, 1/13/24 at #10 Virginia, 1/18/23 vs. Merrimack, 11/21/21
Largest margin of victoryLargest margin of victory in ACCDefeated a ranked opponent on the roadDefeated a ranked opponent at homeDefeated a ranked opponent at nomeDefeated a ranked opponent on a neutral courtDefeated a defending national championHeld opponent without a double-figure scorerFailed to have a double-figure scorerHad 5 or more players score in double figuresHad 6 or more players score in double figuresDid not make a 3FGOpponent did not make a 3FGDid not shoot a FT in the first halfDid not shoot a FT in the second half	83, vs. Randolph-Macon (87-4), 1/10/1911 38, vs. Wake Forest (84-46), 2/27/21 47-24, at #23 NC State, 2/2/19 87-72, vs. #21 Clemson, 1/10/24 82-67, vs. #7 Duke, 3/12/22 65-51, vs. #8 Virginia, 1/30/21 65-39, vs. Radford, 11/15/21 41-57, vs. Temple, 2/25/96 6, at #7 North Carolina, 2/17/24 at #7 North Carolina, 2/17/24 vs. Cornell, 12/8/21 at Providence, 2/1/03 vs. Virginia, 2/14/22 vs. Miami, 1/13/24 at #10 Virginia, 1/18/23
Largest margin of victoryLargest margin of victory in ACCDefeated a ranked opponent on the roadDefeated a ranked opponent at homeDefeated a ranked opponent at nomeDefeated a ranked opponent on a neutral courtDefeated a defending national championHeld opponent without a double-figure scorerFailed to have a double-figure scorerHad 5 or more players score in double figuresHad 6 or more players score in double figuresDid not make a 3FGOpponent did not make a 3FGDid not shoot a FT in the first halfDid not shoot a FT in the second halfOpponent did not shoot a FT	83, vs. Randolph-Macon (87-4), 1/10/1911 38, vs. Wake Forest (84-46), 2/27/21 47-24, at #23 NC State, 2/2/19 87-72, vs. #21 Clemson, 1/10/24 82-67, vs. #7 Duke, 3/12/22 65-51, vs. #8 Virginia, 1/30/21 65-39, vs. Radford, 11/15/21 41-57, vs. Temple, 2/25/96 6, at #7 North Carolina, 2/17/24 at #7 North Carolina, 2/17/24 vs. Cornell, 12/8/21 at Providence, 2/1/03 vs. Virginia, 2/14/22 vs. Miami, 1/13/24 at #10 Virginia, 1/18/23 vs. Merrimack, 11/21/21
Largest margin of victoryLargest margin of victory in ACCDefeated a ranked opponent on the roadDefeated a ranked opponent at homeDefeated a ranked opponent at homeDefeated a ranked opponent on a neutral courtDefeated a defending national championHeld opponent without a double-figure scorerFailed to have a double-figure scorerHad 5 or more players score in double figuresHad 6 or more players score in double figuresDid not make a 3FGOpponent did not make a 3FGDid not shoot a FT in the first halfDid not shoot a FT in the second halfOpponent did not make a FT	83, vs. Randolph-Macon (87-4), 1/10/1911 38, vs. Wake Forest (84-46), 2/27/21 47-24, at #23 NC State, 2/2/19 87-72, vs. #21 Clemson, 1/10/24 82-67, vs. #7 Duke, 3/12/22 65-51, vs. #8 Virginia, 1/30/21 65-39, vs. Radford, 11/15/21 41-57, vs. Temple, 2/25/96 6, at #7 North Carolina, 2/17/24 at #7 North Carolina, 2/17/24 vs. Cornell, 12/8/21 at Providence, 2/1/03 vs. Virginia, 2/14/22 vs. Miami, 1/13/24 at #10 Virginia, 1/18/23 vs. Merrimack, 11/21/21 vs. Florida State, 3/4/23
Largest margin of victoryLargest margin of victory in ACCDefeated a ranked opponent on the roadDefeated a ranked opponent at homeDefeated a ranked opponent at nomeDefeated a ranked opponent on a neutral courtDefeated a defending national championHeld opponent without a double-figure scorerFailed to have a double-figure scorerHad 5 or more players score in double figuresHad 6 or more players score in double figuresDid not make a 3FGOpponent did not make a 3FGDid not shoot a FT in the first halfDid not shoot a FT in the second halfOpponent did not make a FTHeld an opponent under 10 points in a halfHad double-figure blocked shots	83, vs. Randolph-Macon (87-4), 1/10/1911 38, vs. Wake Forest (84-46), 2/27/21 47-24, at #23 NC State, 2/2/19 87-72, vs. #21 Clemson, 1/10/24 82-67, vs. #7 Duke, 3/12/22 65-51, vs. #8 Virginia, 1/30/21 65-39, vs. Radford, 11/15/21 41-57, vs. Temple, 2/25/96 6, at #7 North Carolina, 2/17/24 at #7 North Carolina, 2/17/24 vs. Cornell, 12/8/21 at Providence, 2/1/03 vs. Virginia, 2/14/22 vs. Miami, 1/13/24 at #10 Virginia, 1/18/23 vs. Merrimack, 11/21/21 vs. Florida State, 3/4/23 9, vs. Eastern Michigan (1H), 12/22/11
Largest margin of victoryLargest margin of victory in ACCDefeated a ranked opponent on the roadDefeated a ranked opponent at homeDefeated a ranked opponent at homeDefeated a ranked opponent on a neutral courtDefeated a defending national championHeld opponent without a double-figure scorerFailed to have a double-figure scorerHad 5 or more players score in double figuresHad 6 or more players score in double figuresDid not make a 3FGOpponent did not make a 3FGDid not shoot a FT in the first halfDid not shoot a FT in the second halfOpponent did not make a FTHeld an opponent under 10 points in a halfHeld an opponent under 20 points in a half	83, vs. Randolph-Macon (87-4), 1/10/1911 38, vs. Wake Forest (84-46), 2/27/21 47-24, at #23 NC State, 2/2/19 87-72, vs. #21 Clemson, 1/10/24 82-67, vs. #7 Duke, 3/12/22 65-51, vs. #8 Virginia, 1/30/21 65-39, vs. Radford, 11/15/21 41-57, vs. Temple, 2/25/96 6, at #7 North Carolina, 2/17/24 at #7 North Carolina, 2/17/24 vs. Cornell, 12/8/21 at Providence, 2/1/03 vs. Virginia, 2/14/22 vs. Miami, 1/13/24 at #10 Virginia, 1/18/23 vs. Merrimack, 11/21/21 vs. Florida State, 3/4/23 9, vs. Eastern Michigan (1H), 12/22/11 17, vs. Pitt (1H), 2/7/22
Largest margin of victoryLargest margin of victory in ACCDefeated a ranked opponent on the roadDefeated a ranked opponent at homeDefeated a ranked opponent at nomeDefeated a ranked opponent on a neutral courtDefeated a defending national championHeld opponent without a double-figure scorerFailed to have a double-figure scorerHad 5 or more players score in double figuresHad 6 or more players score in double figuresDid not make a 3FGOpponent did not make a 3FGDid not shoot a FT in the first halfDid not shoot a FT in the second halfOpponent did not make a FTHeld an opponent under 10 points in a halfHad double-figure blocked shots	83, vs. Randolph-Macon (87-4), 1/10/1911 38, vs. Wake Forest (84-46), 2/27/21 47-24, at #23 NC State, 2/2/19 87-72, vs. #21 Clemson, 1/10/24 82-67, vs. #7 Duke, 3/12/22 65-51, vs. #8 Virginia, 1/30/21 65-39, vs. Radford, 11/15/21 41-57, vs. Temple, 2/25/96 6, at #7 North Carolina, 2/17/24 at #7 North Carolina, 2/17/24 vs. Cornell, 12/8/21 at Providence, 2/1/03 vs. Virginia, 2/14/22 vs. Miami, 1/13/24 at #10 Virginia, 1/18/23 vs. Merrimack, 11/21/21 vs. Florida State, 3/4/23 9, vs. Eastern Michigan (1H), 12/22/11 17, vs. Pitt (1H), 2/7/22 10, vs. Wake Forest, 2/27/21
Largest margin of victoryLargest margin of victory in ACCDefeated a ranked opponent on the roadDefeated a ranked opponent at homeDefeated a ranked opponent on a neutral courtDefeated a defending national championHeld opponent without a double-figure scorerFailed to have a double-figure scorerHad 5 or more players score in double figuresHad 6 or more players score in double figuresDid not make a 3FGOpponent did not make a 3FGDid not shoot a FT in the first halfDid not shoot a FT in the second halfOpponent did not make a FTHeld an opponent under 10 points in a halfHad double-figure blocked shotsCame back from a double-figure deficit to winLost a double-digit lead	83, vs. Randolph-Macon (87-4), 1/10/1911 38, vs. Wake Forest (84-46), 2/27/21 47-24, at #23 NC State, 2/2/19 87-72, vs. #21 Clemson, 1/10/24 82-67, vs. #7 Duke, 3/12/22 65-51, vs. #8 Virginia, 1/30/21 65-39, vs. Radford, 11/15/21 41-57, vs. Temple, 2/25/96 6, at #7 North Carolina, 2/17/24 at #7 North Carolina, 2/17/24 vs. Cornell, 12/8/21 at Providence, 2/1/03 vs. Virginia, 2/14/22 vs. Miami, 1/13/24 at #10 Virginia, 1/18/23 vs. Merrimack, 11/21/21 vs. Florida State, 3/4/23 9, vs. Eastern Michigan (1H), 12/22/11 17, vs. Pitt (1H), 2/7/22 10, vs. Wake Forest, 2/27/21 12, vs. Boise State, 11/23/23 10, at Miami, 2/3/24
Largest margin of victory Largest margin of victory in ACC Defeated a ranked opponent on the road Defeated a ranked opponent at home Defeated a ranked opponent at home Defeated a defending national champion Held opponent without a double-figure scorer Failed to have a double-figure scorer Had 5 or more players score in double figures Had 6 or more players score in double figures Had 7 or more players score in double figures Did not make a 3FG Opponent did not make a 3FG Did not shoot a FT in the first half Did not shoot a FT in the second half Opponent did not make a FT Held an opponent under 10 points in a half Had double-figure blocked shots Came back from a double-figure deficit to win Lost a double-digit lead Led by 20 or more points at halftime	83, vs. Randolph-Macon (87-4), 1/10/1911 38, vs. Wake Forest (84-46), 2/27/21 47-24, at #23 NC State, 2/2/19 87-72, vs. #21 Clemson, 1/10/24 82-67, vs. #7 Duke, 3/12/22 65-51, vs. #8 Virginia, 1/30/21 65-39, vs. Radford, 11/15/21 41-57, vs. Temple, 2/25/96 6, at #7 North Carolina, 2/17/24 at #7 North Carolina, 2/17/24 vs. Cornell, 12/8/21 at Providence, 2/1/03 vs. Virginia, 2/14/22 vs. Miami, 1/13/24 at #10 Virginia, 1/18/23 vs. Merrimack, 11/21/21 vs. Florida State, 3/4/23 9, vs. Eastern Michigan (1H), 12/22/11 17, vs. Pitt (1H), 2/7/22 10, vs. Wake Forest, 2/27/21 12, vs. Boise State, 11/23/23 10, at Miami, 2/3/24 26, vs. Coppin State, 11/6/23
Largest margin of victoryLargest margin of victory in ACCDefeated a ranked opponent on the roadDefeated a ranked opponent at homeDefeated a ranked opponent on a neutral courtDefeated a ranked opponent on a neutral courtDefeated a defending national championHeld opponent without a double-figure scorerFailed to have a double-figure scorerHad 5 or more players score in double figuresHad 6 or more players score in double figuresHad 7 or more players score in double figuresDid not make a 3FGOpponent did not make a 3FGDid not shoot a FT in the first halfDid not shoot a FT in the second halfOpponent did not make a FTHeld an opponent under 10 points in a halfHad double-figure blocked shotsCame back from a double-figure deficit to winLost a double-digit leadLed by 20 or more points at halftimeHad 20-29 assists in a game	83, vs. Randolph-Macon (87-4), 1/10/1911 38, vs. Wake Forest (84-46), 2/27/21 47-24, at #23 NC State, 2/2/19 87-72, vs. #21 Clemson, 1/10/24 82-67, vs. #7 Duke, 3/12/22 65-51, vs. #8 Virginia, 1/30/21 65-39, vs. Radford, 11/15/21 41-57, vs. Temple, 2/25/96 6, at #7 North Carolina, 2/17/24 at #7 North Carolina, 2/17/24 vs. Cornell, 12/8/21 at Providence, 2/1/03 vs. Virginia, 2/14/22 vs. Miami, 1/13/24 at #10 Virginia, 1/18/23 vs. Merrimack, 11/21/21 vs. Florida State, 3/4/23 9, vs. Eastern Michigan (1H), 12/22/11 17, vs. Pitt (1H), 2/7/22 10, vs. Wake Forest, 2/27/21 12, vs. Boise State, 11/23/23 10, at Miami, 2/3/24 26, vs. Coppin State, 11/6/23 23, vs. Georgia Tech, 1/27/24
Largest margin of victoryLargest margin of victory in ACCDefeated a ranked opponent on the roadDefeated a ranked opponent on a neutral courtDefeated a ranked opponent on a neutral courtDefeated a defending national championHeld opponent without a double-figure scorerFailed to have a double-figure scorerHad 5 or more players score in double figuresHad 6 or more players score in double figuresDid not make a 3FGOpponent did not make a 3FGDid not shoot a FT in the first halfDid not shoot a FT in the second halfOpponent did not make a FTHeld an opponent under 10 points in a halfHad double-figure blocked shotsCame back from a double-figure deficit to winLost a double-digit leadLed by 20 or more points at halftimeHad 30 or more assists	83, vs. Randolph-Macon (87-4), 1/10/1911 38, vs. Wake Forest (84-46), 2/27/21 47-24, at #23 NC State, 2/2/19 87-72, vs. #21 Clemson, 1/10/24 82-67, vs. #7 Duke, 3/12/22 65-51, vs. #8 Virginia, 1/30/21 65-39, vs. Radford, 11/15/21 41-57, vs. Temple, 2/25/96 6, at #7 North Carolina, 2/17/24 at #7 North Carolina, 2/17/24 vs. Cornell, 12/8/21 at Providence, 2/1/03 vs. Virginia, 2/14/22 vs. Miami, 1/13/24 at #10 Virginia, 1/18/23 vs. Merrimack, 11/21/21 vs. Florida State, 3/4/23 9, vs. Eastern Michigan (1H), 12/22/11 17, vs. Pitt (1H), 2/7/22 10, vs. Wake Forest, 2/27/21 12, vs. Boise State, 11/23/23 10, at Miami, 2/3/24 26, vs. Coppin State, 11/6/23 23, vs. Georgia Tech, 1/27/24 36, vs. The Citadel, 11/12/17
Largest margin of victoryLargest margin of victory in ACCDefeated a ranked opponent on the roadDefeated a ranked opponent at homeDefeated a ranked opponent on a neutral courtDefeated a ranked opponent on a neutral courtDefeated a defending national championHeld opponent without a double-figure scorerFailed to have a double-figure scorerHad 5 or more players score in double figuresHad 6 or more players score in double figuresHad 7 or more players score in double figuresDid not make a 3FGOpponent did not make a 3FGDid not shoot a FT in the first halfDid not shoot a FT in the second halfOpponent did not make a FTHeld an opponent under 10 points in a halfHad double-figure blocked shotsCame back from a double-figure deficit to winLost a double-digit leadLed by 20 or more points at halftimeHad 30 or more assistsHeld a team under 20 percent from the floor	83, vs. Randolph-Macon (87-4), 1/10/1911 38, vs. Wake Forest (84-46), 2/27/21 47-24, at #23 NC State, 2/2/19 87-72, vs. #21 Clemson, 1/10/24 82-67, vs. #7 Duke, 3/12/22 65-51, vs. #8 Virginia, 1/30/21 65-39, vs. Radford, 11/15/21 41-57, vs. Temple, 2/25/96 6, at #7 North Carolina, 2/17/24 at #7 North Carolina, 2/17/24 vs. Cornell, 12/8/21 at Providence, 2/1/03 vs. Virginia, 2/14/22 vs. Miami, 1/13/24 at #10 Virginia, 1/18/23 vs. Merrimack, 11/21/21 vs. Florida State, 3/4/23 9, vs. Eastern Michigan (1H), 12/22/11 17, vs. Pitt (1H), 2/7/22 10, vs. Wake Forest, 2/27/21 12, vs. Boise State, 11/23/23 10, at Miami, 2/3/24 26, vs. Coppin State, 11/6/23 23, vs. Georgia Tech, 1/27/24 36, vs. The Citadel, 11/12/17 16.7%, at No. 23/22 NC State, 2/2/19
Largest margin of victory Largest margin of victory in ACC Defeated a ranked opponent on the road Defeated a ranked opponent at home Defeated a ranked opponent on a neutral court Defeated a defending national champion Held opponent without a double-figure scorer Failed to have a double-figure scorer Had 5 or more players score in double figures Had 6 or more players score in double figures Had 7 or more players score in double figures Did not make a 3FG Opponent did not make a 3FG Did not shoot a FT in the first half Did not shoot a FT in the second half Opponent did not make a FT Held an opponent under 10 points in a half Had double-figure blocked shots Came back from a double-figure deficit to win Lost a double-digit lead Led by 20 or more points at halftime Had 30 or more assists Held a team under 20 percent from the floor Held a team under three made FGs in a half	83, vs. Randolph-Macon (87-4), 1/10/1911 38, vs. Wake Forest (84-46), 2/27/21 47-24, at #23 NC State, 2/2/19 87-72, vs. #21 Clemson, 1/10/24 82-67, vs. #7 Duke, 3/12/22 65-51, vs. #8 Virginia, 1/30/21 65-39, vs. Radford, 11/15/21 41-57, vs. Temple, 2/25/96 6, at #7 North Carolina, 2/17/24 at #7 North Carolina, 2/17/24 vs. Cornell, 12/8/21 at Providence, 2/1/03 vs. Virginia, 2/14/22 vs. Miami, 1/13/24 at #10 Virginia, 1/18/23 vs. Merrimack, 11/21/21 vs. Florida State, 3/4/23 9, vs. Eastern Michigan (1H), 12/22/11 17, vs. Pitt (1H), 2/7/22 10, vs. Wake Forest, 2/27/21 12, vs. Boise State, 11/23/23 10, at Miami, 2/3/24 26, vs. Coppin State, 11/6/23 23, vs. Georgia Tech, 1/27/24 36, vs. The Citadel, 11/12/17 16.7%, at No. 23/22 NC State, 2/2/19 2, vs. Notre Dame, 1/10/21
Largest margin of victory Largest margin of victory in ACC Defeated a ranked opponent on the road Defeated a ranked opponent at home Defeated a ranked opponent at home Defeated a ranked opponent on a neutral court Defeated a defending national champion Held opponent without a double-figure scorer Failed to have a double-figure scorer Had 5 or more players score in double figures Had 6 or more players score in double figures Had 7 or more players score in double figures Did not make a 3FG Opponent did not make a 3FG Did not shoot a FT in the first half Did not shoot a FT in the second half Opponent did not make a FT Held an opponent under 10 points in a half Had double-figure blocked shots Came back from a double-figure deficit to win Lost a double-digit lead Led by 20 or more points at halftime Had 30 or more assists Held a team under 20 percent from the floor	83, vs. Randolph-Macon (87-4), 1/10/1911 38, vs. Wake Forest (84-46), 2/27/21 47-24, at #23 NC State, 2/2/19 87-72, vs. #21 Clemson, 1/10/24 82-67, vs. #7 Duke, 3/12/22 65-51, vs. #8 Virginia, 1/30/21 65-39, vs. Radford, 11/15/21 41-57, vs. Temple, 2/25/96 6, at #7 North Carolina, 2/17/24 at #7 North Carolina, 2/17/24 vs. Cornell, 12/8/21 at Providence, 2/1/03 vs. Virginia, 2/14/22 vs. Miami, 1/13/24 at #10 Virginia, 1/18/23 vs. Merrimack, 11/21/21 vs. Florida State, 3/4/23 9, vs. Eastern Michigan (1H), 12/22/11 17, vs. Pitt (1H), 2/7/22 10, vs. Wake Forest, 2/27/21 12, vs. Boise State, 11/23/23 10, at Miami, 2/3/24 26, vs. Coppin State, 11/6/23 23, vs. Georgia Tech, 1/27/24 36, vs. The Citadel, 11/12/17 16.7%, at No. 23/22 NC State, 2/2/19

WHAT'S A HOKIE?

The answer leads all the way back to 1896 when Virginia Agricultural and Mechanical College changed its name to Virginia Polytechnic Institute. With the change came the necessity for writing a new cheer and a contest for such a purpose was held by the student body.

Senior O.M. Stull won first prize for his "Hokie" yell which is still used today. Later, when asked if "Hokie" had any special meaning, Stull explained the word was solely the product of



his imagination and was used only as an attention-getter for his yell. It soon became a nickname for all Tech teams and for those people loyal to Tech athletics.

The official university school colors -Chicago Maroon and Burnt Orange - also were introduced in 1896. The colors were chosen by a committee because they made a 'unique combination' not worn elsewhere at the time. The official definition of "Hokie" is "a loyal Virginia Tech Fan."



OUR NAME

When referring to our name, we ask that you use Virginia Tech, Hokies or Tech - and not 'Vah Tech.' Thank you!

THE LAST TIME

LAST TIME A VIRGINIA TECH PLAYER...

Recorded a double-double	Lynn Kidd (12 pts./15 rebs.), vs. Florida State, 2/13/24
Recorded a triple-double	Justyn Mutts (12 pts./14 rebs./11 ast.), vs. Syracuse, 2/12/22
Two Tech players recorded double-doubles in same game	Sean Pedulla (15 pts./10 asts.) & Lynn Kidd (14 pts./11 rebs.), vs. Coppin State,
	11/6/23
Two Tech players recorded double-doubles in consecutive games	vs. North Carolina (ACC Tournament), 3/13/09;
	vs. Duquesne (NIT), 3/18/09
Had five or more steals	Sean Pedulla (5), at Georgia Tech, 2/15/23
Had 10 or more assists in a game	Brandon Rechsteiner (11), vs. American, 12/21/23
Had 20 or more rebounds in a game	Jeff Allen (21), vs. Longwood, 12/14/08
Two Tech players with double-figure rebounds	Grant Basile (10) and Lynn Kidd (10), vs. Delaware State, 11/7/22
Two Tech players had five or more assists	Sean Pedulla (5) & Hunter Cattoor (5), vs. Georgia Tech, 1/27/24
Three Tech players had five or more assists	Justyn Mutts (8), Hunter Cattoor (8) & Grant Basile (5),
	vs. Syracuse, 1/28/23
Four Tech players had five or more assists	Kerry Blackshear Jr. (8), Devin Wilson (7), Justin Robinson (7) &
	Chris Clarke (5), vs. The Citadel, 11/12/17
Three Tech players made five or more 3FG	Nahiem Alleyne (5), Jalen Cone (5) & Isaiah Wilkins (5),
	vs. Delaware State, 11/20/19
Eight or more Tech players made a 3FG	8 players, at Pitt, 2/5/22
Two Tech players scored 20 or more points	Sean Pedulla (32) & Tyler Nickel (24), vs. #21 Clemson, 1/10/24
Three Tech players scored 20 or more points	Nickeil Alexander-Walker (25), Ahmed Hill (23) & Justin Robinson (23),
The Task algorithm and 20 an areas a sints in association and	vs. #23 Purdue, 11/18/18
Two Tech players scored 20 or more points in consecutive games	Nickeil Alexander-Walker & Kerry Blackshear Jr., 11/10/17 & 11/12/17
Tech player scored 30 or more points in consecutive games	Sean Pedulla, 1/10/24 & 1/13/24
Tech freshman scored 20 or more points in a game	Sean Pedulla (20), at Florida State, 1/29/22
Three Tech freshmen scored in double figures in a game	Hunter Cattoor (14), Jalen Cone (11) & Lander Nolley II (10),
Four Tech freshmen scored in double figures in a game	vs. North Carolina, 3/10/20 Landers Nolley II (21), Tyrece Radford (21), Jalen Cone (15) &
Four recit restimen scored in double figures in a game	Nahiem Alleyne (10), at Wake Forest, 1/14/20
Tech player scored 30-39 points in a game	Sean Pedulla (33), vs. Miami, 1/13/24
Tech player scored 40-49 points in a game	Dorenzo Hudson (41), vs. Seton Hall, 1/2/10
Tech player scored 50+ points in a game	Bimbo Coles (51), vs. Southern Miss, 2/6/88
Tech player had consecutive double-doubles	Justyn Mutts, 11/17/22, 11/18/22
Tech player had three consecutive double-doubles	Keve Aluma, 1/27/21, 1/30/21, 2/3/21
Tech freshman had consecutive double-doubles	Kerry Blackshear Jr., 12/13/15, 12/19/15
Tech allowed a triple-double	Dennis Smith Jr. (27 pts./11 rebs./11 ast.), at NC State, 1/4/17
Tech had a walk-on score double figures	Christian Beyer (13), vs. Alabama A&M, 12/14/14
	Christian Beyer (13), vs. Alabama A&M, 12/14/14





CAREER RECORDS

Overall Record	386-306
Conference Games	216-170
Non-Conference Games	165-133
Conference Tournament	25-15
NCAA Tournament	1-7
Overtime Games	20-17
One-Point Games	12-15
vs. AP Top 25	10-32

vs. CURRENT ACC HEAD COACHES

Coach	All	VT	Wofford
Earl Grant	1-3	1-3	-
Brad Brownell	5-5	5-3	0-2
Jon Scheyer	1-2	1-2	-
Leonard Hamilton	3-2	3-2	-
Damon Stoudamire	1-0	1-0	-
Kenny Payne	2-0	2-0	-
Jim Larrañaga	4-8	3-7	1-1
Kevin Keatts	3-3	3-3	-
Hubert Davis	2-3	2-3	-
Micah Shrewsberry	1-1	1-1	-
Jeff Capel III	4-1	4-1	-
Adrian Autry	0-0	-	-
Tony Bennett	3-6	3-5	0-1
Steve Forbes	8-6	2-3	6-3
Total	38-40	31-33	7-7

vs. Coach Young

Earl Grant	3-1 at BC
Brad Brownell	5-5 at Clemson
Jon Scheyer	2-1 at Duke
Leonard Hamilton	2-3 at Florida State
Damon Stoudamire	0-1 at Georgia Tech
Kenny Payne	0-2 at Louisville
Jim Larrañaga	0-1 at GMU; 8-3 at Miami
Kevin Keatts	3-3 at NC State
Hubert Davis	3-2 at UNC
Micah Shrewsberry	1-0 at ND; 0-1 at Penn St.
Jeff Capel III	1-4 at Pitt
Adrian Autry	0-0 at Syracuse
Tony Bennett	6-3 at UVA
Steve Forbes	3-6 at ETSU; 3-2 at Wake

► COACH YOUNG: CAREER BREAKDOWN

		-							
Season	School		erall		erence	Finish	Postseason	Ranking	RPI/NET
<u>2002-03</u>	Wofford	14-15	.483	8-8	.500	T6th	-	-/-	219
<u>2003-04</u>	Wofford	9-20	.310	4-12	.250	T10th	-	-/-	273
<u>2004-05</u>	Wofford	14-14	.500	7-9	.438	8th	-	-/-	225
<u>2005-06</u>	Wofford	11-18	.379	6-9	.400	9th	-	-/-	287
<u>2006-07</u>	Wofford	10-20	.333	5-13	.278	T9th	-	-/-	295
2007-08	Wofford	16-16	.500	8-12	.400	8th	-	-/-	191
2008-09	Wofford	16-14	.533	12-8	.600	4th	-	-/-	177
2009-10	Wofford	26-9	.743	15-3	.833	1st	NCAA First Round	-/-	73
2010-11	Wofford	21-13	.618	14-4	.778	T1st	NCAA First Round	-/-	105
2011-12	Wofford	19-14	.576	12-6	.667	T2nd	CBI	-/-	178
2012-13	Wofford	13-19	.406	7-11	.389	T8th	-	-/-	253
2013-14	Wofford	20-13	.606	11-5	.688	T3rd	NCAA First Round	-/-	152
2014-15	Wofford	28-7	.800	16-2	.889	1st	NCAA First Round	RV/-	49
2015-16	Wofford	15-17	.469	11-7	.611	T3rd	-	-/-	202
2016-17	Wofford	16-17	.485	10-8	.556	T4th	-	-/-	189
2017-18	Wofford	21-13	.618	11-7	.611	T4th	CIT	-/-	141
2018-19	Wofford	30-5	.857	18-0	1.000	1st	NCAA Second Round	19/18	14
Totals	17 Seasons 2	99-244	.551 1	75-124	.585				
2019-20	Virginia Tech	16-16	.500	7-13	.350	T10th	-	-/-	92
2020-21	Virginia Tech	15-7	.682	9-4	.692	3rd	NCAA First Round	25/RV	51
2021-22	Virginia Tech	23-13	.639	11-9	.550	7th	NCAA First Round	RV/RV	27
2022-23	Virginia Tech	19-15	.559	8-12	.400	11th	NIT First Round	-/-	75
2023-24	Virginia Tech	14-11	.560	6-8	.429	-	-	-/-	63
Totals	5 Seasons	87-62	.584	41-46	.471			,	

Overall 22 Seasons 386-306 .558 216-170 .560

► THE YOUNG FILE

Born	5/1/1963
Hometown	Radford, Virginia
Wife	Margaret
Children	Cooper, Davis
Education	Emory & Henry, 1986
Joined Tech Staff	4/7/2019
Years as College Head C	<u>oach 22</u>
Years as College Coach	38

Coaching Career

<u>1986-88</u>	Assistant Coach, Emory & Henry
<u>1988-89</u>	Graduate Assistant, Radford
<u>1989-98</u>	Assistant Coach, Wofford
1998-02	Associate Head Coach, Wofford
2002-19	Head Coach, Wofford
2019-pr.	Head Coach, Virginia Tech

► ACCOMPLISHMENTS

Seven NCAA Tournaments 2022, 2021, 2019, 2015, 2014, 2011, 2010

One ACC Tournament Championship 2022

Five SoCon Tournament Championships 2019, 2015, 2014, 2011, 2010

Four SoCon Regular-Season Titles 2019, 2015, 2011, 2010

Two-time National Coach of the Year 2019 (Sporting News), 2010 (Hugh Durham)

Three AP All-America Selections Fletcher Magee (2018-19), Karl Cochran (2014-15), Noah Dahlman (2009-10)

O HUNTER CATTOOR



SEASON/CAREER BESTS

Puints Season Career	20 vs. Florida State (2/13/24) 31 vs. Duke (3/12/22)
REBOUNDS Season Career	6 (2x), last at Wake Forest (12/30/23) 9 vs. Radford (11/15/21)
ASSISTS Season Career	5 vs. Georgia Tech (1/27/24) 8 vs. Syracuse (1/28/23)
BLOCKS Season Career	1 (4x), last vs. Boston College (1/23/24) 3 vs. Wake Forest (2/27/21)
STEALS Season Career	3 (2x), last vs. Boston College (1/23/24) 4 (2x), last vs. Miami (2/21/23)
MINUTES Season Career	40 vs. South Carolina (11/10/23) 40 (4x), last vs. South Car. (11/10/23)
FIELD GOAL Season	S MADE 7 at Notre Dame (2/10/24)

Career 11 vs. Duke (3/12/22)

FIELD GOALS ATTEMPTED

Season	16 at Notre Dame (2/10/24)
Career	16 (2x), last at Notre Dame (2/10/24)

STITICI	j gompa mimide
Season	5 (3x), last at Miami (2/3/24)
Career	9 at Florida State (1/29/22)

3-PT. FIELD GOALS ATTEMPTED

Season	11 (2x), last at Notre Dame (2/10/24)
Career	11 (3x), last at Notre Dame (2/10/24)

FREE THROWS MADE

Season	8 at NC State (1/20/24)	
Career	8 at NC State (1/20/24)	

FREE THROWS ATTEMPTED

Season	10 at NC State (1/20/24)
Career	10 at NC State (1/20/24)

CAREER STATS

GRADUATE STUDENT Guard | 6-3 | 200 | M.A. in Education, Liberal Arts and Human Sciences Orlando, Florida | Bishop Moore

Got engaged to Chloe Brooks in June 2023.

Last name pronounced: cuh-TOUR

- 2022 ACC Tournament MVP; 31 points vs. Duke in title game. • MVP of Basketball Hall of Fame Shootout vs. St. Bonaventure.
- · One of Tech's top threats from three.
- Had 12 games of hitting three or more 3FGs in back-to-back seasons (2020-22).
- Reached double-figure scoring 17 times as a junior.
- Erupted for nine 3-pointers (tied single-game program record) at Florida State, which was the turning point in the Hokies' 2021-22 season.
- Originally committed to Wofford, but signed with the Hokies after Virginia Tech's hiring of Mike Young.
- Four-year letterwinner at Bishop Moore High School.
- Scored 1,420 points in high school. Was a 3-star recruit (247 Sports).
- Also played guarterback on Bishop Moore's football team. •
- Wants to coach basketball when playing career is over.

2023-24 GAME-BY-GAME STATS

				Tota	I	3-Pointe	ers	Free t	nrows	F	Rebo	unds	5							
Opponent	Date	GS	MIN	FG-FGA	РСТ	3FG-3FGA	РСТ	FT-FTA	РСТ	OFF	DEF	тот	AVG	PF	Α	то	BLK	STL	PTS	AVG
Coppin St.	11/06/2023	*	26:17	3-5	.600	3-5	.600	4-4	1.000	0	2	2	2.0	2	4	1	1	1	13	13.0
vs South Carolina	11/10/2023	*	40:00	4-12	.333	3-10	.300	2-2	1.000	0	4	4	3.0	3	0	0	0	0	13	13.0
Campbell	11/15/2023	*	35:01	4-11	.364	4-9	.444	0-0	.000	0	4	4	3.3	0	0	0	0	0	12	12.7
Wofford	11/19/2023	*	28:48	5-8	.625	4-7	.571	3-3	1.000	0	2	2	3.0	2	3	2	0	1	17	13.8
vs Boise St.	11/23/2023	*	36:51	5-11	.455	5-10	.500	4-5	.800	0	1	1	2.6	3	1	1	0	1	19	14.8
vs Iowa St.	11/24/2023	*	25:42	4-9	.444	3-7	.429	7-8	.875	0	3	3	2.7	5	1	1	0	1	18	15.3
vs Fla. Atlantic	11/26/2023	*	30:55	4-13	.308	0-8	.000	3-3	1.000	0	0	0	2.3	2	0	2	0	0	11	14.7
at Auburn	11/29/2023	*	31:57	4-11	.364	1-6	.167	7-9	.778	1	5	6	2.8	3	1	3	0	0	16	14.9
Louisville	12/03/2023	*	38:27	3-6	.500	1-3	.333	5-5	1.000	1	2	3	2.8	2	2	2	0	3	12	14.6
Valparaiso	12/09/2023	*	33:26	5-9	.556	3-6	.500	6-6	1.000	0	3	3	2.8	1	3	2	0	1	19	15.0
Vermont	12/16/2023	*	21:44	3-8	.375	2-5	.400	2-2	1.000	0	2	2	2.7	2	1	1	1	2	10	14.5
American	12/21/2023	*	27:26	3-6	.500	2-5	.400	1-2	.500	0	2	2	2.7	3	2	1	1	2	9	14.1
at Wake Forest	12/30/2023	*	32:36	5-7	.714	1-3	.333	3-3	1.000	0	6	6	2.9	3	2	1	0	0	14	14.1
at Florida St.	01/06/2024	*	37:42	6-8	.750	5-6	.833	2-2	1.000	1	4	5	3.1	1	1	2	0	1	19	14.4
Clemson	01/10/2024	*	13:52	0-0	.000	0-0	.000	0-0	.000	0	0	0	2.9	1	1	1	0	1	0	13.5
at Virginia	01/17/2024	*	38:23	5-10	.500	2-5	.400	0-0	.000	0	4	4	2.9	4	3	1	0	2	12	13.4
at NC State	01/20/2024	*	33:22	4-8	.500	3-6	.500	8-10	.800	0	4	4	3.0	1	2	1	0	1	19	13.7
Boston College	01/23/2024	*	35:32	4-6	.667	3-5	.600	6-6	1.000	0	3	3	3.0	1	3	2	1	3	17	13.9
Georgia Tech	01/27/2024	*	38:07	4-7	.571	3-6	.500	0-1	.000	0	4	4	3.1	3	5	1	0	1	11	13.7
Duke	01/29/2024	*	39:28	5-8	.625	2-4	.500	3-3	1.000	0	0	0	2.9	1	0	0	0	1	15	13.8
at Miami (FL)	02/03/2024	*	37:21	6-13	.462	5-11	.455	2-3	.667	1	0	1	2.8	4	3	0	0	0	19	14.0
at Notre Dame	02/10/2024	*	35:07	7-16	.438	4-11	.364	0-0	.000	0	2	2	2.8	1	2	1	0	1	18	14.2
Florida St.	02/13/2024	*	38:36	6-12	.500	4-6	.667	4-4	1.000	1	3	4	2.8	1	3	0	0	0	20	14.5
at North Carolina	02/17/2024	*	34:07	3-10	.300	1-6	.167	4-4	1.000	0	4	4	2.9	2	3	2	0	0	11	14.3
Totals		24	790:48	102-214	.477	64-150	.427	76-85	.894	5	64	69	2.9	51	46	28	4	23	344	14.3

Player Averages

Games Played	Minutes/ game	Points/ game	FG Pct	3FG Pct	FT Pct	Rebounds/ game	Assists/ game	Turnovers/ game	Assist/Turnover ratio	Steals/ game	Blocks/ game
24	32.9	14.3	47.7	42.7	89.4	2.9	1.9	1.2	1.6	1.0	0.2

	This Season	Career
Scored 10+ Points	22	77
Scored 20+ Points	1	7
Led Tech in Scoring	10	21
Made 3+ 3FGs	14	54
Led Tech in 3FGM	14	60
Shot over 40% from 3	16	81
Had a Double-Double	-	-
Had Multiple Assists	14	71
Had Multiple Steals	5	38



SEASON	TEAM	GP-GS	MIN/AVG	FG-FGA	FG%	3FG-3FGA	3FG%	FT-FTA	FT%	OFF	DEF	тот	AVG	PF-FO	Α	то	BLK	STL	PTS	AVG
2019-20	VT	31-3	628/20.3	69-165	.418	51-127	.402	14-22	.636	4	73	77	2.5	44-0	35	16	4	31	203	6.5
2020-21	VT	22-2	492/22.3	57-125	.456	39-90	.433	34-43	.791	2	39	41	1.9	34-1	30	26	11	20	187	8.5
2021-22	VT	36-36	1183/32.9	121-278	.435	83-199	.417	36-50	.720	12	131	143	4.0	80-0	73	36	6	39	361	10.0
2022-23	VT	30-30	1024/34.1	104-242	.430	78-184	.424	39-51	.765	8	104	112	3.7	56-0	71	28	4	30	325	10.8
2023-24	VT	24-24	791/32.9	102-214	.477	64-150	.427	76-85	.894	5	64	69	2.9	51-1	46	28	4	23	344	14.3
тот	AL	143-95	4118/28.8	453-1024	.442	315-750	.420	199-251	.793	31	411	442	3.1	265-2	255	134	29	143	1420	9.9

2 MJ COLLINS



SEASON/CAREER BESTS

POINTS Season Career	20 vs. Louisville (12/3/23) 20 vs. Louisville (12/3/23)
REBOUNDS Season Career	7 vs. Miami (1/13/24) 8 vs. UNC (12/4/22)
Assists Season Career	7 vs. Clemson (1/10/24) 7 vs. Clemson (1/10/24)
BLOCKS Season Career	1 (2x), last vs. Duke (1/29/24) 1 (2x), last vs. Duke (1/29/24)
steals Season Career	4 vs. Iowa State (11/24/23) 4 vs. Iowa State (11/24/23)
MINUTES Season Career	39 at UNC (2/17/24) 39 at UNC (2/17/24)
FIELD GOA Season Career	L S MADE 7 (2x), last at UNC (2/17/24) 7 vs. Duke (1/29/24)
FIELD GOA Season Career	L S ATTEMPTED 15 at UNC (2/17/24) 15 at UNC (2/17/24)
3-PT. FIELI Season Career	GOALS MADE 3 (2x), last vs. Duke (1/29/24) 3 (3x), last vs. Duke (1/29/24)
3-PT. FIELI Season Career	I GOALS ATTEMPTED 6 (3x), last at UNC (2/17/24) 6 (3x), last at UNC (2/17/24)
FREE THRO Season Career	WS MADE 7 vs. Louisville (12/3/23) 7 vs. Louisville (12/3/23)
FREE THRO	WS ATTEMPTED

 Season
 7 vs. Louisville (12/3/23)

 Career
 7 vs. Louisville (12/3/23)

CAREER STATS

SOPHOMORE Guard 6-4 195 Communication
Clover, South Carolina Combine Academy

- Should see a jump in production as a sophomore; has focused a great deal of time on his 3-point shot in the offseason.
- Coach Young would like to see MJ defend the opponent's best guard, taking that load off Cattoor.
- Hit the game-winning shot against Duke on Jan. 23, 2023.
- A two-year letterwinner at Westminster Catawba before transferring to Combine Academy for his senior season.
- Combine ended the season ranked No. 20 in the country with a 25-5 record and a state championship in 2021-22.
- All-state, all-conference and the Male Athlete of the Year after averaging 23 points per game as a junior.
- Tabbed the second-best player in the state of South Carolina and the 27th-best combo guard nationally, according to 247Sports.
- Four-star recruit and ranked 22nd at his position by ESPN.
- Chose the Hokies over Clemson, Oklahoma, Providence, South Florida and East Tennessee State.
- His sister, Reneazia, won three state championships in track.

2023-24 GAME-BY-GAME STATS

				Tota	al	3-Point	ers	Free t	hrows		Rebo	unds	5							
Opponent	Date	GS	MIN	FG-FGA	РСТ	3FG-3FGA	РСТ	FT-FTA	РСТ	OFF	DEF	тот	AVG	PF	Α	то	BLK	STL	PTS	AVG
Coppin St.	11/06/2023	*	21:31	1-8	.125	0-3	.000	4-4	1.000	1	1	2	2.0	2	2	0	0	1	6	6.0
vs South Carolina	11/10/2023	*	17:51	1-3	.333	0-0	.000	0-0	.000	0	0	0	1.0	1	2	0	0	2	2	4.0
Campbell	11/15/2023	*	32:44	2-10	.200	0-3	.000	0-0	.000	0	3	3	1.7	0	4	1	1	2	4	4.0
Wofford	11/19/2023	*	26:23	2-5	.400	0-0	.000	2-2	1.000	0	3	3	2.0	1	3	0	0	0	6	4.5
vs Boise St.	11/23/2023	*	08:19	0-3	.000	0-1	.000	0-0	.000	0	0	0	1.6	3	0	0	0	0	0	3.6
vs Iowa St.	11/24/2023	*	27:46	1-8	.125	0-3	.000	2-2	1.000	1	4	5	2.2	1	3	2	0	4	4	3.7
vs Fla. Atlantic	11/26/2023	*	18:24	1-6	.167	0-1	.000	0-0	.000	0	0	0	1.9	0	0	2	0	3	2	3.4
Louisville	12/03/2023		23:49	5-10	.500	3-3	1.000	7-7	1.000	2	2	4	2.1	3	4	1	0	0	20	5.5
Valparaiso	12/09/2023		18:13	0-4	.000	0-2	.000	0-0	.000	0	1	1	2.0	1	1	2	0	0	0	4.9
American	12/21/2023		22:02	5-8	.625	1-3	.333	1-1	1.000	1	2	3	2.1	0	2	1	0	0	12	5.6
at Wake Forest	12/30/2023	*	19:33	0-3	.000	0-0	.000	0-0	.000	0	2	2	2.1	0	0	1	0	0	0	5.1
at Florida St.	01/06/2024		22:04	4-8	.500	2-5	.400	0-1	.000	1	3	4	2.3	1	1	1	0	0	10	5.5
Clemson	01/10/2024	*	32:39	1-5	.200	0-2	.000	0-0	.000	1	1	2	2.2	1	7	2	0	0	2	5.2
Miami (FL)	01/13/2024	*	34:17	1-6	.167	1-5	.200	3-4	.750	1	6	7	2.6	1	1	1	0	0	6	5.3
at Virginia	01/17/2024	*	33:59	1-3	.333	1-3	.333	0-0	.000	0	1	1	2.5	2	2	0	0	1	3	5.1
at NC State	01/20/2024	*	29:24	3-9	.333	1-3	.333	0-0	.000	1	2	3	2.5	1	1	3	0	1	7	5.3
Boston College	01/23/2024	*	33:10	5-12	.417	1-6	.167	0-0	.000	0	1	1	2.4	0	3	1	0	1	11	5.6
Georgia Tech	01/27/2024	*	33:39	3-9	.333	1-4	.250	0-0	.000	0	3	3	2.4	1	4	2	0	1	7	5.7
Duke	01/29/2024	*	33:57	7-13	.538	3-6	.500	0-0	.000	0	2	2	2.4	0	3	1	1	0	17	6.3
at Miami (FL)	02/03/2024	*	33:24	0-5	.000	0-3	.000	0-0	.000	0	3	3	2.5	1	3	0	0	1	0	6.0
at Notre Dame	02/10/2024	*	35:34	1-6	.167	0-4	.000	0-0	.000	1	2	3	2.5	2	5	1	0	0	2	5.8
Florida St.	02/13/2024	*	25:16	1-5	.200	1-3	.333	4-4	1.000	0	2	2	2.5	4	2	3	0	2	7	5.8
at North Carolina	02/17/2024	*	39:01	7-15	.467	2-6	.333	2-2	1.000	0	3	3	2.5	2	3	1	0	1	18	6.3
Totals		19	622:59	52-164	.317	17-69	.246	25-27	.926	10	47	57	2.5	28	56	26	2	20	146	6.3

Player Averages

Games Played	Minutes/ game	Points/ game	FG Pct	3FG Pct	FT Pct	Rebounds/ game	Assists/ game	Turnovers/ game	Assist/Turnover ratio	Steals/ game	Blocks/ game
23	27.1	6.3	31.7	24.6	92.6	2.5	2.4	1.1	2.2	0.9	0.1

	This Season	Career
Scored 10+ Points	6	9
Scored 20+ Points	1	1
Led Tech in Scoring	3	3
Made multiple 3FGs	4	8
Led Tech in 3FGM	2	4
Shot over 40% from 3	3	12
Had a Double-Double	-	-
Had Multiple Assists	15	31
Had Multiple Steals	5	7



SEASON	TEAM	GP-GS	MIN/AVG	FG-FGA	FG%	3FG-3FGA	3FG%	FT-FTA	FT%	OFF	DEF	тот	AVG	PF-FO	Α	то	BLK	STL	PTS	AVG
2022-23	VT	34-16	840/24.7	49-141	.348	18-68	.265	24-30	.800	16	64	80	2.4	46-0	49	18	0	12	140	4.1
2023-24	VT	23-19	623/27.1	52-164	.317	17-69	.246	25-27	.926	10	47	57	2.5	28-0	56	26	2	20	146	6.3
TOTA	L	57-35	1463/25.7	101-305	.331	35-137	.255	49-57	.860	26	111	137	2.4	74-0	105	44	2	32	286	5.0

3 SEAN PEDULLA



JEAJUN/	JAKEEK DEJIJ
POINTS Season Career	33 vs. Miami (1/13/24) 33 vs. Miami (1/13/24)
REBOUNDS Season Career	10 vs. Miami (1/13/24) 10 vs. Miami (1/13/24)
Assists Season Career	10 vs. Coppin State (11/6/23) 8 vs. Delaware State (11/7/22)
BLOCKS Season Career	1 vs. Boston College (1/23/24) 1 (8x), last vs. Boston College (1/23/24)
STEALS Season Career	4 vs. Clemson (1/10/24) 5 at Georgia Tech (2/15/23)
MINUTES Season Career	39 vs. Duke (1/29/24) 44 at Boston College (12/21/22)
FIELD GOAI Season Career	
FIELD GOAI Season Career	S ATTEMPTED 23 vs. Miami (1/13/24) 23 vs. Miami (1/13/24)
3-PT. FIELD Season Career	6 COALS MADE 6 vs. Clemson (1/10/24) 6 (3x), last vs. Clemson (1/10/24)
3-PT. FIELD Season Career	9 GOALS ATTEMPTED 13 vs. Miami (1/13/24) 13 vs. Miami (1/13/24)
FREE THRO Season Career	14 vs. Florida State (2/13/24)
FREE THRO	WS ATTEMPTED

FREE I HRU	NJ AI IEMPIEU
Season	16 vs. Florida State (2/13/24)
Career	16 vs. Florida State (2/13/24)

CAREER STATS

JUNIOR Guard 6-1	195 Sports Media and Analytics
Edmond, Oklahoma	Edmond Memorial

- Enters Year 2 of starting at point guard for the Hokies.
 Last name pronounced: puh-DOOL-uh
- Should emerge as a key leader on and off the court for Tech.
- Averaged 35.6 minutes per game as a sophomore a lot of responsibility and experience gained.
- Solid sharpshooter from downtown shot over 40% from three 18 times as a freshman.
- Posted a career-high 25 points vs. Florida State on March 4, 2023.
- Guided Edmond Memorial to three state tournaments.
- Two-time all-state selection and COAC Offensive Player of the Year that averaged 17.6 points a game as a senior.
 - Rated the 165th-best prospect in the 2021 class on 247Sports.
 - Tabbed the second-best player in the state of Oklahoma and the 25th-best point guard nationally, according to 247Sports.
 - Chose the Hokies over Minnesota and Oklahoma State.
 - One of Dominic and Bernadette Pedulla's nine children. His siblings JJ, Edmund and Claire won state championships in high school basketball, while Brendan won a state championship in rugby.

2023-24 GAME-BY-GAME STATS

				Tota	I	3-Point	ers	Free th	nrows	1	Rebo	ounds	5							
Opponent	Date	GS	MIN	FG-FGA	РСТ	3FG-3FGA	РСТ	FT-FTA	РСТ	OFF	DEF	тот	AVG	PF	Α	то	BLK	STL	PTS	AVG
Coppin St.	11/06/2023	*	26:16	5-11	.455	3-7	.429	2-2	1.000	1	3	4	4.0	2	10	2	0	2	15	15.0
vs South Carolina	11/10/2023	*	38:29	7-13	.538	3-6	.500	9-11	.818	1	8	9	6.5	1	5	2	0	1	26	20.5
Campbell	11/15/2023	*	25:50	2-9	.222	0-3	.000	1-2	.500	0	2	2	5.0	4	5	1	0	2	5	15.3
Wofford	11/19/2023	*	23:01	9-16	.563	0-0	.000	1-2	.500	1	4	5	5.0	2	2	1	0	0	19	16.3
vs Boise St.	11/23/2023	*	36:08	5-16	.313	1-3	.333	7-8	.875	0	6	6	5.2	1	7	3	0	2	18	16.6
vs Iowa St.	11/24/2023	*	32:56	5-9	.556	5-7	.714	2-2	1.000	0	4	4	5.0	2	6	5	0	1	17	16.7
vs Fla. Atlantic	11/26/2023	*	27:02	5-16	.313	0-4	.000	1-1	1.000	0	1	1	4.4	2	1	2	0	0	11	15.9
at Auburn	11/29/2023	*	27:42	0-9	.000	0-2	.000	4-6	.667	1	1	2	4.1	1	1	7	0	1	4	14.4
Louisville	12/03/2023	*	26:19	2-6	.333	0-3	.000	4-6	.667	1	4	5	4.2	4	4	4	0	0	8	13.7
Vermont	12/16/2023	*	16:21	2-5	.400	1-4	.250	2-2	1.000	0	2	2	4.0	1	1	0	0	0	7	13.0
at Wake Forest	12/30/2023	*	19:26	2-8	.250	1-4	.250	0-0	.000	0	2	2	3.8	2	2	6	0	0	5	12.3
at Florida St.	01/06/2024	*	33:42	9-17	.529	3-6	.500	5-8	.625	0	2	2	3.7	4	2	4	0	0	26	13.4
Clemson	01/10/2024	*	34:33	9-16	.563	6-10	.600	8-8	1.000	0	4	4	3.7	0	7	2	0	4	32	14.8
Miami (FL)	01/13/2024	*	38:30	13-23	.565	5-13	.385	2-2	1.000	3	7	10	4.1	3	4	6	0	1	33	16.1
at Virginia	01/17/2024	*	32:47	6-16	.375	4-9	.444	2-2	1.000	1	5	6	4.3	2	5	7	0	0	18	16.3
at NC State	01/20/2024	*	36:11	5-10	.500	1-3	.333	2-3	.667	0	2	2	4.1	3	9	7	0	0	13	16.1
Boston College	01/23/2024	*	36:48	5-13	.385	2-7	.286	4-4	1.000	0	6	6	4.2	5	4	6	1	1	16	16.1
Georgia Tech	01/27/2024	*	35:25	3-8	.375	3-6	.500	0-0	.000	0	2	2	4.1	1	5	1	0	0	9	15.7
Duke	01/29/2024	*	38:28	4-15	.267	0-6	.000	4-5	.800	0	3	3	4.1	2	6	1	0	1	12	15.5
at Miami (FL)	02/03/2024	*	35:41	8-18	.444	3-10	.300	2-6	.333	2	3	5	4.1	4	5	7	0	1	21	15.8
at Notre Dame	02/10/2024	*	33:47	4-12	.333	1-2	.500	4-5	.800	0	2	2	4.0	2	3	6	0	2	13	15.6
Florida St.	02/13/2024	*	29:30	2-9	.222	1-3	.333	14-16	.875	2	2	4	4.0	4	4	4	0	1	19	15.8
at North Carolina	02/17/2024	*	28:47	3-13	.231	0-4	.000	4-6	.667	2	4	6	4.1	1	5	1	0	2	10	15.5
Totals		23	713:39	115-288	.399	43-122	.352	84-107	.785	15	79	94	4.1	53	103	85	1	22	357	15.5

Player Averages

Games Played	Minutes/ game	Points/ game	FG Pct	3FG Pct	FT Pct	Rebounds/ game	Assists/ game	Turnovers/ game	Assist/Turnover ratio	Steals/ game	Blocks/ game
23	31.0	15.5	39.9	35.2	78.5	4.1	4.5	3.7	1.2	1.0	0.0

This Season	Career
17	53
5	12
8	23
9	21
7	17
8	41
2	2
20	65
6	22
	17 5 8 9 7 8 2 20



SEASON	TEAM	GP-GS	MIN/AVG	FG-FGA	FG%	3FG-3FGA	3FG%	FT-FTA	FT%	OFF	DEF	тот	AVG	PF-FO	Α	то	BLK	STL	PTS	AVG
2021-22	VT	36-0	464/12.9	62-145	.428	34-76	.447	36-40	.900	6	36	42	1.2	54-2	47	31	1	21	194	5.4
2022-23	VT	34-34	1212/35.6	179-430	.416	67-195	.344	85-99	.859	14	109	123	3.6	95-4	130	71	6	41	510	15.0
2023-24	VT	23-23	714/31.0	115-288	.399	43-122	.352	84-107	.785	15	79	94	4.1	53-1	103	85	1	22	357	15.5
тот	AL	93-57	2389/25.7	356-863	.413	144-393	.366	205-246	.833	35	224	259	2.8	202-7	280	187	8	84	1061	11.4

4 MEKHI LONG



SEASUN/	CAREER BESIS	- 6
POINTS Season Career	8 vs. Clemson (1/10/24) 25 vs. UMES (11/7/22)	(
REBOUNDS Season Career	9 vs. FAU (11/26/23) 19 at Coastal Carolina (1/28/23)	
Assists Season Career	3 vs. Coppin State (11/6/23) 4 (3x), last vs. Va. Wesleyan (11/14/22)	1
BLOCKS Season Career	2 (2x), last vs. Clemson (1/10/24) 4 vs. Longwood (11/26/21)	
STEALS Season Career	2 (3x), last vs. Louisville (12/3/23) 5 vs. UAB (2/13/22)	F
MINUTES Season Career	27 vs. Louisville (12/3/23) 42 at Georgia Southern (1/7/23)	
FIELD GOAI Season Career	S MADE 4 vs. Clemson (1/10/24) 7 (3x), last at Coastal Carolina (1/28/23)	
FIELD GOAI Season Career	S ATTEMPTED 9 vs. Clemson (1/10/24) 14 at App State (2/18/23)	
3-PT. FIELD Season Career	SOALS MADE - 3 (3x), last vs. Gardner-Webb (12/10/22)	
3-PT. FIELD Season Career	SOALS ATTEMPTED 2 (2x), last vs. Iowa State (11/24/23) 6 vs. James Madison (2/2/23)	
FREE THRO Season Career	WS MADE 3 at Auburn (11/29/23) 10 vs. UMES (11/7/22)	
FREE THRO	NS ATTEMPTED 5 at Auburn (11/29/23)	

Season5 at Auburn (11/29/23)Career11 at Georgia Southern (1/7/23)

CAREER STATS

GRADUATE STUDENT Forward | 6-7 | 200 | Leadership Bryans Road, Md. | Old Dominion

- Versatile wing who has a knack for rebounding.
- Led the Sun Belt in double-doubles last season with 11.
- Averaged 10.7 points and 8.7 rebounds per game at ODU in 2022-23.
- Totaled 10 points and 11 rebounds against the Hokies in the Charleston Classic.
- Season-ending knee surgery on Feb. 16, 2024.

2023-24 GAME-BY-GAME STATS

				Tot	al	3-Pointe	ers	Free throws			Rebo	und	5							
Opponent	Date	GS	MIN	FG-FGA	PCT	3FG-3FGA	РСТ	FT-FTA	РСТ	OFF	DEF	тот	AVG	PF	A	то	BLK	STL	PTS	AVG
Coppin St.	11/06/2023		22:06	2-4	.500	0-1	.000	2-4	.500	1	3	4	4.0	3	3	0	0	2	6	6.0
vs South Carolina	11/10/2023		22:51	3-5	.600	0-0	.000	0-1	.000	1	0	1	2.5	3	2	0	0	2	6	6.0
Campbell	11/15/2023		13:05	0-2	.000	0-0	.000	1-2	.500	1	1	2	2.3	2	0	1	0	0	1	4.3
Wofford	11/19/2023		18:08	2-5	.400	0-2	.000	2-2	1.000	0	3	3	2.5	5	1	2	0	1	6	4.8
vs Boise St.	11/23/2023		11:55	2-2	1.000	0-0	.000	0-0	.000	1	4	5	3.0	3	1	1	0	0	4	4.6
vs Iowa St.	11/24/2023		23:59	1-4	.250	0-2	.000	2-2	1.000	1	7	8	3.8	2	1	2	0	0	4	4.5
vs Fla. Atlantic	11/26/2023		22:59	1-5	.200	0-0	.000	0-0	.000	2	7	9	4.6	2	1	2	0	0	2	4.1
at Auburn	11/29/2023		18:23	1-2	.500	0-0	.000	3-5	.600	3	4	7	4.9	5	0	2	0	0	5	4.3
Louisville	12/03/2023		27:20	1-3	.333	0-1	.000	2-4	.500	2	6	8	5.2	0	1	1	0	2	4	4.2
Valparaiso	12/09/2023	*	20:50	3-4	.750	0-0	.000	0-2	.000	4	2	6	5.3	1	2	2	0	1	6	4.4
Vermont	12/16/2023	*	15:45	1-5	.200	0-1	.000	0-0	.000	1	6	7	5.5	4	1	0	0	0	2	4.2
American	12/21/2023	*	19:23	1-1	1.000	0-0	.000	0-0	.000	0	4	4	5.3	1	2	1	0	0	2	4.0
at Wake Forest	12/30/2023	*	18:58	2-3	.667	0-1	.000	1-4	.250	2	3	5	5.3	2	0	2	1	0	5	4.1
at Florida St.	01/06/2024	*	18:58	1-3	.333	0-1	.000	2-4	.500	0	4	4	5.2	3	1	1	2	0	4	4.1
Clemson	01/10/2024		20:29	4-9	.444	0-1	.000	0-0	.000	3	4	7	5.3	1	0	2	2	0	8	4.3
Miami (FL)	01/13/2024		15:03	0-0	.000	0-0	.000	0-0	.000	0	3	3	5.2	1	1	1	1	0	0	4.1
at Virginia	01/17/2024		08:39	1-3	.333	0-1	.000	0-0	.000	0	2	2	5.0	0	0	0	0	0	2	3.9
at NC State	01/20/2024		13:42	0-2	.000	0-1	.000	0-0	.000	0	3	3	4.9	3	1	0	0	0	0	3.7
Totals		5	332:34	26-62	.419	0-12	.000	15-30	.500	22	66	88	4.9	41	18	20	6	8	67	3.7

Player Averages

Games Played	Minutes/ game	Points/ game	FG Pct	3FG Pct	FT Pct	Rebounds/ game	Assists/ game	Turnovers/ game	Assist/Turnover ratio	Steals/ game	Blocks/ game
18	18.5	3.7	41.9	0.0	50.0	4.9	1.0	1.1	0.9	0.4	0.3

	This Season	Career
Scored 10+ Points	-	29
Led Tech in Scoring	-	-
Had 10+ Rebounds	-	19
Led Tech in Rebounding	5	5
Had a Double-Double	-	13
Had Multiple Blocks	2	14
Led Tech in Blocks	2	2
Shot over 50% from the floor	7	31
Shot 5+ Free Throws	1	13



SEASO	TEAM	GP-GS	MIN/AVG	FG-FGA	FG%	3FG-3FGA	3FG%	FT-FTA	FT%	OFF	DEF	тот	AVG	PF-FO	Α	то	BLK	STL	PTS	AVG
2019-20) URI	30-1	395/13.2	31-93	.333	7-24	.292	23-42	.548	28	41	69	2.3	55-2	5	20	7	21	92	3.1
2020-2	. ODU	19-3	329/17.3	31-79	.392	7-25	.280	20-31	.645	20	44	64	3.4	28-0	12	9	5	13	89	4.7
2021-22	2 ODU	32-31	1046/32.7	89-207	.430	9-36	.250	77-118	.653	78	141	219	6.8	83-3	46	46	25	52	264	8.3
2022-23	ODU	30-29	981/32.7	106-242	.438	28-78	.359	82-124	.661	73	188	261	8.7	78-1	38	50	16	46	322	10.7
2023-24	VT	18-5	333/18.5	26-62	.419	0-12	.000	15-30	.500	22	66	88	4.9	41-2	18	20	6	8	67	3.7
TOTAL	FOR VT	18-5	333/18.5	26-62	.419	0-12	.000	15-30	.500	22	66	88	4.9	41-2	18	20	6	8	67	3.7
то	FAL	129-69	3083/23.9	283-683	.414	51-175	.291	217-345	.629	221	480	701	5.4	285-8	119	145	59	140	834	6.5
			2023-2	24 VIRGIN	IA TEO	CH MEN'S E	BASKE	TBALL / H	OKIES	PORT	S.CO	M / @	HOK	IESMBB						

5 PATRICK WESSLER



POINTS Season Career	4 vs. American (12/21/23) 4 vs. American (12/21/23)
REBOUNDS Season Career	2 (4x), last at UNC (2/17/24) 2 (4x), last at UNC (2/17/24)
Assists Season Career	1 vs. FAU (11/26/23) 1 vs. FAU (11/26/23)
BLOCKS Season Career	1 (3x), last at Wake Forest (12/30/23) 1 (3x), last at Wake Forest (12/30/23)
STEALS Season Career	:
MINUTES Season Career	7 vs. American (12/21/23) 7 vs. American (12/21/23)
FIELD GOA Season Career	L S MADE 2 vs. American (12/21/23) 2 vs. American (12/21/23)
FIELD GOA Season Career	LS ATTEMPTED 3 vs. American (12/21/23) 3 vs. American (12/21/23)
3-PT. FIELI Season Career	I GOALS MADE - -
3-PT. FIELI Season Career	I GOALS ATTEMPTED 1 at Wake Forest (12/30/23) 1 at Wake Forest (12/30/23)
FREE THRO Season Career	WS MADE 1 (2x), last vs. Vermont (12/16/23) 1 (2x), last vs. Vermont (12/16/23)
FREE THRO Season Career	WS ATTEMPTED 2 (2x), last vs. Vermont (12/16/23) 2 (2x), last vs. Vermont (12/16/23)

Career 2 (2x), last vs. Vermont (12/16/23)

CAREER STATS

R-FRESHMAN Center 7-0	245 Marketing Management
Matthews, North Carolina	Combine Academy

· Has made great strides in his conditioning.

Last name pronounced: WES-lerr

- Redshirted the 2022-23 season.
- Invited to the Allen Iverson 24K Showcase game in Memphis.
- · Played his final two seasons at Combine Academy where he guided the program to a state championship in 2021-22.
- Averaged 18 points, 14 rebounds and 2.3 blocks as a senior, while Combine ended the season ranked No. 20 in the country with a 25-5 record.
- Named 2020-21 HoopState Network Sixth Man of the Year.
- Played his freshman and sophomore seasons at David W. Butler High School in Matthews, N.C.
- Southwestern 4A Conference Player of the Year.
- Competed for CC Elite on the AAU circuit.
- Rated the 148th-best prospect in the 2022 class by 247Sports; Tabbed the third-best player in the state of North Carolina and the 24th-best center nationally, according to 247Sports.
- Chose the Hokies over Providence, Southern Cal, NC State and Ole Miss.

2023-24 GAME-BY-GAME STATS

				Total		3-Pointers		Free throws					5							
Opponent	Date	GS	MIN	FG-FGA	РСТ	3FG-3FGA	РСТ	FT-FTA	РСТ	OFF	DEF	тот	AVG	PF	A	то	BLK	STL	PTS	AVG
vs Fla. Atlantic	11/26/2023		01:46	0-0	.000	0-0	.000	1-2	.500	0	1	1	1.0	0	1	0	0	0	1	1.0
at Auburn	11/29/2023		01:32	0-1	.000	0-0	.000	0-0	.000	0	1	1	1.0	0	0	0	0	0	0	0.5
Valparaiso	12/09/2023		01:51	0-1	.000	0-0	.000	0-0	.000	1	1	2	1.3	0	0	0	0	0	0	0.3
Vermont	12/16/2023		05:49	1-2	.500	0-0	.000	1-2	.500	0	2	2	1.5	0	0	0	1	0	3	1.0
American	12/21/2023		06:53	2-3	.667	0-0	.000	0-0	.000	1	1	2	1.6	1	0	0	1	0	4	1.6
at Wake Forest	12/30/2023		03:57	0-1	.000	0-1	.000	0-0	.000	0	0	0	1.3	1	0	0	1	0	0	1.3
Georgia Tech	01/27/2024		01:11	0-0	.000	0-0	.000	0-0	.000	0	0	0	1.1	0	0	0	0	0	0	1.1
at North Carolina	02/17/2024		03:13	0-1	.000	0-0	.000	0-0	.000	1	1	2	1.3	1	0	0	0	0	0	1.0
Totals		0	26:12	3-9	.333	0-1	.000	2-4	.500	3	7	10	1.3	3	1	0	3	0	8	1.0

Player Averages


Games Played	Minutes/ game	Points/ game	FG Pct	3FG Pct	FT Pct	Rebounds/ game	Assists/ game	Turnovers/ game	Assist/Turnover ratio	Steals/ game	Blocks/ game
8	3.3	1.0	33.3	0.0	50.0	1.3	0.1	0.0	1.0	0.0	0.4

	This Season
Scored 10+ Points	-
Had 5+ Rebounds	-
Had Multiple Blocks	-
Led Tech in Blocks	1
Had Multiple Steals	-
Shot over 50% from the floor	2
Played 10+ Minutes	-
Shot 5+ Free Throws	-
Had Multiple Dunks	-



1	SEASON	TEAM	GP-GS	MIN/AVG	FG-FGA	FG%	3FG-3FGA	3FG%	FT-FTA	FT%	OFF D)EF	TOT AVG	PF-FO A	TO E	BLK S	STL	PTS AVG
	2023-24	VT	8-0	26/3.3	3-9	.333	0-1	.000	2-4	.500	3	7	10 1.3	3-0 1	0	3	0	8 1.0
	тоти	۹L	8-0	26/3.3	3-9	.333	0-1	.000	2-4	.500	3	7	10 1.3	3-0 1	0	3	0	8 1.0

10 BRANDON RECHSTEINER



SEASON/CAREER BESTS

POINTS Season	12 vs. Coppin State (11/6/23)
Career	12 vs. Coppin State (11/6/23)
REBOUNDS Season Career	4 at Wake Forest (12/30/23) 4 at Wake Forest (12/30/23)
ASSISTS Season Career	11 vs. American (12/21/23) 11 vs. American (12/21/23)
BLOCKS Season Career	-
STEALS Season Career	1 (4x), last at Florida State (1/6/24) 1 (4x), last at Florida State (1/6/24)
MINUTES Season Career	30 vs. American (12/21/23) 30 vs. American (12/21/23)
FIELD GOAL Season Career	S MADE 3 vs. Coppin State (11/6/23) 3 vs. Coppin State (11/6/23)
FIELD GOAL Season Career	S ATTEMPTED 6 vs. Valparaiso (12/9/23) 6 vs. Valparaiso (12/9/23)
3-PT. FIELD Season Career	SOALS MADE 2 (2x), last vs. Wofford (11/19/23) 2 (2x), last vs. Wofford (11/19/23)
3-PT. FIELD Season Career	GOALS ATTEMPTED 6 vs. Valparaiso (12/9/23) 6 vs. Valparaiso (12/9/23)
FREE THRO Season Career	NS MADE 4 vs. Coppin State (11/6/23) 4 vs. Coppin State (11/6/23)
FREE THRO Season Career	NS ATTEMPTED 4 vs. Coppin State (11/6/23) 4 vs. Coppin State (11/6/23)
CAREER S	TATS

FRESHMAN Guard | 6-1 | 185 | Business Acworth, Georgia | Etowah

Wakes up at 4:50 a.m. almost every day ٠

Last name pronounced: WRECK-stine-er

- Sharpshooter who should flourish on the offensive side in Coach Young's system.
- A four-year letterwinner at Etowah where he was coached by Jason Dasinger
- All-state and team captain as a junior and senior. •
- Averaged 18 points, 5.3 rebounds, 5.1 assists and 2.8 steals per game as a senior, guiding Etowah to the GHSA Class 6A Final Four.
- GACA/GBCA 6A North Player of the Year.
- Reached 1,000 career points on Jan. 14, 2023.
- Consensus four-star recruit.
- Rated the 87th-best prospect in the 2023 class on 247Sports.
- Tabbed the second-best point guard in the state of Georgia and the 15th-best point guard nationally, according to 247Sports.
- Chose the Hokies over Gonzaga, Tennessee, Miami (Fla.), LSU, Xavier, Clemson and Notre Dame.
- Father, Scott, is a professional wrestler; goes by Scott Steiner and Big Poppa Pump.
- Brother, Brock, is a wide receiver for Jacksonville State.

2023-24 GAME-BY-GAME STATS

				Tota	al	3-Point	ers	Free t	nrows		Rebo	und	s							
Opponent	Date	GS	MIN	FG-FGA	РСТ	3FG-3FGA	PCT	FT-FTA	PCT	OFF	DEF	тот	AVG	PF	A	то	BLK	STL	PTS	AVG
Coppin St.	11/06/2023		11:24	3-4	.750	2-3	.667	4-4	1.000	1	1	2	2.0	0	3	0	0	1	12	12.0
vs South Carolina	11/10/2023		01:31	0-1	.000	0-1	.000	0-0	.000	0	0	0	1.0	0	0	0	0	0	0	6.0
Campbell	11/15/2023		14:10	0-1	.000	0-0	.000	0-0	.000	0	0	0	0.7	1	2	0	0	0	0	4.0
Wofford	11/19/2023		15:32	2-4	.500	2-4	.500	0-0	.000	0	1	1	0.8	0	2	0	0	0	6	4.5
vs Boise St.	11/23/2023		03:52	0-0	.000	0-0	.000	0-0	.000	0	1	1	0.8	0	0	0	0	0	0	3.6
vs lowa St.	11/24/2023		07:04	0-1	.000	0-1	.000	0-0	.000	0	0	0	0.7	1	1	0	0	0	0	3.0
vs Fla. Atlantic	11/26/2023		09:14	1-2	.500	1-1	1.000	0-1	.000	0	0	0	0.6	1	1	1	0	0	3	3.0
at Auburn	11/29/2023		12:18	1-2	.500	0-1	.000	0-0	.000	1	0	1	0.6	2	2	1	0	0	2	2.9
Louisville	12/03/2023		03:31	0-0	.000	0-0	.000	0-0	.000	0	0	0	0.6	0	1	0	0	0	0	2.6
Valparaiso	12/09/2023	*	27:57	1-6	.167	1-6	.167	2-2	1.000	0	1	1	0.6	1	3	3	0	1	5	2.8
Vermont	12/16/2023		23:39	2-4	.500	1-3	.333	0-0	.000	0	2	2	0.7	2	3	0	0	1	5	3.0
American	12/21/2023	*	30:22	1-4	.250	0-2	.000	0-1	.000	0	0	0	0.7	2	11	2	0	0	2	2.9
at Wake Forest	12/30/2023		20:34	2-3	.667	0-1	.000	0-0	.000	0	4	4	0.9	1	1	3	0	0	4	3.0
at Florida St.	01/06/2024		06:18	0-1	.000	0-1	.000	0-0	.000	0	0	0	0.9	1	0	1	0	1	0	2.8
Clemson	01/10/2024		05:27	1-2	.500	0-1	.000	0-0	.000	0	1	1	0.9	0	0	0	0	0	2	2.7
Miami (FL)	01/13/2024		03:56	0-0	.000	0-0	.000	0-0	.000	0	0	0	0.8	1	0	2	0	0	0	2.6
at Virginia	01/17/2024		07:13	0-1	.000	0-1	.000	0-0	.000	0	2	2	0.9	0	0	0	0	0	0	2.4
at NC State	01/20/2024		02:24	0-0	.000	0-0	.000	0-0	.000	0	1	1	0.9	0	0	4	0	0	0	2.3
Georgia Tech	01/27/2024		01:32	0-1	.000	0-1	.000	0-0	.000	0	0	0	0.8	0	0	0	0	0	0	2.2
at Notre Dame	02/10/2024		06:13	0-1	.000	0-1	.000	0-0	.000	0	0	0	0.8	0	0	0	0	0	0	2.1
Florida St.	02/13/2024		08:47	1-2	.500	1-2	.500	0-0	.000	0	0	0	0.8	3	2	1	0	0	3	2.1
at North Carolina	02/17/2024		02:00	0-1	.000	0-1	.000	0-0	.000	0	0	0	0.7	0	0	0	0	0	0	2.0
Totals		2	224:59	15-41	.366	8-31	.258	6-8	.750	2	14	16	0.7	16	32	18	0	4	44	2.0

Player Averages

Games Played	Minutes/ game	Points/ game	FG Pct	3FG Pct	FT Pct	Rebounds/ game	Assists/ game	Turnovers/ game	Assist/Turnover ratio	Steals/ game	Blocks/ game
22	10.2	2.0	36.6	25.8	75.0	0.7	1.5	0.8	1.8	0.2	0.0

PRODUCTION TRACKER

	This Season
Scored 10+ Points	1
Made Multiple 3FGs	2
Made 3+ 3FGs	-
Led Tech in 3FGM	1
Shot over 40% from 3	4
Played 10+ Minutes	8
Had Multiple Assists	8
Led Tech in Assists	5
Had Multiple Steals	-



CAREER STATS

SEASON	TEAM	GP-GS	MIN/AVG	FG-FGA	FG%	3FG-3FGA	3FG%	FT-FTA	FT%	OFF D	DEF	TOT AVG	PF-FO	Α	то	BLK S	5TL	PTS	AVG
2023-24	VT	22-2	225/10.2	15-41	.366	8-31	.258	6-8	.750	2	14	16 0.7	16-0	32	18	0	4	44	2.0
тоти	AL	22-2	225/10.2	15-41	.366	8-31	.258	6-8	.750	2	14	16 0.7	16-0	32	18	0	4	44	2.0

11 JOHN CAMDEN



SEASON	/CAREER BESTS	
POINTS Season Career	9 at Auburn (11/29/23) 9 at Auburn (11/29/23)	(
REBOUND: Season Career	6 at Auburn (11/29/23) 6 (2x), last at Auburn (11/29/23)	
ASSISTS Season Career	1 (2x), last vs. Georgia Tech (1/27/24) 3 vs. Syracuse (1/28/23)	
BLOCKS Season Career	- 1 (2x), last at Virginia (1/18/23)	F
STEALS Season Career	1 at Auburn (11/29/23) 1 at Auburn (11/29/23)	
MINUTES Season Career	15 at Auburn (11/29/23) 27 vs. Syracuse (1/28/23)	
FTELD GOA Season Career	L S MADE 2 at Auburn (11/29/23) 3 vs. Syracuse (1/28/23)	
FIELD GOA Season Career	LS ATTEMPTED 4 at Auburn (11/29/23) 8 vs. Syracuse (1/28/23)	
3-PT. FIEL Season Career	D GOALS MADE 2 at Auburn (11/29/23) 2 (2x), last at Auburn (11/29/23)	
3-PT. FIEL Season Career	D GOALS ATTEMPTED 3 (2x), last vs. Vermont (12/16/23) 5 vs. Syracuse (1/28/23)	F
FREE THRO Season Career	W\$ MADE 3 at Auburn (11/29/23) 3 (2x), last at Auburn (11/29/23)	
FREE THRO Season Career	XWS ATTEMPTED 5 at Auburn (11/29/23) 5 (2x), last at Auburn (11/29/23)	
	STATE	1 1

CAREER STATS

R-SOPHOMORE Forward | 6-8 | 220 | Business Management Downingtown, Pennsylvania | Memphis

- Will be a versatile wing for Coach Young, who can play the 3 and the 4.
- Transferred from Memphis; battled a right foot injury most of freshman season.
- Chose the Hokies over LSU during the transfer process.
- Played senior season at Brewster Academy in Wolfeboro, N.H.
- Was rated a four-star recruit and the 90th-ranked player in the nation by Rivals.
- Averaged 15.8 points per game as a junior at Archbishop Carroll (Pa.) in 2019-20.
- Father, Tex, graduated from Virginia Tech in 1993.
- Sisters, Meg and Heather, played lacrosse at Ohio State and Drexel, respectively.
- Other older sister, Anna, plays basketball at Richmond.

2023-24 GAME-BY-GAME STATS

				Tot	al	3-Point	ers	Free th	nrows	1	Rebo	unds	5							
Opponent	Date	GS	MIN	FG-FGA	РСТ	3FG-3FGA	PCT	FT-FTA	PCT	OFF	DEF	тот	AVG	PF	A	то	BLK	STL	PTS	AVG
Coppin St.	11/06/2023		05:36	1-2	.500	1-1	1.000	0-0	.000	0	2	2	2.0	0	0	1	0	0	3	3.0
Wofford	11/19/2023		03:13	1-2	.500	1-2	.500	0-0	.000	0	1	1	1.5	0	0	0	0	0	3	3.0
vs Fla. Atlantic	11/26/2023		04:29	1-2	.500	1-1	1.000	0-0	.000	0	0	0	1.0	0	0	1	0	0	3	3.0
at Auburn	11/29/2023		15:01	2-4	.500	2-3	.667	3-5	.600	2	4	6	2.3	2	1	1	0	1	9	4.5
Valparaiso	12/09/2023		02:32	0-2	.000	0-1	.000	0-0	.000	2	0	2	2.2	1	0	0	0	0	0	3.6
Vermont	12/16/2023		13:51	1-3	.333	1-3	.333	0-0	.000	0	2	2	2.2	0	0	1	0	0	3	3.5
American	12/21/2023		05:34	0-1	.000	0-1	.000	0-0	.000	0	0	0	1.9	0	0	1	0	0	0	3.0
Georgia Tech	01/27/2024		01:11	1-1	1.000	1-1	1.000	0-0	.000	0	1	1	1.8	0	1	0	0	0	3	3.0
Florida St.	02/13/2024		03:56	0-1	.000	0-1	.000	2-2	1.000	0	0	0	1.6	2	0	1	0	0	2	2.9
Totals		0	55:23	7-18	.389	7-14	.500	5-7	.714	4	10	14	1.6	5	2	6	0	1	26	2.9

Player Averages

Games Played	Minutes/ game	Points/ game	FG Pct	3FG Pct	FT Pct	Rebounds/ game	Assists/ game	Turnovers/ game	Assist/Turnover ratio	Steals/ game	Blocks/ game
9	6.2	2.9	38.9	50.0	71.4	1.6	0.2	0.7	0.3	0.1	0.0

PRODUCTION TRACKER

	This Season	Career
Scored 5+ Points	1	4
Scored 10+ Points	-	-
Made Multiple 3FGs	1	2
Made 3+ 3FGs	-	-
Led Tech in 3FGM	1	1
Shot over 40% from 3	5	8
Played 5+ Minutes	4	16
Had Multiple Assists	-	1
Had Multiple Steals	-	-



1

.

SEASON	TEAM	GP-GS	MIN/AVG	FG-FGA	FG%	3FG-3FGA	3FG%	FT-FTA	FT%	OFF	DEF	тот	AVG	PF-FO	Α	то	BLK	STL	PTS	AVG
2021-22	Mem	1-0	2/1.7	0-0	.000	0-0	.000	0-0	.000	0	1	1	1.0	0-0	0	0	0	0	0	0.0
2022-23	VT	23-0	183/8.0	9-36	.250	6-26	.231	5-9	.556	6	16	22	1.0	17-0	4	2	2	0	29	1.3
2023-24	VT	9-0	55/6.2	7-18	.389	7-14	.500	5-7	.714	4	10	14	1.6	5-0	2	6	0	1	26	2.9
TOTAL FO	DR VT	32-0	239/7.5	16-54	.296	13-40	.325	10-16	.625	10	26	36	1.1	22-0	6	8	2	1	55	1.7
TOTA	L	33-0	240/7.3	16-54	.296	13-40	.325	10-16	.625	10	27	37	1.1	22-0	6	8	2	1	55	1.7

13 JAYDON YOUNG



SEASON	CAREER BESTS
POINTS Season Career	9 at Auburn (11/29/23) 9 at Auburn (11/29/23)
REBOUNDS Season Career	3 vs. Valparaiso (12/9/23) 3 vs. Valparaiso (12/9/23)
Assists Season Career	5 vs. Coppin State (11/6/23) 5 vs. Coppin State (11/6/23)
BLOCKS Season Career	:
STEALS Season Career	2 vs. Coppin State (11/6/23) 2 vs. Coppin State (11/6/23)
MINUTES Season Career	24 at Auburn (11/29/23) 24 at Auburn (11/29/23)
FIELD GOA Season Career	L S MADE 3 at Auburn (11/29/23) 3 at Auburn (11/29/23)
FIELD GOA Season Career	L S ATTEMPTED 6 at Auburn (11/29/23) 6 at Auburn (11/29/23)
3-PT. FIELI Season Career) GOALS MADE 3 at Auburn (11/29/23) 3 at Auburn (11/29/23)
3-PT. FIELI Season Career	1 GOALS ATTEMPTED 4 at Auburn (11/29/23) 4 at Auburn (11/29/23)
FREE THRO Season Career	WS MADE 2 (2x), last at UNC (2/17/24) 2 (2x), last at UNC (2/17/24)
FREE THRO Season Career	WS ATTEMPTED 2 (2x), last at UNC (2/17/24) 2 (2x), last at UNC (2/17/24)

FRESHMAN Guard | 6-4 | 205 | Sports Media and Analytics Goldsboro, North Carolina | Greensboro Day

- A four-year letterwinner at Greensboro Day under the winningest coach in North Carolina basketball history, Freddy Johnson.
- Three-time all-state, four-time all-conference and three-time conference player of the year.
- Eclipsed 2,000 career points in November 2022.
- Guided Greensboro Day to its 12th NCISAA state title as a senior.
- Four-star recruit according to ESPN.
- Rated the eighth-best player in the state of North Carolina, according to 247Sports.
- Chose the Hokies over Clemson, Virginia, Pitt, NC State and North Carolina A&T.
- Father, Victor, played college basketball at Mount Olive, advancing to the Elite 8 in 2005; played
 professionally overseas as well.

2023-24 GAME-BY-GAME STATS

				Tota	al	3-Point	ers	Free t	hrows	1	Rebo	unds	5							
Opponent	Date	GS	MIN	FG-FGA	РСТ	3FG-3FGA	РСТ	FT-FTA	PCT	OFF	DEF	тот	AVG	PF	A	то	BLK	STL	PTS	AVG
Coppin St.	11/06/2023		13:39	2-4	.500	2-3	.667	2-2	1.000	0	2	2	2.0	0	5	1	0	2	8	8.0
Campbell	11/15/2023		12:15	0-4	.000	0-2	.000	0-0	.000	0	0	0	1.0	0	1	0	0	0	0	4.0
Wofford	11/19/2023		03:57	0-1	.000	0-1	.000	0-0	.000	0	1	1	1.0	1	1	0	0	0	0	2.7
vs Boise St.	11/23/2023		03:09	0-0	.000	0-0	.000	0-0	.000	0	0	0	0.8	0	0	0	0	0	0	2.0
vs Fla. Atlantic	11/26/2023		05:32	0-1	.000	0-1	.000	0-0	.000	0	0	0	0.6	1	1	1	0	0	0	1.6
at Auburn	11/29/2023		24:22	3-6	.500	3-4	.750	0-0	.000	0	1	1	0.7	1	1	1	0	1	9	2.8
Louisville	12/03/2023		03:06	0-0	.000	0-0	.000	0-0	.000	0	0	0	0.6	0	0	0	0	0	0	2.4
Valparaiso	12/09/2023		11:17	0-2	.000	0-1	.000	0-0	.000	0	3	3	0.9	1	0	1	0	1	0	2.1
Vermont	12/16/2023		18:44	2-4	.500	2-3	.667	0-0	.000	0	1	1	0.9	0	1	0	0	0	6	2.6
American	12/21/2023		05:08	0-1	.000	0-1	.000	0-0	.000	0	0	0	0.8	0	1	0	0	0	0	2.3
at Wake Forest	12/30/2023		03:40	0-0	.000	0-0	.000	0-0	.000	0	1	1	0.8	0	1	0	0	0	0	2.1
Clemson	01/10/2024		05:30	0-0	.000	0-0	.000	0-0	.000	0	1	1	0.8	0	0	0	0	0	0	1.9
Miami (FL)	01/13/2024		06:27	0-2	.000	0-2	.000	0-0	.000	0	0	0	0.8	0	0	1	0	0	0	1.8
Georgia Tech	01/27/2024		01:32	0-0	.000	0-0	.000	0-0	.000	0	1	1	0.8	1	1	0	0	0	0	1.6
at Miami (FL)	02/03/2024		01:58	0-0	.000	0-0	.000	0-0	.000	0	0	0	0.7	0	0	0	0	0	0	1.5
at Notre Dame	02/10/2024		02:08	0-0	.000	0-0	.000	0-0	.000	0	0	0	0.7	0	0	0	0	0	0	1.4
Florida St.	02/13/2024		11:43	1-2	.500	1-2	.500	0-0	.000	0	1	1	0.7	1	0	0	0	0	3	1.5
at North Carolina	02/17/2024		11:21	0-2	.000	0-2	.000	2-2	1.000	1	1	2	0.8	1	0	0	0	0	2	1.6
Totals		0	145:27	8-29	.276	8-22	.364	4-4	1.000	1	13	14	0.8	7	13	5	0	4	28	1.6

Player Averages

i layer P	relages										
Games Played	Minutes/ game	Points/ game	FG Pct	3FG Pct	FT Pct	Rebounds/ game	Assists/ game	Turnovers/ game	Assist/Turnover ratio	Steals/ game	Blocks/ game
18	8.1	1.6	27.6	36.4	100.0	0.8	0.7	0.3	2.6	0.2	0.0

PRODUCTION TRACKER

	This Season
Scored 10+ Points	-
Made Multiple 3FGs	3
Made 3+ 3FGs	1
Led Tech in 3FGM	2
Shot over 40% from 3	4
Played 10+ Minutes	7
Had Multiple Assists	1
Led Tech in Assists	1
Had Multiple Steals	1



CAREER STATS

SEASON TE	EAM	GP-GS	MIN/AVG	FG-FGA	FG%	3FG-3FGA	A 3FG%	FT-FTA	FT%	OFF DEF	тот	AVG	PF-FO	Α	то	BLK S	STL	PTS	AVG
2023-24	VT	18-0	145/8.1	8-29	.276	8-22	.364	4-4	1.000	1 13	14	0.8	7-0	13	5	0	4	28	1.6
TOTAL		18-0	145/8.1	8-29	.276	8-22	.364	4-4	1.000	1 13	14	0.8	7-0	13	5	0	4	28	1.6

15 LYNN KIDD



SEASON/CAREER BESTS

POINTS Season	31 vs. American (12/21/23)
Career	31 vs. American (12/21/23)
REBOUNDS Season Career	15 (2x), last vs. Florida St. (2/13/24) 15 (2x), last vs. Florida St. (2/13/24)
Assists Season Career	3 (4x), last at NC State (1/20/24) 3 (5x), last at NC State (1/20/24)
BLOCKS Season Career	2 (2x), last vs. Clemson (1/10/24) 2 (6x), last vs. Clemson (1/10/24)
steals Season Career	2 (4x), last vs. Boston College (1/23/24) 2 (5x), last vs. Boston College (1/23/24)
MINUTES Season Career	29 (2x), last at Wake Forest (12/30/23) 29 (2x), last at Wake Forest (12/30/23)
FIELD GOAL Season Career	S MADE 14 vs. American (12/21/23) 14 vs. American (12/21/23)
FIELD GOAL Season Career	\$ ATTEMPTED 15 (2x), last at Wake Forest (12/30/23) 15 (2x), last at Wake Forest (12/30/23)
3-PT. FIELD Season Career	GOALS MADE - -

3-PT. FIELD GOALS ATTEMPTED

Season Career

EDEE TUDOWE MARE

.....

Season	9 vs. Vermont (12/16/23)	
Career	9 vs. Vermont (12/16/23)	

FREE THROWS ATTEMPTED

Season	11 vs. Vermont (12/16/23)
Career	11 vs. Vermont (12/16/23)

CAREER STATS

ENIOR Center	6-10	235	Sociology
ainesville, Flor	rida C	lems	on

- Has had two terrific summers of offseason development. •
 - Rebounding continues to be a point of emphasis for him. •
- Played in seven games, totaling eight points in 33 minutes of action as a freshman at Clemson.
- Reclassified from the 2021 recruiting class to 2020.
- No. 77 overall prospect on ESPN's Top-100 list of high school juniors; four-star recruit.
- Chose Clemson over Virginia Tech, Miami, Wake Forest, Auburn and Florida during his initial recruitment.

2023-24 GAME-BY-GAME STATS

				Total 3-Pointers I			Free throws Rebounds													
Opponent	Date	GS	MIN	FG-FGA	РСТ	3FG-3FGA	РСТ	FT-FTA	PCT	OFF	DEF	тот	AVG	PF	Α	то	BLK	STL	PTS	AVG
Coppin St.	11/06/2023	*	22:53	6-6	1.000	0-0	.000	2-5	.400	3	8	11	11.0	1	0	3	1	0	14	14.0
vs South Carolina	11/10/2023	*	26:28	5-7	.714	0-0	.000	2-2	1.000	1	5	6	8.5	2	2	2	0	2	12	13.0
Campbell	11/15/2023	*	24:48	9-12	.750	0-0	.000	6-7	.857	5	10	15	10.7	2	1	2	0	0	24	16.7
Wofford	11/19/2023	*	20:55	6-8	.750	0-0	.000	8-8	1.000	2	5	7	9.8	1	3	0	1	0	20	17.5
vs Boise St.	11/23/2023	*	28:52	6-8	.750	0-0	.000	7-7	1.000	1	5	6	9.0	2	1	1	0	1	19	17.8
vs Iowa St.	11/24/2023	*	28:32	5-6	.833	0-0	.000	3-3	1.000	1	3	4	8.2	2	2	3	0	1	13	17.0
vs Fla. Atlantic	11/26/2023	*	23:02	4-8	.500	0-0	.000	1-2	.500	1	6	7	8.0	1	0	2	0	0	9	15.9
at Auburn	11/29/2023	*	29:17	2-6	.333	0-0	.000	2-2	1.000	2	5	7	7.9	1	1	2	1	2	6	14.6
Louisville	12/03/2023	*	24:39	8-13	.615	0-0	.000	3-4	.750	0	4	4	7.4	4	1	1	0	0	19	15.1
Valparaiso	12/09/2023	*	22:05	4-7	.571	0-0	.000	6-6	1.000	1	5	6	7.3	0	1	1	0	0	14	15.0
Vermont	12/16/2023	*	23:35	4-7	.571	0-0	.000	9-11	.818	4	7	11	7.6	1	1	3	0	1	17	15.2
American	12/21/2023	*	23:58	14-15	.933	0-0	.000	3-3	1.000	2	9	11	7.9	1	1	0	2	0	31	16.5
at Wake Forest	12/30/2023	*	29:20	7-15	.467	0-0	.000	0-0	.000	1	4	5	7.7	3	3	3	0	0	14	16.3
at Florida St.	01/06/2024	*	25:17	1-5	.200	0-0	.000	0-0	.000	3	5	8	7.7	4	3	3	1	0	2	15.3
Clemson	01/10/2024	*	23:23	3-6	.500	0-0	.000	0-0	.000	0	2	2	7.3	2	1	0	2	1	6	14.7
Miami (FL)	01/13/2024	*	24:30	8-8	1.000	0-0	.000	0-0	.000	1	3	4	7.1	4	2	0	0	1	16	14.8
at Virginia	01/17/2024	*	16:13	1-3	.333	0-0	.000	0-0	.000	0	2	2	6.8	0	2	1	0	0	2	14.0
at NC State	01/20/2024	*	23:57	6-8	.750	0-0	.000	2-2	1.000	0	6	6	6.8	1	3	1	0	2	14	14.0
Boston College	01/23/2024	*	24:59	4-9	.444	0-0	.000	2-2	1.000	0	5	5	6.7	2	0	1	1	2	10	13.8
Georgia Tech	01/27/2024	*	15:32	7-9	.778	0-0	.000	4-4	1.000	3	1	4	6.6	4	1	1	0	0	18	14.0
Duke	01/29/2024	*	22:50	5-9	.556	0-0	.000	2-2	1.000	0	4	4	6.4	2	1	0	1	0	12	13.9
at Miami (FL)	02/03/2024	*	23:36	3-5	.600	0-0	.000	0-0	.000	1	10	11	6.6	3	1	2	1	1	6	13.5
at Notre Dame	02/10/2024	*	15:32	1-3	.333	0-0	.000	0-0	.000	1	0	1	6.4	3	0	0	0	0	2	13.0
Florida St.	02/13/2024	*	28:40	4-9	.444	0-0	.000	4-6	.667	6	9	15	6.8	0	1	1	0	0	12	13.0
at North Carolina	02/17/2024	*	15:21	5-7	.714	0-0	.000	1-1	1.000	1	1	2	6.6	4	0	0	0	0	11	12.9
Totals		25	588:13	128-199	.643	0-0	.000	67-77	.870	40	124	164	6.6	50	32	33	11	14	323	12.9

Player Averages

Games Played	Minutes/ game	Points/ game	FG Pct	3FG Pct	FT Pct	Rebounds/ game	Assists/ game	Turnovers/ game	Assist/Turnover ratio	Steals/ game	Blocks/ game
25	23.5	12.9	64.3	0.0	87.0	6.6	1.3	1.3	1.0	0.6	0.4

	This Season	Career
Scored 10+ Points	18	22
Scored 20+ Points	3	3
Had 10+ Rebounds	6	7
Had Multiple Blocks	2	6
Led Tech in Blocks	7	13
Had Multiple Steals	4	5
Shot over 50% from the floor	18	47
Shot 5+ Free Throws	7	9
Had Multiple Dunks	12	16



SEASON	TEAM	GP-GS	MIN/AVG	FG-FGA	FG%	3FG-3FGA	3FG%	FT-FTA	FT%	OFF	DEF	тот	AVG	PF-FO	Α	то	BLK	STL	PTS	AVG
2020-21	CU	7-0	32/4.6	2-6	.333	0-0	.000	4-4	1.000	4	3	7	1.0	6-0	1	2	2	0	8	1.1
2021-22	VT	10-0	25/2.5	3-8	.375	0-0	.000	1-1	1.000	6	5	11	1.1	0-0	0	3	2	0	7	0.7
2022-23	VT	34-5	429/12.6	77-116	.664	0-0	.000	17-29	.586	34	82	116	3.4	53-0	21	21	15	9	171	5.0
2023-24	VT	25-25	588/23.5	128-199	.643	0-0	.000	67-77	.870	40	124	164	6.6	50-0	32	33	11	14	323	12.9
TOTAL F	OR VT	69-30	1042/15.1	208-323	.644	0-0	.000	85-107	.794	80	211	291	4.2	103-0	53	57	28	23	501	7.3
тот	AL	76-30	1074/14.1	210-329	.638	0-0	.000	89-111	.802	84	214	298	3.9	109-0	54	59	30	23	509	6.7

23 TYLER NICKEL



SEASUN/	CAREER BESTS
POINTS Season Career	24 vs. Clemson (1/10/24) 24 vs. Clemson (1/10/24)
REBOUNDS Season Career	7 vs. Coppin State (11/6/23) 3 vs. The Citadel (12/13/22)
Assists Season Career	4 vs. Miami (1/13/24) 4 vs. Miami (1/13/24)
BLOCKS Season Career	3 at UNC (2/17/24) 3 at UNC (2/17/24)
STEALS Season Career	2 (3x), last vs. Florida St. (2/13/24) 2 (4x), last vs. Florida St. (2/13/24)
MINUTES Season Career	37 vs. Miami (1/13/24) 37 vs. Miami (1/13/24)
FIELD GOA Season Career	S MADE 8 vs. Clemson (1/10/24) 8 vs. Clemson (1/10/24)
FIELD GOA Season Career	S ATTEMPTED 11 vs. Clemson (1/10/24) 11 vs. Clemson (1/10/24)
3-PT. FIELD Season Career	5 vs. Clemson (1/10/24) 5 vs. Clemson (1/10/24) 5 vs. Clemson (1/10/24)
3-PT. FIELD Season Career	8 GOALS ATTEMPTED 8 vs. Miami (1/13/24) 8 (2x), last vs. Miami (1/13/24)
FREE THRO Season Career	WS MADE 6 at Wake Forest (12/30/23) 6 at Wake Forest (12/30/23)
FREE THRO Season Career	WS ATTEMPTED 7 (2x), last at Wake Forest (12/30/23) 7 (2x), last at Wake Forest (12/30/23)

SOPHOMORE Guard | 6-7 | 220 | Sociology Harrisonburg, Virginia | North Carolina

- Every time he shoots the ball, Coach Young believes it's going in.
- Has a sneaky good pull-up jumper.

٠

- Averaged 2.1 points in 25 games for North Carolina in 2022-23.
- Scored a season-high 16 points (all in the second half), the most off the bench by a Tar Heel on the season, vs. The Citadel; was 5 for 10 from the floor, including 3 for 8 3FGs vs. the Bulldogs.
- Virginia High School League's all-time leading scorer with 2,909 points in 102 games.
- Virginia Player of the Year in 2022.
- Is the first player from East Rockingham High School to play at a Division I school.
- Four-star prospect in the class of 2022 and ranked third in Virginia; picked UNC over Tech in his initial recruitment.
- Son of Eric and Jacki Nickel; both played basketball in college.

2023-24 GAME-BY-GAME STATS

				Tota	al	3-Point	ers	Free t	hrows	F	Rebo	unds	5							
Opponent	Date	GS	MIN	FG-FGA	РСТ	3FG-3FGA	РСТ	FT-FTA	РСТ	OFF	DEF	тот	AVG	PF	Α	то	BLK	STL	PTS	AVG
Coppin St.	11/06/2023		20:06	4-9	.444	2-6	.333	2-2	1.000	3	4	7	7.0	1	1	0	1	0	12	12.0
vs South Carolina	11/10/2023		22:09	0-3	.000	0-2	.000	2-2	1.000	0	0	0	3.5	0	1	0	0	0	2	7.0
Wofford	11/19/2023		22:19	3-3	1.000	3-3	1.000	5-7	.714	1	0	1	2.7	2	2	0	0	2	14	9.3
vs Boise St.	11/23/2023		31:41	5-10	.500	1-4	.250	3-5	.600	1	3	4	3.0	0	2	1	1	1	14	10.5
vs Iowa St.	11/24/2023		27:10	3-7	.429	3-6	.500	1-2	.500	2	1	3	3.0	1	1	2	0	0	10	10.4
vs Fla. Atlantic	11/26/2023		24:24	1-2	.500	0-1	.000	0-0	.000	0	1	1	2.7	1	1	0	0	0	2	9.0
at Auburn	11/29/2023	*	19:29	0-5	.000	0-3	.000	0-0	.000	1	0	1	2.4	3	0	3	0	0	0	7.7
Louisville	12/03/2023	*	24:48	1-6	.167	1-6	.167	0-0	.000	0	2	2	2.4	2	2	0	1	1	3	7.1
Valparaiso	12/09/2023	*	25:43	4-7	.571	4-7	.571	0-0	.000	0	2	2	2.3	1	3	0	0	1	12	7.7
Vermont	12/16/2023	*	29:41	4-9	.444	2-7	.286	3-3	1.000	0	2	2	2.3	2	2	1	0	0	13	8.2
American	12/21/2023	*	29:03	2-7	.286	1-4	.250	0-0	.000	0	0	0	2.1	2	0	1	0	0	5	7.9
at Wake Forest	12/30/2023		28:31	2-4	.500	1-2	.500	6-7	.857	0	2	2	2.1	1	1	0	0	1	11	8.2
at Florida St.	01/06/2024	*	20:14	2-4	.500	1-2	.500	4-5	.800	1	0	1	2.0	1	1	2	0	0	9	8.2
Clemson	01/10/2024		27:59	8-11	.727	5-7	.714	3-4	.750	0	4	4	2.1	1	1	1	1	1	24	9.4
Miami (FL)	01/13/2024	*	37:17	2-10	.200	2-8	.250	0-0	.000	0	1	1	2.1	2	4	2	0	1	6	9.1
at Virginia	01/17/2024		23:57	2-8	.250	2-7	.286	2-2	1.000	0	4	4	2.2	0	1	3	0	0	8	9.1
at NC State	01/20/2024		21:12	4-6	.667	3-5	.600	1-1	1.000	0	0	0	2.1	2	0	0	0	0	12	9.2
Boston College	01/23/2024		20:08	2-4	.500	1-2	.500	0-0	.000	0	0	0	1.9	1	3	0	0	0	5	9.0
Georgia Tech	01/27/2024		22:07	4-7	.571	3-6	.500	0-0	.000	1	2	3	2.0	2	3	0	1	0	11	9.1
Duke	01/29/2024		16:33	0-1	.000	0-1	.000	0-0	.000	0	2	2	2.0	0	1	0	0	1	0	8.7
at Miami (FL)	02/03/2024		23:16	4-8	.500	2-4	.500	0-0	.000	1	1	2	2.0	4	0	1	0	2	10	8.7
at Notre Dame	02/10/2024		20:46	3-5	.600	2-4	.500	1-1	1.000	0	1	1	2.0	2	1	0	0	0	9	8.7
Florida St.	02/13/2024		29:12	6-9	.667	3-4	.750	0-0	.000	1	2	3	2.0	2	0	1	0	2	15	9.0
at North Carolina	02/17/2024		27:40	5-8	.625	4-6	.667	0-0	.000	0	1	1	2.0	1	1	1	3	1	14	9.2
Totals		7	595:24	71-153	.464	46-107	.430	33-41	.805	12	35	47	2.0	34	32	19	8	14	221	9.2

Player Averages

Games Minutes/ Points/ co.p., 3FG cr.p., Rebounds/ Assists/ Turnovers/ Assist/Tur		
Played game game FG Pct Pct FT Pct game game game ratio		Blocks/ game
24 24.8 9.2 46.4 43.0 80.5 2.0 1.3 0.8	1.7 0.6	0.3

PRODUCTION TRACKER

	This Season	Career
Scored 10+ Points	12	13
Led Tech in Scoring	-	-
Made Multiple 3FGs	14	15
Made 3+ 3FGs	8	9
Led Tech in 3FGM	5	5
Shot over 40% from 3	13	16
Had Multiple Assists	8	9
Had Multiple Blocks	1	1
Had Multiple Steals	3	4



CAREER STATS

SEASON	TEAM	GP-GS	MIN/AVG	FG-FGA	FG%	3FG-3FGA	3FG%	FT-FTA	FT%	OFF	DEF	тот	AVG	PF-FO	Α	то	BLK	STL	PTS	AVG
2022-23	UNC	25-0	150/6.0	15-40	.375	6-27	.222	16-19	.842	9	7	16	0.6	10-0	7	3	3	3	52	2.1
2023-24	VT	24-7	595/24.8	71-153	.464	46-107	.430	33-41	.805	12	35	47	2.0	34-0	32	19	8	14	221	9.2
TOTAL F	OR VT	24-7	595/24.8	71-153	.464	46-107	.430	33-41	.805	12	35	47	2.0	34-0	32	19	8	14	221	9.2
TOTA	۱L	49-7	746/15.2	86-193	.446	52-134	.388	49-60	.817	21	42	63	1.3	44-0	39	22	11	17	273	5.6

31 ROBBIE BERAN



POINTS Season Career	14 vs. Georgia Tech (1/27/24) 20 (2x), last vs. Prairie View (12/11/22)
REBOUNDS Season Career	13 at Notre Dame (2/10/24) 13 at Notre Dame (2/10/24)
Assists Season Career	3 (3x), last at Miami (2/3/24) 4 (3x), last vs. Illinois (1/7/21)
BLOCKS Season Career	3 vs. Wofford (11/19/23) 3 (4x), last vs. Wofford (11/19/23)
STEALS Season Career	2 (5x), last at NC State (1/20/24) 5 vs. Eastern Illinois (11/9/21)
MINUTES Season Career	34 vs. Boston College (1/23/24) 38 vs. Maryland (1/12/22)
FIELD GOAI Season Career	.s MADE 4 (3x), last at Miami (2/3/24) 6 (5x), last vs. Prairie View (12/11/22)
FIELD GOAI Season Career	S ATTEMPTED 7 (5x), last vs. Duke (1/29/24) 14 at Illinois (1/18/20)
3-PT. FIELD Season Career	GOALS MADE 2 (5x), last at Virginia (1/17/24) 4 vs. Prairie View (12/11/22)
3-PT. FIELD Season Career	GOALS ATTEMPTED 5 (2x), last vs. Duke (1/29/24) 11 vs. Indiana (2/15/23)
FREE THRO Season Career	WS MADE 5 vs. Georgia Tech (1/27/24) 10 vs. Chicago State (11/7/22)
FREE THRO	WS ATTEMPTED 6 vs. Georgia Tech (1/27/24)

Career	10 vs. Chicago State (11/7/22)
FREE THRO Season Career	6 vs. Georgia Tech (1/27/24) 11 vs. Chicago State (1/7/22)

CAREER STATS

GRADUATE STUDENT Forward | 6-9 | 215 | Agricultural and Life Sciences Richmond, Virginia | Northwestern

- Stretch four that will greatly impact winning with the Hokies. Last name pronounced: bear-IN •
- Strong defender and vocal leader.
- Has learned over the course of his career how to win and close out games.
- Veteran player who has competed in over 100 career games.
- Led Northwestern to its second-ever NCAA tournament appearance in 2023.
 - Owner of two dogs: Smokey (chihuahua) and Stella (Labrador retriever/mutt mix); girlfriend owns Ivy (golden retriever), so three dogs total in their household.
- Sister, Annemarie, attends VCOM in Blacksburg.
- Earned undergraduate degree in learning and organization change in 2022 from Northwestern.
- Close to finishing first master's degree in sports administration from Northwestern.
- Pursuing a master's degree in applied animal behavior and welfare.

2023-24 GAME-BY-GAME STATS

				Tot	al	3-Point	ers	Free th	nrows		Rebo	und	5							
Opponent	Date	GS	MIN	FG-FGA	PCT	3FG-3FGA	РСТ	FT-FTA	PCT	OFF	DEF	тот	AVG	PF	A	то	BLK	STL	PTS	AVG
Coppin St.	11/06/2023	*	14:47	1-4	.250	0-2	.000	0-0	.000	1	1	2	2.0	4	0	3	1	0	2	2.0
vs South Carolina	11/10/2023	*	17:11	3-5	.600	1-3	.333	0-0	.000	1	0	1	1.5	0	1	0	1	0	7	4.5
Campbell	11/15/2023	*	27:49	2-5	.400	0-2	.000	2-2	1.000	0	3	3	2.0	1	1	0	2	2	6	5.0
Wofford	11/19/2023	*	23:25	1-3	.333	0-1	.000	1-2	.500	0	4	4	2.5	4	1	3	3	1	3	4.5
vs Boise St.	11/23/2023	*	28:22	1-3	.333	0-0	.000	2-2	1.000	0	3	3	2.6	4	1	1	2	1	4	4.4
vs Iowa St.	11/24/2023	*	15:54	1-4	.250	0-2	.000	2-2	1.000	1	1	2	2.5	4	0	0	0	0	4	4.3
vs Fla. Atlantic	11/26/2023	*	17:01	0-2	.000	0-0	.000	0-0	.000	1	1	2	2.4	0	1	0	0	2	0	3.7
at Auburn	11/29/2023	*	10:48	0-1	.000	0-1	.000	2-2	1.000	0	2	2	2.4	5	0	1	1	0	2	3.5
Louisville	12/03/2023	*	12:47	1-7	.143	0-4	.000	0-0	.000	0	1	1	2.2	0	0	0	1	0	2	3.3
Valparaiso	12/09/2023		21:13	3-6	.500	2-4	.500	1-2	.500	1	3	4	2.4	1	3	3	1	0	9	3.9
Vermont	12/16/2023		18:43	1-4	.250	1-3	.333	0-0	.000	1	6	7	2.8	2	2	1	1	2	3	3.8
American	12/21/2023		20:37	3-3	1.000	1-1	1.000	0-0	.000	1	3	4	2.9	2	2	0	1	2	7	4.1
at Wake Forest	12/30/2023		16:42	3-6	.500	2-4	.500	0-0	.000	0	2	2	2.8	4	2	2	2	0	8	4.4
at Florida St.	01/06/2024		25:14	1-3	.333	0-2	.000	0-0	.000	0	3	3	2.9	4	0	2	1	0	2	4.2
Clemson	01/10/2024	*	18:06	3-4	.750	2-3	.667	0-0	.000	2	6	8	3.2	2	0	2	0	0	8	4.5
Miami (FL)	01/13/2024	*	24:58	3-7	.429	2-5	.400	0-0	.000	2	3	5	3.3	5	0	1	0	1	8	4.7
at Virginia	01/17/2024	*	18:39	4-7	.571	2-4	.500	0-0	.000	0	6	6	3.5	4	0	2	1	0	10	5.0
at NC State	01/20/2024	*	24:44	3-4	.750	1-1	1.000	4-4	1.000	0	3	3	3.4	3	0	1	1	2	11	5.3
Boston College	01/23/2024	*	34:28	3-5	.600	1-2	.500	2-2	1.000	1	1	2	3.4	3	2	1	0	1	9	5.5
Georgia Tech	01/27/2024	*	26:27	4-7	.571	1-3	.333	5-6	.833	1	8	9	3.7	3	2	1	0	0	14	6.0
Duke	01/29/2024	*	31:34	3-7	.429	1-5	.200	0-0	.000	0	2	2	3.6	3	3	0	1	1	7	6.0
at Miami (FL)	02/03/2024	*	29:33	4-5	.800	1-2	.500	1-2	.500	2	1	3	3.5	2	3	0	1	0	10	6.2
at Notre Dame	02/10/2024	*	32:21	3-6	.500	1-2	.500	1-2	.500	1	12	13	4.0	4	1	1	0	0	8	6.3
Florida St.	02/13/2024	*	13:53	1-4	.250	0-2	.000	0-0	.000	1	3	4	4.0	4	0	0	1	0	2	6.1
at North Carolina	02/17/2024	*	17:04	0-2	.000	0-1	.000	0-0	.000	0	1	1	3.8	4	1	0	0	1	0	5.8
Totals		20	542:20	52-114	.456	19-59	.322	23-28	.821	17	79	96	3.8	72	26	25	22	16	146	5.8

Player Averages

Games Played	Minutes/ game	Points/ game	FG Pct	3FG Pct	FT Pct	Rebounds/ game	Assists/ game	Turnovers/ game	Assist/Turnover ratio	Steals/ game	Blocks/ game
25	21.7	5.8	45.6	32.2	82.1	3.8	1.0	1.0	1.0	0.6	0.9

PRODUCTION TRACKER

	This Season	Career
Scored 10+ Points	4	28
Scored 20+ Points	-	2
Led Tech in Scoring	-	-
Had 10+ Rebounds	1	4
Led Tech in Rebounding	4	4
Had a Double-Double	-	2
Shot over 50% from the floor	11	40
Made 3+ 3FGs	-	7
Shot 5+ Free Throws	1	3



SEASON	TEAM	GP-GS	MIN/AVG	FG-FGA	FG%	3FG-3FGA	3FG%	FT-FTA	FT%	OFF	DEF	тот	AVG	PF-FO	Α	то	BLK	STL	PTS	AVG
2019-20	NU	31-18	590/19.0	55-141	.390	20-50	.400	26-40	.650	26	78	104	3.4	73-3	19	26	17	5	156	5.0
2020-21	NU	24-18	485/20.2	48-108	.444	20-57	.351	20-30	.667	10	55	65	2.7	62-3	26	15	10	7	136	5.7
2021-22	NU	31-30	677/21.8	73-156	.468	30-82	.366	21-28	.750	29	103	132	4.3	75-5	20	21	23	21	197	6.4
2022-23	NU	34-34	875/25.7	80-217	.369	39-113	.345	56-66	.848	39	114	153	4.5	69-0	21	21	24	18	255	7.5
2023-24	VT	25-20	542/21.7	52-114	.456	19-59	.322	23-28	.821	17	79	96	3.8	72-2	26	25	22	16	146	5.8
TOTAL FO	OR VT	25-20	542/21.7	52-114	.456	19-59	.322	23-28	.821	17	79	96	3.8	72-2	26	25	22	16	146	5.8
TOTA	AL	145-120	3169/21.9	308-736	.418	128-361	.355	146-192	.760	121	429	550	3.8	351-13	112	108	96	67	890	6.1

2023-24 VIRGINIA TECH MEN'S BASKETBALL / HOKIESPORTS.COM / @HOKIESMBB

33 MICHAEL WARD



SEASON/CAREER BESTS

POINTS	
Season	-
Career	-
curcer	
REBOUNDS	1
Season	-
Career	-
ASSISTS	
Season	-
Career	-
BLOCKS	
Season	
	-
Career	-
STEALS	
Season	-
Career	-
04.00.	
MINUTES	
Season	1 vs. Valparaiso (12/9/23)
Career	2 vs. Dayton (12/7/22)
FIELD GOA	LS MADE
Season	-
Career	-
ETEL D COA	LS ATTEMPTED
Season	LOATICMPIED
Career	- 2 at Louisville (2/28/23)
Career	2 at LOUISVIIIe (2/20/23)
3-PT. FIEL	D GOALS MADE
Season	-
Career	-
3-PT. FIEL	D GOALS ATTEMPTED
Season	-

Season -Career 1 at Louisville (2/28/23)

FREE THROWS MADE Season -

Career -

FREE THROWS ATTEMPTED

Season -Career -

Career

CAREER STATS

SOPHOMORE Guard | 6-2 | 175 | Business Bethesda, Maryland | Walt Whitman

- Recruited as a preferred walk-on.
- Appeared in six games, logging a total of six minutes in 2022-23.
- Averaged 15.1 points, 5.7 rebounds, 1.9 assists, and 1.4 steals per game for Whitman in 2021-22.
- Shot 38% from 3-point range (57-149) and helped lead the Vikings to a 13-9 overall record and a berth in the 4A West Regional semifinals.
- Named First-Team 4A South Division and to the Montgomery County 4A South All-Division Team.

2023-24 GAME-BY-GAME STATS

				Tota	al	3-Pointe	ers	Free th	rows	R	ebo	unds	5							
Opponent	Date	GS	MIN	FG-FGA	РСТ	3FG-3FGA	РСТ	FT-FTA	PCT	OFF D)EF	тот	AVG	PF	A	то	BLK	STL	PTS	AVG
Valparaiso	12/09/2023		00:52	0-0	.000	0-0	.000	0-0	.000	0	0	0	0.0	0	0	0	0	0	0	0.0
American	12/21/2023		00:13	0-0	.000	0-0	.000	0-0	.000	0	0	0	0.0	0	0	0	0	0	0	0.0
Totals		0	01:05	0-0	.000	0-0	.000	0-0	.000	0	0	0	0.0	0	0	0	0	0	0	0.0

Player Averages

Games	Minutes/	Points/	FG	3FG	FT	Rebounds/	Assists/	Turnovers/	Assist/Turnover	Steals/	Blocks/
Played	game	game	Pct	Pct	Pct	game	game	game	ratio	game	game
2	0.5	0.0	0.0	0.0	0.0	0.0	0.0	0.0	0.0	0.0	

	This Season
Scored 5+ Points	-
Scored 10+ Points	-
Made Multiple 3FGs	-
Made 3+ 3FGs	-
Led Tech in 3FGM	-
Shot over 40% from 3	-
Played 5+ Minutes	-
Had Multiple Assists	-
Had Multiple Steals	-



SEASON TEAM	GP-GS	MIN/AVG	FG-FGA	FG%	3FG-3FGA	3FG%	FT-FTA	FT%	OFF DEF	TOT AV	GPF-FO	Α .	то в	ILK ST		5 AVG
2022-23 VT	6-0	6/1.0	0-2	.000	0-1	.000	0-0	.000	0 0	0 0.0	0-0	0	1	0	0 C	0.0
2023-24 VT	2-0	1/0.5	0-0	.000	0-0	.000	0-0	.000	0 0	0 0.0	0-0	0	0	0	o c	0.0
TOTAL	8-0	7/0.9	0-2	.000	0-1	.000	0-0	.000	0 0	0.0	0-0	0	1	0	0 0	0.0

34 MYLYJAEL POTEAT



SEASON	/CAREER BESTS
POINTS	
Season	18 vs. Georgia Tech (1/27/24)
Career	18 (2x), last vs. Georgia Tech (1/27/24)

REBOUNDS Season 8 at UNC (2/17/24) 11 vs. Ohio (3/19/22) Career ASSISTS Season 2 (3x), last vs. American (12/21/23) Career 3 vs. Jarvis Christian (2/8/22) BLOCKS Season 2 (2x), last vs. Georgia Tech (1/27/24) 2 (2x), last vs. Georgia Tech (1/27/24) Career STEALS 2 at Miami (2/3/24) Season 2 (2x), last at Miami (2/3/24) Career MINUTES 23 vs. Georgia Tech (1/27/24) Season 25 vs. Clemson (1/4/23) Career FIELD GOALS MADE 6 (2x), last at Notre Dame (2/10/24) Season 7 at Western Kentucky (1/13/22) Career FIELD GOALS ATTEMPTED 9 vs. Georgia Tech (1/27/24) Season 10 at Western Kentucky (1/13/22) Career **3-PT. FIELD GOALS MADE** Season Career **3-PT. FIELD GOALS ATTEMPTED** Season Career 1 at UAB (1/23/21)

FREE THROWS MADE

Season	6 (2x), last vs. Georgia Tech (1/27/24)
Career	9 at Louisiana Tech (1/27/22)

FREE THROWS ATTEMPTED

Season	8 at NC State (1/20/24)
Career	10 at Louisiana Tech (1/27/22)

CAREER STATS

SENIOR Forward | 6-9 | 265 | Sociology Reidsville, North Carolina | Rice

- Has drawn high praise from Coach Young since arriving Name pronounced: muh-LIE-juhl POH-teet in Blacksburg credits his footwork and hands.
- Going into his senior season in the best shape he's ever been.
- Dialed up a season-high 15 points in Tech's 79-72 win over Pitt in 2022-23.
- All-ACC Academic Team honoree in 2022-23.
- Finished with a 64.2% field-goal percentage in his first season in Blacksburg.
- Tallied 311 career points and 172 career rebounds at Rice.
- Averaged 6.8 points and 3.7 rebounds per game for his career as an Owl.
- Recorded a pair of double-doubles in 2021-22.
- Connected on 70.2% (87-124) of his attempts from the floor in two seasons at Rice.
- One of five players to play all 33 games for the Owls in 2021-22.
- His 62.0 field-goal percentage was the seventh-highest in a season in program history in 2021-22.
 - Reached double-figure scoring 14 times in 2021-22, leading the Owls in scoring and rebounding five times.

2023-24 GAME-BY-GAME STATS

				Total		3-Pointe	ers	Free t	nrows	1	Rebo	unds	5							
Opponent	Date	GS	MIN	FG-FGA	РСТ	3FG-3FGA	РСТ	FT-FTA	РСТ	OFF	DEF	тот	AVG	PF	Α	то	BLK	STL	PTS	AVG
Coppin St.	11/06/2023		15:25	4-5	.800	0-0	.000	1-2	.500	1	2	3	3.0	1	1	0	0	0	9	9.0
vs South Carolina	11/10/2023		13:30	3-3	1.000	0-0	.000	3-4	.750	1	0	1	2.0	2	0	1	0	1	9	9.0
Campbell	11/15/2023		14:18	3-4	.750	0-0	.000	2-2	1.000	2	1	3	2.3	1	0	1	0	0	8	8.7
Wofford	11/19/2023		14:19	2-3	.667	0-0	.000	0-0	.000	3	2	5	3.0	2	2	2	0	1	4	7.5
vs Boise St.	11/23/2023		10:51	2-2	1.000	0-0	.000	0-0	.000	1	0	1	2.6	3	1	0	1	0	4	6.8
vs Iowa St.	11/24/2023		10:57	0-1	.000	0-0	.000	1-2	.500	2	0	2	2.5	0	1	0	1	0	1	5.8
vs Fla. Atlantic	11/26/2023		15:12	2-3	.667	0-0	.000	2-4	.500	0	2	2	2.4	0	1	1	0	1	6	5.9
at Auburn	11/29/2023		09:11	1-4	.250	0-0	.000	2-2	1.000	1	1	2	2.4	2	0	0	0	0	4	5.6
Louisville	12/03/2023		15:13	3-4	.750	0-0	.000	1-1	1.000	0	2	2	2.3	2	1	0	0	0	7	5.8
Valparaiso	12/09/2023		13:09	3-4	.750	0-0	.000	0-0	.000	2	4	6	2.7	2	2	0	0	0	6	5.8
Vermont	12/16/2023		10:36	2-3	.667	0-0	.000	0-0	.000	0	1	1	2.5	1	1	0	0	0	4	5.6
American	12/21/2023		09:09	1-1	1.000	0-0	.000	3-5	.600	0	2	2	2.5	2	2	0	0	0	5	5.6
at Wake Forest	12/30/2023		06:43	1-2	.500	0-0	.000	0-0	.000	0	1	1	2.4	1	0	0	0	0	2	5.3
at Florida St.	01/06/2024		10:31	1-2	.500	0-0	.000	0-0	.000	1	5	6	2.6	5	0	0	0	0	2	5.1
Clemson	01/10/2024		18:02	2-4	.500	0-0	.000	1-2	.500	1	2	3	2.7	2	0	1	0	0	5	5.1
Miami (FL)	01/13/2024		15:03	1-2	.500	0-0	.000	0-0	.000	1	2	3	2.7	1	0	0	2	0	2	4.9
at Virginia	01/17/2024		20:10	1-3	.333	0-0	.000	0-0	.000	3	2	5	2.8	2	1	1	0	0	2	4.7
at NC State	01/20/2024		15:04	1-2	.500	0-0	.000	6-8	.750	1	1	2	2.8	2	0	0	0	1	8	4.9
Boston College	01/23/2024		14:55	3-4	.750	0-0	.000	2-2	1.000	3	1	4	2.8	2	1	0	1	0	8	5.1
Georgia Tech	01/27/2024		23:17	6-9	.667	0-0	.000	6-6	1.000	1	5	6	3.0	2	1	1	2	0	18	5.7
Duke	01/29/2024		17:10	2-5	.400	0-0	.000	0-2	.000	3	3	6	3.1	2	1	2	0	0	4	5.6
at Miami (FL)	02/03/2024		15:09	3-4	.750	0-0	.000	2-3	.667	0	1	1	3.0	4	0	1	0	2	8	5.7
at Notre Dame	02/10/2024		18:32	6-8	.750	0-0	.000	2-3	.667	3	2	5	3.1	2	1	2	0	0	14	6.1
Florida St.	02/13/2024		10:27	0-1	.000	0-0	.000	0-0	.000	0	0	0	3.0	0	0	0	0	1	0	5.8
at North Carolina	02/17/2024		21:26	5-8	.625	0-0	.000	5-5	1.000	2	6	8	3.2	3	0	1	0	0	15	6.2
Totals		0	358:20	58-91	.637	0-0	.000	39-53	.736	32	48	80	3.2	46	17	14	7	7	155	6.2

Player Averages

Games Played	Minutes/ game	Points/ game	FG Pct	3FG Pct	FT Pct	Rebounds/ game	Assists/ game	Turnovers/ game	Assist/Turnover ratio	Steals/ game	Blocks/ game
25	14.3	6.2	63.7	0.0	73.6	3.2	0.7	0.6	1.2	0.3	0.3

	This Season	Career
Scored 10+ Points	3	20
Had 10+ Rebounds	-	2
Had Multiple Blocks	2	2
Led Tech in Blocks	4	5
Had Multiple Steals	1	2
Shot over 50% from the floor	20	63
Played 10+ Minutes	22	67
Shot 5+ Free Throws	4	15
Had Multiple Dunks	2	5



SEASON	TEAM	GP-GS	MIN/AVG	FG-FGA	FG%	3FG-3FGA	3FG%	FT-FTA	FT%	OFF	DEF	тот	AVG	PF-FO	Α	то	BLK	STL	PTS	AVG
2020-21	Rice	13-0	131/10.1	19-29	.655	0-1	.000	20-25	.800	11	24	35	2.7	25-0	6	15	4	3	58	4.5
2021-22	Rice	33-3	454/13.8	93-150	.620	0-0	.000	67-99	.677	58	79	137	4.2	67-1	12	40	8	4	253	7.7
2022-23	VT	34-0	297/8.7	34-53	.642	0-0	.000	49-66	.742	28	39	67	2.0	49-0	10	16	5	5	117	3.4
2023-24	VT	25-0	358/14.3	58-91	.637	0-0	.000	39-53	.736	32	48	80	3.2	46-1	17	14	7	7	155	6.2
TOTAL F	OR VT	59-0	655/11.1	92-144	.639	0-0	.000	88-119	.739	60	87	147	2.5	95-1	27	30	12	12	272	4.6
тот	AL	105-3	1240/11.8	204-323	.632	0-1	.000	175-243	.720	129	190	319	3.0	187-2	45	85	24	19	583	5.6

55 CONNER VENABLE



SEASON/CAREER BESTS

	-	-	-	-
- T (11	11	11	١.
		44		r

- Season
- Career

Career	-
REBOUNDS Season Career	1 vs. Valparaiso (12/9/23) 1 vs. Valparaiso (12/9/23)
Assists Season Career	:
BLOCKS Season Career	:
STEALS Season Career	:
MINUTES Season Career	2 vs. Vermont (12/16/23) 2 vs. Vermont (12/16/23)
FIELD GOAL Season Career	S MADE - -
FIELD GOAL Season Career	S ATTEMPTED 1 vs. Valparaiso (12/9/23) 1 vs. Valparaiso (12/9/23)
3-PT. FIELD Season Career	GOALS MADE - -
3-PT. FIELD Season Career	GOALS ATTEMPTED - -
FREE THRON Season Career	VS MADE

FREE THROWS ATTEMPTED

Season	3 vs. Vermont (12/16/23)
Career	3 vs. Vermont (12/16/23)

CAREER STATS

SEASON TEAM	GP-GS	MIN/AVG	FG-FGA	FG%	3FG-3FGA	3FG%	FT-FTA	FT%	OFF D)EF ⁻	TOT AVG	PF-FO A	то	BLK ST	L P	TS AVC
2023-24 VT	3-0	3/0.9	0-1	.000	0-0	.000	0-3	.000	1	0	1 0.3	0-0 0	0	0	0	0 0.0
TOTAL	3-0	3/0.9	0-1	.000	0-0	.000	0-3	.000	1	0	1 0.3	0-0 0	0	0	D	0.0

FRESHMAN Guard | 6-3 | 190 | Multimedia Journalism and Architecture Washington, D.C. | The Heights School

- Recruited as a preferred walk-on.
- Two-time WCAC All-Conference Honorable Mention in 2021-22 and 2022-2023 at The Heights School in Potomac, Md.
- As the Cavaliers' leading scorer, averaged 25.5 points, 7.2 rebounds, 6.5 assists, 4.1 steals per game across a three-year career at The Heights School.
- Led the Cavaliers to their first WCAC win in two years.
- Brother Ra'Mond Hines played at Georgetown (2014-18) and competed in the 2015 NCAA tournament.

2023-24 GAME-BY-GAME STATS

				Tota	al	3-Pointe	ers	Free th	rows	R	ebo	unds	5							
Opponent	Date	GS	MIN	FG-FGA	РСТ	3FG-3FGA	РСТ	FT-FTA	РСТ	OFF C	DEF	тот	AVG	PF	A	то	BLK	STL	PTS	AVG
Valparaiso	12/09/2023		00:52	0-1	.000	0-0	.000	0-0	.000	1	0	1	1.0	0	0	0	0	0	0	0.0
Vermont	12/16/2023		01:32	0-0	.000	0-0	.000	0-3	.000	0	0	0	0.5	0	0	0	0	0	0	0.0
American	12/21/2023		00:13	0-0	.000	0-0	.000	0-0	.000	0	0	0	0.3	0	0	0	0	0	0	0.0
Totals		0	02:36	0-1	.000	0-0	.000	0-3	.000	1	0	1	0.3	0	0	0	0	0	0	0.0

Player Averages

Games Played	Minutes/ game	Points/ game	FG Pct	3FG Pct	FT Pct	Rebounds/ game	Assists/ game	Turnovers/ game Assist/Turnover ratio 0.0 0.0		Steals/ game	Blocks/ game
3	0.9	0.0	0.0	0.0	0.0	0.3	0.0	0.0	0.0	0.0	0.0

	This Season
Scored 5+ Points	-
Scored 10+ Points	-
Made Multiple 3FGs	-
Made 3+ 3FGs	-
Led Tech in 3FGM	-
Shot over 40% from 3	-
Played 5+ Minutes	-
Had Multiple Assists	-
Had Multiple Steals	-



COMBINED TEAM STATS

Game Records					Score by Periods				
Record	Overall	Home	Away	Neutral	Team	1st	2nd	ОТ	тот
ALL GAMES	14-11	11-2	1-7	2-2	Virginia Tech	874	991	0	1865
CONFERENCE	6-8	5-2	1-6	0-0	5			0	
NON-CONFERENCE	8-3	6-0	0-1	2-2	Opponents	789	979	0	1768

Теа	m Box Score																					
Na	Diaver				Tota	l	3-Poi	nt	F-Thr	ow		Rebo	ounds	5								
NO.	Player	GP-GS	MIN	AVG	FG-FGA	FG%	3FG-3FGA	3FG%	FT-FTA	FT%	OFF	DEF	тот	AVG	PF	DQ	Α	то	BLK	STL	PTS	AVG
3	PEDULLA, Sean	23-23	713:39	31.0	115-288	.399	43-122	.352	84-107	.785	15	79	94	4.1	53	1	103	85	1	22	357	15.5
0	CATTOOR, Hunter	24-24	790:48	32.9	102-214	.477	64-150	.427	76-85	.894	5	64	69	2.9	51	1	46	28	4	23	344	14.3
15	KIDD, Lynn	25-25	588:13	23.5	128-199	.643	0-0	.000	67-77	.870	40	124	164	6.6	50	0	32	33	11	14	323	12.9
23	NICKEL, Tyler	24-7	595:24	24.8	71-153	.464	46-107	.430	33-41	.805	12	35	47	2.0	34	0	32	19	8	14	221	9.2
2	COLLINS, MJ	23-19	622:59	27.1	52-164	.317	17-69	.246	25-27	.926	10	47	57	2.5	28	0	56	26	2	20	146	6.3
34	POTEAT, Mylyjael	25-0	358:20	14.3	58-91	.637	0-0	.000	39-53	.736	32	48	80	3.2	46	1	17	14	7	7	155	6.2
31	BERAN, Robbie	25-20	542:20	21.7	52-114	.456	19-59	.322	23-28	.821	17	79	96	3.8	72	2	26	25	22	16	146	5.8
4	LONG, Mekhi	18-5	332:34	18.5	26-62	.419	0-12	.000	15-30	.500	22	66	88	4.9	41	2	18	20	6	8	67	3.7
11	CAMDEN, John	9-0	55:23	6.2	7-18	.389	7-14	.500	5-7	.714	4	10	14	1.6	5	0	2	6	0	1	26	2.9
10	RECHSTEINER, Brandon	22-2	224:59	10.2	15-41	.366	8-31	.258	6-8	.750	2	14	16	0.7	16	0	32	18	0	4	44	2.0
13	YOUNG, Jaydon	18-0	145:27	8.1	8-29	.276	8-22	.364	4-4	1.000	1	13	14	0.8	7	0	13	5	0	4	28	1.6
5	WESSLER, Patrick	8-0	26:12	3.3	3-9	.333	0-1	.000	2-4	.500	3	7	10	1.3	3	0	1	0	3	0	8	1.0
33	WARD, Michael	2-0	01:05	0.5	0-0	.000	0-0	.000	0-0	.000	0	0	0	0.0	0	0	0	0	0	0	0	0.0
55	VENABLE, Conner	3-0	02:36	0.9	0-1	.000	0-0	.000	0-3	.000	1	0	1	0.3	0	0	0	0	0	0	0	0.0
Теа	im										34	30	64					10				
Tot	al	25	5000		637-1383	.461	212-587	.361	379-474	.800	198	616	814	32.6	406	7	378	289	64	133	1865	74.6
Op	ponents	25	5000		641-1431	.448	168-495	.339	318-438	.726	230	563	793	31.7	426	7	318	297	74	164	1768	70.7

Team Statistics

	VT	OPP
Scoring	1865	1768
Points per game	74.6	70.7
Scoring margin	+3.9	-
Field goals-att	637-1383	641-1431
Field goal pct	.461	.448
3 point fg-att	212-587	168-495
3-point FG pct	.361	.339
3-pt FG made per game	8.5	6.7
Free throws-att	379-474	318-438
Free throw pct	.800	.726
F-Throws made per game	15.2	12.7
Rebounds	814	793
Rebounds per game	32.6	31.7
Rebounding margin	+0.8	-
Assists	378	318
Assists per game	15.1	12.7
Turnovers	289	297
Turnovers per game	11.6	11.9
Turnover margin	+0.3	-
Assist/turnover ratio	1.3	1.1
Steals	133	164
Steals per game	5.3	6.6
Blocks	64	74
Blocks per game	2.6	3.0
Winning streak	0	-
Home win streak	1	-
Attendance	97792	90976
Home games-Avg/Game	13-7522	8-11372
Neutral site-Avg/Game	-	4-3587

Team Results Date Opponent Score Att. 11/06/2023 100-55 8925 W Coppin St. 11/10/2023 vs South Carolina L 77-79 6783 60-44 11/15/2023 Campbell W 5899 11/19/2023 Wofford W 98-76 4582 11/23/2023 vs Boise St. W 82-75 2458 11/24/2023 vs Iowa St. W 71-62 2579 11/26/2023 vs Fla. Atlantic L 50-84 2528 11/29/2023 at Auburn L 57-74 9121 12/03/2023 Louisville W 75-68 8925 12/09/2023 W 71-50 6107 Valparaiso 12/16/2023 Vermont W 73-51 4918 W 77-55 12/21/2023 American 4886 12/30/2023 at Wake Forest 63-86 10055 L 01/06/2024 at Florida St. L 74-77 5025 01/10/2024 W 87-72 8925 Clemson 01/13/2024 Miami (FL) L 71-75 8925 at Virginia 57-65 14547 01/17/2024 1 01/20/2024 at NC State W 84-78 15850 01/23/2024 Boston College w 76-71 8925 01/27/2024 Georgia Tech W 91-67 8925 01/29/2024 Duke 67-77 8925 02/03/2024 at Miami (FL) 74-82 7234 L 02/10/2024 at Notre Dame L 66-74 7394 W 02/13/2024 Florida St. 83-75 8925 02/17/2024 at North Carolina L 81-96 21750

COMBINED TEAM STATS (ACC ONLY)

Game Records					Score by Periods				
Record	Overall	Home	Away	Neutral	Team	1st	2nd	ОТ	тот
ALL GAMES	6-8	5-2	1-6	0-0	Virginia Tech	487	562	0	1049
CONFERENCE	6-8	5-2	1-6	0-0	5			0	
NON-CONFERENCE	0-0	0-0	0-0	0-0	Opponents	478	585	0	1063

Теа	m Box Score																					
N	Player				Tota	I	3-Poi	nt	F-Thr	ow		Rebo	ounds									
NO.	Player	GP-GS	MIN	AVG	FG-FGA	FG%	3FG-3FGA	3FG%	FT-FTA	FT%	OFF	DEF	тот	AVG	PF	DQ	Α	то	BLK	STL	PTS	AVG
3	PEDULLA, Sean	14-14	459:54	32.8	75-184	.408	30-86	.349	55-71	.775	11	48	59	4.2	37	1	65	62	1	13	235	16.8
0	CATTOOR, Hunter	13-13	452:40	34.8	58-111	.523	34-72	.472	37-41	.902	4	36	40	3.1	25	0	30	14	1	14	187	14.4
15	KIDD, Lynn	14-14	313:49	22.4	63-109	.578	0-0	.000	18-21	.857	17	56	73	5.2	36	0	19	14	6	7	144	10.3
23	NICKEL, Tyler	14-3	343:40	24.5	45-91	.495	30-64	.469	17-20	.850	4	22	26	1.9	21	0	19	11	6	10	137	9.8
2	COLLINS, MJ	14-12	429:45	30.7	39-109	.358	16-53	.302	16-18	.889	7	33	40	2.9	19	0	39	18	1	8	110	7.9
31	BERAN, Robbie	14-12	326:30	23.3	36-74	.486	14-40	.350	13-16	.813	10	52	62	4.4	45	1	14	13	9	6	99	7.1
34	POTEAT, Mylyjael	14-0	221:43	15.8	35-58	.603	0-0	.000	25-32	.781	19	33	52	3.7	30	1	6	9	5	4	95	6.8
4	LONG, Mekhi	7-2	123:09	17.6	9-23	.391	0-6	.000	5-12	.417	7	25	32	4.6	10	0	4	7	6	2	23	3.3
11	CAMDEN, John	2-0	05:07	2.6	1-2	.500	1-2	.500	2-2	1.000	0	1	1	0.5	2	0	1	1	0	0	5	2.5
10	RECHSTEINER, Brandon	11-0	67:55	6.2	4-12	.333	1-9	.111	0-0	.000	0	8	8	0.7	6	0	4	11	0	1	9	0.8
13	YOUNG, Jaydon	9-0	47:24	5.3	1-6	.167	1-6	.167	2-2	1.000	1	5	6	0.7	3	0	2	1	0	0	5	0.6
5	WESSLER, Patrick	3-0	08:21	2.8	0-2	.000	0-1	.000	0-0	.000	1	1	2	0.7	2	0	0	0	1	0	0	0.0
Теа	im										16	12	28					6				
Tot	al	14	2800		366-781	.469	127-339	.375	190-235	.809	97	332	429	30.6	236	3	203	167	36	65	1049	74.9
Op	ponents	14	2800		383-823	.465	96-268	.358	201-263	.764	137	322	459	32.8	233	5	194	153	41	99	1063	75.9

Team Statistics

	VT	OPP
Scoring	1049	1063
Points per game	74.9	75.9
Scoring margin	-1.0	-
Field goals-att	366-781	383-823
Field goal pct	.469	.465
3 point fg-att	127-339	96-268
3-point FG pct	.375	.358
3-pt FG made per game	9.1	6.9
Free throws-att	190-235	201-263
Free throw pct	.809	.764
F-Throws made per game	13.6	14.4
Rebounds	429	459
Rebounds per game	30.6	32.8
Rebounding margin	-2.1	-
Assists	203	194
Assists per game	14.5	13.9
Turnovers	167	153
Turnovers per game	11.9	10.9
Turnover margin	-1.0	-
Assist/turnover ratio	1.2	1.3
Steals	65	99
Steals per game	4.6	7.1
Blocks	36	41
Blocks per game	2.6	2.9
Winning streak	0	-
Home win streak	1	-
Attendance	62475	81855
Home games-Avg/Game	7-8925	7-11694
Neutral site-Avg/Game	-	0-0

Team Results Date Opponent Score Att. 12/03/2023 W 75-68 8925 Louisville 12/30/2023 at Wake Forest L 63-86 10055 01/06/2024 at Florida St. 74-77 5025 L 01/10/2024 Clemson W 87-72 8925 01/13/2024 Miami (FL) 71-75 8925 L 01/17/2024 at Virginia L 57-65 14547 01/20/2024 at NC State W 84-78 15850 01/23/2024 Boston College W 76-71 8925 01/27/2024 Georgia Tech W 91-67 8925 67-77 8925 01/29/2024 Duke L 02/03/2024 at Miami (FL) 74-82 7234 L 02/10/2024 at Notre Dame 66-74 7394 L 02/13/2024 Florida St. W 83-75 8925 02/17/2024 at North Carolina 81-96 21750 L

TEAM GAME-BY-GAME

				Tota		3-Pointe	ers	Free th	rows		Rebo	ounds	;							
Opponent	Date	Score		FG-FGA	РСТ	3FG-3FGA	РСТ	FT-FTA	РСТ	OFF	DEF	тот	AVG	PF	Α	то	BLK	STL	PTS	AVG
Coppin St.	11/06/2023	100-55	W	32-62	.516	13-31	.419	23-29	.793	14	29	43	43.0	16	29	11	4	9	100	100.0
vs South Carolina	11/10/2023	77-79	L	26-52	.500	7-22	.318	18-22	.818	6	17	23	33.0	12	13	5	1	8	77	88.5
Campbell	11/15/2023	60-44	W	22-58	.379	4-19	.211	12-15	.800	9	25	34	33.3	11	14	7	3	6	60	79.0
Wofford	11/19/2023	98-76	W	33-58	.569	10-20	.500	22-26	.846	9	27	36	34.0	20	20	11	4	6	98	83.8
vs Boise St.	11/23/2023	82-75	W	26-55	.473	7-18	.389	23-27	.852	4	24	28	32.8	19	14	9	4	6	82	83.4
vs lowa St.	11/24/2023	71-62	W	20-49	.408	11-28	.393	20-23	.870	8	27	35	33.2	18	16	15	1	7	71	81.3
vs Fla. Atlantic	11/26/2023	50-84	L	20-60	.333	2-17	.118	8-13	.615	9	20	29	32.6	10	8	14	0	6	50	76.9
at Auburn	11/29/2023	57-74	L	14-51	.275	6-20	.300	23-31	.742	17	27	44	34.0	25	7	21	2	5	57	74.4
Louisville	12/03/2023	75-68	W	24-55	.436	5-20	.250	22-27	.815	8	24	32	33.8	17	16	10	2	6	75	74.4
Valparaiso	12/09/2023	71-50	W	23-53	.434	10-27	.370	15-18	.833	13	28	41	34.5	10	18	15	1	5	71	74.1
Vermont	12/16/2023	73-51	W	23-54	.426	10-29	.345	17-23	.739	7	35	42	35.2	15	13	7	3	6	73	74.0
American	12/21/2023	77-55	W	32-50	.640	5-17	.294	8-12	.667	5	25	30	34.8	14	23	7	5	4	77	74.3
at Wake Forest	12/30/2023	63-86	L	24-52	.462	5-16	.313	10-14	.714	4	28	32	34.5	18	12	19	4	1	63	73.4
at Florida St.	01/06/2024	74-77	L	25-51	.490	11-23	.478	13-20	.650	7	28	35	34.6	24	9	16	4	2	74	73.4
Clemson	01/10/2024	87-72	W	31-57	.544	13-24	.542	12-14	.857	9	26	35	34.6	10	17	11	5	7	87	74.3
Miami (FL)	01/13/2024	71-75	L	28-58	.483	10-33	.303	5-6	.833	8	26	34	34.6	18	12	15	3	4	71	74.1
at Virginia	01/17/2024	57-65	L	21-54	.389	11-30	.367	4-4	1.000	4	28	32	34.4	14	14	15	1	3	57	73.1
at NC State	01/20/2024	84-78	W	26-49	.531	9-19	.474	23-28	.821	5	23	28	34.1	16	16	20	1	7	84	73.7
Boston College	01/23/2024	76-71	W	26-53	.491	8-22	.364	16-16	1.000	5	17	22	33.4	14	16	11	4	8	76	73.8
Georgia Tech	01/27/2024	91-67	W	32-58	.552	12-27	.444	15-17	.882	8	29	37	33.6	17	23	7	3	2	91	74.7
Duke	01/29/2024	67-77	L	26-58	.448	6-22	.273	9-12	.750	4	16	20	33.0	10	15	4	3	4	67	74.3
at Miami (FL)	02/03/2024	74-82	L	28-58	.483	11-30	.367	7-14	.500	7	21	28	32.7	22	15	11	2	7	74	74.3
at Notre Dame	02/10/2024	66-74	L	25-57	.439	8-24	.333	8-11	.727	7	21	28	32.5	16	13	11	0	3	66	74.0
Florida St.	02/13/2024	83-75	W	22-54	.407	11-23	.478	28-32	.875	13	22	35	32.6	21	12	11	1	6	83	74.3
at North Carolina	02/17/2024	81-96	L	28-67	.418	7-26	.269	18-20	.900	8	23	31	32.6	19	13	6	3	5	81	74.6
Total		1865		637-1383	.461	212-587	.361	379-474	.800	198	616	814	32.6	406	378	289	64	133	1865	74.6
Opponents		1768		641-1431	.448	168-495	.339	318-438	.726	230	563	793	31.7	426	318	297	74	164	1768	70.7

Virginia Tech Averages

Games Played	Points/ game	FG Pct	3FG Pct	FT Pct	Rebounds/ game	Assists/ game	Turnovers/ game	Assist/Turnover ratio	Steals/ game	Blocks/ game
25	74.6	46.1	36.1	80.0	32.6	15.1	11.6	1.3	5.3	2.6

OPPONENTS GAME-BY-GAME

				Total		3-Pointe	ers	Free th	rows		Rebo	ounds								
Opponent	Date	Score		FG-FGA	РСТ	3FG-3FGA	РСТ	FT-FTA	РСТ	OFF	DEF	тот	AVG	PF	Α	то	BLK	STL	PTS	AVG
Coppin St.	11/06/2023	100-55	W	19-51	.373	5-17	.294	12-18	.667	4	18	22	22.0	21	5	19	4	6	55	55.0
vs South Carolina	11/10/2023	77-79	L	31-55	.564	10-21	.476	7-8	.875	8	22	30	26.0	16	16	10	2	2	79	67.0
Campbell	11/15/2023	60-44	W	14-51	.275	5-19	.263	11-16	.688	14	24	38	30.0	13	10	16	3	4	44	59.3
Wofford	11/19/2023	98-76	W	26-61	.426	13-31	.419	11-16	.688	10	18	28	29.5	20	13	15	4	3	76	63.5
vs Boise St.	11/23/2023	82-75	W	27-57	.474	8-21	.381	13-16	.813	8	27	35	30.6	20	10	16	3	3	75	65.8
vs Iowa St.	11/24/2023	71-62	W	21-50	.420	5-21	.238	15-26	.577	9	21	30	30.5	19	12	13	1	9	62	65.2
vs Fla. Atlantic	11/26/2023	50-84	L	33-58	.569	9-22	.409	9-11	.818	6	34	40	31.9	15	16	15	5	10	84	67.9
at Auburn	11/29/2023	57-74	L	24-62	.387	2-16	.125	24-36	.667	17	23	40	32.9	22	12	8	7	11	74	68.6
Louisville	12/03/2023	75-68	W	23-57	.404	6-19	.316	16-18	.889	9	24	33	32.9	21	11	14	4	6	68	68.6
Valparaiso	12/09/2023	71-50	W	21-52	.404	3-24	.125	5-8	.625	5	17	22	31.8	15	10	14	2	9	50	66.7
Vermont	12/16/2023	73-51	W	21-57	.368	4-20	.200	5-9	.556	4	22	26	31.3	19	7	9	2	2	51	65.3
American	12/21/2023	77-55	W	21-54	.389	8-15	.533	5-11	.455	8	15	23	30.6	13	13	9	0	6	55	64.4
at Wake Forest	12/30/2023	63-86	L	30-68	.441	7-19	.368	19-21	.905	11	26	37	31.1	15	9	7	3	9	86	66.1
at Florida St.	01/06/2024	74-77	L	28-61	.459	3-15	.200	18-29	.621	11	21	32	31.1	19	15	10	1	8	77	66.9
Clemson	01/10/2024	87-72	W	28-63	.444	9-26	.346	7-8	.875	10	18	28	30.9	14	13	11	3	4	72	67.2
Miami (FL)	01/13/2024	71-75	L	27-57	.474	9-25	.360	12-16	.750	4	20	24	30.5	12	13	11	2	9	75	67.7
at Virginia	01/17/2024	57-65	L	25-54	.463	4-14	.286	11-16	.688	5	28	33	30.6	11	18	7	2	10	65	67.5
at NC State	01/20/2024	84-78	W	26-60	.433	6-18	.333	20-24	.833	13	19	32	30.7	22	15	18	4	14	78	68.1
Boston College	01/23/2024	76-71	W	30-60	.500	6-18	.333	5-9	.556	13	22	35	30.9	13	14	15	2	7	71	68.3
Georgia Tech	01/27/2024	91-67	W	25-66	.379	8-22	.364	9-14	.643	13	18	31	31.0	16	14	5	5	2	67	68.2
Duke	01/29/2024	67-77	L	31-56	.554	9-17	.529	6-10	.600	10	28	38	31.3	18	19	14	3	1	77	68.6
at Miami (FL)	02/03/2024	74-82	L	24-53	.453	7-16	.438	27-29	.931	10	26	36	31.5	14	8	11	3	7	82	69.2
at Notre Dame	02/10/2024	66-74	L	27-55	.491	7-20	.350	13-17	.765	8	26	34	31.6	14	14	8	0	8	74	69.4
Florida St.	02/13/2024	83-75	W	24-45	.533	8-18	.444	19-29	.655	6	17	23	31.3	26	13	13	4	10	75	69.7
at North Carolina	02/17/2024	81-96	L	35-68	.515	7-21	.333	19-23	.826	14	29	43	31.7	18	18	9	5	4	96	70.7
Total		1768		641-1431	.448	168-495	.339	318-438	.726	230	563	793	31.7	426	318	297	74	164	1768	70.7
Virginia Tech		1865		637-1383	.461	212-587	.361	379-474	.800	198	616	814	32.6	406	378	289	64	133	1865	74.6

Opponents Averages

Games Played	Points/ game	FG Pct	3FG Pct	FT Pct	Rebounds/ game	Assists/ game	Turnovers/ game	Assist/Turnover ratio	Steals/ game	Blocks/ game
25	70.7	44.8	33.9	72.6	31.7	12.7	11.9	1.1	6.6	3.0

TEAM CATEGORY LEADERS

Points

-					
##	Player	G	Pts	Pts/G	
3	Pedulla, Sean	23	357	15.5	
0	Cattoor, Hunter	24	344	14.3	
15	Kidd, Lynn	25	323	12.9	
23	Nickel, Tyler	24	221	9.2	
34	Poteat, Mylyjael	25	155	6.2	
2	Collins, MJ	23	146	6.3	
31	Beran, Robbie	25	146	5.8	
4	Long, Mekhi	18	67	3.7	
10	Rechsteiner, Brandon	22	44	2.0	
13	Young, Jaydon	18	28	1.6	
11	Camden, John	9	26	2.9	
5	Wessler, Patrick	8	8	1.0	

Field Goal Percentage

##	Player	FG	Att	Pct
15	Kidd, Lynn	128	199	.643
34	Poteat, Mylyjael	58	91	.637
0	Cattoor, Hunter	102	214	.477
23	Nickel, Tyler	71	153	.464
31	Beran, Robbie	52	114	.456
4	Long, Mekhi	26	62	.419
3	Pedulla, Sean	115	288	.399
11	Camden, John	7	18	.389
10	Rechsteiner, Brandon	15	41	.366
5	Wessler, Patrick	3	9	.333
2	Collins, MJ	52	164	.317
13	Young, Jaydon	8	29	.276

3-Point FG Percentage

##	Player	3FG	Att	Pct
11	Camden, John	7	14	.500
23	Nickel, Tyler	46	107	.430
0	Cattoor, Hunter	64	150	.427
13	Young, Jaydon	8	22	.364
3	Pedulla, Sean	43	122	.352
31	Beran, Robbie	19	59	.322
10	Rechsteiner, Brandon	8	31	.258
2	Collins, MJ	17	69	.246

Scoring Average

##	Player	G	Pts	Pts/G
3	Pedulla, Sean	23	357	15.5
0	Cattoor, Hunter	24	344	14.3
15	Kidd, Lynn	25	323	12.9
23	Nickel, Tyler	24	221	9.2
2	Collins, MJ	23	146	6.3
34	Poteat, Mylyjael	25	155	6.2
31	Beran, Robbie	25	146	5.8
4	Long, Mekhi	18	67	3.7
11	Camden, John	9	26	2.9
10	Rechsteiner, Brandon	22	44	2.0
13	Young, Jaydon	18	28	1.6
5	Wessler, Patrick	8	8	1.0

Field Goal Attempts

##	Player	G	Att	Att/G
3	Pedulla, Sean	23	288	12.5
0	Cattoor, Hunter	24	214	8.9
15	Kidd, Lynn	25	199	8.0
2	Collins, MJ	23	164	7.1
23	Nickel, Tyler	24	153	6.4

Field Goals Made

##	Player	G	Made	Made/G
15	Kidd, Lynn	25	128	5.1
3	Pedulla, Sean	23	115	5.0
0	Cattoor, Hunter	24	102	4.3
23	Nickel, Tyler	24	71	3.0
34	Poteat, Mylyjael	25	58	2.3

3-Point FG Attempts

##	Player	G	Att	Att/G
0	Cattoor, Hunter	24	150	6.3
3	Pedulla, Sean	23	122	5.3
23	Nickel, Tyler	24	107	4.5
2	Collins, MJ	23	69	3.0
31	Beran, Robbie	25	59	2.4

3-Point FG Made

##	Player	G	Made	Made/G
0	Cattoor, Hunter	24	64	2.7
23	Nickel, Tyler	24	46	1.9
3	Pedulla, Sean	23	43	1.9
31	Beran, Robbie	25	19	0.8
2	Collins, MJ	23	17	0.7

TEAM CATEGORY LEADERS

Free Throw Percentage

##	Player	Made	Att	Pct
13	Young, Jaydon	4	4	1.000
2	Collins, MJ	25	27	.926
0	Cattoor, Hunter	76	85	.894
15	Kidd, Lynn	67	77	.870
31	Beran, Robbie	23	28	.821
23	Nickel, Tyler	33	41	.805
3	Pedulla, Sean	84	107	.785
10	Rechsteiner, Brandon	6	8	.750
34	Poteat, Mylyjael	39	53	.736
11	Camden, John	5	7	.714
4	Long, Mekhi	15	30	.500
5	Wessler, Patrick	2	4	.500

Rebounds

##	Player	G	Reb	Reb/G
15	Kidd, Lynn	25	164	6.6
31	Beran, Robbie	25	96	3.8
3	Pedulla, Sean	23	94	4.1
4	Long, Mekhi	18	88	4.9
34	Poteat, Mylyjael	25	80	3.2

Rebounds Average

##	Player	G	Reb	Reb/G
15	Kidd, Lynn	25	164	6.6
4	Long, Mekhi	18	88	4.9
3	Pedulla, Sean	23	94	4.1
31	Beran, Robbie	25	96	3.8
34	Poteat, Mylyjael	25	80	3.2

Offensive Rebounds

##	Player	G	OReb	OReb/G
15	Kidd, Lynn	25	40	1.6
34	Poteat, Mylyjael	25	32	1.3
4	Long, Mekhi	18	22	1.2
31	Beran, Robbie	25	17	0.7
3	Pedulla, Sean	23	15	0.7

Defensive Rebounds

##	Player	G	DReb	DReb/G
15	Kidd, Lynn	25	124	5.0
3	Pedulla, Sean	23	79	3.4
31	Beran, Robbie	25	79	3.2
4	Long, Mekhi	18	66	3.7
0	Cattoor, Hunter	24	64	2.7

Free Throw Attempts

##	Player	G	Att	Att/G
3	Pedulla, Sean	23	107	4.7
0	Cattoor, Hunter	24	85	3.5
15	Kidd, Lynn	25	77	3.1
34	Poteat, Mylyjael	25	53	2.1
23	Nickel, Tyler	24	41	1.7

Free Throws Made

##	Player	G	Made	Made/G
3	Pedulla, Sean	23	84	3.7
0	Cattoor, Hunter	24	76	3.2
15	Kidd, Lynn	25	67	2.7
34	Poteat, Mylyjael	25	39	1.6
23	Nickel, Tyler	24	33	1.4

Assists

##	Player	G	Ast	Ast/G
3	Pedulla, Sean	23	103	4.5
2	Collins, MJ	23	56	2.4
0	Cattoor, Hunter	24	46	1.9
15	Kidd, Lynn	25	32	1.3
23	Nickel, Tyler	24	32	1.3

Steals

##	Player	G	Stl	Stl/G
0	Cattoor, Hunter	24	23	1.0
3	Pedulla, Sean	23	22	1.0
2	Collins, MJ	23	20	0.9
31	Beran, Robbie	25	16	0.6
15	Kidd, Lynn	25	14	0.6

Blocked Shots

##	Player	G	Blk	Blk/G
31	Beran, Robbie	25	22	0.9
15	Kidd, Lynn	25	11	0.4
23	Nickel, Tyler	24	8	0.3
34	Poteat, Mylyjael	25	7	0.3
4	Long, Mekhi	18	6	0.3

Minutes

##	Player	G	Min	Min/G
0	Cattoor, Hunter	24	791	32:57
3	Pedulla, Sean	23	714	31:02
2	Collins, MJ	23	623	27:05
23	Nickel, Tyler	24	595	24:48
15	Kidd, Lynn	25	588	23:32

TEAM CATEGORY LEADERS

Fouls				
##	Player	G	PF	PF/G
31	Beran, Robbie	25	72	2.9
3	Pedulla, Sean	23	53	2.3
0	Cattoor, Hunter	24	51	2.1
15	Kidd, Lynn	25	50	2.0
34	Poteat, Mylyjael	25	46	1.8

Turi	Turnovers				
##	Player	G	то	TO/G	
3	Pedulla, Sean	23	85	3.7	
15	Kidd, Lynn	25	33	1.3	
0	Cattoor, Hunter	24	28	1.2	
2	Collins, MJ	23	26	1.1	
31	Beran, Robbie	25	25	1.0	

Foul Outs

##	Player	G	FO
31	Beran, Robbie	25	2
4	Long, Mekhi	18	2
3	Pedulla, Sean	23	1
0	Cattoor, Hunter	24	1
34	Poteat, Mylyjael	25	1

TEAM GAME HIGHS

Virginia Tech - Game Highs			
POINTS	100		Coppin St. (11/06/2023)
	98		Wofford (11/19/2023)
	91		Georgia Tech (01/27/2024)
	87		Clemson (01/10/2024)
	84		at NC State (01/20/2024)
FIELD GOALS MADE	33		Wofford (11/19/2023)
	32		Georgia Tech (01/27/2024)
	32		American (12/21/2023)
	32		Coppin St. (11/06/2023)
FIELD GOAL ATTEMPTS	67		at North Carolina (02/17/2024)
	62		Coppin St. (11/06/2023)
FIELD GOAL PERCENTAGE	.640	(32-50)	American (12/21/2023)
	.569	(33-58)	Wofford (11/19/2023)
3 PT FG MADE	13		Clemson (01/10/2024)
	13		Coppin St. (11/06/2023)
3 PT FG ATTEMPTS	33		Miami (FL) (01/13/2024)
	31		Coppin St. (11/06/2023)
3 PT FG PERCENTAGE	.542	(13-24)	Clemson (01/10/2024)
	.500	(10-20)	Wofford (11/19/2023)
FREE THROWS MADE	28		Florida St. (02/13/2024)
	23		at NC State (01/20/2024)
	23		at Auburn (11/29/2023)
	23		vs Boise St. (N) (11/23/2023)
	23		Coppin St. (11/06/2023)
FREE THROW ATTEMPTS	32		Florida St. (02/13/2024)
	31		at Auburn (11/29/2023)
FREE THROW PERCENTAGE	1.000	(16-16)	Boston College (01/23/2024)
	1.000	(4-4)	at Virginia (01/17/2024)
REBOUNDS	44		at Auburn (11/29/2023)
	43		Coppin St. (11/06/2023)
ASSISTS	29		Coppin St. (11/06/2023)
	23		Georgia Tech (01/27/2024)
	23		American (12/21/2023)
STEALS	9		Coppin St. (11/06/2023)
	8		Boston College (01/23/2024)
	8		vs South Carolina (N) (11/10/2023)
BLOCKED SHOTS	5		Clemson (01/10/2024)
	5		American (12/21/2023)
TURNOVERS	21		at Auburn (11/29/2023)
	20		at NC State (01/20/2024)
FOULS	25		at Auburn (11/29/2023)
	24		at Florida St. (01/06/2024)

OPPONENT GAME HIGHS

Opponent - Game Highs			
POINTS	96		at North Carolina (02/17/2024)
	86		at Wake Forest (12/30/2023)
	84		vs Fla. Atlantic (N) (11/26/2023)
	82		at Miami (FL) (02/03/2024)
	79		vs South Carolina (N) (11/10/2023)
FIELD GOALS MADE	35		at North Carolina (02/17/2024)
	33		vs Fla. Atlantic (N) (11/26/2023)
FIELD GOAL ATTEMPTS	68		at North Carolina (02/17/2024)
	68		at Wake Forest (12/30/2023)
FIELD GOAL PERCENTAGE	.569	(33-58)	vs Fla. Atlantic (N) (11/26/2023)
	.564	(31-55)	vs South Carolina (N) (11/10/2023)
3 PT FG MADE	13		Wofford (11/19/2023)
	10		vs South Carolina (N) (11/10/2023)
3 PT FG ATTEMPTS	31		Wofford (11/19/2023)
	26		Clemson (01/10/2024)
3 PT FG PERCENTAGE	.533	(8-15)	American (12/21/2023)
	.529	(9-17)	Duke (01/29/2024)
FREE THROWS MADE	27		at Miami (FL) (02/03/2024)
	24		at Auburn (11/29/2023)
FREE THROW ATTEMPTS	36		at Auburn (11/29/2023)
	29		Florida St. (02/13/2024)
	29		at Miami (FL) (02/03/2024)
	29		at Florida St. (01/06/2024)
FREE THROW PERCENTAGE	.931	(27-29)	at Miami (FL) (02/03/2024)
	.905	(19-21)	at Wake Forest (12/30/2023)
REBOUNDS	43		at North Carolina (02/17/2024)
	40		at Auburn (11/29/2023)
	40		vs Fla. Atlantic (N) (11/26/2023)
ASSISTS	19		Duke (01/29/2024)
	18		at North Carolina (02/17/2024)
	18		at Virginia (01/17/2024)
STEALS	14		at NC State (01/20/2024)
	11		at Auburn (11/29/2023)
BLOCKED SHOTS	7		at Auburn (11/29/2023)
	5		at North Carolina (02/17/2024)
	5		Georgia Tech (01/27/2024)
	5		vs Fla. Atlantic (N) (11/26/2023)
TURNOVERS	19		Coppin St. (11/06/2023)
	18		at NC State (01/20/2024)
FOULS	26		Florida St. (02/13/2024)
	22		at NC State (01/20/2024)
	22		at Auburn (11/29/2023)

TEAM GAME LOWS

Virginia Tech - Game Lows			
POINTS	50		vs Fla. Atlantic (N) (11/26/2023)
	57		at Virginia (01/17/2024)
	57		at Auburn (11/29/2023)
	60		Campbell (11/15/2023)
	63		at Wake Forest (12/30/2023)
FIELD GOALS MADE	14		at Auburn (11/29/2023)
	20		vs Fla. Atlantic (N) (11/26/2023)
	20		vs Iowa St. (N) (11/24/2023)
FIELD GOAL ATTEMPTS	49		at NC State (01/20/2024)
	49		vs lowa St. (N) (11/24/2023)
FIELD GOAL PERCENTAGE	.275	(14-51)	at Auburn (11/29/2023)
	.333	(20-60)	vs Fla. Atlantic (N) (11/26/2023)
3 PT FG MADE	2		vs Fla. Atlantic (N) (11/26/2023)
	4		Campbell (11/15/2023)
3 PT FG ATTEMPTS	16		at Wake Forest (12/30/2023)
	17		American (12/21/2023)
	17		vs Fla. Atlantic (N) (11/26/2023)
3 PT FG PERCENTAGE	.118	(2-17)	vs Fla. Atlantic (N) (11/26/2023)
	.211	(4-19)	Campbell (11/15/2023)
FREE THROWS MADE	4		at Virginia (01/17/2024)
	5		Miami (FL) (01/13/2024)
FREE THROW ATTEMPTS	4		at Virginia (01/17/2024)
	6		Miami (FL) (01/13/2024)
FREE THROW PERCENTAGE	.500	(7-14)	at Miami (FL) (02/03/2024)
	.615	(8-13)	vs Fla. Atlantic (N) (11/26/2023)
REBOUNDS	20		Duke (01/29/2024)
	22		Boston College (01/23/2024)
ASSISTS	7		at Auburn (11/29/2023)
	8		vs Fla. Atlantic (N) (11/26/2023)
STEALS	1		at Wake Forest (12/30/2023)
	2		Georgia Tech (01/27/2024)
	2		at Florida St. (01/06/2024)
BLOCKED SHOTS	0		at Notre Dame (02/10/2024)
	0		vs Fla. Atlantic (N) (11/26/2023)
TURNOVERS	4		Duke (01/29/2024)
	5		vs South Carolina (N) (11/10/2023)
FOULS	10		Duke (01/29/2024)
	10		Clemson (01/10/2024)
	10		Valparaiso (12/09/2023)
	10		vs Fla. Atlantic (N) (11/26/2023)

OPPONENT GAME LOWS

Opponent - Game Lows			
POINTS	44		Campbell (11/15/2023)
	50		Valparaiso (12/09/2023)
	51		Vermont (12/16/2023)
	55		American (12/21/2023)
	55		Coppin St. (11/06/2023)
FIELD GOALS MADE	14		Campbell (11/15/2023)
	19		Coppin St. (11/06/2023)
FIELD GOAL ATTEMPTS	45		Florida St. (02/13/2024)
	50		vs Iowa St. (N) (11/24/2023)
FIELD GOAL PERCENTAGE	.275	(14-51)	Campbell (11/15/2023)
	.368	(21-57)	Vermont (12/16/2023)
3 PT FG MADE	2		at Auburn (11/29/2023)
	3		at Florida St. (01/06/2024)
	3		Valparaiso (12/09/2023)
3 PT FG ATTEMPTS	14		at Virginia (01/17/2024)
	15		at Florida St. (01/06/2024)
	15		American (12/21/2023)
3 PT FG PERCENTAGE	.125	(3-24)	Valparaiso (12/09/2023)
	.125	(2-16)	at Auburn (11/29/2023)
FREE THROWS MADE	5		Boston College (01/23/2024)
	5		American (12/21/2023)
	5		Vermont (12/16/2023)
	5		Valparaiso (12/09/2023)
FREE THROW ATTEMPTS	8		Clemson (01/10/2024)
	8		Valparaiso (12/09/2023)
	8		vs South Carolina (N) (11/10/2023)
FREE THROW PERCENTAGE	.455		American (12/21/2023)
	.556	(5-9)	Boston College (01/23/2024)
	.556	(5-9)	Vermont (12/16/2023)
REBOUNDS	22		Valparaiso (12/09/2023)
	22		Coppin St. (11/06/2023)
ASSISTS	5		Coppin St. (11/06/2023)
	7		Vermont (12/16/2023)
STEALS	1		Duke (01/29/2024)
	2		Georgia Tech (01/27/2024)
	2		Vermont (12/16/2023)
	2		vs South Carolina (N) (11/10/2023)
BLOCKED SHOTS	0		at Notre Dame (02/10/2024)
	0		American (12/21/2023)
TURNOVERS	5		Georgia Tech (01/27/2024)
	7		at Virginia (01/17/2024)
	7		at Wake Forest (12/30/2023)
FOULS	11		at Virginia (01/17/2024)
	12		Miami (FL) (01/13/2024)

GAME 2: SOUTH CAROLINA

GAME 1: COPPIN STATE

GAME 3: CAMPBELL

NC	тад					C	opp 16/23	I Bask bin S Casse 2023-2	t. at	t Vir	gin , Blar	ia Te	ech				Offici	als: Ma	ırk S	chnur, Isaac	Game Du Attend	ne: 8:01 PM ration: 1:53 ance: 8,925 'aul Tuomey
Copp	in St 55		Re	ecord: 0															_			
				FG	3P	FT		bour		Fo		ΤР	AS	то	sт		ocks	+/-			ng By Pe	
	Name		Min	M-A	M-A	M-A	OR		тот		FD					BS	BA		1*	st FG%	7-27	25.9%
4	Khali Horton		F 21:45	0-2	0-1	0-1	0	2	2	2	1	0	1	3	0	0	0	-19		3PT%	2-9	22.2%
35	Justin Winstor		F 18:55	2-9	2-5	6-6	0	2	2	3	4	12	1	2	0	1	1	-19		FT%	3-6	50%
2	Zahree Harris Preist Ryan		G 25:15	1-4	0-2	0-0	0	2	2	3	1	2	1	3	1 0	0	0	-30 -24	2 ^r	nd FG%	12-24	50.0%
23	Camaren Spa		G 25:32		1-2	2-2	0	2	2	1	2	7	1	0	1	0	2	-24		3PT%	3-8 9-12	37.5% 75%
0	Malik Battle	now (16:46		1-1	0-2	0	1	1	3	2	3	1	2	0	0	1	-20		FT% MEG%		
5	Greg Spurlock	,	07:01	0-0	0-0	0-2	0	1	1	3	2	0	0	2	0	1	0	-20	G	MFG% 3PT%	19-51 5-17	37.3% 29.4%
20	Toto Fagbenle		21:20		0-0	2-2	1	4	5	2	1	10	0	2	3	1	0	-31		5P1%	12-18	29.4%
10	Ryan Archey		19:13		0-2	0.2	1	4	1	3	1	8	0	0	0	0	0	-26	L			
33	Luka Tekavcio	-	10:05		0-2	1-2	0	1	1	1	2	1	0	2	1	0	0	-8		Dead	sall Hebo	unds: 4, 0
1	Daiguan Cope		05:14		0-0	0-0	0	1	1	0	0	0	0	1	0	0	0	-9				
24	Ronnie William		01:17	0-0	0-0	0-0	0	0	0	0	0	0	0	0	0	0	0	-3				
11	Donald Fergus		04:26		0-0	0-0	0	0	0	0	0	0	0	0	0	1	0	0				
Tear	•	5011	01.20	00	00		2	2	4	Ŭ		0	ÿ	2	Ŭ		Ŭ	Ŭ				
Tota				19-51	5-17	12-18	4	_	22	21	16	55	5	19	6	4	4	-45				
				1001	0	12 10		10			10	00		-		÷	Is::N					
				cord: 1										CIIII	icai	FOU	151	ONE				
virgi	nia Tech - 100		He	FG	-0 3P	FT	De	bour	ada	Fo	ulo		1	1	1	DL	ocks			Shootir	ng By Pe	riod
NO	Name		Min	M-A	M-A	M-A			тот	1	FD	TP	AS	то	ST	BS	BA	+/-	11	st FG%	13-30	43.3%
31	Robbie Beran		14:47	1-4	0-2	0-0	1	1	2	4	0	2	0	3	0	1	0	8	Ľ	3PT%	4-13	30.8%
15	Lynn Kidd	(22:53	6-6	0-0	2-5	3	8	11	1	4	14	0	3	0	1	0	25		FT%	15-19	78.9%
0	Hunter Cattoo			3-5	3-5	4-4	0	2	2	2	2	13	4	1	1	1	0	25	2	nd FG%	19-32	59.4%
2	MJ Collins	C	21:31	1-8	0-3	4-4	1	1	2	2	3	6	2	0	1	0	1	16	1	3PT%	9-18	50.0%
3	Sean Pedulla	c	26:16	5-11	3-7	2-2	1	3	4	2	4	15	10	2	2	0	0	24		FT%	8-10	80%
4	Mekhi Lona		22:06	2-4	0-1	2-4	1	3	4	3	2	6	3	0	2	0	1	32	G	M FG%	32-62	51.6%
23	Tyler Nickel		20:06	4-9	2-6	2-2	3	4	7	1	1	12	1	0	0	1	0	28	-	3PT%	13-31	41.9%
34	Mylyjael Potea	at	15:25	4-5	0-0	1-2	1	2	3	1	1	9	1	0	0	0	1	21		FT%	23-29	79.3%
13	Jaydon Young		13:39	2-4	2-3	2-2	0	2	2	0	1	8	5	1	2	0	1	19	-	Dead I	Ball Rebo	unds: 4, 1
10	Brandon Rech	steiner	11:24	3-4	2-3	4-4	1	1	2	0	3	12	3	0	1	0	0	18				
11	John Camden		05:36	1-2	1-1	0-0	0	2	2	0	0	3	0	1	0	0	0	9				
Tear	n						2	0	2			0		0								
Tota	ls			32-62	13-31	23-29	14	29	43	16	21	100	29	11	9	4	4	45				
													Te	chn	ical	Fou	Is::N	ONE				
	1	Eagles	Hoki	99							_											
Bigg	est lead		47 (2 nd		Points			Eagl	es I		es	Per	iod l	by P	erio	d Sc	oring	9				
		(,	,	,	Turno	vers		4		30				1s	at 2	nd	TOT					
_	Scoring Run	5(2 nd 6:26)	14(1 st 7	7:41)	Paint			18		36		Fo	gles	19	۰ L	36	55					
	d Changes		2			d Char	nce	2		8		La	9105	13	1		55					
-	es Tied)			reaks		2		10		Ho	kies	4	5 1	55	100	1				
Time	e with Lead	00:27	38:4	3	Bench	1		22		50				1				1				

NC	TAA,					Virg	jinia	a Te	ketbal ch at trum C 24 Mer	t So Center	uth , Cha	Ca	rolin	a							Game D Atten	ime: 9:30 uration: 2 dance: 6,7
/irai	nia Tech - 77		Re	cord: 1	-1												Offi	cials:	I ony G	ireene, 1 e	sd Valenti	ie, KB Bun
				FG	3P	FT	R	ebou	inds	Fo	uls	тр	AS	то	ST	Blo	cks	+/-		Shooti	ng By F	eriod
NO.	. Name		Min	M-A	M-A	M-A	OR	DR			FD		~5			BS	BA		1 st	FG%	11-30	36.7%
31	Robbie Beran	F	17:11	3-5	1-3	0-0	1	0	1	0	0	7	1	0	0	1	0	3		3PT%	2-14	14.39
	Lynn Kidd	С	26:28	5-7	0-0	2-2	1	5	6	2	2	12	2	2	2	0	0	4		FT%	7-8	87.5
0	Hunter Cattoor	G	40:00	4-12	3-10	2-2	0	4	4	3	4	13	0	0	0	0	0	-2	2 ^{ne}	FG%	15-22	68.25
2	MJ Collins	G	17:51	1-3	0-0	0-0	0	0	0	1	0	2	2	0	2	0	1	2		3PT%	5-8	62.5%
3	Sean Pedulla	G	38:29	7-13	3-6	9-11	1	8	9	1	5	26	5	2	1	0	1	-2		FT%	11-14	78.69
	Tyler Nickel		22:09	0-3	0-2	2-2	0	0	0	0	1	2	1	0	0	0	0	-4	GN	IFG%	26-52	50.09
	Mylyjael Poteat		13:30	3-3	0-0	3-4	1	0	1	2	3	9	0	1	1	0	0	-6		3PT%	7-22	31.89
4	Mekhi Long		22:51	3-5	0-0	0-1	1	0	1	3	1	6	2	0	2	0	0	-5		FT%	18-22	81.89
10	Brandon Rechsteiner		01:31	0-1	0-1	0-0	0	0	0	0	0	0	0	0	0	0	0	0		Dead	Ball Reb	ounds: 2
Tear	m						1	0	1			0		0								
Tota	als			26-52	7-22	18-22	6	17	23	12	16	77	13	5	8	1	2	-2				
Sout	h Carolina - 79		Re	cord: 2	_								16	echn	ical			ONE	_			
	h Carolina - 79 . Name		Re	FG M-A	-0 3P M-A	FT M-A		boui DR	nds TOT	Fo	uls FD	TP	AS	echn TO	ical ST		cks	ONE +/-	151	Shooti	ng By F	
		F	Min	FG	3P					PF	FD			то	ST	Blo BS	cks	+/-	1 st			57.7%
NO.	. Name	F	Min	FG M-A	3P M-A	M-A	OR	DR	тот			TP 19 2	AS			Blo	cks BA		1 st	FG%	15-26	57.79 54.59
NO. 2 4	. Name B.J. Mack		Min 25:46	FG M-A 9-16	3P M-A 1-4	M-A 0-1	OR 1	DR 5	тот 6	PF 3	FD 3	19	AS	то 1	ST 0	Blo BS 0	CKS BA	+/-	Ċ	FG% 3PT%	15-26 6-11	57.7% 54.5% 100%
NO. 2 4	. Name B.J. Mack Stephen Clark	F	Min 25:46 12:10 34:36	FG M-A 9-16 1-3	3P M-A 1-4 0-0	M-A 0-1 0-0	0R 1 1	DR 5 1	тот 6 2	РF 3 1	FD 3 0	19 2	AS 1	TO 1 0	ST 0 0	Blo BS 0	Cks BA 0 1	+/- -3 -5	Ċ	FG% 3PT% FT%	15-26 6-11 2-2	57.79 54.59 1009 55.29
NO. 2 4 10	. Name B.J. Mack Stephen Clark Myles Stute	F	Min 25:46 12:10 34:36 28:40	FG M-A 9-16 1-3 7-11	3P M-A 1-4 0-0 5-6	M-A 0-1 0-0 2-2	OR 1 1 3	DR 5 1 2	тот 6 2 5	PF 3 1 3	FD 3 0 2	19 2 21	AS 1 1 0	TO 1 0 1	ST 0 0 0	Blo BS 0 0 0	0 1 0	+/- -3 -5 5	Ċ	FG% 3PT% FT% ³ FG%	15-26 6-11 2-2 16-29	57.79 54.59 1009 55.29 40.09
NO. 2 4 10 5	Name B.J. Mack Stephen Clark Myles Stute Meechie Johnson	F	Min 25:46 12:10 34:36 28:40	FG M-A 9-16 1-3 7-11 4-8	3P M-A 1-4 0-0 5-6 1-4	M-A 0-1 0-0 2-2 2-2	OR 1 3 0	DR 5 1 2 4	тот 6 2 5 4	PF 3 1 3 1	FD 3 0 2 1	19 2 21 11	AS 1 1 0 5	TO 1 0 1 4	ST 0 0 0	Blo BS 0 0 0 0	0 0 0 0 0	+/- -3 -5 5 -7	2 ⁿ	FG% 3PT% FT% ¹ FG% 3PT%	15-26 6-11 2-2 16-29 4-10	57.7% 54.5% 100% 55.2% 40.0% 83.3%
NO. 2 4 10 5 55	. Name B.J. Mack Stephen Clark Myles Stute Meechie Johnson Ta'lon Cooper	F	Min 25:46 12:10 34:36 28:40 31:16	FG M-A 9-16 1-3 7-11 4-8 5-8	3P M-A 1-4 0-0 5-6 1-4 2-4	M-A 0-1 0-0 2-2 2-2 0-0	OR 1 1 3 0 0	DR 5 1 2 4 2	тот 6 2 5 4 2	PF 3 1 3 1 2	FD 3 0 2 1	19 2 21 11 12	AS 1 1 0 5 7	TO 1 0 1 4 0	ST 0 0 0 0	Blo BS 0 0 0 0 0	0 8A 0 1 0 0 0 0	+/- -3 -5 5 -7 0	2 ⁿ	FG% 3PT% FT% ¹ FG% 3PT% FT%	15-26 6-11 2-2 16-29 4-10 5-6	57.79 54.59 1009 55.29 40.09 83.39 56.49
NO. 2 4 10 5 55 1	Name B.J. Mack Stephen Clark Myles Stute Meechie Johnson Ta'lon Cooper Jacobi Wright Zachary Davis	F	Min 25:46 12:10 34:36 28:40 31:16 22:13	FG M-A 9-16 1-3 7-11 4-8 5-8 4-7	3P M-A 1-4 0-0 5-6 1-4 2-4 1-2	M-A 0-1 0-0 2-2 2-2 2-2 0-0 3-3	OR 1 3 0 0 0	DR 5 1 2 4 2 1	тот 6 2 5 4 2 1	PF 3 1 3 1 2 2	FD 3 0 2 1 1 2	19 2 21 11 12 12	AS 1 1 0 5 7 0	TO 1 0 1 4 0 2	ST 0 0 0 0 0 1	Blo BS 0 0 0 0 0 0 0	0 BA 0 1 0 0 0 0 0	+/- -3 -5 5 -7 0 8	2 ⁿ	FG% 3PT% FT% FG% 3PT% FT%	15-26 6-11 2-2 16-29 4-10 5-6 31-55	57.79 54.59 1009 55.29 40.09 83.39 56.49 47.69
NO 2 4 10 5 55 1 12	Name B.J. Mack Stephen Clark Myles Stute Meechie Johnson Ta'lon Cooper Jacobi Wright Zachary Davis	F	Min 25:46 12:10 34:36 28:40 31:16 22:13 17:31	FG M-A 9-16 1-3 7-11 4-8 5-8 4-7 0-1	3P M-A 1-4 0-0 5-6 1-4 2-4 1-2 0-1	M-A 0-1 0-0 2-2 2-2 2-2 0-0 3-3 0-0	0R 1 3 0 0 0 0 0	DR 5 1 2 4 2 1 0	TOT 6 2 5 4 2 1 0	PF 3 1 3 1 2 2 1	FD 3 0 2 1 1 2 1	19 2 21 11 12 12 0	AS 1 1 0 5 7 0 0	TO 1 0 1 4 0 2 0	ST 0 0 0 0 1 1	Blo BS 0 0 0 0 0 0 0 1	0 BA 0 1 0 0 0 0 0 0	+/- -3 -5 5 -7 0 8 4	2 ⁿ	FG% 3PT% FT% 3PT% FT% FG% 3PT% FT%	15-26 6-11 2-2 16-29 4-10 5-6 31-55 10-21 7-8	57.79 54.59 1009 55.29 40.09 83.39 56.49 47.69 87.59
NO. 2 4 10 5 55 1 12 15	Name B.J. Mack Stephen Clark Myles Stute Meechie Johnson Ta'lon Cooper Jacobi Wright Zachary Davis Morris Ugusuk Berjamin Bosmans- Verdonk	F	Min 25:46 12:10 34:36 28:40 31:16 22:13 17:31 12:24	FG M-A 9-16 1-3 7-11 4-8 5-8 4-7 0-1 0-0	3P M-A 1-4 0-0 5-6 1-4 2-4 1-2 0-1 0-0	M-A 0-1 0-0 2-2 2-2 0-0 3-3 0-0 0-0	OR 1 1 3 0 0 0 0 0 0	DR 5 1 2 4 2 1 0 1	TOT 6 2 5 4 2 1 0 1	PF 3 1 3 1 2 2 1 1	FD 3 0 2 1 1 2 1 2 1 0	19 2 21 11 12 12 0 0	AS 1 1 0 5 7 0 0 2	TO 1 0 1 4 0 2 0 1	ST 0 0 0 0 1 1 0	Blo BS 0 0 0 0 0 0 1 1	Cks BA 0 1 0 0 0 0 0 0 0	+/- -3 -5 5 -7 0 8 4 3	2 ⁿ	FG% 3PT% FT% 3PT% FT% FG% 3PT% FT%	15-26 6-11 2-2 16-29 4-10 5-6 31-55 10-21 7-8	57.79 54.59 1009 55.29 40.09 83.39 56.49 47.69 87.59
NO 2 4 10 5 55 1 12 15 31	Name B.J. Mack Stephen Clark Myles Stute Meechie Johnson Ta'ton Cooper Jacobi Wright Zachary Davis Morris Ugusuk Benjamin Bosmans- Verdonk m	F	Min 25:46 12:10 34:36 28:40 31:16 22:13 17:31 12:24	FG M-A 9-16 1-3 7-11 4-8 5-8 4-7 0-1 0-0	3P M-A 1-4 0-0 5-6 1-4 2-4 1-2 0-1 0-0 0-0	M-A 0-1 0-0 2-2 2-2 0-0 3-3 0-0 0-0 0-0 0-0	OR 1 1 3 0 0 0 0 0 0 3	DR 5 1 2 4 2 1 0 1 4	TOT 6 2 5 4 2 1 0 1 7	PF 3 1 3 1 2 2 1 1	FD 3 0 2 1 1 2 1 0 2	19 2 21 11 12 12 0 0 2	AS 1 1 0 5 7 0 0 2	TO 1 0 1 4 0 2 0 1 1 1	ST 0 0 0 0 1 1 0	Blo BS 0 0 0 0 0 0 1 1	Cks BA 0 1 0 0 0 0 0 0 0	+/- -3 -5 5 -7 0 8 4 3	2 ⁿ	FG% 3PT% FT% 3PT% FT% FG% 3PT% FT%	15-26 6-11 2-2 16-29 4-10 5-6 31-55 10-21 7-8	57.79 54.59 1009 55.29 40.09 83.39 56.49 47.69 87.59
NO. 2 4 10 5 55 1 12 15 31 Teal	Name B.J. Mack Stephen Clark Myles Stute Meechie Johnson Ta'ton Cooper Jacobi Wright Zachary Davis Morris Ugusuk Benjamin Bosmans- Verdonk m	F	Min 25:46 12:10 34:36 28:40 31:16 22:13 17:31 12:24	FG M-A 9-16 1-3 7-11 4-8 5-8 4-7 0-1 0-0 1-1	3P M-A 1-4 0-0 5-6 1-4 2-4 1-2 0-1 0-0 0-0	M-A 0-1 0-0 2-2 2-2 0-0 3-3 0-0 0-0 0-0 0-0	0R 1 1 3 0 0 0 0 0 0 0 0 0 3 0	DR 5 1 2 4 2 1 0 1 4 2 2 2	TOT 6 2 5 4 2 1 0 1 7 2	PF 3 1 3 1 2 2 1 1 1 2	FD 3 0 2 1 1 2 1 0 2	19 2 21 11 12 12 0 0 2 0	AS 1 1 1 0 5 7 0 0 2 0 16	TO 1 1 1 4 0 2 0 1 1 1 0 10	ST 0 0 0 0 1 1 1 0 0 0	Blo BS 0 0 0 0 0 0 0 1 1 1 0	Cks BA 0 1 0 0 0 0 0 0 0 0 0 0 1	+/- -3 -5 5 -7 0 8 4 3 5	2 ⁿ	FG% 3PT% FT% 3PT% FT% FG% 3PT% FT%	15-26 6-11 2-2 16-29 4-10 5-6 31-55 10-21 7-8	57.79 54.59 1009 55.29 40.09 83.39 56.49 47.69 87.59
NO. 2 4 10 5 55 1 12 15 31 Teal	Name B.J. Mack Stephen Clark Myles Stute Meechie Johnson Ta'ton Cooper Jacobi Wright Zachary Davis Morris Ugusuk Benjamin Bosmans- Verdonk m	F	Min 25:46 12:10 34:36 28:40 31:16 22:13 17:31 12:24	FG M-A 9-16 1-3 7-11 4-8 5-8 4-7 0-1 0-0 1-1 31-55	3P M-A 1-4 0-0 5-6 1-4 2-4 1-2 0-1 0-0 0-0 0-0 5 10-21	M-A 0-1 0-0 2-2 2-2 0-0 3-3 0-0 0-0 0-0 0-0 7-8	0R 1 1 3 0 0 0 0 0 0 0 0 0 3 0	DR 5 1 2 4 2 1 0 1 4 2 2 22	TOT 6 2 5 4 2 1 0 1 7 2 30	PF 3 1 3 1 2 2 1 1 2 16	FD 3 0 2 1 1 2 1 0 2 12 12	19 2 21 11 12 12 0 0 2 79	AS 1 1 1 0 5 7 0 0 2 0 16 Te	TO 1 0 1 4 0 2 0 1 1 1 0 10 echn	ST 0 0 0 0 1 1 1 0 0 2 2	Blo BS 0 0 0 0 0 0 0 1 1 1 0 7 Foul	CKS BA 0 1 0 0 0 0 0 0 0 0 0 0 0 0 0 0 0	+/- -3 -5 5 -7 0 8 4 3 5	2 ⁿ	FG% 3PT% FT% 3PT% FT% FG% 3PT% FT%	15-26 6-11 2-2 16-29 4-10 5-6 31-55 10-21 7-8	57.79 54.59 1009 55.29 40.09 83.39 56.49 47.69 87.59
NO. 2 4 10 5 55 1 12 15 31 Tear Tota	Name B.J. Mack Stephen Clark Myles Stute Meachie Johnson Ta'hon Cooper Jacobi Wright Zachary Davis Morris Ugusuk Benjamin Bosmans- Verdonk m	F G G	Min 25:46 12:10 34:36 28:40 31:16 22:13 17:31 12:24 15:24 USC	FG M-A 9-16 1-3 7-11 4-8 5-8 4-7 0-1 0-0 1-1 31-55	3P M-A 1-4 0-0 5-6 1-4 2-4 1-2 0-1 0-0 0-0 5 10-21 Points	M-A 0-1 0-0 2-2 2-2 0-0 3-3 0-0 0-0 0-0 0-0 7-8	0R 1 1 3 0 0 0 0 0 0 0 0 0 3 0	DR 5 1 2 4 2 1 0 1 4 2 22 22 VT	TOT 6 2 5 4 2 1 0 1 7 2 30 US	PF 3 1 3 1 2 2 1 1 2 16	FD 3 0 2 1 1 2 1 0 2 12 12	19 2 21 11 12 12 0 0 2 79	AS 1 1 1 0 5 7 0 0 2 0 16 Te	TO 1 0 1 4 0 2 0 1 1 0 10 echn	ST 0 0 0 0 1 1 0 0 2 ical	Blo BS 0 0 0 0 0 0 1 1 1 0 2 Foul	CKS BA 0 1 0 0 0 0 0 0 0 0 0 0 0 0 0 0 0	+/- -3 -5 5 -7 0 8 4 3 5	2 ⁿ	FG% 3PT% FT% 3PT% FT% FG% 3PT% FT%	15-26 6-11 2-2 16-29 4-10 5-6 31-55 10-21 7-8	57.79 54.59 1009 55.29 40.09 83.39 56.49 47.69 87.59
NO. 2 4 10 5 55 1 12 15 31 Tear Tota Bigg	Name B.J. Mack Stephen Clark Myles Stute Mecchie Johnson Ta'on Cooper Jacobi Wright Zachary Davis Morris Ugusuk Benjamin Bosmans- Verdont m M	F F G G 3) 1	Min 25:46 12:10 34:36 28:40 31:16 22:13 17:31 12:24 15:24 USC	FG M-A 9-16 1-3 7-11 4-8 5-8 5-8 4-7 0-1 0-0 1-1 31-55	3P M-A 1-4 0-0 5-6 1-4 2-4 1-2 0-1 0-0 0-0 0-0 5 10-21	M-A 0-1 0-0 2-2 2-2 0-0 3-3 0-0 0-0 0-0 0-0 7-8	0R 1 1 3 0 0 0 0 0 0 0 0 0 3 0	DR 5 1 2 4 2 1 0 1 4 2 2 22	TOT 6 2 5 4 2 1 0 1 7 2 30	PF 3 1 2 2 1 2 1 2 1 2 1 2 1 2 1 2 1 2 1 2 1 2 1 2 1 2 1 2 1 2 1 1 2 2 1 1 1 2 2 1 1 1 2 2 1 1 1 1 1 1 1 1 1 1 1 1 1	FD 3 0 2 1 1 2 1 0 2 12 12	19 2 21 11 12 12 0 0 2 79	AS 1 1 1 0 5 7 0 0 2 0 16 Te	TO 1 0 1 4 0 2 0 1 1 1 0 10 echn	ST 0 0 0 0 1 1 0 0 2 ical	Blo BS 0 0 0 0 0 0 0 1 1 1 0 7 Foul	CKS BA 0 1 0 0 0 0 0 0 0 0 0 0 0 0 0 0 0	+/- -3 -5 5 -7 0 8 4 3 5	2 ⁿ	FG% 3PT% FT% 3PT% FT% FG% 3PT% FT%	15-26 6-11 2-2 16-29 4-10 5-6 31-55 10-21 7-8	57.79 54.59 1009 55.29 40.09 83.39 56.49 47.69 87.59
NO. 2 4 10 5 55 1 12 15 31 Teal Tota Bigg Bes	Name B.J. Mack B.J. Mack Stephen Clark Myles Stute Meschie Johnson Ta'hon Cooper Jacobi Wright Zachary Davis Morris Ugusuk Berjamin Bosmans- Verdonk m als yest lead 5(1*16:1 t Scoring Run 5(1*16:1)	F F G G 3) 1	Min 25:46 12:10 34:36 28:40 31:16 22:13 17:31 12:24 15:24 USC 0 (1 st 5	FG M-A 9-16 1-3 7-11 4-8 5-8 4-7 0-1 0-0 1-1 31-55 24) 	3P M-A 1-4 0-0 5-6 1-4 2-4 1-2 0-1 0-0 0-0 5 10-21 Points Turnov	M-A 0-1 0-0 2-2 2-2 2-2 0-0 3-3 3-3 0-0 0-0 0-0 0-0 0-0 7-8 7-8	OR 1 1 3 0 0 0 0 0 3 0 8	DR 5 1 2 4 2 1 0 1 4 2 2 2 2 2 2 2 7 1 1	TOT 6 2 5 4 2 5 4 2 1 0 1 7 7 2 30 US 7	PF 3 1 3 1 2 2 1 1 2 1 1 2 1 1 2 1 1 2 1 1 2 1 1 2 1 1 2 1 1 2 1 1 2 1 1 2 1 1 2 1 1 1 2 2 1 1 1 2 2 1 1 1 2 2 1 1 1 2 2 1 1 1 2 2 1 1 1 2 2 1 1 1 2 2 1 1 1 2 2 1 1 1 2 2 1 1 1 2 2 1 1 1 2 2 1 1 1 2 2 1 1 1 2 2 1 1 1 2 2 1 1 1 2 2 1 1 1 2 2 1 1 1 2 2 1 1 2 2 1 1 2 2 1 1 2 2 1 1 2 2 1 1 2 2 1 1 2 2 1 1 2 2 1 1 2 2 1 1 2 2 1 1 2 2 1 1 2 2 1 1 2 2 1 1 2 2 1 1 1 2 2 1 1 2 2 1 1 2 2 1 1 2 2 1 1 1 2 2 1 1 1 2 2 1 1 1 2 1 1 1 1 1 2 1 1 1 1 1 1 1 1 1 1 1 1 1	FD 3 0 2 1 1 2 1 0 2 12 12	19 2 21 11 12 12 0 2 0 79	AS 1 1 1 0 5 7 0 0 2 0 16 Te	TO 1 0 1 4 0 2 0 1 1 0 10 echn	ST 0 0 0 1 1 1 0 0 2 iical	Blo BS 0 0 0 0 0 0 1 1 1 0 2 Foul	CKS BA 0 1 0 0 0 0 0 0 0 0 0 0 0 0 0 0 0	+/- -3 -5 5 -7 0 8 4 3 5	2 ⁿ	FG% 3PT% FT% 3PT% FT% FG% 3PT% FT%	15-26 6-11 2-2 16-29 4-10 5-6 31-55 10-21 7-8	57.79 54.59 1009 55.29 40.09 83.39 56.49 47.69 87.59
NO. 2 4 10 5 55 1 12 15 31 Tean Tota Bigg Bess Lead Time	Name B.J. Mack B.J. Mack Stephen Clark Myles Stute Meschie Johnson Ta'hon Cooper Jacobi Wright Zachary Davis Morris Ugusuk Benjamin Bosmans- Verdonk m ats Perdonk Tgest lead 5 (1 st 16:1	F F G G 3) 1 3) 1	Min 25:46 12:10 34:36 28:40 31:16 22:13 17:31 12:24 15:24 USC 0 (1 st 5	FG M-A 9-16 1-3 7-11 4-8 5-8 4-7 0-1 0-0 1-1 31-55 224 200	3P M-A 1-4 0-0 5-6 1-4 2-4 1-2 0-1 0-0 0-0 5 10-21 Points Turnov Paint	M-A 0-1 0-0 0-0 2-2 2-2 0-0 3-3 0-0	OR 1 1 3 0 0 0 0 0 3 0 8	DR 5 1 2 4 2 1 0 1 4 2 2 2 2 2 2 VT 36	TOT 6 2 5 4 2 1 0 1 7 2 30 US 7 36	PF 3 1 3 1 2 2 1 1 2 16 6 6 6 6 6 6 6 6 6 6 6 6	FD 3 0 2 1 1 2 1 0 2 12 12 Per	19 2 21 11 12 0 0 2 0 79 iod	AS 1 1 1 0 5 7 0 0 2 0 16 Te by Pe 1st	TO 1 0 1 4 0 2 0 1 1 0 10 echnological 2n	ST 0 0 0 0 1 1 0 0 2 iical 3 5	Blo BS 0 0 0 0 0 0 0 1 1 1 0 2 Foul	CKS BA 0 1 0 0 0 0 0 0 0 0 0 0 0 0 0 0 0	+/- -3 -5 5 -7 0 8 4 3 5	2 ⁿ	FG% 3PT% FT% 3PT% FT% FG% 3PT% FT%	15-26 6-11 2-2 16-29 4-10 5-6 31-55 10-21 7-8	eriod 57.79 1009 55.29 40.09 83.39 56.49 87.59 87.59 ounds: 0,

GAME 4: WOFFORD

NC	744					č	am	Case	sketbal ell at sell Coli	Vir	gini n, Blac	a Te	ch								Game Du	ne: 6:00 PM ration: 1:52 ance: 5,899
								LOLO	24 110		wante i					c	fficial	: Ted	Valen	ine, Doug S	Shows, Ant	hony Eades
Cam	obell - 44		Re	cord: 1-	ī.		_			-		_							-			
				FG	3P	FT	Re	bou	inds	Fo	ouls	ΤР	46	то	sт	Blo	cks	+/-			ng By Pe	riod
NO	Name		Min	M-A	M-A	M-A	OR	DR	TOT	PF	FD		2	10	5	BS	BA	T /-	1 ^s	FG%	4-21	19.0%
22	Laurynas Vaistaras	F	16:07	0-6	0-3	3-4	1	4	5	3	2	3	1	1	0	0	1	-13		3PT%	1-8	12.5%
0	Gediminas Mokseckas	G	25:38	2-5	1-3	0-0	1	1	2	1	0	5	2	2	0	0	0	-20		FT%	7-8	87.5%
1	Tasos Cook	G	13:41	1-2	1-1	0-0	0	1	1	0	0	3	0	2	0	0	1	-12	2 ⁿ	d FG%	10-30	33.3%
10	Mason Grant	G	18:54	0-4	0-0	0-0	1	2	3	3	0	0	0	1	0	2	0	-17		3PT%	4-11	36.4%
30	Anthony Dell'Orso	G	38:33	2-13	1-3	1-3	2	6	8	0	3	6	4	5	0	0	1	-14		FT%	4-8	50%
2	Colby Duggan		16:11	1-2	1-2	0-0	0	1	1	2	0	3	1	0	0	0	0	1	GI	/ FG%	14-51	27.5%
13	Jasin Sinani		26:30	2-5	1-3	0-0	2	3	5	1	0	5	0	0	0	1	0	-6		3PT%	5-19	26.3%
35	Alex Kotov		23:53	2-6	0-1	5-6	1	3	4	1	3	9	2	2	3	0	0	-3		FT%	11-16	68.8%
5	Elijah Walsh		20:33	4-8	0-3	2-3	3	3	6	2	3	10	0	1	1	0	0	4		Dead I	Ball Rebo	unds: 3, 0
Tea	n						3	0	3			0		2								
Tota	ls			14-51	5-19	11-16	14	24	38	13	11	44	10	16	4	3	3	-16				
													T	echn	ical	Fou	ls::N	ONE				
Virgi	nia Tech - 60		Re	cord: 2-	1																	
				FG	3P	FT	Re	ebou	unds	Fo	ouls	ΤР		то	OT	Blo	ocks			Shootir	ng By Pe	riod
NO	Name		Min	M-A	M-A	M-A	OR	DR	тот	PF	FD	11	AS	10	51	BS	BA	+/-	1 ⁵	FG%	10-28	35.7%
31	Robbie Beran	F	27:49	2-5	0-2	2-2	0	3	3	1	1	6	1	0	2	2	1	15		3PT%	1-11	9.1%

NO.	Name	Min	M-A	M-A	M-A	OR	DR	тот	PF	FD					BS	BA		1 st FG%	10-28	35.7%
31	Robbie Beran F	27:49	2-5	0-2	2-2	0	3	3	1	1	6	1	0	2	2	1	15	3PT%	1-11	9.1%
15	Lynn Kidd C	24:48	9-12	0-0	6-7	5	10	15	2	4	24	1	2	0	0	0	11	FT%	5-6	83.3%
0	Hunter Cattoor 0	35:01	4-11	4-9	0-0	0	4	4	0	2	12	0	0	0	0	0	15	2 nd FG%	12-30	40.0%
2	MJ Collins 0	32:44	2-10	0-3	0-0	0	3	3	0	0	4	4	1	2	1	0	17	3PT%	3-8	37.5%
3	Sean Pedulla 0	25:50	2-9	0-3	1-2	0	2	2	4	3	5	5	1	2	0	1	17	FT%	7-9	77.8%
4	Mekhi Long	13:05	0-2	0-0	1-2	1	1	2	2	2	1	0	1	0	0	0	1	GM FG%	22-58	37.9%
34	Mylyjael Poteat	14:18	3-4	0-0	2-2	2	1	3	1	1	8	0	1	0	0	1	5	3PT%	4-19	21.1%
13	Jaydon Young	12:15	0-4	0-2	0-0	0	0	0	0	0	0	1	0	0	0	0	0	FT%	12-15	80.0%
10	Brandon Rechsteiner	14:10	0-1	0-0	0-0	0	0	0	1	0	0	2	0	0	0	0	-1	Dead	Ball Rebo	ounds: 6, 0
Tear	n					1	1	2			0		1							
			00.50	4.40	10.15	0	05	0.4		40	00		-	•	•	0	4.0			

4-19 12-15 9 25 34 11 13 60 14 7 6 3 3 16 Technical Fouls::NONE

	CU	Hokies							
D:			Points from	CU	Hokies	Period by	/ Per	iod Se	corina
		19 (2 nd 15:05)	Turnovers	9	12		1st	2nd	TOT
Best Scoring Run	7(2 nd 13:10)	10(1 st 13:45)	Paint	18	30		40	-	
Lead Changes		0	Second Chance	14	11	CU	16	28	44
Times Tied		1	Fast Breaks	4	6	Hokies	26	34	60
Time with Lead	00:00	37:52	Bench	27	9	nukles	20	34	00

NC	A A)						11/1			I Colis 4 Men				g, Va.									
									023-2	4 WICH	15 Da	skeit	-aii				Offic	ials: i	Raymie	Styon	s, Justin P	orterfield,	Chase Sh
Noffo	ord - 76				ord: 2																		
					FG	3P	FT	Re	bou	nds	Fo		тр	AS	то	ст	Blo	cks	+/-		Shooti	ng By Pe	eriod
	Name				M-A	M-A	M-A	OR	DR	тот	PF			ç	.0	5	BS	BA		1 st	FG%	13-26	50.0%
14	Kyler Filewich		22:		2-5	0-0	4-7	6	4	10	2	5	8	1	3	0	0	0	-15		3PT%	6-14	42.99
0	Jackson Sivill				5-11	3-8	0-0	0	2	2	3	1	13	3	2	0	2	1	-22		FT%	1-1	100%
2	Dillon Bailey	C	3 23:	:43	4-7	2-4	2-2	0	1	1	2	4	12	0	2	0	0	1	-15	2nd	FG%	13-35	37.19
5	Chase Martin	C			0-3	0-1	0-0	0	3	3	2	1	0	1	2	0	0	0	-16		3PT%	7-17	41.29
10	Corey Tripp	0			5-12	3-8	1-2	1	4	5	3	3	14	2	3	0	0	0	-20		FT%	10-15	66.79
11	Quentin Meza	L	21:		2-5	2-4	2-2	0	0	0	0	3	8	1	1	0	0	0	-8	GN	FG%	26-61	42.69
32	Jeremy Loren		23:		2-5	0-1	2-3	1	2	3	2	3	6	1	2	1	2	1	-10		3PT%	13-31	41.99
1	Chase Cormie		18:		4-7	3-4	0-0	0	1	1	1	0	11	2	0	2	0	0	-4		FT%	11-16	68.89
24	Belal El Shake	ery	15:	:10	2-6	0-1	0-0	1	0	1	5	0	4	2	0	0	0	1	0		Dead	Ball Rebo	unds: 2,
Tear	n							1	1	2			0		0								
Tota	ls			2	26-61	13-31	11-16	10	18	28	20	20	76	13	15	3	4	4	-22				
/irgiı	nia Tech - 98		1	Reco	FG	-1 3P	FT	D,	hou	inds	Ee	uls		1	1	1	Pla	cks	1		Shooti	ng By Pe	riod
NO	Name		14	lin	M-A	M-A	M-A			TOT		FD	TΡ	AS	то	ST	BS	BA	+/-	1st		14-31	45.29
31	Robbie Beran		= 23		1-3	0-1	1-2	0	4	4	4	1	3	1	3	1	3	0	19		3PT%	6-11	54.59
	Lynn Kidd			:55	6-8	0-0	8-8	2	5	7	1	5	20	3	0	0	1	0	16		FT%	9-9	1009
0	Hunter Cattoo			:48	5-8	4-7	3-3	0	2	2	2	3	17	3	2	1	0	0	25	200	FG%	19-27	70.49
2	MJ Collins	0	3 26:	:23	2-5	0-0	2-2	0	3	3	1	3	6	3	0	0	0	1	13	-	3PT%	4-9	44.49
3	Sean Pedulla	c	3 23:	:01	9-16	0-0	1-2	1	4	5	2	2	19	2	1	0	0	3	16		FT%	13-17	76.59
4	Mekhi Long		18:	:08	2-5	0-2	2-2	0	3	3	5	1	6	1	2	1	0	0	8	GN	FG%	33-58	56.99
34	Mylyjael Potea	at	14:	:19	2-3	0-0	0-0	3	2	5	2	1	4	2	2	1	0	0	9		ЗРТ%	10-20	50.09
23	Tyler Nickel		22:	:19	3-3	3-3	5-7	1	0	1	2	4	14	2	0	2	0	0	4		FT%	22-26	84.69
10	Brandon Rech	nsteiner	15:	:32	2-4	2-4	0-0	0	1	1	0	0	6	2	0	0	0	0	14	_	Dead	Ball Rebo	unds: 2,
13	Jaydon Young	3	03:	:57	0-1	0-1	0-0	0	1	1	1	0	0	1	0	0	0	0	-6				
11	John Camden		03:	:13	1-2	1-2	0-0	0	1	1	0	0	3	0	0	0	0	0	-8				
Tear	n							2	1	3			0		1								
Tota	lls			3	33-58	10-20	22-26	9	27	36	20	20	98	20	11	6	4	4	22				
					_									Te	chn	ical	Foul	s::N	ONE				
D:-	and load	WOF		okies	-	Points	from	ľ		Hol	kies	P	erio	d bv	Per	iod	Scor	ing					
		- ()		2 nd 3:	/	Turnov	/ers		7	2	23	It			1st			DT					
	Scoring Run	9(2 nd 0:29)	12(2	2 nd 3::	37)	Paint			24		4	It	wo	Ē	33	43		6					
1 000	0					C					0	11	vv U	/F									

Official Basketball Box Score - Final Wofford at Virginia Tech Game Time: 5:01 PM Game Duration: 1:59

Biggest lead									
55			Turnovers	7	23		1st	2nd	TOT
Best Scoring Run	9(2 nd 0:29)	12(2nd 3:37)	Paint	24	44			-	70
Lead Changes		0	Second Chance	14	18	WOF	33	43	76
Times Tied		0	Fast Breaks	1	19	Hokies	43	55	98
Time with Lead	00:00	39:00	Bench	29	33	nokies	43	55	98

GAME 6: IOWA STATE

GAME 5: BOISE STATE

NC	ZAA.						Bois	l Bask se St Farm F 2023-2	at V	Virg	inia Lake	Te Buer	ch	a, Fla.		0	ficials	: Do	in Sim	ions Chan	Game Du Attend	me: 8:00 PM iration: 2:00 lance: 2,459 Nomi Kidwa
Boise	St 75		Re	cord: 2-	2																	
				FG	3P	FT	Re	bour	nds	Fo	uls			-		Blo	cks			Shooti	ng By Pe	eriod
NO.	Name		Min	M-A	M-A	M-A	OR	DR	тот	PF	FD	TP	AS	то	ST	BS	BA	+/-	1 ⁵	FG%	17-35	48.6%
2	Tyson Degenhart	F	36:26	5-7	0-1	8-9	3	5	8	2	10	18	2	0	0	2	0	-1		3PT%	5-12	41.7%
31	Cam Martin	F	27:13	2-6	0-1	4-4	1	3	4	2	4	8	1	3	1	0	1	-7		FT%	2-4	50%
11	Chibuzo Aabo	G	36:07	6-12	3-8	0-0	1	8	9	4	1	15	1	2	0	0	0	-2	2 ⁿ	d FG%	10-22	45.5%
12	Max Rice	G	33:39	5-12	2-7	0-0	0	5	5	3	1	12	2	6	0	0	0	-3	-	3PT%	3-9	33.3%
15	Jace Whiting	G	19:16	2-4	0-0	0-0	0	1	1	1	0	4	0	1	2	0	1	-1		FT%	11-12	91.7%
0	Roddie Anderson III		13:08	1-5	1-2	0-0	0	1	1	3	0	3	2	1	0	0	1	-5	GI	M FG%	27-57	47.4%
1	O'Mar Stanley		25:34	5-9	2-2	1-3	1	2	3	2	3	13	2	1	0	0	1	-8		3PT%	8-21	38.1%
5	RJ Keene		06:08	1-2	0-0	0-0	1	1	2	2	0	2	0	0	0	1	0	-5		FT%	13-16	81.3%
3	Kobe Young		01:32	0-0	0-0	0-0	0	0	0	1	0	0	0	0	0	0	0	-1	-	Dead	Ball Rebo	unds: 1. 0
13	Andrew Meadow		00:57	0-0	0-0	0-0	0	1	1	0	0	0	0	0	0	0	0	-2				
Tear	n						1	0	1			0		2								
Tota	ls			27-57	8-21	13-16	8	27	35	21	19	75	10	16	3	3	4	-7				
	nia Tech - 82																					
				FG	3P	FT		bou		Fo		тр	AS	то	ST	Blo		+/-	Γ		ng By Pe	
NO.	Name		Min	FG M-A	3P M-A	M-A	OR	DR	тот	PF	FD	ΤР	AS	то	ST	BS	ва	+/-	1 ^s	FG%	14-29	48.3%
NO. 31	Robbie Beran	F	Min 28:22	FG M-A 1-3	3P M-A 0-0	M-A 2-2	OR 0	DR 3	тот 3	PF 4	FD 1	4	1	1	1	BS 2	ва 1	-5	15	FG% 3PT%	14-29 4-10	48.3% 40.0%
NO. 31 15	Robbie Beran Lynn Kidd	C	Min 28:22 28:52	FG M-A 1-3 6-8	3P M-A 0-0 0-0	M-A 2-2 7-7	оя 0 1	DR 3 5	тот 3 6	PF 4 2	FD 1 6	4 19	1	1	1	BS 2 0	ва 1 0	-5 11		FG% 3PT% FT%	14-29 4-10 12-13	48.3% 40.0% 92.3%
NO. 31 15 0	Robbie Beran Lynn Kidd Hunter Cattoor	G	Min 28:22 28:52 36:51	FG M-A 1-3 6-8 5-11	3P M-A 0-0 0-0 5-10	M-A 2-2 7-7 4-5	0R 0 1 0	DR 3 5 1	тот 3 6 1	PF 4 2 3	FD 1 6 4	4 19 19	1 1	1 1 1	1 1 1	BS 2 0	BA 1 0	-5 11 13		FG% 3PT% FT% FG%	14-29 4-10 12-13 12-26	48.3% 40.0% 92.3% 46.2%
NO. 31 15 0 2	Robbie Beran Lynn Kidd Hunter Cattoor MJ Collins	G	Min 28:22 28:52 36:51 08:19	FG M-A 1-3 6-8 5-11 0-3	3P M-A 0-0 0-0 5-10 0-1	M-A 2-2 7-7 4-5 0-0	0R 1 0 0	DR 3 5 1 0	тот 3 6 1 0	PF 4 2 3 3	FD 1 6 4 0	4 19 19 0	1 1 1 0	1 1 1 0	1 1 1 0	BS 2 0 0 0	BA 1 0 0	-5 11 13 -4		FG% 3PT% FT% FG% 3PT%	14-29 4-10 12-13 12-26 3-8	48.3% 40.0% 92.3% 46.2% 37.5%
NO. 31 15 0 2 3	Robbie Beran Lynn Kidd Hunter Cattoor MJ Collins Sean Pedulla	G	Min 28:22 28:52 36:51 08:19 36:08	FG M-A 1-3 6-8 5-11 0-3 5-16	3P M-A 0-0 0-0 5-10 0-1 1-3	M-A 2-2 7-7 4-5 0-0 7-8	0R 0 1 0 0 0	DR 3 5 1 0 6	3 6 1 0 6	PF 4 2 3 3 1	FD 1 6 4 0 6	4 19 19 0 18	1 1 1 0 7	1 1 1 0 3	1 1 1 0 2	BS 2 0 0 0 0	BA 1 0 0 0 2	-5 11 13 -4 8	2 ⁿ	FG% 3PT% FT% FG% 3PT% FT%	14-29 4-10 12-13 12-26 3-8 11-14	48.3% 40.0% 92.3% 46.2% 37.5% 78.6%
NO. 31 15 0 2 3 4	Robbie Beran Lynn Kidd Hunter Cattoor MJ Collins Sean Pedulla Mekhi Long	G	Min 28:22 28:52 36:51 08:19 36:08 11:55	FG M-A 1-3 6-8 5-11 0-3 5-16 2-2	3P M-A 0-0 5-10 0-1 1-3 0-0	M-A 2-2 7-7 4-5 0-0 7-8 0-0	0R 0 1 0 0 0 1	DR 3 5 1 0 6 4	TOT 3 6 1 0 6 5	PF 4 2 3 3 1 3	FD 1 6 4 0 6 0	4 19 19 0 18 4	1 1 1 0 7	1 1 1 0 3 1	1 1 1 0 2 0	BS 2 0 0 0 0 0 0	BA 1 0 0 0 2 0	-5 11 13 -4 8 12	2 ⁿ	FG% 3PT% FT% 4 FG% 3PT% FT% M FG%	14-29 4-10 12-13 12-26 3-8 11-14 26-55	48.3% 40.0% 92.3% 46.2% 37.5% 78.6% 47.3%
NO. 31 15 0 2 3 4 23	Robbie Beran Lynn Kidd Hunter Cattoor MJ Collins Sean Pedulla Mekhi Long Tyler Nickel	G	Min 28:22 28:52 36:51 08:19 36:08 11:55 31:41	FG M-A 1-3 6-8 5-11 0-3 5-16 2-2 5-10	3P M-A 0-0 0-0 5-10 0-1 1-3 0-0 1-4	M-A 2-2 7-7 4-5 0-0 7-8 0-0 3-5	0R 0 1 0 0 0 1 1	DR 3 5 1 0 6 4 3	3 6 1 0 6 5 4	PF 4 2 3 3 1 3 0	FD 1 6 4 0 6 0 3	4 19 19 0 18 4 14	1 1 1 0 7 1 2	1 1 1 0 3 1 1	1 1 1 0 2 0 1	BS 2 0 0 0 0 0 0 1	BA 1 0 0 0 2 0 0 0	-5 11 13 -4 8 12 11	2 ⁿ	FG% 3PT% FT% 4 FG% 3PT% FT% 4 FG% 3PT%	14-29 4-10 12-13 12-26 3-8 11-14 26-55 7-18	48.3% 40.0% 92.3% 46.2% 37.5% 78.6% 47.3% 38.9%
NO 31 15 0 2 3 4 23 34	Robbie Beran Lynn Kidd Hunter Cattoor MJ Collins Sean Pedulla Mekhi Long Tyler Nickel Mylyjael Poteat	G	Min 28:22 28:52 36:51 08:19 36:08 11:55 31:41 10:51	FG M-A 1-3 6-8 5-11 0-3 5-16 2-2 5-10 2-2	3P M-A 0-0 5-10 0-1 1-3 0-0 1-4 0-0	M-A 2-2 7-7 4-5 0-0 7-8 0-0 3-5 0-0	0R 0 1 0 0 1 1 1 1	DR 3 5 1 0 6 4 3 0	3 6 1 0 6 5 4 1	PF 4 2 3 3 1 3 0 3	FD 1 6 4 0 6 0 3 0	4 19 19 0 18 4 14 4	1 1 1 0 7 1 2 1	1 1 1 0 3 1 1 0	1 1 1 2 0 1 0	BS 2 0 0 0 0 0 1 1	BA 1 0 0 2 0 0 0 0 0	-5 11 13 -4 8 12 11 -4	2 ⁿ	FG% 3PT% FT% d FG% 3PT% FT% 3PT% FT%	14-29 4-10 12-13 12-26 3-8 11-14 26-55 7-18 23-27	48.3% 40.0% 92.3% 46.2% 37.5% 78.6% 47.3% 38.9% 85.2%
NO. 31 15 0 2 3 4 23 34 10	Robbie Beran Lynn Kidd Hunter Cattoor MJ Collins Sean Pedulla Mekhi Long Tyler Nickel Mytyjael Poteat Brandon Rechsteiner	G	Min 28:22 28:52 36:51 08:19 36:08 11:55 31:41 10:51 03:52	FG M-A 1-3 6-8 5-11 0-3 5-16 2-2 5-10 2-2 5-10 2-2 0-0	3P M-A 0-0 5-10 0-1 1-3 0-0 1-4 0-0 0-0	M-A 2-2 7-7 4-5 0-0 7-8 0-0 3-5 0-0 0-0	0R 0 1 0 0 1 1 1 1 0	DR 3 5 1 0 6 4 3 0 1	TOT 3 6 1 0 6 5 4 1 1 1	PF 4 2 3 3 1 3 0 3 0 0	FD 1 6 4 0 6 0 3 0 0 0	4 19 19 0 18 4 14 4 0	1 1 1 0 7 1 2 1 0	1 1 1 3 1 1 0 0	1 1 1 0 2 0 1 0 0 1 0 0	BS 2 0 0 0 0 0 0 1 1 1 0	BA 1 0 0 2 0 0 0 0 0 0	-5 11 13 -4 8 12 11 -4 -1	2 ⁿ	FG% 3PT% FT% d FG% 3PT% FT% 3PT% FT%	14-29 4-10 12-13 12-26 3-8 11-14 26-55 7-18 23-27	48.3% 40.0% 92.3% 46.2% 37.5% 78.6% 47.3% 38.9%
NO. 31 15 0 2 3 4 23 34 10 13	Robbie Beran Lynn Kidd Hunter Cattoor MJ Collins Sean Pedulla Mekhi Long Tyler Nickel Mylyjaal Poteat Brandon Rechsteiner Jaydon Young	G	Min 28:22 28:52 36:51 08:19 36:08 11:55 31:41 10:51	FG M-A 1-3 6-8 5-11 0-3 5-16 2-2 5-10 2-2	3P M-A 0-0 5-10 0-1 1-3 0-0 1-4 0-0	M-A 2-2 7-7 4-5 0-0 7-8 0-0 3-5 0-0	0R 0 1 0 0 1 1 1 1 0 0 0	DR 3 5 1 0 6 4 3 0 1 0	TOT 3 6 1 0 6 5 4 1 1 0 0	PF 4 2 3 3 1 3 0 3	FD 1 6 4 0 6 0 3 0	4 19 19 18 4 14 4 0 0	1 1 1 0 7 1 2 1	1 1 1 0 3 1 1 0 0 0 0	1 1 1 2 0 1 0	BS 2 0 0 0 0 0 1 1	BA 1 0 0 2 0 0 0 0 0	-5 11 13 -4 8 12 11 -4	2 ⁿ	FG% 3PT% FT% d FG% 3PT% FT% 3PT% FT%	14-29 4-10 12-13 12-26 3-8 11-14 26-55 7-18 23-27	48.3% 40.0% 92.3% 46.2% 37.5% 78.6% 47.3% 38.9% 85.2%
NO. 31 15 0 2 3 4 23 34 10 13 Tear	Robbie Beran Lynn Kidd Hunter Cattoor MJ Collins Sean Pedulla Mekhi Long Tyler Nickel Mylyjael Poteat Brandon Rechsteiner Jaydon Young m	G	Min 28:22 28:52 36:51 08:19 36:08 11:55 31:41 10:51 03:52	FG M-A 1-3 6-8 5-11 0-3 5-16 2-2 5-10 2-2 0-0 0-0 0-0	3P M-A 0-0 0-0 5-10 0-1 1-3 0-0 1-4 0-0 0-0 0-0 0-0	M-A 2-2 7-7 4-5 0-0 7-8 0-0 3-5 0-0 0-0 0-0 0-0	0R 0 1 0 0 1 1 1 1 0 0 0 0	DR 3 5 1 0 6 4 3 0 1 0 1 0	TOT 3 6 1 0 6 5 4 1 1 0 1 0 1 1 0	PF 4 2 3 3 1 3 0 3 0 0 0	FD 1 6 4 0 6 0 3 0 0 0 0 0 0	4 19 19 0 18 4 14 4 0 0 0	1 1 1 0 7 1 2 1 0 0	1 1 1 0 3 1 1 0 0 0 0	1 1 1 0 2 0 1 0 0 0 0 0	BS 2 0 0 0 0 0 0 1 1 1 0 0	BA 1 0 0 2 0 0 0 0 0 0 0 0 0 0 0 0 0	-5 11 13 -4 8 12 11 -4 -1 -6	2 ⁿ	FG% 3PT% FT% d FG% 3PT% FT% 3PT% FT%	14-29 4-10 12-13 12-26 3-8 11-14 26-55 7-18 23-27	48.3% 40.0% 92.3% 46.2% 37.5% 78.6% 47.3% 38.9% 85.2%
NO. 31 15 0 2 3 4 23 34 10 13 Tear	Robbie Beran Lynn Kidd Hunter Cattoor MJ Collins Sean Pedulla Mekhi Long Tyler Nickel Mylyjael Poteat Brandon Rechsteiner Jaydon Young m	G	Min 28:22 28:52 36:51 08:19 36:08 11:55 31:41 10:51 03:52	FG M-A 1-3 6-8 5-11 0-3 5-16 2-2 5-10 2-2 5-10 2-2 0-0	3P M-A 0-0 5-10 0-1 1-3 0-0 1-4 0-0 0-0	M-A 2-2 7-7 4-5 0-0 7-8 0-0 3-5 0-0 0-0	0R 0 1 0 0 1 1 1 1 0 0 0	DR 3 5 1 0 6 4 3 0 1 0	TOT 3 6 1 0 6 5 4 1 1 0 0	PF 4 2 3 3 1 3 0 3 0 0 0	FD 1 6 4 0 6 0 3 0 0 0	4 19 19 18 4 14 4 0 0	1 1 1 0 7 1 2 1 0 0 0	1 1 1 0 3 1 1 0 0 0 1 9	1 1 1 0 2 0 1 0 0 0 0 0 0 0 0 0	BS 2 0 0 0 0 0 1 1 1 0 0	BA 1 0 0 0 0 0 0 0 0 0 0 0 0 0 0 0 0 0 0	-5 11 13 -4 8 12 11 -4 -1 -6 7	2 ⁿ	FG% 3PT% FT% d FG% 3PT% FT% 3PT% FT%	14-29 4-10 12-13 12-26 3-8 11-14 26-55 7-18 23-27	48.3% 40.0% 92.3% 46.2% 37.5% 78.6% 47.3% 38.9% 85.2%
NO. 31 15 0 2 3 4 23 34 10 13 Tear	Robbie Beran Lynn Kidd Hunter Cattoor MJ Collins Sean Pedulla Mekhi Long Tyler Nickel Mylyjael Poteat Brandon Rechsteiner Jaydon Young m	G	Min 28:22 28:52 36:51 08:19 36:08 11:55 31:41 10:51 03:52	FG M-A 1-3 6-8 5-11 0-3 5-16 2-2 5-10 2-2 0-0 0-0 0-0	3P M-A 0-0 0-0 5-10 0-1 1-3 0-0 1-4 0-0 0-0 0-0 0-0	M-A 2-2 7-7 4-5 0-0 7-8 0-0 3-5 0-0 0-0 0-0 0-0	0R 0 1 0 0 1 1 1 1 0 0 0 0	DR 3 5 1 0 6 4 3 0 1 0 1 0	TOT 3 6 1 0 6 5 4 1 1 0 1 0 1 1 0	PF 4 2 3 3 1 3 0 3 0 0 0	FD 1 6 4 0 6 0 3 0 0 0 0 0 0	4 19 19 0 18 4 14 4 0 0 0	1 1 1 0 7 1 2 1 0 0 0	1 1 1 0 3 1 1 0 0 0 1 9	1 1 1 0 2 0 1 0 0 0 0 0 0 0 0 0	BS 2 0 0 0 0 0 0 1 1 1 0 0	BA 1 0 0 0 0 0 0 0 0 0 0 0 0 0 0 0 0 0 0	-5 11 13 -4 8 12 11 -4 -1 -6 7	2 ⁿ	FG% 3PT% FT% d FG% 3PT% FT% 3PT% FT%	14-29 4-10 12-13 12-26 3-8 11-14 26-55 7-18 23-27	48.3% 40.0% 92.3% 46.2% 37.5% 78.6% 47.3% 38.9% 85.2%
NO. 31 15 0 2 3 4 23 34 10 13	Robbie Beran Lynn Kidd Hunter Cattoor MJ Collins Sean Pedulla Mekhi Long Tyler Nickel Mylyjael Poteat Brandon Rechsteiner Jaydon Young m	G	Min 28:22 28:52 36:51 08:19 36:08 11:55 31:41 10:51 03:52	FG M-A 1-3 6-8 5-11 0-3 5-16 2-2 5-10 2-2 5-10 2-2 0-0 0-0 26-55	3P M-A 0-0 5-10 0-1 1-3 0-0 1-4 0-0 0-0 0-0 0-0 7-18	M-A 2-2 7-7 4-5 0-0 7-8 0-0 3-5 0-0 0-0 0-0 0-0 23-27	0R 0 1 0 0 1 1 1 1 0 0 0 0	DR 3 5 1 0 6 4 3 0 1 0 1 24	TOT 3 6 1 0 6 5 4 1 1 0 1 28	PF 4 2 3 3 1 3 0 3 0 0 0 0 1 9	FD 1 6 4 0 6 0 3 0 0 0 0 0 0 20	4 19 0 18 4 14 4 0 0 0 82	1 1 1 0 7 1 2 1 0 0 0 1 1 4 Te	1 1 1 0 3 1 1 1 0 0 0 0 1 9 9	1 1 1 0 2 0 1 0 0 1 0 0 0 0 6 ical	BS 2 0 0 0 0 0 0 1 1 1 0 0 4 Fouls	BA 1 0 0 0 0 0 0 0 0 0 0 0 0 0	-5 11 13 -4 8 12 11 -4 -1 -6 7	2 ⁿ	FG% 3PT% FT% d FG% 3PT% FT% 3PT% FT%	14-29 4-10 12-13 12-26 3-8 11-14 26-55 7-18 23-27	48.3% 40.0% 92.3% 46.2% 37.5% 78.6% 47.3% 38.9% 85.2%
NO. 31 15 0 2 3 4 23 34 10 13 Tear Tota	Robbie Beran Lynn Kidd Hunter Cattoor MJ Collins Sean Pedula Mekhi Long Tyler Nickel Mylyjael Poteat Brandon Rechsteiner Jaydon Young n Is	GGG	Min 28:22 28:52 36:51 08:19 36:08 11:55 31:41 10:51 03:52 03:09	FG M-A 1-3 6-8 5-11 0-3 5-16 2-2 5-10 2-2 5-10 2-2 0-0 0-0 2-5 5 7	3P M-A 0-0 5-10 5-10 1-3 0-0 1-4 0-0 0-0 0-0 0-0 7-18 Points	м.а 2-2 7-7 4-5 0-0 7-8 0-0 3-5 0-0 0-0 0-0 0-0 23-27 23-27	0R 0 1 0 0 1 1 1 1 0 0 0 0	DR 3 5 1 0 6 4 3 0 1 0 1 24 BSU	TOT 3 6 1 0 6 5 4 1 1 0 1 28 VA	PF 4 2 3 1 3 1 3 0 3 0 0 0 1 9	FD 1 6 4 0 6 0 3 0 0 0 0 0 0 20	4 19 0 18 4 14 4 0 0 0 82	1 1 1 1 0 7 1 2 1 0 0 0 1 1 4 Te	1 1 1 1 0 3 1 1 1 0 0 0 0 1 9 9 echni	1 1 1 0 2 0 1 0 0 0 0 0 0 0 0 0 0 0 0 0	BS 2 0 0 0 0 0 0 1 1 1 0 0 4 Fouls	BA 1 0 0 0 0 0 0 0 0 0 0 0 0 0	-5 11 13 -4 8 12 11 -4 -1 -6 7	2 ⁿ	FG% 3PT% FT% d FG% 3PT% FT% 3PT% FT%	14-29 4-10 12-13 12-26 3-8 11-14 26-55 7-18 23-27	48.3% 40.0% 92.3% 46.2% 37.5% 78.6% 47.3% 38.9% 85.2%
NO. 31 15 0 2 3 4 23 34 10 13 Tear Tota Bigg	Fobbie Beran Lynn Kidd Hunter Cattoor MJ Collins Sean Pedula Mekhi Long Tyler Nickel Mylyjael Poteat Brandon Rechsteiner Jaydon Young m Is BSU gest lead 12 (1 st 16:	C G G G 29)	Min 28:22 28:52 36:51 08:19 36:08 11:55 31:41 10:51 03:52 03:09 VA 9 (2 nd (FG M-A 1-3 6-8 5-11 0-3 5-16 2-2 5-10 2-2 5-10 2-2 0-0 0-0 2-55 26-55 T ():19)	3P M-A 0-0 0-0 5-10 0-1 1-3 0-0 1-4 0-0 0-0 0-0 7-18 Points	м.а 2-2 7-7 4-5 0-0 7-8 0-0 3-5 0-0 0-0 0-0 0-0 23-27 23-27	0R 0 1 0 0 1 1 1 1 0 0 0 0	DR 3 5 1 0 6 4 3 0 1 0 1 24	TOT 3 6 1 0 6 5 4 1 0 6 5 4 1 1 28 VA	PF 4 2 3 3 1 3 0 3 0 0 0 0 19 19	FD 1 6 4 0 6 0 3 0 0 0 0 0 20	4 19 0 18 4 14 4 0 0 0 82	1 1 1 0 7 1 2 1 0 0 0 1 1 4 Te by P	1 1 1 0 3 1 1 0 0 0 0 1 9 9 chni erio 2n	1 1 1 2 0 1 0 0 0 0 0 0 0 0 0 0 0 0 0 0	BS 2 0 0 0 0 1 0 0 Foul: coring TOT	BA 1 0 0 0 0 0 0 0 0 0 0 0 0 0	-5 11 13 -4 8 12 11 -4 -1 -6 7	2 ⁿ	FG% 3PT% FT% d FG% 3PT% FT% 3PT% FT%	14-29 4-10 12-13 12-26 3-8 11-14 26-55 7-18 23-27	48.3% 40.0% 92.3% 46.2% 37.5% 78.6% 47.3% 38.9% 85.2%
NO. 31 15 0 2 3 4 23 34 10 13 Tear Tota Bigg	Robbie Beran Lynn Kidd Hunter Cattoor MJ Collins Sean Pedula Mekhi Long Tyler Nickel Mytyjael Poteat Brandon Rechsteiner Jaydon Young n s BSU gest lead 12 (1 st 16:	C G G G 29)	Min 28:22 28:52 36:51 08:19 36:08 11:55 31:41 10:51 03:52 03:09	FG M-A 1-3 6-8 5-11 0-3 5-16 2-2 5-10 2-2 5-10 2-2 0-0 0-0 0-0 2-55 2-55 2-55 2-55 2-	3P M-A 0-0 0-0 5-10 0-1 1-3 0-0 1-4 0-0 0-0 0-0 7-18 Points Turno Paint	м.а 2-2 7-7 4-5 0-0 7-8 0-0 3-5 0-0 0-0 0-0 0-0 23-27 23-27	0R 0 1 0 0 1 1 1 1 0 0 0 4	DR 3 5 1 0 6 4 3 0 1 0 1 24 BSU 11	TOT 3 6 1 0 6 5 4 1 1 0 1 28 VA	PF 4 2 3 1 3 0 0 0 19 19 17 2	FD 1 6 4 0 6 0 3 0 0 0 0 0 20	4 19 0 18 4 14 4 0 0 0 82	1 1 1 1 0 7 1 2 1 0 0 0 1 1 4 Te	1 1 1 1 0 3 1 1 1 0 0 0 0 1 9 9 echni	1 1 1 2 0 1 0 0 0 0 0 0 0 0 0 0 0 0 0 0	BS 2 0 0 0 0 0 0 1 1 1 0 0 4 Fouls	BA 1 0 0 0 0 0 0 0 0 0 0 0 0 0	-5 11 13 -4 8 12 11 -4 -1 -6 7	2 ⁿ	FG% 3PT% FT% d FG% 3PT% FT% 3PT% FT%	14-29 4-10 12-13 12-26 3-8 11-14 26-55 7-18 23-27	48.3% 40.0% 92.3% 46.2% 37.5% 78.6% 47.3% 38.9% 85.2%
NO. 31 15 0 2 3 4 23 34 10 13 Tear Tota Bigg Bess Lead	Fobbie Beran Lynn Kidd Hunter Cattoor MJ Collins Sean Pedula Mekhi Long Tyler Nickel Mylyjael Poteat Brandon Rechsteiner Jaydon Young n Is BSU Isoring Run 9(1 ⁴¹ 16:2	C G G G G 29) 9)	Min 28:22 28:52 36:51 08:19 36:08 11:55 31:41 10:51 03:52 03:09 VA 9 (2 nd (FG M-A 1-3 6-8 5-11 0-3 5-16 2-2 5-10 2-2 0-0 0-0 2-2 0-0 0-0 2-2 5-10 2-2 0-0 0-0 0-0 26-55	3P M-A 0-0 0-0 5-10 0-1 1-3 0-0 1-4 0-0 0-0 0-0 7-18 Points Turno Paint Secon	м.А 2-2 7-7 4-5 0-0 7-8 0-0 3-5 0-0 0-0 0-0 0-0 0-0 23-27 23-27	0R 0 1 0 0 1 1 1 1 0 0 0 4	DR 3 5 1 0 6 4 3 0 1 0 1 24 BSU 11 36	TOT 3 6 1 0 6 5 4 1 1 0 1 28 VA 21 33	PF 4 2 3 3 1 3 0 3 0 0 1 9 1 9 1 9 1 9 1 9 1 9 1 9 1 9 1 9	FD 1 6 4 0 6 0 3 0 0 0 0 20 Per BS	4 19 0 18 4 14 4 0 0 0 82	1 1 1 0 7 1 2 1 0 0 0 1 1 4 Te by P	1 1 1 0 3 1 1 0 0 0 0 1 9 9 chni erio 2n	1 1 1 2 0 1 0 0 0 0 0 0 0 0 0 0 0 0 0 0	BS 2 0 0 0 0 1 0 0 Foul: coring TOT	BA 1 0 0 0 0 0 0 0 0 0 0 0 0 0	-5 11 13 -4 8 12 11 -4 -1 -6 7	2 ⁿ	FG% 3PT% FT% d FG% 3PT% FT% 3PT% FT%	14-29 4-10 12-13 12-26 3-8 11-14 26-55 7-18 23-27	48.3% 40.0% 92.3% 46.2% 37.5% 78.6% 47.3% 38.9% 85.2%

owa	St 62		Re	cord: 5																		
				FG	3P	FT	Re	bour	nds	Fou	ıls	тр	AS	то	сτ	Blo	cks	+/-			ng By Pe	eriod
NO.	. Name		Min	M-A	M-A	M-A	OR	DR 1	тот	PF	FD		70	10	51	BS	BA	T /-	1 st	FG%	11-27	40.7
0	Tre King	F		3-6	0-1	4-4	1	6	7	4	3	10	1	2	1	0	1	-9		3PT%	2-9	22.2
12	Robert Jones	F	23:14	2-3	0-0	1-2	3	4	7	1	1	5	0	1	0	1	0	1		FT%	6-9	66.7
22	Milan Momcik	ovic F	35:19	7-10	3-5	4-5	1	1	2	4		21	0	2	2	0	0	-4	2nd	FG%	10-23	43.5%
3	Tamin Lipsey	G	35:37	6-13	1-3	5-8	3	2	5	2	6	18	4	5	3	0	0	-12		3PT%	3-12	25.0%
10	Keshon Gilber	rt G	30:21	1-6	0-4	1-6	0	3	3	4	3	3	4	2	2	0	0	-4		FT%	9-17	52.9
5	Curtis Jones		25:49	1-8	1-7	0-0	0	2	2	2	0	3	2	0	1	0	0	-11	GM	FG%	21-50	42.09
33	Omaha Biliew	r	04:22	0-0	0-0	0-0	0	1	1	0	0	0	0	1	0	0	0	-4		3PT%	5-21	23.89
4	Demarion Wa	tson	07:29	0-0	0-0	0-0	0	1	1	1	0	0	0	0	0	0	0	-5		FT%	15-26	57.79
1	Jackson Pave	eletzke	13:18	1-4	0-1	0-1	0	1	1	1	1	2	1	0	0	0	0	3	-	Dead I	Ball Rebo	ounds: 4
Tear	m						1	0	1			0		0								
Tota	als			21-50	5-21	15-26	9	21	30	19	18	62	12	13	9	1	1	-9				
													Te	echni	ical	Foul	s::N	ONE				
/irgi	nia Tech - 71		Re	cord: 5			D.			5-						DI	-		_	Cheeti	- P. D	and and
-				FG	3P	FT		ebou			uls	ΤР	AS	то	ST		Cks	+/-			ng By Pe	
NO.	. Name	F	Min	FG M-A	3P M-A	M-A	OR	DR	тот	PF	FD					BS	BA	+/-	1 st	FG%	13-28	46.49
NO. 31	. Name Robbie Beran		Min 15:54	FG	3P M-A 0-2	M-A 2-2		DR 1		PF 4	FD 2	4	0	0	0	BS 0	ва 0	+/- 0	1 st	FG% 3PT%	13-28 8-18	46.49 44.49
NO. 31	. Name	C	Min	FG M-A 1-4	3P M-A	M-A	оя 1	DR	тот 2	PF	FD					BS	BA	+/-	1 st	FG% 3PT% FT%	13-28	46.49 44.49 85.79
NO. 31 15	. Name Robbie Beran Lynn Kidd	C	Min 15:54 28:32 25:42	FG M-A 1-4 5-6	3P M-A 0-2 0-0	M-A 2-2 3-3	0R	1 3	тот 2 4	PF 4 2	FD 2 4	4	0 2	0	0	вs 0 0	ва 0 0	+/- 0 3	1 st 2 nd	FG% 3PT%	13-28 8-18 6-7 7-21	46.49 44.49 85.79 33.39
NO. 31 15 0	Name Robbie Beran Lynn Kidd Hunter Cattoo	r G	Min 15:54 28:32 25:42 27:46	FG M-A 1-4 5-6 4-9	3P M-A 0-2 0-0 3-7	M-A 2-2 3-3 7-8	0R 1 1 0	1 3 3 4	тот 2 4 3	PF 4 2 5	FD 2 4 3	4 13 18	0 2 1	0 3 1	0 1 1	BS 0 0	ва 0 0	+/- 0 3 5	1 st 2 nd	FG% 3PT% FT% FG%	13-28 8-18 6-7	46.49 44.49 85.79 33.39 30.09
NO. 31 15 0 2	Name Robbie Beran Lynn Kidd Hunter Cattoo MJ Collins	r G G	Min 15:54 28:32 25:42 27:46	FG M-A 1-4 5-6 4-9 1-8	3P M-A 0-2 0-0 3-7 0-3	M-A 2-2 3-3 7-8 2-2	0R 1 1 0 1	1 3 3 4	тот 2 4 3 5	PF 4 2 5 1	FD 2 4 3 1	4 13 18 4	0 2 1 3	0 3 1 2	0 1 1 4	BS 0 0 0	BA 0 0 0	+/- 0 3 5 9	1 st 2 nd	FG% 3PT% FT% FG% 3PT%	13-28 8-18 6-7 7-21 3-10	46.49 44.49 85.79 33.39 30.09 87.59
NO. 31 15 0 2 3 4	Name Robbie Beran Lynn Kidd Hunter Cattoo MJ Collins Sean Pedulla Mekhi Long	r G G	Min 15:54 28:32 25:42 27:46 32:56	FG M-A 1-4 5-6 4-9 1-8 5-9	3P M-A 0-2 0-0 3-7 0-3 5-7	M-A 2-2 3-3 7-8 2-2 2-2	0F	1 3 3 4 4	тот 2 4 3 5 4	PF 4 2 5 1 2	FD 2 4 3 1 5	4 13 18 4 17	0 2 1 3	0 3 1 2 5	0 1 1 4 1	BS 0 0 0 0 0	BA 0 0 0 0 1	+/- 0 3 5 9 14	1 st 2 nd GM	FG% 3PT% FT% FG% 3PT% FT%	13-28 8-18 6-7 7-21 3-10 14-16	46.49 44.49 85.79 33.39 30.09 87.59 40.89
NO. 31 15 0 2 3 4 34	Name Robbie Beran Lynn Kidd Hunter Cattoo MJ Collins Sean Pedulla Mekhi Long	r G G	Min 15:54 28:32 25:42 27:46 32:56 23:59	FG M-A 1-4 5-6 4-9 1-8 5-9 1-4	3P M-A 0-2 0-0 3-7 0-3 5-7 0-2	M-A 2-2 3-3 7-8 2-2 2-2 2-2 2-2	0R 1 1 0 1 0 1 0	DR 1 3 4 4 7	TOT 2 4 3 5 4 8	PF 4 2 5 1 2 2	FD 2 4 3 1 5 1	4 13 18 4 17 4	0 2 1 3 6 1	0 3 1 2 5 2	0 1 1 4 1 0	BS 0 0 0 0 0 0	BA 0 0 0 0 1 0	+/- 0 3 5 9 14 9	1 st 2 nd GM	FG% 3PT% FT% FG% 3PT% FT% FG%	13-28 8-18 6-7 7-21 3-10 14-16 20-49	46.49 44.49 85.79 33.39 30.09 87.59 40.89 39.39 87.09
NO. 31 15 0 2 3 4 34 23	Name Robbie Beran Lynn Kidd Hunter Cattoo MJ Collins Sean Pedulla Mekhi Long Mylyjael Potea	r G G G at	Min 15:54 28:32 25:42 27:46 32:56 23:59 10:57	FG M-A 1-4 5-6 4-9 1-8 5-9 1-4 0-1	3P M·A 0·2 0·0 3·7 0·3 5·7 0·2 0·2 0·0	M-A 2-2 3-3 7-8 2-2 2-2 2-2 2-2 1-2	0F	DR 1 3 4 4 7 0	TOT 2 4 3 5 4 8 2	PF 4 2 5 1 2 2 0	FD 2 4 3 1 5 1 1	4 13 18 4 17 4 1	0 2 1 3 6 1 1	0 3 1 2 5 2 0	0 1 1 4 1 0 0	BS 0 0 0 0 0 0 1	BA 0 0 0 0 1 0 0	+/- 0 3 5 9 14 9 6	1 st 2 nd GM	FG% 3PT% FT% 3PT% FT% FG% 3PT% FT%	13-28 8-18 6-7 7-21 3-10 14-16 20-49 11-28	46.49 44.49 85.79 33.39 30.09 87.59 40.89 39.39 87.09
NO. 31 15 0 2 3 4 34 23	Name Robbie Beran Lynn Kidd Hunter Cattoo MJ Collins Sean Pedulla Mekhi Long Mylyjael Potea Tyler Nickel Brandon Rect	r G G G at	Min 15:54 28:32 25:42 27:46 32:56 23:59 10:57 27:10	FG M-A 1-4 5-6 4-9 1-8 5-9 1-8 5-9 1-4 0-1 3-7	3P M-A 0-2 0-0 3-7 0-3 5-7 0-2 0-0 3-6	M-A 2-2 3-3 7-8 2-2 2-2 2-2 2-2 1-2 1-2	0F	DR 1 3 4 4 7 0 1	TOT 2 4 3 5 4 8 2 3	PF 4 2 5 1 2 2 0 1	FD 2 4 3 1 5 1 1 2 2	4 13 18 4 17 4 1 10	0 2 1 3 6 1 1 1	0 3 1 2 5 2 0 2	0 1 1 4 1 0 0 0	BS 0 0 0 0 0 0 1 0	BA 0 0 0 0 1 0 0 0 0	+/- 0 3 5 9 14 9 6 4	1 st 2 nd GM	FG% 3PT% FT% 3PT% FT% FG% 3PT% FT%	13-28 8-18 6-7 7-21 3-10 14-16 20-49 11-28 20-23	46.49 44.49 85.79 33.39 30.09 87.59 40.89 39.39 87.09
NO. 31 15 0 2 3 4 34 23 10	Name Robbie Beran Lynn Kidd Hunter Cattoo MJ Collins Sean Pedulla Mekhi Long Mykyjael Poter Tyler Nickel Brandon Rech m	r G G G at	Min 15:54 28:32 25:42 27:46 32:56 23:59 10:57 27:10	FG M-A 1-4 5-6 4-9 1-8 5-9 1-8 5-9 1-4 0-1 3-7 0-1	3P M-A 0-2 0-0 3-7 0-3 5-7 0-2 0-0 3-6 0-1	M-A 2-2 3-3 7-8 2-2 2-2 2-2 2-2 1-2 1-2	0F 1 1 0 1 0 1 2 2 0 0	DR 1 3 4 4 7 0 1 0	TOT 2 4 3 5 4 8 2 3 0	PF 4 2 5 1 2 2 0 1 1 1	FD 2 4 3 1 5 1 1 2 2	4 13 18 4 17 4 1 10 0	0 2 1 3 6 1 1 1	0 3 1 2 5 2 0 2 0	0 1 1 4 1 0 0 0	BS 0 0 0 0 0 0 1 0	BA 0 0 0 0 1 0 0 0 0	+/- 0 3 5 9 14 9 6 4	1 st 2 nd GM	FG% 3PT% FT% 3PT% FT% FG% 3PT% FT%	13-28 8-18 6-7 7-21 3-10 14-16 20-49 11-28 20-23	46.49 44.49 85.79 33.39 30.09 87.59 40.89 39.39 87.09
NO. 31 15 0 2 3 4 34 23 10 Tear	Name Robbie Beran Lynn Kidd Hunter Cattoo MJ Collins Sean Pedulla Mekhi Long Mykyjael Poter Tyler Nickel Brandon Rech m	r G G G at	Min 15:54 28:32 25:42 27:46 32:56 23:59 10:57 27:10	FG M-A 1-4 5-6 4-9 1-8 5-9 1-8 5-9 1-4 0-1 3-7 0-1	3P M-A 0-2 0-0 3-7 0-3 5-7 0-2 0-0 3-6 0-1	M-A 2-2 3-3 7-8 2-2 2-2 2-2 2-2 1-2 1-2 1-2 0-0	0F 1 1 0 1 0 1 2 2 0 0	2 DR 1 3 3 4 4 7 0 1 0 1 0 4 4	TOT 2 4 3 5 4 8 2 3 0 4	PF 4 2 5 1 2 2 0 1 1 1	FD 2 4 3 1 5 1 1 2 0	4 13 18 4 17 4 1 10 0 0	0 2 1 3 6 1 1 1 1 1 1 1 1 1 1 6	0 3 1 2 5 2 0 2 0 2 0 15	0 1 1 4 1 0 0 0 0 0 7	BS 0 0 0 0 0 0 1 0 0 1 1 0	BA 0 0 0 0 1 0 0 0 0 0 0	+/- 0 3 5 9 14 9 6 4 -5	1 st 2 nd GM	FG% 3PT% FT% 3PT% FT% FG% 3PT% FT%	13-28 8-18 6-7 7-21 3-10 14-16 20-49 11-28 20-23	46.49 44.49 85.79 33.39 30.09 87.59 40.89 39.39 87.09
NO. 31 15 0 2 3 4 34 23 10 Tear	Name Robbie Beran Lynn Kidd Hunter Cattoo MJ Collins Sean Pedulla Mekhi Long Mylyjael Poter Tyler Nickel Brandon Rech m	r G G G at	Min 15:54 28:32 25:42 27:46 32:56 23:59 10:57 27:10	FG M-A 1-4 5-6 4-9 1-8 5-9 1-4 0-1 3-7 0-1 20-49	3P M-A 0-2 0-0 3-7 0-3 5-7 0-2 0-0 3-6 0-1 11-28	M-A 2-2 3-3 7-8 2-2 2-2 2-2 1-2 1-2 1-2 1-2 0-0	он 1 1 1 0 1 0 1 0 1 2 2 0 0 8	DR 1 3 4 4 7 0 1 0 4 27	TOT 2 4 3 5 4 8 2 3 0 4 35	PF 4 2 5 1 2 2 0 1 1 1 1 8	FD 2 4 3 1 5 1 1 2 0 19	4 13 18 4 17 4 1 10 0 0 71	0 2 1 3 6 1 1 1 1 1 1 1 6 7 6 7 6 7 7 7 7	0 3 1 2 5 2 0 2 0 0 15	0 1 1 4 1 0 0 0 0 7 ical	BS 0 0 0 0 0 0 1 0 0 1 0 0	BA 0 0 0 0 0 1 0 0 0 0 0 0 0 1 5::N	+/- 0 3 5 9 14 9 6 4 -5 9	1 st 2 nd GM	FG% 3PT% FT% 3PT% FT% FG% 3PT% FT%	13-28 8-18 6-7 7-21 3-10 14-16 20-49 11-28 20-23	46.49 44.49 85.79 33.39 30.09 87.59 40.89 39.39 87.09
NO. 31 15 0 2 3 4 34 23 10 Tear Tota	Name Robbie Beran Lynn Kidd Hunter Cattoo MJ Collins Sean Pedulla Mekhi Long Mylyjael Potes Tyler Nickel Brandon Rech m als	r G G at Isteiner	Min 15:54 28:32 25:42 27:46 32:56 23:59 10:57 27:10 07:04	FG M-A 1-4 5-6 4-9 1-8 5-9 1-4 0-1 3-7 0-1 20-49	3P M-A 0-2 0-0 3-7 0-3 5-7 0-2 0-0 3-6 0-1 11-28 Points	M-A 2-2 3-3 7-8 2-2 2-2 1-2 1-2 1-2 1-2 0-0 5 20-23 from	он 1 1 1 0 1 0 1 0 1 2 2 0 0 8	I DR 1 3 3 4 4 7 0 1 0 1 0 4 27 ISU	TOT 2 4 3 5 4 8 2 3 0 4 35 VAT	PF 4 2 5 1 2 2 0 1 1 1 1 8	FD 2 4 3 1 5 1 1 2 0 19	4 13 18 4 17 4 10 0 0 71	0 2 1 3 6 1 1 1 1 1 1 1 6 7 6 7 6 7 7 7 7	0 3 1 2 5 2 0 2 0 0 15 echni	0 1 1 4 1 0 0 0 0 0 7 ical	BS 0 0 0 0 0 0 0 0 1 0 0 0 1 0 0 7 Foul	BA 0 0 0 0 0 1 0 0 0 0 0 0 0 1 5::N	+/- 0 3 5 9 14 9 6 4 -5 9	1 st 2 nd GM	FG% 3PT% FT% 3PT% FT% FG% 3PT% FT%	13-28 8-18 6-7 7-21 3-10 14-16 20-49 11-28 20-23	46.49 44.49 85.79 33.39 30.09 87.59 40.89 39.39 87.09
NO. 31 15 0 2 3 4 34 23 10 Tear Tota Bigg	Name Robbie Beran Lynn Kidd Hunter Cattoo MJ Collins Sean Pedulla Mekhi Long Mylyjael Potes Tyler Nickel Brandon Rec! m als	r G G at Isteiner 3 (1 st 18:05) 1	Min 15:54 28:32 25:42 27:46 32:56 23:59 10:57 27:10 07:04 VAT	FG M-A 1-4 5-6 4-9 1-8 5-9 1-4 0-1 3-7 0-1 20-49	3P M-A 0-2 0-0 3-7 0-3 5-7 0-2 0-0 3-6 0-1 11-28 Points Turnov	M-A 2-2 3-3 7-8 2-2 2-2 1-2 1-2 1-2 1-2 0-0 5 20-23 from	он 1 1 1 0 1 0 1 0 1 2 2 0 0 8	DR 1 3 4 4 7 0 1 0 4 27 ISU 12	TOT 2 4 3 5 4 8 2 3 0 4 35 VAT 7	PF 4 2 5 1 2 2 0 1 1 1 1 8	FD 2 4 3 1 5 1 1 2 0 19	4 13 18 4 17 4 1 10 0 71 00 71	0 2 1 3 6 1 1 1 1 1 1 1 6 7 6 7 6 7 7 7 7	0 3 1 2 5 2 0 2 0 0 15	0 1 1 4 1 0 0 0 0 0 7 ical	BS 0 0 0 0 0 0 1 0 0 1 0 0	BA 0 0 0 0 0 1 0 0 0 0 0 0 0 1 5::N	+/- 0 3 5 9 14 9 6 4 -5 9	1 st 2 nd GM	FG% 3PT% FT% 3PT% FT% FG% 3PT% FT%	13-28 8-18 6-7 7-21 3-10 14-16 20-49 11-28 20-23	46.49 44.49 85.79 33.39 30.09 87.59 40.89 39.39 87.09
NO. 31 15 0 2 3 4 34 23 10 Tear Tota Bigg Besl	Name Robbie Beran Lynn Kidd Hunter Cattoo MJ Collins Sean Pedulla Mekhi Long Mylyjael Pote Tyler Nickel Brandon Rech m als gest lead t Scoring Run	r G G at 3 (1 st 18:05) 1 9(2 nd 8:44)	Min 15:54 28:32 25:42 27:46 32:56 23:59 10:57 27:10 07:04	FG M-A 1-4 5-6 4-9 1-8 5-9 1-4 0-1 3-7 0-1 20-49	3P M-A 0-2 0-0 3-7 0-3 5-7 0-2 0-0 3-6 0-1 11-28 Points Furnov Paint	M-A 2-2 3-3 7-8 2-2 2-2 2-2 1-2 1-2 1-2 1-2 0-0 20-23 from	0 0 1 1 1 0 1 0 1 2 2 0 0 0 8 8	DR 1 3 4 7 0 1 0 4 77 ISU 12 26	TOT 2 4 3 5 4 8 2 3 0 4 35 VAT 7 16	PF 4 2 5 1 2 2 0 1 1 1 1 8	FD 2 4 3 1 5 1 1 2 0 19	4 13 18 4 17 4 1 10 0 0 71 0 0	0 2 1 3 6 1 1 1 1 1 1 1 1 6 7 6 7 7 7 7 7	0 3 1 2 5 2 0 2 0 0 15 echni	0 1 1 4 1 0 0 0 0 7 ical	BS 0 0 0 0 0 0 0 0 1 0 0 0 1 0 0 7 Foul	BA 0 0 0 0 0 1 0 0 0 0 0 0 0 1 5::N	+/- 0 3 5 9 14 9 6 4 -5 9	1 st 2 nd GM	FG% 3PT% FT% 3PT% FT% FG% 3PT% FT%	13-28 8-18 6-7 7-21 3-10 14-16 20-49 11-28 20-23	46.49 44.49 85.79 33.39 30.09 87.59 40.89 39.39 87.09
NO. 31 15 0 2 3 4 34 23 10 Tear Tota Bigg Best Leac	Name Robbie Beran Lynn Kidd Hurter Cattoo My J Collins Sean Pedulla Mekhi Long Mykjael Poter Tyler Nickel Brandon Rect Tyler Nickel Brandon Rect m als Sest lead I Scoring Run d Changes	r G G at <u>ISU</u> <u>3 (1st 18:05)</u> <u>9(2nd 8:44)</u> 8	Min 15:54 28:32 25:42 27:46 32:56 23:59 10:57 27:10 07:04 VAT	FG M-A 1-4 5-6 4-9 1-8 5-9 1-4 0-1 3-7 0-1 20-49 20-49	3P M-A 0-2 0-0 3-7 0-3 5-7 0-2 0-0 3-6 0-1 11-28 Points Furnov Paint Second	M-A 2-2 3-3 7-8 2-2 2-2 2-2 1-2 1-2 1-2 0-0 20-23 from rers	0 0 1 1 1 0 1 0 1 2 2 0 0 0 8 8	B DR 1 3 4 7 0 1 0 4 77 ISU 12 226 8	TOT 2 4 3 5 4 8 2 3 0 4 35 4 35 VA 1 7 16 10	PF 4 2 5 1 2 2 0 1 1 1 1 8	FD 2 4 3 1 5 1 1 2 0 19 Peri	4 13 18 4 17 4 1 10 0 0 71 0 0	0 2 1 3 6 1 1 1 1 1 1 1 1 1 7 6 7 9 7 9 7 9 9 7	0 3 1 2 5 2 0 2 0 0 15 echni eriod	0 1 1 4 1 0 0 0 0 7 ical	BS 0 0 0 0 0 0 0 1 0 0 1 0 0 1 5 Foul	BA 0 0 0 0 0 1 0 0 0 0 0 0 0 1 5::N	+/- 0 3 5 9 14 9 6 4 -5 9	1 st 2 nd GM	FG% 3PT% FT% 3PT% FT% FG% 3PT% FT%	13-28 8-18 6-7 7-21 3-10 14-16 20-49 11-28 20-23	46.49 44.49 85.79 33.39 30.09 87.59 40.89 39.39 87.09
NO. 31 15 0 2 3 4 34 23 10 Tear Tota Bigg Best Leac Time	Name Robbie Beran Lynn Kidd Hunter Cattoo MJ Collins Sean Pedulla Mekhi Long Mylyjael Pote Tyler Nickel Brandon Rech m als gest lead t Scoring Run	r G G at 3 (1 st 18:05) 1 9(2 nd 8:44)	Min 15:54 28:32 25:42 27:46 32:56 23:59 10:57 27:10 07:04 VAT	FG M-A 1-4 5-6 4-9 1-8 5-9 1-4 0-1 3-7 0-1 20-49 20-49	3P M-A 0-2 0-0 3-7 0-3 5-7 0-2 0-0 3-6 0-1 11-28 Points Furnov Paint	M-A 2-2 3-3 7-8 2-2 2-2 2-2 1-2 1-2 1-2 0-0 20-23 from rers	0 0 1 1 1 0 1 0 1 2 2 0 0 0 8 8	DR 1 3 4 7 0 1 0 4 77 ISU 12 26	TOT 2 4 3 5 4 8 2 3 0 4 35 VAT 7 16	PF 4 2 5 1 2 2 0 1 1 1 1 8	FD 2 4 3 1 5 1 1 2 0 19 Peri	4 13 18 4 17 4 1 10 0 0 71 0 0 1	0 2 1 3 6 1 1 1 1 1 1 1 1 1 7 6 7 9 7 9 7 9 9 7	0 3 1 2 5 2 0 2 0 0 15 echni eriod	0 1 1 4 1 0 0 0 0 7 ical	BS 0 0 0 0 0 0 0 1 0 0 1 0 0 1 5 Foul	BA 0 0 0 0 0 1 0 0 0 0 0 0 0 1 5::N	+/- 0 3 5 9 14 9 6 4 -5 9	1 st 2 nd GM	FG% 3PT% FT% 3PT% FT% FG% 3PT% FT%	13-28 8-18 6-7 7-21 3-10 14-16 20-49 11-28 20-23	46.49 44.49 85.79 33.39 30.09 87.59 40.89 39.39 87.09

Official Basketball Box Score - Final Iowa St. at Virginia Tech

Game Time: 5:30 PM Game Duration: 2:01

GAME 7: FLORIDA ATLANTIC

N	ZAA				1		la. /	Atlan Farm	sketba n tic a n Field H 3-24 Me	t Vi	rgir	nia T e Buer	ech	ia, Fia.				_		_	Game Du Attend	me: 1:00 Pf aration: 1:5 fance: 2,52
Fla. /	Mantic - 84		Rec	ord: 5-1												01	ficials	: Doug	Sirmo	ns, Byron	Jarrett, Cl	hance Moor
				FG	3P	FT	Re	bou	Inds	Fo	uls					Blo	cks			Shooti	ng By Pe	eriod
NO	Name		Min	M-A	M-A	M-A	OR	DR	тот	PF	FD	TP	AS	то	ST	BS	BA	+/-	150	FG%	13-27	48.1%
50	Vladislav Goldin	F	21:52	7-7	0-0	0-0	1	3	4	3	0	14	0	1	0	3	0	19		3PT%	3-10	30.0%
1	Johnell Davis	G	20:41	5-8	2-3	0-0	0	7	7	3	0	12	1	5	2	1	0	21		FT%	3-4	75%
12	Jalen Gaffney	G	34:11	4-7	1-2	0-0	2	4	6	0	1	9	6	0	1	0	0	37	2 ⁿⁱ	FG%	20-31	64.5%
15	Alijah Martin	G	28:17	5-9	3-4	4-4	1	7	8	0	4	17	4	2	1	0	0	30	Γ.	3PT%	6-12	50.0%
23	Brandon Weatherspoon	G	29:18	2-8	2-8	0-0	0	2	2	1	0	6	0	2	1	0	0	28		FT%	6-7	85.7%
4	Bryan Greenlee		23:43	4-6	1-2	1-1	0	5	5	3	1	10	4	2	3	0	0	16	GN	FG%	33-58	56.9%
0	Brenen Lorient		13:16	1-6	0-2	0-0	0	1	1	2	0	2	0	2	1	0	0	1		3PT%	9-22	40.9%
3	Giancarlo Rosado		12:36	2-3	0-0	1-2	1	1	2	1	1	5	1	0	0	1	0	12		FT%	9-11	81.8%
25	Tre Carroll		07:38	2-3	0-1	3-3	0	1	1	0	2	7	0	1	0	0	0	7		Dead	Ball Rebo	ounds: 1. (
5	Isaiah Gaines		04:29	1-1	0-0	0-1	0	2	2	2	1	2	0	0	1	0	0	0				
30	Leo Beath		02:36	0-0	0-0	0-0	0	1	1	0	0	0	0	0	0	0	0	0				
											-	-	~	0	0	0	0	-1				
13	Jack Johnson		01:23	0-0	0-0	0-0	0	0	0	0	0	0	0	U	U	U	0	- 1				
13 Tea			01:23	0-0	0-0	0-0	0	0	0	0	0	0	0	0	0	U	0	-1				
Tea	n		01:23		0-0 9-22	0-0 9-11				0	0		16		10	5	0	34				
	n		01:23			•••	1	0	1	Č		0	16	0 15	10	5	0					
Tea Tota	n				9-22	•••	1	0	1	Č		0	16	0 15	10	5	0	34				
Tea Tota	n Ils			33-58	9-22	•••	1	0	1 40	Č	10	0 84	16 Te	0 15 echn	10 ical	5	0 s::N	34 ONE			ng By Pe	eriod
Tea Tota /irgi	n Ils			33-58	9-22	9-11	1 6 Re	0	1 40 nds	15 For	10	0	16 Te	0 15 echn	10	5 Foul	0 s::N	34	1 st		ng By Pr 10-28	eriod 35.7%
Tea Tota /irgi	n IIS nia Tech - 50	F	Rec	33-58 cord: 5-2 FG	9-22 3P	9-11 FT	1 6 Re	0 34	1 40 nds	15 For	10 JIS	0 84	16 Te	0 15 echn	10 ical	5 Foul Blo	0 Is::N	34 ONE	1 st			
Tea Tota /irgi NO	m Ils nia Tech - 50 Name	FC	Rec	33-58 cord: 5-2 FG M-A	9-22 3P M-A	9-11 FT M-A	1 6 Re	0 34 bou	1 40 nds тот	15 Fou	10 JIS FD	0 84 TP	16 To AS	0 15 echn	10 ical ST	5 Foul Blo BS	0 Is::N cks BA	34 ONE +/-	1 st	FG%	10-28	35.7%
Tea Tota /irgi NO 31	n I IS nía Tech - 50 Name Robbie Beran	-	Rec Min 17:01	33-58 cord: 5-2 FG M-A 0-2	9-22 3P M-A 0-0	9-11 FT M-A 0-0	1 6 0R 1	0 34 bou DR 1	1 40 nds TOT 2	15 For PF 0	10 IIS FD	0 84 TP 0	16 To AS 1	0 15 echn TO 0	10 ical ST 2	5 Foul BIO BS 0	0 Is::N Cks BA 0	34 ONE +/-	Ĺ	FG% 3PT%	10-28 0-8	35.7% 0.0%
Tea Tota /irgi NO 31 15	n ils sia Tech - 50 Name Robbie Beran Lynn Kidd	C	Rec Min 17:01 23:02	33-58 cord: 5-2 FG M-A 0-2 4-8	9-22 3P M-A 0-0 0-0	9-11 FT M-A 0-0 1-2	1 6 0R 1 1	0 34 bou DR 1 6	1 40 nds TOT 2 7	15 PF 0 1	10 IIS FD 1 1	0 84 TP 0 9	16 To AS 1 0	0 15 echn TO 0 2	10 ical ST 2 0	5 Foul BIO BS 0 0	0 Is::N BA 0 0	34 ONE +/- -22 -36	Ĺ	FG% 3PT% FT%	10-28 0-8 4-5	35.7% 0.0% 80%
Tea Tota NO 31 15 0	n Is nia Tech - 50 Name Robbie Beran Lynn Kidd Hunter Cattoor	CG	Rec Min 17:01 23:02 30:55	33-58 cord: 5-2 FG M-A 0-2 4-8 4-13	9-22 3P M-A 0-0 0-0 0-8	9-11 FT M-A 0-0 1-2 3-3	1 6 0R 1 1 0	0 34 DR 1 6 0	1 40 nds ToT 2 7 0	15 Fot PF 0 1 2	10 FD 1 1 2	0 84 TP 0 9 11	16 To AS 1 0 0	0 15 echn 70 0 2 2	10 ical ST 2 0 0	5 Foul BS 0 0 0	0 s::N BA 0 0 1	34 ONE +/- -22 -36 -23	Ĺ	FG% 3PT% FT% FG%	10-28 0-8 4-5 10-32	35.7% 0.0% 80% 31.3%
Tea Tota /irgi NO 31 15 0 2	n ils nia Tech - 50 Name Robbie Beran Lynn Kidd Hunter Cattoor MJ Collins	CGG	Rec Min 17:01 23:02 30:55 18:24	33-58 FG M-A 0-2 4-8 4-13 1-6	9-22 3P M-A 0-0 0-0 0-8 0-1	9-11 FT M-A 0-0 1-2 3-3 0-0	1 6 0R 1 1 0 0	0 34 bou DR 1 6 0 0	1 40 nds ToT 2 7 0 0	15 For PF 0 1 2 0	10 IIS FD 1 1 2 2	0 84 TP 0 9 11 2	16 To AS 1 0 0 0	0 15 echn 70 0 2 2 2	10 ical ST 2 0 0 3	5 Foul BS 0 0 0 0	0 s::N BA 0 1 1	34 ONE +/- -22 -36 -23 -21	2 ⁿⁱ	FG% 3PT% FT% FG% 3PT%	10-28 0-8 4-5 10-32 2-9	35.7% 0.0% 80% 31.3% 22.2%
Tea Tota Virgi NO 31 15 0 2 3	n is is Tech - 50 Name Robbie Beran Lynn Kidd Hunter Cattoor MJ Collins Sean Podulla	CGG	Rec Min 17:01 23:02 30:55 18:24 27:02	33-58 FG M-A 0-2 4-8 4-13 1-6 5-16	9-22 3P M-A 0-0 0-0 0-8 0-1 0-4	9-11 FT M-A 0-0 1-2 3-3 0-0 1-1	1 6 0R 1 1 0 0 0	0 34 DR 1 6 0 0	1 40 nds ToT 2 7 0 0 1	15 For PF 0 1 2 0 2	10 IIS FD 1 1 2 2 1	0 84 TP 0 9 11 2 11	16 To AS 1 0 0 0 1	0 15 echn 70 2 2 2 2 2 2	10 ical ST 2 0 0 3 0	5 Foul BS 0 0 0 0 0 0 0	0 s::N BA 0 0 1 1 2	34 ONE +/- -22 -36 -23 -21 -18	2 ⁿⁱ	FG% 3PT% FT% FG% 3PT% FT%	10-28 0-8 4-5 10-32 2-9 4-8	35.7% 0.0% 80% 31.3% 22.2% 50%
Tea Tota NO 31 15 0 2 3 4	n is nia Tech - 50 Name Robbie Beran Lynn Kidd Hunter Cattoor MJ Collins Sean Pedulla Mekhi Long	CGG	Rec Min 17:01 23:02 30:55 18:24 27:02 22:59	33-58 cord: 5-2 FG M-A 0-2 4-8 4-13 1-6 5-16 1-5	9-22 3P M-A 0-0 0-0 0-8 0-1 0-4 0-0	9-11 FT M-A 0-0 1-2 3-3 0-0 1-1 0-0	1 6 0R 1 1 0 0 2	0 34 bou DR 1 6 0 0 1 7	1 40 nds ToT 2 7 0 0 1 9	15 Fot PF 0 1 2 0 2 2	10 IIS FD 1 2 2 1 1 1	0 84 TP 0 9 11 2 11 2 2 6	16 AS 1 0 0 1 1 1	0 15 echn 0 2 2 2 2 2 2 2	10 ical ST 2 0 0 3 0 0 0	5 Foul BS 0 0 0 0 0 0 0 0	0 ls::N BA 0 0 1 1 2 0	34 ONE +/- -22 -36 -23 -21 -18 -12	2 ⁿⁱ	FG% 3PT% FT% FG% 3PT% FT% FG%	10-28 0-8 4-5 10-32 2-9 4-8 20-60	35.7% 0.0% 80% 31.3% 22.2% 50% 33.3%
Tea Tota NO 31 15 0 2 3 4 23	n Is Name Robbie Beran Lynn Kidd Hunter Cattoor MJ Collins Sean Pedulla Mekhi Long Tyler Nickel	CGG	Rec Min 17:01 23:02 30:55 18:24 27:02 22:59 24:24	33-58 cord: 5-2 FG M-A 0-2 4-8 4-13 1-6 5-16 1-5 1-2	9-22 3P M-A 0-0 0-0 0-8 0-1 0-4 0-0 0-1 0-1	9-11 FT M-A 0-0 1-2 3-3 0-0 1-1 0-0 0-0 0-0	1 6 0R 1 1 0 0 2 0	0 34 bou DR 1 6 0 0 1 7 1	1 40 nds ToT 2 7 0 0 1 9 1	15 PF 0 1 2 0 2 2 1	10 IIS FD 1 1 2 1 1 1 1 1 1 1 1 1 1 1 1 1	0 84 TP 0 9 111 2 111 2 2	16 AS 1 0 0 1 1 1 1 1	0 15 echn 0 2 2 2 2 2 2 2 2 0	10 ical ST 2 0 0 3 0 0 0 0 0 0	5 Foul BS 0 0 0 0 0 0 0 0 0 0 0 0 0	0 cks BA 0 0 1 1 2 0 0	34 ONE +/- -22 -36 -23 -21 -18 -12 -31	2 ⁿⁱ	FG% 3PT% FT% FG% 3PT% FT% 3PT% FT%	10-28 0-8 4-5 10-32 2-9 4-8 20-60 2-17 8-13	35.7% 0.0% 80% 31.3% 22.2% 50% 33.3% 11.8% 61.5%
Tea Tota NO 31 15 0 2 3 4 23 34	n is Same Pobbie Beran Lym Kidd Hunter Cattoor MJ Collins Sean Pedulla Mekhi Long Tyler Nickel Mykjael Poteat	CGG	Rec Min 17:01 23:02 30:55 18:24 27:02 22:59 24:24 15:12	33-58 cord: 5-2 FG M-A 0-2 4-8 4-13 1-6 5-16 1-5 1-2 2-3	9-22 3P M-A 0-0 0-0 0-8 0-1 0-4 0-0 0-1 0-1 0-0	9-11 FT M-A 0-0 1-2 3-3 0-0 1-1 0-0 1-1 0-0 2-4	1 6 0R 1 1 0 0 2 0 0 0	0 34 bou DR 1 6 0 1 7 1 2	1 40 nds ToT 2 7 0 0 1 9 1 2	15 For PF 0 1 2 0 2 1 0 2 1 0	10 JIS FD 1 1 2 2 1 1 1 4	0 84 TP 0 9 11 2 11 2 2 6	16 To AS 1 0 0 1 1 1 1 1	0 15 echn 0 2 2 2 2 2 2 2 0 1	10 ical ST 2 0 0 3 0 0 0 0 1	5 Foul BIO BS 0 0 0 0 0 0 0 0 0 0 0 0 0 0 0 0 0 0	0 cks BA 0 0 1 1 2 0 0 0 0 0 0	+/- -22 -36 -23 -21 -18 -12 -31 2	2 ⁿⁱ	FG% 3PT% FT% FG% 3PT% FT% 3PT% FT%	10-28 0-8 4-5 10-32 2-9 4-8 20-60 2-17 8-13	35.7% 0.0% 80% 31.3% 22.2% 50% 33.3% 11.8% 61.5%
Tea Tota 7irgi 31 15 0 2 3 4 23 34 10	n Is Name Robbie Beran Lynn Kidd Hunter Cattoor Mu J Collins Sean Pedulla Mekhi Long Tyler Nicka Mykjale Poteat Brandon Rechsteiner	CGG	Rec Min 17:01 23:02 30:55 18:24 27:02 22:59 24:24 15:12 09:14	33-58 FG M-A 0-2 4-8 4-13 1-6 5-16 1-5 1-2 2-3 1-2	9-22 3P M-A 0-0 0-0 0-8 0-1 0-4 0-0 0-1 0-0 1-1	9-11 FT M-A 0-0 1-2 3-3 0-0 1-1 0-0 1-1 0-0 2-4 0-1	1 6 0R 1 1 0 0 0 0 0 0 0 0 0	0 34 bou DR 1 6 0 0 1 7 1 2 0	1 40 nds TOT 2 7 0 0 0 1 9 1 2 0	15 For PF 0 1 2 0 2 1 0 1 1 0 1 1	10 IIS FD 1 1 2 2 1 1 1 4 1	0 84 TP 0 9 111 2 11 2 6 3	16 Te AS 1 0 0 1 1 1 1 1 1 1	0 15 echn 0 2 2 2 2 2 2 0 1 1	10 ical ST 2 0 0 3 0 0 0 0 0 0 1 0	5 Foul Blo Bs 0 0 0 0 0 0 0 0 0 0 0 0 0 0 0 0 0 0	0 cks BA 0 1 1 2 0 0 0 0 0 0 0 0 0 0 0 0 0	+/- -22 -36 -23 -21 -18 -12 -31 2 -6	2 ⁿⁱ	FG% 3PT% FT% FG% 3PT% FT% 3PT% FT%	10-28 0-8 4-5 10-32 2-9 4-8 20-60 2-17 8-13	35.7% 0.0% 80% 31.3% 22.2% 50% 33.3% 11.8% 61.5%
Tea Tota NO 31 15 0 2 3 4 23 34 10 13	n is nia Tech - 50 Name Robbie Beran Lynn Kidd Hurter Cattoor MJ Collins Sean Poculia Mekhi Long Tyler Nickel Mylyjael Poteat Brandon Rechsteiner Brandon Rechsteiner	CGG	Rec Min 17:01 23:02 30:55 18:24 27:02 22:59 24:24 15:12 09:14 05:32	33-58 FG M-A 0-2 4-8 4-13 1-6 5-16 1-5 1-2 2-3 1-2 2-3 1-2 0-1	9-22 3P M-A 0-0 0-0 0-8 0-1 0-4 0-0 0-1 0-0 1-1 0-0 1-1 0-1	9-11 FT M-A 0-0 1-2 3-3 0-0 1-1 0-0 0-0 2-4 0-1 0-0	1 6 0R 1 1 0 0 0 0 0 0 0 0 0 0 0	0 34 bou DR 1 6 0 0 1 7 1 2 0 0	1 40 nds TOT 2 7 0 0 0 1 9 9 1 2 0 0 0	15 For PF 0 1 2 2 1 0 1 1 1 1	10 IIS FD 1 1 2 1 1 1 1 1 1 1 1 1 1 1 1 1	0 84 TP 0 9 11 2 11 2 11 2 6 3 0	16 Te AS 1 0 0 0 1 1 1 1 1 1 1 1 1	0 15 echn 0 2 2 2 2 2 2 2 2 2 0 1 1 1	10 ical ST 2 0 0 3 0 0 0 0 0 0 0 0 1 0 0 0	5 Foul BIO BS 0 0 0 0 0 0 0 0 0 0 0 0 0 0 0 0 0 0	0 cks BA 0 0 1 1 2 0 0 0 0 0 1 1 2 0 0 0 1 1 2 0 0 1 1 2 0 0 1 1 2 0 0 1 1 1 2 0 0 1 1 1 1 1 1 1 1 1 1 1 1 1	+/- -22 -36 -23 -21 -18 -12 -31 2 -6 -3	2 ⁿⁱ	FG% 3PT% FT% FG% 3PT% FT% 3PT% FT%	10-28 0-8 4-5 10-32 2-9 4-8 20-60 2-17 8-13	35.7% 0.0% 80% 31.3% 22.2% 50% 33.3% 11.8% 61.5%
Tea Tota NO 31 15 0 2 3 4 23 34 10 13 11	n is contractions of the second of the seco	CGG	Rec Min 17:01 23:02 30:55 18:24 27:02 22:59 24:24 15:12 09:14 05:32 04:29	33-58 FG M-A 0-2 4-8 4-13 1-6 5-16 1-5 1-2 2-3 1-2 0-1 1-2	9-22 3P M-A 0-0 0-0 0-0 0-8 0-1 0-4 0-0 0-1 0-0 1-1 0-0 1-1 1-1	9-11 FT M-A 0-0 1-2 3-3 0-0 1-1 0-0 0-0 2-4 0-1 0-0 0-0 0-0	1 6 0R 1 1 0 0 0 0 0 0 0 0 0 0 0 0 0 0	0 34 bou DR 1 6 0 0 1 7 1 2 0 0 0 0	1 40 nds TOT 2 7 0 0 0 1 9 9 1 2 0 0 0 0 0 0 0 0	15 Foi PF 0 1 2 0 2 1 0 1 1 0 1 1 0 1 0 1 0 1 0 1 0 1 0 1 0 0 1 0 0 1 0 0 0 1 0 0 0 0 0 0 0 0 0 0 0 0 0	10 JIS FD 1 1 2 2 1 1 1 4 1 0 0	0 84 TP 0 9 11 2 11 2 6 3 0 3	16 16 16 1 0 0 0 1 1 1 1 1 1 1 0 0 0 1 1 1 1 0 0 0 0 1 1 1 0 0 0 0 1 1 0 0 0 0 1 1 0 0 0 0 1 1 0 0 0 0 1 1 1 0 0 0 0 1 1 1 1 1 1 1 1 1 1 1 1 1	0 15 echn 0 2 2 2 2 2 2 2 2 0 1 1 1 1 1	10 ical ST 2 0 0 3 0 0 0 0 0 1 0 0 0 0 0 0 0 0 0 0 0	5 Foul BIO BS 0 0 0 0 0 0 0 0 0 0 0 0 0 0 0 0 0 0	0 s::N BA 0 0 1 1 2 0 0 0 0 0 0 1 0 0 0 1 0 0 0 1 0 0 0 1 0 0 0 0 1 0 0 0 0 0 0 0 0 0 0 0 0 0	+/- -22 -36 -23 -21 -18 -12 -31 2 -6 -3 0	2 ⁿⁱ	FG% 3PT% FT% FG% 3PT% FT% 3PT% FT%	10-28 0-8 4-5 10-32 2-9 4-8 20-60 2-17 8-13	35.7% 0.0% 80% 31.3% 22.2% 50% 33.3% 11.8%

20-60 2-17 8-13 9 20 29 10 15 50 8 14 6 0 5 -34 Technical Fouls::NONE

							100	micai	i ouis
	FAU	VAT	Points from	EAU	VAT				
Biggest lead	38 (2 nd 0:51)	0 (1 St 00.00)				Period	by Pe	eriod S	coring
				23	11		1st	2nd	TOT
Best Scoring Run	19(2 nd 16:31)	7(2 nd 14:44)	Paint	48	32			50	
Lead Changes	0	1	Second Chance	12	6	FAU	32	52	84
Times Tied	2		Fast Breaks	16	2	VAT	24	26	50
Time with Lead	37:51	00:00	Bench	26	17	VAI	24	20	50
Game Notes: FAU #15 Ali	iah Martin named M	lost Outstanding F	laver •						

GAME 8: AUBURN

NC44							ginia /29/23	ketbal a Tec 3 Nevill 24 Me	h at	t Au	iburn					c	Official	s: Don Daily, Ba		dance: 9
/irginia Tech - 57		Re	cord: 5-						_											
			FG	3P	FT		bou		Fou		ΤР	AS	то	sт	Blo		+/-		ng By Pe	eriod
NO. Name		Min	M-A	M-A	M-A		DR		PF	_		-	-	-	BS	BA		1 st FG%	7-21	33.3
23 Tyler Nickel	F	19:29	0-5	0-3	0-0	1	0	1	3	1	0	0	3	0	0	0	-24	3PT%	1-7	14.3
31 Robbie Berar	ו F	10:48	0-1	0-1	2-2	0	2	2	5	1	2	0	1	0	1	0	-5	FT%	9-14	64.3
15 Lynn Kidd	С	29:17	2-6	0-0	2-2	2	5	7	1	1	6	1	2	2	1	1	-7	2 nd FG%	7-30	23.3
0 Hunter Catto		31:57	4-11	1-6	7-9	1	5	6	3	5	16	1	3	0	0	2	-16	3PT%	5-13	38.5
3 Sean Pedulla	ı G		0-9	0-2	4-6	1	1	2	1	5	4	1	7	1	0	2	-20	FT%	14-17	82.4
4 Mekhi Long		18:23	1-2	0-0	3-5	3	4	7	5	4	5	0	2	0	0	0	-4	GM FG%	14-51	27.5
34 Mylyjael Pote		09:11	1-4	0-0	2-2	1	1	2	2	2	4	0	0	0	0	2	-9	3PT%	6-20	30.0
13 Jaydon Your		24:22	3-6	3-4	0-0	0	1	1	1	0	9	1	1	1	0	0	-4	FT%	23-31	74.2
10 Brandon Rec		12:18	1-2	0-1	0-0	1	0	1	2	0	2	2	1	0	0	0	3	Dead	Ball Rebo	ounds:
11 John Camde		15:01	2-4	2-3	3-5	2	4	6	2	2	9	1	1	1	0	0	2			
5 Patrick Wess	sler	01:32	0-1	0-0	0-0	0	1	1	0	0	0	0	0	0	0	0	-1			
Feam						5	3	8			0		0							
lotals 🛛			14-51	6-20	23-31	17	27	44	25	21	57	7	21	5	2	7	-17			
												Te	chn	ical	Foul	s::N	ONE			
uburn - 74		Re	cord: 5-	4																
				÷		_												-		
			FG	3P	FT	Re	ebou	inds	Fo	uis					Blo	cks		Shooti	na By Pe	eriod
NO. Name		Min	FG M-A	3P M-A	FT M-A		bou DR			uls FD	ΤР	AS	то	sт	Blo BS	CKS BA	+/-	Shooti 1 st FG%	ng By Pe 11-30	
	ns F										ТР 3	AS 2	то 1	ST			+/- 14			36.
		12:41	M-A	M-A	M-A	OR	DR	тот	PF	FD		-			BS	BA		1 st FG%	11-30	36. 9.
2 Jaylin Willian		12:41	M-A 1-4	M-A 0-1	м-а 1-1	оя 2	DR 3	тот 5	PF 4	FD 2	3	2	1	2	BS 0	ва 0	14	1 st FG% 3PT%	11-30 1-11	36. 9. 66.
2 Jaylin Willian 4 Johni Broom	e F	12:41 26:24	M-A 1-4 11-19	M-A 0-1 0-2	м-а 1-1 8-13	0R 2 7	DR 3 6	тот 5 13	PF 4 1	FD 2 7	3 30	2	1 2	2	вs 0 3	ва 0 1	14 12	1 st FG% 3PT% FT%	11-30 1-11 10-15 13-32	36. 9. 66. 40.6
 2 Jaylin Willian 4 Johni Broom 5 Chris Moore 	e F F ay G	12:41 26:24 19:50 21:57	M-A 1-4 11-19 0-2	M-A 0-1 0-2 0-1	M-A 1-1 8-13 0-2	0R 2 7 1	DR 3 6 0	тот 5 13 1	PF 4 1 2	FD 2 7 2	3 30 0	2 0 0	1 2 1	2 1 0	вs 0 3 1	BA 0 1	14 12 -2	1 st FG% 3PT% FT% 2 nd FG%	11-30 1-11 10-15	36. 9. 66. 40.0
 2 Jaylin Willian 4 Johni Broom 5 Chris Moore 1 Aden Hollow 	e F F ay G s G	12:41 26:24 19:50 21:57	M-A 1-4 11-19 0-2 0-7	M-A 0-1 0-2 0-1 0-2	M-A 1-1 8-13 0-2 0-0	0R 2 7 1 0	DR 3 6 0 1	тот 5 13 1 1	PF 4 1 2 2	FD 2 7 2 0	3 30 0 0	2 0 0 2	1 2 1 1	2 1 0 3	BS 0 3 1 0	BA 0 1 1 0	14 12 -2 12	1 st FG% 3PT% FT% 2 nd FG% 3PT%	11-30 1-11 10-15 13-32 1-5	36.3 9.3 66.3 40.6 20.0 66.3
2 Jaylin Willian 4 Johni Broom 5 Chris Moore 1 Aden Hollow 12 Denver Jone	e F F ay G s G Mazara	12:41 26:24 19:50 21:57 24:05	M-A 1-4 11-19 0-2 0-7 1-4	M-A 0-1 0-2 0-1 0-2 0-2	M-A 1-1 8-13 0-2 0-0 6-6	OR 2 7 1 0	DR 3 6 0 1 4	тот 5 13 1 1 5	PF 4 1 2 2 0	FD 2 7 2 0 5	3 30 0 8	2 0 2 1	1 2 1 1 0	2 1 0 3 1	BS 0 3 1 0 0	BA 0 1 1 0 0	14 12 -2 12 14	1 st FG% 3PT% FT% 2 nd FG% 3PT% FT%	11-30 1-11 10-15 13-32 1-5 14-21	36. 9. 66. 40.6 20.0 66. 38.7
 2 Jaylin Willian 4 Johni Broom 5 Chris Moore 1 Aden Hollow 12 Denver Jone 10 Chad Baker- 	e F F ay G s G Mazara Ison	12:41 26:24 19:50 21:57 24:05 23:16	M-A 1-4 11-19 0-2 0-7 1-4 5-10	M-A 0-1 0-2 0-1 0-2 0-2 0-2 0-3	M-A 1-1 8-13 0-2 0-0 6-6 5-5	0R 2 7 1 0 1 2	DR 3 6 0 1 4 2	тот 5 13 1 1 5 4	PF 4 1 2 2 0 3	FD 2 7 2 0 5 3	3 30 0 8 15	2 0 0 2 1 3	1 2 1 1 0 0	2 1 0 3 1 2	BS 0 3 1 0 0 1	BA 0 1 1 0 0 0	14 12 -2 12 14 17	1 st FG% 3PT% FT% 2 nd FG% 3PT% FT% GM FG%	11-30 1-11 10-15 13-32 1-5 14-21 24-62	36.1 9.1 66.1 40.0 66.1 38.1 12.5
 2 Jaylin Willian 4 Johni Broom 5 Chris Moore 1 Aden Hollow 12 Denver Jone 10 Chad Baker- 31 Chaney John 	e F F ay G s G Mazara Ison	12:41 26:24 19:50 21:57 24:05 23:16 17:54	M-A 1-4 11-19 0-2 0-7 1-4 5-10 1-4	M-A 0-1 0-2 0-1 0-2 0-2 0-2 0-3 1-1	M-A 1-1 8-13 0-2 0-0 6-6 5-5 0-0	OR 2 7 1 0 1 2 1	DR 3 6 0 1 4 2 2	тот 5 13 1 1 5 4 3	PF 4 1 2 0 3 3	FD 2 7 2 0 5 3 1	3 30 0 8 15 3	2 0 2 1 3 1	1 2 1 1 0 0 2	2 1 0 3 1 2 0	BS 0 3 1 0 0 1 2	BA 0 1 1 0 0 0 0 0	14 12 -2 12 14 17 4	1 st FG% 3PT% FT% 2 nd FG% 3PT% FT% GM FG% 3PT% FT%	11-30 1-11 10-15 13-32 1-5 14-21 24-62 2-16 24-36	36.1 9.1 66.1 20.0 66.1 38.1 12.5 66.1
2 Jaylin Willian 4 Johni Broom 5 Chris Moore 1 Aden Hollow 12 Denver Jone 10 Chad Baker- 31 Chaney John 0 K.D. Johnsor	e F F ay G s G Mazara Ison 1 n	12:41 26:24 19:50 21:57 24:05 23:16 17:54 12:19	M-A 1-4 11-19 0-2 0-7 1-4 5-10 1-4 1-6	M-A 0-1 0-2 0-1 0-2 0-2 0-3 1-1 0-3	M-A 1-1 8-13 0-2 0-0 6-6 5-5 0-0 0-0 0-0	OR 2 7 1 0 1 2 1 0	DR 3 6 0 1 4 2 2 2 2	TOT 5 13 1 1 5 4 3 2	PF 4 1 2 0 3 3 6	FD 2 7 2 0 5 3 1 0	3 30 0 8 15 3 2	2 0 2 1 3 1 0	1 2 1 1 0 0 2 1	2 1 0 3 1 2 0 1	BS 0 3 1 0 0 1 2 0	BA 0 1 1 0 0 0 0 0 0 0	14 12 -2 12 14 17 4 10	1 st FG% 3PT% FT% 2 nd FG% 3PT% FT% GM FG% 3PT% FT%	11-30 1-11 10-15 13-32 1-5 14-21 24-62 2-16	36.1 9.1 66.1 20.0 66.1 38.1 12.5 66.1
2 Jaylin Willian 4 Johni Broom 5 Chris Moore 1 Aden Hollowa 12 Denver Jone 10 Chad Baker- 31 Chaney Johr 0 K.D. Johnsor 3 Tre Donaldso	e F F ay G s G Mazara Ison 1 n	12:41 26:24 19:50 21:57 24:05 23:16 17:54 12:19 18:23	M-A 1-4 11-19 0-2 0-7 1-4 5-10 1-4 1-6 4-6	M-A 0-1 0-2 0-2 0-2 0-2 0-3 1-1 0-3 1-1	M-A 1-1 8-13 0-2 0-0 6-6 5-5 0-0 0-0 0-0 0-0	OR 2 7 1 0 1 2 1 0 2	DR 3 6 0 1 4 2 2 2 0	TOT 5 13 1 1 5 4 3 2 2 2	PF 4 1 2 0 3 6 0	FD 2 7 2 0 5 3 1 0 0 0	3 30 0 8 15 3 2 9	2 0 2 1 3 1 0 3	1 2 1 1 0 2 1 0	2 1 0 3 1 2 0 1 1	BS 0 3 1 0 0 1 2 0 0	BA 0 1 1 0 0 0 0 0 0 0 0	14 12 -2 14 14 17 4 10 0	1 st FG% 3PT% FT% 2 nd FG% 3PT% FT% GM FG% 3PT% FT%	11-30 1-11 10-15 13-32 1-5 14-21 24-62 2-16 24-36	36.1 9.1 66.1 20.0 66.1 38.1 12.5 66.1
2 Jaylin Willian 4 Johni Broom 5 Chris Moore 1 Aden Hollowa 12 Derver Jone 10 Chad Baker- 31 Chaney Johr 0 K.D. Johnsor 3 Tre Donaldso 44 Dylan Cardw	e F F ay G s G Mazara Ison 1 D N ell	12:41 26:24 19:50 21:57 24:05 23:16 17:54 12:19 18:23 12:04	M-A 1-4 11-19 0-2 0-7 1-4 5-10 1-4 1-6 4-6 0-0	M-A 0-1 0-2 0-2 0-2 0-3 1-1 0-3 1-1 0-0	M-A 1-1 8-13 0-2 0-0 6-6 5-5 0-0 0-0 0-0 0-0 2-5	0R 2 7 1 0 1 2 1 0 2 0	DR 3 6 0 1 4 2 2 2 0 0 0	TOT 5 13 1 1 5 4 3 2 2 2 0	PF 4 1 2 2 0 3 3 6 0 1	FD 2 7 2 0 5 3 1 0 0 3	3 30 0 8 15 3 2 9 2	2 0 2 1 3 1 0 3 0	1 2 1 1 0 2 1 0 2 1 0 0	2 1 0 3 1 2 0 1 1 0	BS 0 3 1 0 0 1 2 0 0 0 0	BA 0 1 1 0 0 0 0 0 0 0 0 0 0	14 12 -2 12 14 17 4 10 0 4	1 st FG% 3PT% FT% 2 nd FG% 3PT% FT% GM FG% 3PT% FT%	11-30 1-11 10-15 13-32 1-5 14-21 24-62 2-16 24-36	36.1 9.1 66.1 20.0 66.1 38.1 12.5 66.1
2 Jaylin Willian 4 Johni Broom 5 Chris Moore 1 Aden Hollow 12 Denver Jone 10 Chad Baker- 31 Chaney John 0 K.D. Johnson 3 Tre Donaldso 44 Dylan Cardw 24 Lior Berman	e F F ay G s G Mazara Isson 1 on ell a	12:41 26:24 19:50 21:57 24:05 23:16 17:54 12:19 18:23 12:04 04:47	M-A 1-4 11-19 0-2 0-7 1-4 5-10 1-4 1-6 4-6 0-0 0-0 0-0	M-A 0-1 0-2 0-2 0-2 0-3 1-1 0-3 1-1 0-0 0-0	M-A 1-1 8-13 0-2 0-0 6-6 5-5 0-0 0-0 0-0 0-0 2-5 0-0	0R 2 7 1 0 1 2 1 0 2 0 0 0	DR 3 6 0 1 4 2 2 0 0 1 1 1 1 1 2 2 0 0 1 1 1 2 2 0 0 1 1 1 2 2 0 1 1 1 2 2 0 1 1 1 2 1 1 1 1 1 1 1 1 1 1 1 1 1	TOT 5 13 1 1 5 4 3 2 2 0 1	PF 4 1 2 2 0 3 3 6 0 1 0	FD 2 7 2 0 5 3 1 0 0 3 0 0	3 30 0 8 15 3 2 9 2 0	2 0 2 1 3 1 0 3 0 0 0	1 2 1 1 0 2 1 0 0 0 0 0	2 1 3 1 2 0 1 1 0 1 0	BS 0 3 1 0 0 1 2 0 0 0 0 0 0	BA 0 1 1 0 0 0 0 0 0 0 0 0 0 0 0 0	14 12 -2 12 14 17 4 10 0 4 0	1 st FG% 3PT% FT% 2 nd FG% 3PT% FT% GM FG% 3PT% FT%	11-30 1-11 10-15 13-32 1-5 14-21 24-62 2-16 24-36	36.1 9.1 66.1 20.0 66.1 38.1 12.5 66.1
2 Jaylin Willian 4 Johni Broom 5 Chris Moore 1 Aden Hollow 12 Denver Jone 10 Chad Baker- 31 Chaney John 0 K.D. Johnsor 3 Tre Donaldso 44 Dylan Cardw 24 Lior Berman 20 Carter Sober	e F F ay G s G Mazara Isson 1 n n ell a a	12:41 26:24 19:50 21:57 24:05 23:16 17:54 12:19 18:23 12:04 04:47 01:38	M-A 1-4 11-19 0-2 0-7 1-4 5-10 1-4 1-6 4-6 0-0 0-0 0-0 0-0	M-A 0-1 0-2 0-2 0-2 0-3 1-1 0-3 1-1 0-0 0-0 0-0 0-0	M-A 1-1 8-13 0-2 0-0 6-6 5-5 0-0 0-0 0-0 2-5 0-0 0-0 0-0 0-0	0R 2 7 1 0 1 2 1 0 2 0 0 0 0	DR 3 6 0 1 4 2 2 2 0 0 1 0 1 0 1 0	TOT 5 13 1 1 5 4 3 2 2 0 1 0 1 0	PF 4 1 2 0 3 3 6 0 1 0 0 0	FD 2 7 2 0 5 3 1 0 0 3 0 0 0	3 30 0 8 15 3 2 9 2 0 0	2 0 2 1 3 1 0 3 0 0 0 0	1 2 1 1 0 2 1 0 0 0 0 0 0	2 1 0 3 1 2 0 1 1 1 0 0 1 1 0 0 0 0	BS 0 3 1 0 0 1 2 0 0 0 0 0 0 0 0 0	BA 0 1 1 0 0 0 0 0 0 0 0 0 0 0 0 0 0 0 0	14 12 -2 12 14 17 4 10 0 4 0 -1	1 st FG% 3PT% FT% 2 nd FG% 3PT% FT% GM FG% 3PT% FT%	11-30 1-11 10-15 13-32 1-5 14-21 24-62 2-16 24-36	36.1 9.1 66.1 20.0 66.1 38.1 12.5 66.1
4 Johni Broom 5 Chris Moore 1 Aden Hollow: 12 Denver Jone 10 Chad Baker- 31 Chaney John 0 K.D. Johnsor 3 Tre Donaldso 44 Dylan Cardw 24 Lior Berman 20 Carter Sober 21 Blake Musch	e F F ay G s G Mazara Isson 1 n n ell a a	12:41 26:24 19:50 21:57 24:05 23:16 17:54 12:19 18:23 12:04 04:47 01:38 01:38	M-A 1-4 11-19 0-2 0-7 1-4 5-10 1-4 1-6 4-6 0-0 0-0 0-0 0-0 0-0 0-0	M-A 0-1 0-2 0-2 0-2 0-3 1-1 0-3 1-1 0-3 1-1 0-0 0-0 0-0 0-0 0-0	M-A 1-1 8-13 0-2 0-0 6-6 5-5 0-0 0-0 0-0 2-5 0-0 0-0 2-4	0R 2 7 1 0 1 2 1 0 2 0 0 0 0 0 0 0	DR 3 6 0 1 4 2 2 0 0 1 0 0 1 0 0 0 1	TOT 5 13 1 1 5 4 3 2 2 0 1 0 0 0	PF 4 1 2 2 0 3 3 6 0 1 0 0 0 0 0 0 0 0 0 0 0 0 0 0 0 0 0	FD 2 7 2 0 5 3 1 0 0 3 0 0 2	3 30 0 8 15 3 2 9 2 0 0 2	2 0 2 1 3 1 0 3 0 0 0 0 0 0 0	1 2 1 1 0 0 2 1 0 0 0 0 0 0 0 0	2 1 0 3 1 2 0 1 1 2 0 1 1 0 0 0 0 0 0	BS 0 3 1 0 1 0 1 2 0 0 0 0 0 0 0 0 0 0 0 0 0 0 0 0 0 0 0	BA 0 1 1 0 0 0 0 0 0 0 0 0 0 0 0 0 0 0 0	14 12 -2 12 14 17 4 10 0 4 0 -1 -1 -1	1 st FG% 3PT% FT% 2 nd FG% 3PT% FT% GM FG% 3PT% FT%	11-30 1-11 10-15 13-32 1-5 14-21 24-62 2-16 24-36	36.7 9.1 66.7 40.6 20.0 66.7 38.7 12.5 66.7
2 Jaylin Willian 4 Johni Broom 5 Chris Moore 1 Aden Hollow: 10 Chad Baker- 10 Charles Musch 24 Lior Berman 20 Carter Sober 21 Blake Musch 23 Addarin Scot	e F F ay G s G Mazara Isson 1 n n ell a a	12:41 26:24 19:50 21:57 24:05 23:16 17:54 12:19 18:23 12:04 04:47 01:38 01:38 01:32	M-A 1-4 11-19 0-2 0-7 1-4 5-10 1-4 1-6 4-6 0-0 0-0 0-0 0-0 0-0 0-0 0-0 0	M-A 0-1 0-2 0-2 0-2 0-2 0-3 1-1 0-3 1-1 0-0 0-0 0-0 0-0 0-0 0-0 0-0	M-A 1-1 8-13 0-2 0-0 6-6 5-5 0-0 0-0 0-0 2-5 0-0 0-0 2-4 0-0	0R 2 7 1 0 1 2 1 0 2 0 0 0 0 0 0 0 0 0 0	DR 3 6 0 1 4 2 2 2 0 0 1 0 0 1 0 0 0 0 0 0 0 0 0 0 0 0 0	TOT 5 13 1 1 5 4 3 2 2 2 0 1 0 0 0 0 0 0 0 0	PF 4 1 2 2 0 3 3 6 0 1 0 0 0 0 0	FD 2 7 2 0 5 3 1 0 0 3 0 0 2 0	3 30 0 8 15 3 2 9 2 0 2 0 2 0	2 0 2 1 3 1 0 3 0 0 0 0 0 0 0 0	1 2 1 1 0 0 2 1 0 0 0 0 0 0 0 0 0 0	2 1 0 3 1 2 0 1 1 2 0 1 1 1 0 0 0 0 0 0 0 0	BS 0 3 1 0 1 2 0 1 2 0	BA 0 1 1 0 0 0 0 0 0 0 0 0 0 0 0 0 0 0 0	14 12 -2 12 14 17 4 10 0 4 0 -1 -1 -1 1	1 st FG% 3PT% FT% 2 nd FG% 3PT% FT% GM FG% 3PT% FT%	11-30 1-11 10-15 13-32 1-5 14-21 24-62 2-16 24-36	36.7 9.1 66.7 40.6 20.0 66.7 38.7 12.5 66.7
2 Jaylin Willian 4 Johni Broom 5 Chris Moore 1 Aden Hollowi 12 Derwer Jone 10 Chad Baker- 31 Chaney Johr 0 K.D. Johnson 31 Te Donalds 44 Dylan Cardw 20 Carter Sober 21 Blake Musch 23 Addarin Scot 25 Jalen Harper Team Team	e F F ay G s G Mazara Isson 1 n n ell a a	12:41 26:24 19:50 21:57 24:05 23:16 17:54 12:19 18:23 12:04 04:47 01:38 01:38 01:32	M-A 1-4 11-19 0-2 0-7 1-4 5-10 1-4 1-6 4-6 0-0 0-0 0-0 0-0 0-0 0-0 0-0 0	M-A 0-1 0-2 0-2 0-3 1-1 0-3 1-1 0-3 1-1 0-0 0-0 0-0 0-0 0-0 0-0 0-0 0-0	M-A 1-1 8-13 0-2 0-0 6-6 5-5 0-0 0-0 0-0 2-5 0-0 0-0 2-4 0-0	0R 2 7 1 0 1 2 1 0 2 0 0 0 0 0 0 0 0 0 0 0	DR 3 6 0 1 4 2 2 2 0 0 1 0 0 0 0 0 0 2	TOT 5 13 1 1 5 4 3 2 2 0 1 0 0 0 0 0 0 0 0 0	PF 4 1 2 2 0 3 3 6 0 1 0 0 0 0 0 0 0 0 0 0 0 0 0 0 0 0 0	FD 2 7 2 0 5 3 1 0 0 3 0 0 2 0	3 30 0 8 15 3 2 9 2 0 2 0 2 0 2 0	2 0 2 1 3 1 0 3 0 0 0 0 0 0 0 0	1 2 1 1 0 0 2 1 0 0 0 0 0 0 0 0 0 0 0 0	2 1 0 3 1 2 0 1 1 2 0 1 1 1 0 0 0 0 0 0 0 0	BS 0 3 1 0 1 2 0 1 2 0	BA 0 1 1 0 0 0 0 0 0 0 0 0 0 0 0 0 0 0 0	14 12 -2 12 14 17 4 10 0 4 0 -1 -1 -1 1	1 st FG% 3PT% FT% 2 nd FG% 3PT% FT% GM FG% 3PT% FT%	11-30 1-11 10-15 13-32 1-5 14-21 24-62 2-16 24-36	36.7 9.1 66.7 40.6 20.0 66.7 38.7 12.5 66.7
2 Jaylin Willian 4 Johni Broom 5 Chris Moore 1 Aden Hollowi 12 Derwer Jone 10 Chad Baker- 31 Chaney Johr 0 K.D. Johnson 31 Te Donalds 44 Dylan Cardw 20 Carter Sober 21 Blake Musch 23 Addarin Scot 25 Jalen Harper Team Team	e F F ay G s G Mazara Isson 1 n n ell a a	12:41 26:24 19:50 21:57 24:05 23:16 17:54 12:19 18:23 12:04 04:47 01:38 01:38 01:32	M-A 1-4 11-19 0-2 0-7 1-4 5-10 1-4 1-6 4-6 0-0 0-0 0-0 0-0 0-0 0-0 0-0	M-A 0-1 0-2 0-2 0-3 1-1 0-3 1-1 0-3 1-1 0-0 0-0 0-0 0-0 0-0 0-0 0-0 0-0	м-А 1-1 8-13 0-2 0-0 6-6 5-5 0-0 0-0 2-5 0-0 0-0 2-4 0-0 0-0 2-4 0-0 0-0	OR 2 7 1 0 1 2 1 0 2 0 0 0 0 0 0 0 0 0 0 1	DR 3 6 0 1 4 2 2 2 0 0 1 0 0 0 0 0 0 2	TOT 5 13 1 1 5 4 3 2 2 0 1 0 0 0 0 0 0 0 3	PF 4 1 2 2 0 3 3 6 0 1 0 0 0 0 0 0 0 0 0 0 0 0 0 0 0 0 0	FD 2 7 2 0 5 3 1 0 0 3 0 0 2 0 0 0 2 25	3 30 0 8 15 3 2 9 2 0 0 2 0 0 2 0 0 74	2 0 2 1 3 1 0 3 0 0 0 0 0 0 0 0 12	1 2 1 1 0 0 2 1 1 0 0 0 0 0 0 0 0 0 0 0	2 1 0 3 1 2 0 1 1 2 0 1 1 1 0 0 0 0 0 0 0 0 0 1	BS 0 3 1 0 0 0 0 0 0 0 0 0 0 0 0 0 7	BA 0 1 1 0 0 0 0 0 0 0 0 0 0 0 0 0 0 0 0	14 12 -2 12 14 17 4 10 0 4 0 -1 -1 1 1 1 1	1 st FG% 3PT% FT% 2 nd FG% 3PT% FT% GM FG% 3PT% FT%	11-30 1-11 10-15 13-32 1-5 14-21 24-62 2-16 24-36	36.7 9.1 66.7 40.6 20.0 66.7 38.7 12.5 66.7
2 Jaylin Willian 4 Johni Broom 5 Chris Moore 1 Aden Hollowi 12 Derwer Jone 10 Chad Baker- 31 Chaney Johr 0 K.D. Johnson 31 Te Donalds 44 Dylan Cardw 20 Carter Sober 21 Blake Musch 23 Addarin Scot 25 Jalen Harper Team Team	e F F Ay G S G Mazara Isson n n ell ell t	12:41 26:24 19:50 21:57 24:05 23:16 17:54 12:19 18:23 12:04 04:47 01:38 01:32 01:32	MA 1-4 11-19 0-2 0-7 1-4 5-10 1-4 5-10 0-0 0-0 0-0 0-0 0-0 0-0 0-0	M-A 0-1 0-2 0-2 0-3 1-1 0-3 1-1 0-3 1-1 0-0 0-0 0-0 0-0 0-0 0-0 0-0 0-0	м-А 1-1 8-13 0-2 0-0 6-6 5-5 0-0 0-0 2-5 0-0 0-0 2-4 0-0 0-0 2-4 0-0 0-0	OR 2 7 1 0 1 2 1 0 2 0 0 0 0 0 0 0 0 0 0 1	DR 3 6 0 1 4 2 2 2 0 0 1 0 0 0 0 0 0 2	TOT 5 13 1 1 5 4 3 2 2 0 1 0 0 0 0 0 0 0 3	PF 4 1 2 2 0 3 3 6 0 1 0 0 0 0 0 0 0 0 0 0 0 0 0 0 0 0 0	FD 2 7 2 0 5 3 1 0 0 3 0 0 2 0 0 0 2 25	3 30 0 8 15 3 2 9 2 0 0 2 0 0 2 0 0 74	2 0 2 1 3 1 0 3 0 0 0 0 0 0 0 0 12	1 2 1 1 0 0 2 1 1 0 0 0 0 0 0 0 0 0 0 0	2 1 0 3 1 2 0 1 1 2 0 1 1 1 0 0 0 0 0 0 0 0 0 1	BS 0 3 1 0 0 0 0 0 0 0 0 0 0 0 0 0 7	BA 0 1 1 0 0 0 0 0 0 0 0 0 0 0 0 0 0 0 0	14 12 -2 12 14 17 4 10 0 4 0 -1 -1 1 1 1	1 st FG% 3PT% FT% 2 nd FG% 3PT% FT% GM FG% 3PT% FT%	11-30 1-11 10-15 13-32 1-5 14-21 24-62 2-16 24-36	36.7 9.1 66.7 40.6 20.0 66.7 38.7 12.5 66.7
2 Jaylin Willian 5 Chris Moore 5 Chris Moore 1 Aden Hollow: 12 Denver Jone 10 Chad Baker- 31 Chaney John 10 K.D. Johnsor 3 Tre Donaldsz 44 Dylan Cardw 24 Lior Berman 20 Carter Sober 21 Blake Musch 23 Addarin Scot 55 Jalen Harper Team	e F Ay G s G Mazara Ison n ell a t t	12:41 26:24 19:50 21:57 24:05 23:16 17:54 12:19 18:23 12:04 04:47 01:38 01:32 01:32 01:32	MA 1-4 11-19 0-2 0-7 1-4 5-10 1-4 5-10 0-0 0-0 0-0 0-0 0-0 0-0 0-0	M-A 0-1 0-2 0-2 0-2 0-3 1-1 0-3 1-1 0-0 0-0 0-0 0-0 0-0 0-0 0-0 2-16	м-А 1-1 8-13 0-2 0-0 6-6 5-5 0-0 0-0 2-5 0-0 0-0 2-4 0-0 0-0 2-4 0-0 0-0	OR 2 7 1 0 1 2 1 0 2 0 0 0 0 0 0 0 0 0 0 1	DR 3 6 0 1 4 2 2 2 0 0 1 0 0 0 0 0 0 2	ToT 5 13 1 1 5 4 3 2 2 0 1 5 4 3 2 2 0 1 0 0 0 0 0 0 3 40	PF 4 1 2 0 3 3 6 0 1 0 0 0 0 222	FD 2 7 2 0 5 3 1 0 0 3 0 0 2 0 0 0 2 25 Tec	3 30 0 8 15 3 2 9 2 0 0 2 0 0 2 0 0 74	2 0 2 1 3 1 0 3 0 0 0 0 0 0 0 0 0 0 0 0 0 0 0	1 2 1 1 0 0 2 1 0 0 0 0 0 0 0 0 0 0 0 0	2 1 0 3 1 2 0 1 1 2 0 1 1 1 0 0 0 0 0 0 0 0 0 0	BS 0 3 1 0 0 1 2 0 0 0 0 0 0 0 0 0 0 0 0 0 0 7	BA 0 1 1 0 0 0 0 0 0 0 0 0 0 0 0 0	14 12 -2 12 14 17 4 10 0 4 0 -1 -1 1 1 1 1	1 st FG% 3PT% FT% 2 nd FG% 3PT% FT% GM FG% 3PT% FT%	11-30 1-11 10-15 13-32 1-5 14-21 24-62 2-16 24-36	36.7 9.1 66.7 40.6 20.0 66.7 38.7 12.5 66.7
2 Jaylin Willian 5 Chris Moore 5 Chris Moore 1 Aden Hollow: 12 Denver Jone 10 Chad Baker- 31 Chaney John 10 K.D. Johnsor 3 Tre Donaldsz 44 Dylan Cardw 24 Lior Berman 20 Carter Sober 21 Blake Musch 23 Addarin Scot 55 Jalen Harper Team	e F F Ay G S G Mazara Isson n n ell ell t	12:41 26:24 19:50 21:57 24:05 23:16 17:54 12:19 18:23 12:04 04:47 01:38 01:32 01:32 01:32	MA 1-4 11-19 0-2 0-7 1-4 5-10 1-4 5-10 1-4 6 0-0 0-0 0-0 0-0 0-0 24-62	M-A 0-1 0-2 0-2 0-2 0-3 1-1 0-3 1-1 0-0 0-0 0-0 0-0 0-0 0-0 0-0 2-16	м-А 1-1 8-13 0-2 0-0 6-6 5-5 0-0 0-0 0-0 2-5 0-0 0-0 2-4 0-0 0-0 2-4 0-0 0-0 2-4 0-0 0-0 2-4 0-0 0-0 2-4 0-0 0-0 0-0 2-4 0-0 0-0 0-0 0-0 2-5 0-0 0-0 0-0 0-0 0-0 0-0 0-0 0	OR 2 7 1 0 1 2 1 0 2 0 0 0 0 0 0 0 0 0 0 1	DR 3 6 0 1 4 2 2 0 0 1 0 0 0 0 0 2 23	ToT 5 13 1 1 5 4 3 2 2 0 1 5 4 3 2 2 0 1 0 0 0 0 0 0 3 40	PF 4 1 2 2 0 3 3 6 0 1 0 0 0 0 0 2 2 1 B	FD 2 7 2 0 5 3 1 0 0 3 0 0 2 0 0 0 2 25 Tec	3 30 0 8 15 3 2 9 2 0 0 2 0 0 2 0 0 74	2 0 2 1 3 1 0 3 0 0 0 0 0 0 0 0 0 0 0 0 0 0 0	1 2 1 1 0 0 0 0 0 0 0 0 0 0 0 0 0	2 1 0 3 1 2 0 1 1 0 0 0 0 0 0 0 0 0 0 0 0 0 0 0	BS 0 3 1 0 1 2 0 0 1 2 0 0 0	BA 0 1 1 0 0 0 0 0 0 0 0 0 0 0 0 0	14 12 -2 12 14 17 4 10 0 4 0 -1 -1 1 1 1 1	1 st FG% 3PT% FT% 2 nd FG% 3PT% FT% GM FG% 3PT% FT%	11-30 1-11 10-15 13-32 1-5 14-21 24-62 2-16 24-36	36.7 9.1 66.7 40.6 20.0 66.7 38.7 12.5 66.7
2 Jaylin Willian 4 Johni Broom 5 Chris Moore 1 Aden Hollowi 12 Derwer Jone 10 Chad Baker- 31 Chaney Johr 0 K.D. Johnson 31 Te Donalds 44 Dylan Cardw 20 Carter Sober 21 Blake Musch 23 Addarin Scot 25 Jalen Harper Team Team	e F F ay G s G Mazara son n n ell a alek t t	12:41 26:24 19:50 21:57 24:05 23:16 17:54 12:19 18:23 12:04 04:47 01:38 01:32 01:32 01:32	MA 1-4 11-19 0-2 0-7 1-4 5-10 1-4 5-10 1-4 6 0-0 0-0 0-0 0-0 0-0 0-0 0-0 24-62	M-A 0-1 0-2 0-1 0-2 0-3 1-1 0-3 1-1 0-0 0-0 0-0 0-0 0-0 0-0 0-0 2-16	м-А 1-1 8-13 0-2 0-0 6-6 5-5 0-0 0-0 0-0 2-5 0-0 0-0 2-4 0-0 0-0 2-4 0-0 0-0 2-4 0-0 0-0 2-4 0-0 0-0 2-4 0-0 0-0 0-0 2-4 0-0 0-0 0-0 0-0 2-5 0-0 0-0 0-0 0-0 0-0 0-0 0-0 0	OR 2 7 1 0 1 2 1 0 2 0 0 0 0 0 0 0 0 0 0 1	DR 3 6 0 1 4 2 2 0 0 1 0 0 0 0 2 23 VA	TOT 5 13 1 1 5 4 3 2 2 0 1 0 0 0 0 0 0 0 0 1 1 5 4 3 2 2 0 1 1 5 4 3 2 2 0 1 1 1 5 4 3 2 2 0 1 1 1 5 4 3 2 2 0 1 1 1 5 4 3 2 2 0 1 1 1 5 4 3 2 2 0 1 1 1 5 4 3 2 2 0 1 1 1 5 4 3 2 2 0 1 1 1 1 5 4 3 2 2 0 1 1 1 1 5 4 1 1 1 1 5 1 1 1 1 1 1 1 1 1 1 1 1 1	PF 4 1 2 0 3 3 6 0 1 0 0 0 0 2 2 1 B 0 0 0 0 0 0 0 0 0 0 0 0 0 0 0 0 0 0	FD 2 7 2 0 5 3 1 0 0 3 0 0 2 0 0 25 Tec Per	3 30 0 8 15 3 2 9 2 0 0 2 0 0 2 0 0 74 chni iiod	2 0 2 1 3 1 0 3 0 0 0 0 0 0 0 0 0 0 0 0 0 0 0	1 2 1 1 0 0 0 0 0 0 0 0 0 0 0 0 0	2 1 0 3 1 2 0 1 1 0 0 0 0 0 0 0 0 0 0 0 0 0	BS 0 3 1 0 3 1 0 0 1 2 0 0 0	BA 0 1 1 0 0 0 0 0 0 0 0 0 0 0 0 0	14 12 -2 12 14 17 4 10 0 4 0 -1 -1 1 1 1 1	1 st FG% 3PT% FT% 2 nd FG% 3PT% FT% GM FG% 3PT% FT%	11-30 1-11 10-15 13-32 1-5 14-21 24-62 2-16 24-36	36.7 9.1 66.7 40.6 20.0 66.7 38.7 12.5 66.7
2 Jaylin Willam 4 Johni Broom 5 Chris Moore 1 Aden Hollow 12 Derver Jone 10 Chad Baker- 11 Chaney John 0 K.D. Johnson 3 Tre DonaldsC 44 Dylan Cardw 24 Lior Berman 0 Carter Sober 23 Addarin Scot 23 Addarin Scot 23 Addarin Scot 23 Addarin Scot 25 Jalen Harper Team Totals	e F F ay G s G Mazara son n n ell a alek t t	12:41 26:24 19:50 21:57 24:05 23:16 17:54 12:19 18:23 12:04 04:47 01:38 01:32 01:32 01:32 01:32	MA 1-4 11-19 0-2 0-7 1-4 5-10 1-4 5-6 0-7 1-4 1-6 4-6 0-0 0-0 0-0 0-0 24-62 3 5:42) :15)	M-A 0-1 0-2 0-2 0-3 1-1 0-3 1-1 0-0 0-0 0-0 0-0 0-0 0-0 0-0 0-0 0-0	м-А 1-1 8-13 0-2 0-0 6-6 5-5 0-0 0-0 0-0 2-5 0-0 0-0 2-4 0-0 0-0 2-4 0-0 0-0 2-4 0-0 0-0 2-4 0-0 0-0 2-4 0-0 0-0 0-0 2-4 0-0 0-0 0-0 0-0 2-5 0-0 0-0 0-0 0-0 0-0 0-0 0-0 0	OR 2 7 1 0 1 2 1 0 2 0 0 0 0 0 0 0 1 17 17	DR 3 6 0 1 4 2 2 0 0 1 4 2 2 0 0 1 0 0 0 2 23 VA 5	TOT 5 13 1 1 5 4 3 2 2 0 1 0 0 0 0 0 0 3 40 T ALC 4 3 4 4 4 4 4 4 4 4 4 4 4 4 4	PF 4 1 2 0 3 3 6 0 1 0 0 0 0 2 2 B 0 2 2	FD 2 7 2 0 5 3 1 0 0 3 0 0 2 0 0 0 2 25 Tec	3 30 0 8 15 3 2 9 2 0 0 2 0 0 2 0 0 74 chni iiod	2 0 2 1 3 1 0 3 0 0 0 0 0 0 0 0 0 0 0 0 0 0 0	1 2 1 1 0 0 0 0 0 0 0 0 0 0 0 0 0	2 1 0 3 1 2 0 1 1 0 0 0 0 0 0 0 0 0 0 0 0 0	BS 0 3 1 0 1 2 0 0 1 2 0 0 0	BA 0 1 1 0 0 0 0 0 0 0 0 0 0 0 0 0	14 12 -2 12 14 17 4 10 0 4 0 -1 -1 1 1 1 1	1 st FG% 3PT% FT% 2 nd FG% 3PT% FT% GM FG% 3PT% FT%	11-30 1-11 10-15 13-32 1-5 14-21 24-62 2-16 24-36	36.7 9.1 66.7 40.6 20.0 66.7 38.7 12.5 66.7

GAME 10: VALPARAISO

GAME 9: LOUISVILLE

NC	ZAA.					Ĺ	oui	svil Case	sketba le at sell Coli -24 Me	Virg	gini , Blar	a Te	ch			Offic	ials: R	oger A	yen	s, Ron Groove	Game Du Attend	me: 4:00 PM uration: 2:06 dance: 8,925
Louis	ville - 68		Re	cord: 4-	4 (0-1)																	
				FG	3P	FT	Re	hou	Inds	Fo	uls	1				Bl	ocks		Iſ	Shooti	ng By P	eriod
NO.	Name		Min	M-A	M-A	M-A	OR		тот		FD	TP	AS	то	ST	BS	BA	+/-		1 st FG%	12-28	42.9%
0	Mike James	F :	33:26	4-12	2-5	0-0	2	7	9	4	2	10	4	1	1	0	0	-8		3PT%	4-10	40.0%
5	Brandon Huntley-Hatfield	F :	38:01	4-6	0-1	6-6	2	7	9	3	5	14	0	1	0	1	0	-1		FT%	3-3	100%
12	JJ Traynor	E):	27:36	3-7	1-2	1-2	2	3	5	2	1	8	0	0	0	2	0	3		2 nd FG%	11-29	37.9%
22	Tre White	G	34:18	4-10	1-4	1-1	0	3	3	1	2	10	4	3	3	1	0	1		- 3PT%	2-9	22.2%
55	Skyy Clark	G	36:10	4-12	1-4	7-8	0	2	2	4	5	16	3	3	0	0	2	1		FT%	13-15	86.7%
4	Ty-Laur Johnson		19:03	4-8	1-3	1-1	1	1	2	3	2	10	0	2	2	0	0	-10		GM FG%	23-57	40.4%
1	Curtis Williams		05:35	0-2	0-0	0-0	0	0	0	0	0	0	0	0	0	0	0	-10		3PT%	6-19	31.6%
34	Emmanuel Okorafor		01:59	0-0	0-0	0-0	0	0	0	0	0	0	0	0	0	0	0	-6		FT%	16-18	88.9%
10	Kaleb Glenn		03:52	0-0	0-0	0-0	0	0	0	4	0	0	0	1	0	0	0	-5		Dead	Ball Reb	ounds: 3.0
Tear	n	-					2	1	3			0		3								
Tota	s			23-57	6-19	16-18	9	24	33	21	17	68	11	14	6	4	2	-7				
													Te	chn	ical	For	le…N	ONF				
Virair	nia Tech - 75		Po	cord: 6-	2 (1.0)									senni	icai	100	10					
Virgi	na recit - 75		ne	FG	3P	FT	Re	hou	Inds	Fo	uls					Bl	ocks		1 6	Shooti	ng By P	eriod
NO.	Name		Min	M-A	M-A	M-A	OR		тот		FD	TP	AS	то	ST	BS	BA	+/-		1 st FG%	12-30	40.0%
23	Tyler Nickel	E.	24.48	1-6	1-6	0-0	0	2	2	2	0	3	2	0	1	1	0	5		3PT%	3-10	30.0%
31	Bobbie Beran	F	12:47	1-7	0-4	0-0	0	1	1	0	1	2	0	0	0	1	1	-12		FT%	3-4	75%
15	Lvnn Kidd	c	24:40	8-13	0-0	3-4	0	4	4	4	2	19	1	1	0	0	0	4		2nd FG%	12-25	48.0%
0	Hunter Cattoor	G	38:27	3-6	1-3	5-5	1	2	3	2	6	12	2	2	3	0	0	6		3PT%	2-10	20.0%
3	Sean Pedulla	G	26:19	2-6	0-3	4-6	1	4	5	4	4	8	4	4	0	0	0	-7		FT%	19-23	82.6%
2	MJ Collins		23:49	5-10	3-3	7-7	2	2	4	3	5	20	4	1	0	0	2	9		GM FG%	24-55	43.6%
4	Mekhi Long		27:20	1-3	0-1	2-4	2	6	8	0	2	4	1	1	2	0	0	19		3PT%	5-20	25.0%
34	Mylyjael Poteat		15:13	3-4	0-0	1-1	0	2	2	2	1	7	1	0	0	0	1	3		FT%	22-27	81.5%
10	Brandon Rechsteiner		03:31	0-0	0-0	0-0	0	0	0	0	0	0	1	0	0	0	0	11		Dead	Ball Reb	ounds: 4.0
13	Jaydon Young		03:06	0-0	0-0	0-0	0	0	0	0	0	0	0	0	0	0	0	-3				
Tean	n v	_					2	1	3			0		1								
Tota	ls			24-55	5-20	22-27	8	24	32	17	21	75	16	10	6	2	4	7				
													Te	echn	ical	Fou	Is::N	IONE				
	Cards	1	Hokie	.	-			-			_											
Diag	est lead 8 (1 st 16:32)		(2 nd 0			s from			rds I			Per	iod b	by P	erio	d So	orin	g				
	- (/	-	· · ·	<i>,</i>	Turne				7	17	_			1s	t 2	nd	TOT	-				
	Scoring Run 7(1 st 16:32)		1 (2 nd 1	7:44)	Paint				6	36		C	ards	3		37	68					
	d Changes es Tied	9				nd Cha Breaks			5 2	10	_	F		+		-		-				
-	e with Lead 19:45	ŕ	18:3	2	Fast Benc				2	5 31	-	Ho	okies	30) .	45	75					
Line	19.45	1	10.3	٤.	Delic			<u> </u>	U	31		L		1								

NCAA						Valpa 2/09/23		at Colise	/irgin sum, Bla	nia 1 acksb	Tech								ne: 12:00 uration: 1 dance: 6,
Valparaiso - 50		Re	cord: 4-	6											Offic	ials: E	Bert Smith, Tomm	y Morrisse	iy, JW Lu
			FG	3P	FT	Reb	ounds	F	ouls		AS	-		Blo	cks	,	Shooti	ng By P	eriod
NO. Name		Min	M-A	M-A	M-A	OR D	R TOT	т р	FD	TP	AS	то	ST	BS	BA	+/-	1 st FG%	9-27	33.3
1 Jerome Palm	F	13:16	0-3	0-0	0-0	0 (0 0	2	0	0	0	1	0	0	0	-1	3PT%	2-14	14.3
13 Cooper Schwieger	F	26:00	1-4	0-3	0-0	0	2 2	3	1	2	0	2	1	0	0	-30	FT%	3-4	75
0 Jaxon Edwards	G	30:26	6-10	1-4	0-1	1 4	4 5	3	2	13	0	1	1	0	0	-24	2 nd FG%	12-25	48.0
6 Darius DeAveiro	G	38:24	2-6	1-4	2-2	1 3	34	3	3	7	6	4	0	0	0	-17	3PT%	1-10	10.0
19 Isaiah Stafford	G	32:01	5-15	1-8	3-5	0 3	3 3	C	3	14	4	4	4	2	1	-11	FT%	2-4	50
4 Sherman Weatherspoon		22:15	2-6	0-4	0-0	1 (0 1	2	1	4	0	1	1	0	0	-9	GM FG%	21-52	40.4
5 Ola Ajiboye		06:54	0-1	0-0	0-0	0 0	0 0	1	0	0	0	0	1	0	0	2	3PT%	3-24	12.5
21 Kaspar Sepp		29:08	5-7	0-1	0-0	1 4	4 5	1	0	10	0	1	1	0	0	-11	FT%	5-8	62.5
3 Anthony Sciarroni		01:36	0-0	0-0	0-0	0 (0 0	C	0	0	0	0	0	0	0	-4	Dead	Ball Reb	ounds: 1
Team					4	1 1	1 2			0		0							
Totals			21-52	3-24	5-8	5 1	7 22	1	5 10	50	10	14	9	2	1	-21	i		
								- 1				[oob	, iool		Nov	ONF	1		
Virginia Tech - 71		Re	cord: 7-	3															
			FG	3P	F	T B	ebour	nds	Foul	s				Bl	ocks		Shooti	ng By P	eriod
NO. Name		Min	M-A	M-A	M-	A OF	DR	тот	PFF	Ъ	PA	STO	SI	BS		+/-	1 st FG%	12-21	57.1
23 Tyler Nickel	F	25:43	4-7	4-7	0-	0 0	2	2	1 () 1	2 3	0	1	0	0	18	3PT%	6-12	50.04
15 Lynn Kidd	С	22:05	4-7	0-0	6-	6 1	5	6	0 4	1 1	4 1	1	0	0	0	10	FT%	7-8	87.5
0 Hunter Cattoor	G	33:26	5-9	3-6	6-	6 0	3	3	1 4	1	9 3	2	1	0	0	26	2 nd FG%	11-32	34.4
4 Mekhi Long	G	20:50	3-4	0-0	0-	2 4	2	6	1 2	2 6	6 2	2	1	0	0	19	3PT%	4-15	26.7
10 Brandon Rechsteiner	G	27:57	1-6	1-6	2-	2 0	1	1	1 1	1 5	5 3	3	1	0	0	18	FT%	8-10	80
31 Robbie Beran		21:13	3-6	2-4	15	2 1	3	4	1 2	2 9	9 3	3	0	1	1	7	GM FG%	23-53	43.4
2 MJ Collins		18:13	0-4	0-2	0-	0 0	1	1	1 () (0 1	2	0	0	1	0	3PT%	10-27	37.0
34 Mylyjael Poteat		13:09	3-4	0-0	0-		4	6	2 2				0	0	0	6	FT%	15-18	83.3
13 Jaydon Young		11:17	0-2	0-1	0-	0 0	3	3	1 () (0 0	1	1	0	0	-1	Dead	Ball Reb	ounds: 2
11 John Camden		02:32	0-2	0-1	0-		0	2	1 0				0	0	0	4	2.540		
5 Patrick Wessler		01:51	0-1	0-0	0-		1	2	0 0				0	0	Ő	2	1		
33 Michael Ward		00:52	0-0	0-0	0-	0 0	0	0	0 0				0	0	0	-2	1		
55 Conner Venable		00:52	0-1	0-0	0-		ō	1	0 0				0	0	0	-2	i i		
Team				· · ·		1	3	4		(0	1	1	<u>.</u>			Ì		
Totals			23-53	10-27	15-	18 13	28	41	10 1	5 7	1 1	8 15	5	1	2	21	ł		
							-	-		- 1 -		_	-	Fou		ONE	1		
Valpo		Hoki														5			
Biggest lead 1 (1 st 19:2				Point				οH	okies	P	erioc	l by F	Perio	d So					
	8) 2	5 (210 1	0:05)	Turne	overs	s	14		17			1	st 2	2nd	TOT	-			
	-	nd																	
Best Scoring Run 7(2 nd 7:30		9(2 nd 1	0:05)	Paint			24	_	22		Vain	0 2	3	27	50				
Best Scoring Run 7(2 nd 7:30 Lead Changes	2	!	0:05)	Seco	nd C	hance	3		11		Valp	D 2	23	27	50				
Best Scoring Run 7(2 nd 7:30		!			nd C					-	Valp Iokie		-	27 34	50 71	-			

GAME 11: VERMONT

NC						1	Ve	rmc 23 Ca	asketb ont al ssell Ci 23-24 N	t Vir	r gin i ım, Bla	ia Te acksb	ech	L		Offic	ials: E	ill Covi	ngton		Game Du Attend	ne: 4:05 PM ration: 1:50 ance: 4,918 Trey Styons
Verm	ont - 51		Re	ord: 8-4			-			-		_			_							
				FG	3P	FT			inds		uls	ΤР	AS	то	ST	-	cks	+/-			ng By Pe	
	Name		Min	M-A		M-A	OR	DR			FD					BS	BA		1	t FG%	7-27	25.9%
0	lleri Ayo-Faleye	F	17:32	1-4	0-0	0-0	1	1	2	3	0	2	0	1	0	2	0	-18		3PT%	2-12	16.7%
24	Matt Veretto	F	15:33	0-4	0-2	0-0	0	2	2	3	0	0	0	0	1	0	0	-1		FT%	1-3	33.3%
3	TJ Hurley	G	17:33	4-7	0-2	1-1	0	1	1	1	3	9	0	1	0	0	0	-24	2	nd FG%	14-30	46.7%
12	Shamir Bogues	G	12:08	0-1	0-0	1-2	0	3	3	0	1	1	0	2	1	0	1	-5		3PT%	2-8	25.0%
20	TJ Long	G	21:25	2-7	1-4	0-0	0	3	3	1	0	5	0	0	0	0	0	-6		FT%	4-6	66.7%
1	Aaron Deloney		18:30	1-3	0-2	0-0	0	1	1	1	0	2	4	1	0	0	0	-14	G	M FG%	21-57	36.8%
32	Nick Fiorillo		23:26	5-10	1-4	2-3	0	2	2	2	5	13	0	1	0	0	1	-4		3PT%	4-20	20.0%
2	Sam Alamutu		14:50	2-3	0-1	0-0	1	2	3	1	0	4	2	0	0	0	0	-3		FT%	5-9	55.6%
5	Brenton Mills		23:05	2-7	0-1	1-3	0	2	2	1	3	5	1	0	0	0	0	-21	-	Dead	Ball Reho	unds: 1, 2
21	Seth Joba		13:08	2-5	1-1	0-0	0	2	2	3	0	5	0	0	0	0	1	-14				
4	Jackson Skipper		15:47	2-5	1-3	0-0	1	2	3	3	2	5	0	2	0	0	0	-2				
13	Jace Roquemore		05:49	0-1	0-0	0-0	1	0	1	0	1	0	0	0	0	0	0	2				
25	Michel Ndayishimiye		01:15	0-0	0-0	0-0	0	0	0	0	0	0	0	1	0	0	0	0				
Tear	n					r	0	1	1			0		0		r						
Tota	ls			21-57	4-20	5-9	4	22	26	19	15	51	7	9	2	2	3	-22				

Technical Fouls::NONE

													Ie	cnn	cai	Four	s::N(JNE			
/irgi	nia Tech - 73		Re	cord: 8-	3																
				FG	3P	FT	Re	bou	inds	Fo	uls	тр	AS	то	ет	Blo	cks	+/-	Shootin	ng By Pe	riod
NO.	Name		Min	M-A	M-A	M-A	OR	DR	тот	PF	FD		A3	10	31	BS	BA	+/-	1 st FG%	13-28	46.4%
23	Tyler Nickel	F	29:41	4-9	2-7	3-3	0	2	2	2	2	13	2	1	0	0	1	15	3PT%	8-17	47.1%
15	Lynn Kidd	С	23:35	4-7	0-0	9-11	4	7	11	1	11	17	1	3	1	0	0	14	FT%	2-2	100%
0	Hunter Cattoor	G	21:44	3-8	2-5	2-2	0	2	2	2	2	10	1	1	2	1	0	9	2 nd FG%	10-26	38.5%
3	Sean Pedulla	G	16:21	2-5	1-4	2-2	0	2	2	1	1	7	1	0	0	0	0	17	3PT%	2-12	16.7%
4	Mekhi Long	G	15:45	1-5	0-1	0-0	1	6	7	4	0	2	1	0	0	0	1	9	FT%	15-21	71.4%
10	Brandon Rechsteiner		23:39	2-4	1-3	0-0	0	2	2	2	0	5	3	0	1	0	0	5	GM FG%	23-54	42.6%
31	Robbie Beran		18:43	1-4	1-3	0-0	1	6	7	2	0	3	2	1	2	1	0	17	3PT%	10-29	34.5%
13	Jaydon Young		18:44	2-4	2-3	0-0	0	1	1	0	0	6	1	0	0	0	0	20	FT%	17-23	73.9%
34	Mylyjael Poteat		10:37	2-3	0-0	0-0	0	1	1	1	1	4	1	0	0	0	0	11	Dead	Ball Rebo	unds: 6, I
11	John Camden		13:51	1-3	1-3	0-0	0	2	2	0	0	3	0	1	0	0	0	-3			
5	Patrick Wessler		05:49	1-2	0-0	1-2	0	2	2	0	1	3	0	0	0	1	0	-3			
55	Conner Venable		01:32	0-0	0-0	0-3	0	0	0	0	1	0	0	0	0	0	0	-1			
Tear	n						1	2	3			0		0							
Tota	lls			23-54	10-29	17-23	7	35	42	15	19	73	13	7	6	3	2	22			

23-54 10-29 17-23 7 35 42 15 19 73 13 7 6 3 2 22 Technical Fouls::NONE

	UVM	Hokies			<u> </u>				
			Points from	UVM	Hokies	Period b	v Per	iod S	coring
			Turnovers	3	17		1st		TOT
Best Scoring Run	5(1st 2:25)	18(1st 7:25)	Paint	26	24				
Lead Changes		0	Second Chance	4	8	UVM	17	34	51
Times Tied		0	Fast Breaks	1	7	Hokies	36	37	73
Time with Lead	00:00	37:47	Bench	34	24	nokies	30	37	/3

GAME 12: AMERICAN

ck lallisager Webb(Reco														Off	icials:	Jamie Luckie, Le	slie Jones	, Adam F
			FG	3P	FT	Re	bou	nds	Fo	uls					Blo	cks		Shooti	na By P	eriod
	Mi	n	M-A	M-A	M-A	OR	DR	тот	PF	FD	TP	AS	то	ST	BS	BA	+/-	1 st FG%	12-24	50.0
allisador Wobb	F 22:1	11	3-3	3-3	0-0	0	4	4	1	1	9	1	0	1	0	0	-8	3PT%	5-7	71.4
	25:3	35 7	7-12	0-0	1-2	2	4	6	4	3	15	1	1	1	0	2	-5	FT%	0-2	0
nens (08 3	3-13	1-4	1-1	0	0	0	2	2	8	3	1	0	0	0	-22	2nd FG%	9-30	30.0
	3 25:2	29	0-8	0-0	0-0	2	4	6	1	0	0	1	0	0	0	0	-20	3PT%	3-8	37.5
onadio (3 27:2	26	3-7	1-3	1-4	1	0	1	0	5	8	1	2	2	0	0	-17	ET%	5-9	55.6
s	20:5	50	2-2	1-1	1-2	0	0	0	1	1	6	3	0	1	0	0	-9	GM EG%	21-54	38.9
				0-0	0-0	2	Ō	2	4	1	0	1	0	0	Ō	1	-17	3PT%	8-15	53.3
JSe	25:0	03	2-5	2-4	1-2	0	1	1	0	1	7	2	2	0	0	1	-12	FT%	5-11	45.5
	11:5	53	1-1	0-0	0-0	0	0	0	0	0	2	0	1	1	0	0	0	Dead	Roll Rob	ounde l
			0-1	0-0	0-0	0	0	0	0	0	0	0	0	0	0	1	0	Deud	Dunneo	501105.1
						1	2	3		-	0	-	2		-		-			
		2	1.54	8.15	5.11	8	_		13	14		13	-	6	0	5	-22			
		2	1-04	0.12	3-11	0	10	23	13	14	55	-			-					
												16	cnn	Ical	Fou	IS::IN	ONE			
	1								5.		-	-		-	DI			Chesti	B D	and a d
	Mi		FG	36																enou
											TP	AS	то	ST			+/-			61.6
4	_		M-A	M-A	M-A	OR	DR	тот	PF	FD				-	BS	BA		1 st FG%	16-26	
	F 29:	03	2-7	1-4	0-0	OR 0	DR 0	тот 0	PF 2	FD 0	5	0	1	0	BS 0	ВА 0	20	1 st FG% 3PT%	16-26 3-10	30.0
(F 29:0	03 58 1	2-7 4-15	1-4 0-0	0-0 3-3	0R 0 2	DR 0 9	тот 0 11	PF 2	FD 0 2	5 31	0	1	0	вs 0 2	ва 0 0	20 16	1 st FG% 3PT% FT%	16-26 3-10 2-2	30.0 100
toor C	F 29:1 C 23:1 G 27:1	03 58 1 26	2-7 4-15 3-6	1-4 0-0 2-5	0-0 3-3 1-2	0R 0 2 0	DR 0 9 2	тот 0 11 2	PF 2 1 3	FD 0 2 2	5 31 9	0 1 2	1 0 1	0 0 2	BS 0 2 1	ва 0 0	20 16 14	1 st FG% 3PT% FT% 2 nd FG%	16-26 3-10 2-2 16-24	30.0 100 66.7
toor C g C	F 29:1 C 23:1 G 27:1 G 19:1	03 58 1 26 23	2-7 4-15 3-6 1-1	1-4 0-0 2-5 0-0	0-0 3-3 1-2 0-0	0R 2 0	DR 0 9 2 4	тот 0 11 2 4	PF 2 1 3 1	FD 0 2 2 0	5 31 9 2	0 1 2 2	1 0 1	0 0 2 0	BS 0 2 1 0	BA 0 0 0	20 16 14 15	1 st FG% 3PT% FT% 2 nd FG% 3PT%	16-26 3-10 2-2 16-24 2-7	30.0 100 66.7 28.6
toor C g C echsteiner C	F 29:0 2 23:0 3 27:1 3 19:1 3 30:1	03 58 1 26 23 22	2-7 4-15 3-6 1-1 1-4	1-4 0-0 2-5 0-0 0-2	0-0 3-3 1-2 0-0 0-1	0R 0 2 0 0 0	DR 0 9 2 4 0	тот 0 11 2 4 0	PF 2 1 3 1 2	FD 0 2 2 0 2	5 31 9 2 2	0 1 2 2 11	1 0 1 1 2	0 0 2 0 0	BS 0 2 1 0 0	BA 0 0 0 0 0	20 16 14 15 21	1 st FG% 3PT% FT% 2 nd FG% 3PT% FT%	16-26 3-10 2-2 16-24 2-7 6-10	30.0 100 66.7 28.6 60
toor () () cohsteiner () oteat	F 29:1 2 23:1 3 27:1 3 19:1 3 30:1 09:1	03 58 1 26 23 22 09	2-7 4-15 3-6 1-1 1-4 1-1	1-4 0-0 2-5 0-0 0-2 0-0	0-0 3-3 1-2 0-0 0-1 3-5	0R 0 2 0 0 0 0 0	DR 0 9 2 4 0 2	тот 0 11 2 4 0 2	PF 2 1 3 1 2 2 2	FD 0 2 2 0 2 4	5 31 9 2 2 5	0 1 2 2 11 2	1 0 1 1 2 0	0 0 2 0 0 0	BS 0 2 1 0 0 0	BA 0 0 0 0 0 0 0	20 16 14 15 21 4	1 st FG% 3PT% FT% 2 nd FG% 3PT% FT% GM FG%	16-26 3-10 2-2 16-24 2-7 6-10 32-50	30.0 100 66.7 28.6 60 64.0
toor C g C echsteiner C oteat den	F 29: 2 23: 3 27: 3 19: 3 30: 09: 05:	03 58 1 26 23 22 09 34	2-7 4-15 3-6 1-1 1-4 1-1 0-1	1-4 0-0 2-5 0-0 0-2 0-0 0-1	0-0 3-3 1-2 0-0 0-1 3-5 0-0	0R 0 2 0 0 0 0 0 0 0	DR 0 9 2 4 0 2 0	11 2 4 0 2 0	PF 2 1 3 1 2 2 0	FD 0 2 2 0 2 4 0	5 31 9 2 2 5 0	0 1 2 11 2 11 2 0	1 0 1 1 2 0 1	0 0 2 0 0 0 0	BS 0 2 1 0 0 0 0 0	BA 0 0 0 0 0 0 0 0	20 16 14 15 21 4 1	1 st FG% 3PT% FT% 2 nd FG% 3PT% FT% GM FG% 3PT%	16-26 3-10 2-2 16-24 2-7 6-10 32-50 5-17	30.0 100 66.7 28.6 60 64.0 29.4
toor C g C echsteiner C oteat Jen ung	F 29:1 2 23:1 3 27:1 3 19:1 3 30:1 09:1 05:1	03 58 1 26 23 22 09 34 08	2-7 4-15 3-6 1-1 1-4 1-1 0-1 0-1	1-4 0-0 2-5 0-0 0-2 0-0 0-1 0-1	0-0 3-3 1-2 0-0 0-1 3-5 0-0 0-0	0R 0 2 0 0 0 0 0 0 0 0 0	DR 0 9 2 4 0 2 0 0 0	TOT 0 11 2 4 0 2 0 0 0	PF 2 1 3 1 2 2 0 0 0	FD 0 2 2 0 2 4 0 0 0 0	5 31 9 2 2 5 0	0 1 2 11 2 11 2 0 1	1 0 1 1 2 0 1 0 1 0	0 0 2 0 0 0 0 0 0	BS 0 2 1 0 0 0 0 0 0 0	BA 0 0 0 0 0 0 0 0 0 0	20 16 14 15 21 4 1 2	1 st FG% 3PT% FT% 2 nd FG% 3PT% FT% 3PT% FT%	16-26 3-10 2-2 16-24 2-7 6-10 32-50 5-17 8-12	30.0 100 66.7 28.6 60 64.0 29.4 66.7
toor C g C echsteiner C oteat den	F 29:1 2 23:1 3 27:1 3 19:1 3 30:1 09:1 05:1 05:1 20:1	03 58 126 23 22 09 34 37	2-7 3-6 1-1 1-4 1-1 0-1 0-1 3-3	1-4 0-0 2-5 0-0 0-2 0-0 0-1 0-1 1-1	0-0 3-3 1-2 0-0 0-1 3-5 0-0 0-0 0-0 0-0	0R 0 2 0 0 0 0 0 0 0 0 1	DR 0 9 2 4 0 2 0 0 3	TOT 0 11 2 4 0 2 0 0 0 4	PF 2 1 3 1 2 2 0 0 2	FD 0 2 2 0 2 4 0 0 0 0 0 0	5 31 9 2 2 5 0 0 7	0 1 2 11 2 11 2 0 1 2	1 0 1 2 0 1 0 0 0 0	0 0 2 0 0 0 0 0 0 2	BS 0 2 1 0 0 0 0 0 0 1	BA 0 0 0 0 0 0 0 0 0 0 0 0	20 16 14 15 21 4 1 2 7	1 st FG% 3PT% FT% 2 nd FG% 3PT% FT% 3PT% FT%	16-26 3-10 2-2 16-24 2-7 6-10 32-50 5-17	30.0 100 66.7 28.6 60 64.0 29.4 66.7
toor () (echsteiner (oteat den ung an	F 29:1 2 23:1 3 27:1 3 19:1 3 30:1 09:1 05:1 05:1 20:1 22:1	03 58 1 26 23 22 09 34 08 37 02	2-7 4-15 3-6 1-1 1-4 1-1 0-1 0-1 3-3 5-8	1-4 0-0 2-5 0-0 0-2 0-0 0-1 0-1 1-1 1-3	0-0 3-3 1-2 0-0 0-1 3-5 0-0 0-0 0-0 0-0 1-1	OR 0 2 0 0 0 0 0 0 1 1	DR 0 9 2 4 0 2 0 0 3 2	TOT 0 11 2 4 0 2 0 0 0 4 3	PF 2 1 3 1 2 2 0 0 2 0 0	FD 0 2 2 0 2 4 0 0 0 0 0 1	5 31 9 2 2 5 0 7 12	0 1 2 11 2 11 2 0 1 2 2	1 0 1 2 0 1 0 0 1 0 0 1	0 0 2 0 0 0 0 0 0 2 0	BS 0 2 1 0 0 0 0 0 0 1 0	BA 0 0 0 0 0 0 0 0 0 0 0 0 0 0 0 0	20 16 14 15 21 4 1 2 7 8	1 st FG% 3PT% FT% 2 nd FG% 3PT% FT% 3PT% FT%	16-26 3-10 2-2 16-24 2-7 6-10 32-50 5-17 8-12	30.0 100 66.7 28.6 60 64.0 29.4 66.7
toor C g C echsteiner C oteat Jung an ssler	F 29:0 2 23:1 3 27:1 3 19:1 3 30:1 09:0 05:1 20:1 22:1 06:1	03 58 1 26 23 22 09 34 08 37 02 53	2-7 4-15 3-6 1-1 1-4 1-1 0-1 0-1 3-3 5-8 2-3	1-4 0-0 2-5 0-0 0-2 0-0 0-1 0-1 1-1 1-3 0-0	0-0 3-3 1-2 0-0 0-1 3-5 0-0 0-0 0-0 0-0 1-1 0-0	0R 0 2 0 0 0 0 0 0 0 1 1 1	DR 0 9 2 4 0 2 0 0 3 2 1	TOT 0 11 2 4 0 2 0 0 4 3 2	PF 2 1 3 1 2 0 0 2 0 1 1	FD 0 2 2 0 2 4 0 0 0 0 0 1 2	5 31 9 2 2 5 0 7 12 4	0 1 2 11 2 11 2 0 1 2 2 0	1 0 1 2 0 1 0 1 0 0 1 0 1 0	0 0 2 0 0 0 0 0 0 2 0 0 0	BS 0 2 1 0 0 0 0 0 0 1 0 1 0	BA 0 0 0 0 0 0 0 0 0 0 0 0 0 0 0 0 0	20 16 14 15 21 4 1 2 7 8 2	1 st FG% 3PT% FT% 2 nd FG% 3PT% FT% 3PT% FT%	16-26 3-10 2-2 16-24 2-7 6-10 32-50 5-17 8-12	30.0 100 66.7 28.6 60 64.0 29.4 66.7
toor () (echsteiner (ben ung an ssler ard	F 29:0 2 23:1 3 27:3 3 19:3 3 30:3 09:0 05:0 05:0 20:1 22:0 06:1 00:1	03 58 23 22 09 34 08 37 02 53 13	2-7 4-15 3-6 1-1 1-4 1-1 0-1 0-1 3-3 5-8 2-3 0-0	1-4 0-0 2-5 0-0 0-2 0-0 0-1 0-1 1-1 1-3 0-0 0-0	0-0 3-3 1-2 0-0 0-1 3-5 0-0 0-0 0-0 0-0 1-1 0-0 0-0 0-0	0R 02 00 00 00 00 01 11 11 0	DR 9 2 4 0 2 0 0 3 2 1 0	TOT 0 11 2 4 0 2 0 0 0 4 3 2 0 0	PF 2 1 3 1 2 2 0 0 2 0 1 0 1 0	FD 0 2 2 0 2 2 0 2 4 0 0 0 0 1 2 0 0	5 31 9 2 2 5 0 0 7 12 4 0	0 1 2 11 2 11 2 0 1 2 2 0 0	1 0 1 1 2 0 1 0 1 0 0 1 0 0 1 0 0	0 0 2 0 0 0 0 0 0 0 2 0 0 0 0 0 0	BS 0 2 1 0 0 0 0 0 0 0 1 0 1 0 1 0	BA 0 0 0 0 0 0 0 0 0 0 0 0 0 0 0 0 0 0 0	20 16 14 15 21 4 1 2 7 8 2 0	1 st FG% 3PT% FT% 2 nd FG% 3PT% FT% 3PT% FT%	16-26 3-10 2-2 16-24 2-7 6-10 32-50 5-17 8-12	30.0 100 66.7 28.6 60 64.0 29.4 66.7
toor C g C echsteiner C oteat Jung an ssler	F 29:0 2 23:1 3 27:1 3 19:1 3 30:1 09:0 05:1 20:1 22:1 06:1	03 58 23 22 09 34 08 37 02 53 13	2-7 4-15 3-6 1-1 1-4 1-1 0-1 0-1 3-3 5-8 2-3	1-4 0-0 2-5 0-0 0-2 0-0 0-1 0-1 1-1 1-3 0-0	0-0 3-3 1-2 0-0 0-1 3-5 0-0 0-0 0-0 0-0 1-1 0-0	0R 0 2 0 0 0 0 0 0 0 0 0 1 1 1 1 0 0	DR 9 2 4 0 2 0 0 3 2 1 0 0 0 0 0 0 0 0 0 0 0 0 0	TOT 0 11 2 4 0 2 0 0 4 3 2 0 0 0	PF 2 1 3 1 2 0 0 2 0 1 1	FD 0 2 2 0 2 4 0 0 0 0 0 1 2	5 31 9 2 2 5 0 0 7 12 4 0 0	0 1 2 11 2 11 2 0 1 2 2 0	1 0 1 1 2 0 1 0 0 1 0 0 1 0 0 0 0 0 0 0	0 0 2 0 0 0 0 0 0 2 0 0 0	BS 0 2 1 0 0 0 0 0 0 1 0 1 0	BA 0 0 0 0 0 0 0 0 0 0 0 0 0 0 0 0 0	20 16 14 15 21 4 1 2 7 8 2	1 st FG% 3PT% FT% 2 nd FG% 3PT% FT% 3PT% FT%	16-26 3-10 2-2 16-24 2-7 6-10 32-50 5-17 8-12	30.0 100 66.7 28.6 60 64.0 29.4 66.7
toor () (echsteiner (ben ung an ssler ard	F 29:0 2 23:1 3 27:3 3 19:3 3 30:3 09:0 05:0 05:0 20:1 22:0 06:1 00:1	03 58 126 23 22 09 34 08 37 02 53 13 13	2-7 4-15 3-6 1-1 1-4 1-1 0-1 0-1 3-3 5-8 2-3 0-0 0-0 0-0	1-4 0-0 2-5 0-0 0-2 0-0 0-1 0-1 1-1 1-3 0-0 0-0 0-0 0-0	0-0 3-3 1-2 0-0 0-1 3-5 0-0 0-0 0-0 0-0 1-1 0-0 0-0 0-0 0-0	08 0 2 0 0 0 0 0 0 0 0 0 1 1 1 1 0 0 0 0	DR 0 9 2 4 0 2 0 0 3 2 1 0 0 2 1 0 2 1 0 2 1 0 0 2 1 0 0 2 1 0 0 0 0 0 0 0 0 0 0 0 0 0	TOT 0 111 2 4 0 2 0 0 0 4 3 2 0 0 0 2 0 0 2 0 0 2 0 0 2 0 0 0 2 0 0 0 2 0 0 0 0 0 0 0 0 0 0 0 0 0	PF 2 1 3 1 2 2 0 0 2 0 1 0 0 1 0 0 0 0 0 0 0 0 0	FD 0 2 2 0 2 4 0 0 0 0 1 2 0 0 0 1 2 0 0 0	5 31 9 2 2 5 0 0 7 12 4 0 0 0	0 1 2 2 111 2 2 0 1 2 2 0 0 0 0 0	1 0 1 1 2 0 1 0 0 1 0 0 0 0 0 0 0	0 0 2 0 0 0 0 0 0 0 0 0 0 0 0 0 0 0	BS 0 2 1 0 0 0 0 0 0 0 1 0 0 1 0 0 0	BA 0 0 0 0 0 0 0 0 0 0 0 0 0 0 0 0 0 0 0	20 16 14 15 21 4 1 2 7 8 2 0 0	1 st FG% 3PT% FT% 2 nd FG% 3PT% FT% 3PT% FT%	16-26 3-10 2-2 16-24 2-7 6-10 32-50 5-17 8-12	30.0 100 66.7 28.6 60 64.0 29.4 66.7
toor () (echsteiner (ben ung an ssler ard	F 29:0 2 23:1 3 27:3 3 19:3 3 30:3 09:0 05:0 05:0 20:1 22:0 06:1 00:1	03 58 126 23 22 09 34 08 37 02 53 13 13	2-7 4-15 3-6 1-1 1-4 1-1 0-1 0-1 3-3 5-8 2-3 0-0	1-4 0-0 2-5 0-0 0-2 0-0 0-1 0-1 1-1 1-3 0-0 0-0	0-0 3-3 1-2 0-0 0-1 3-5 0-0 0-0 0-0 0-0 1-1 0-0 0-0 0-0	0R 0 2 0 0 0 0 0 0 0 0 0 1 1 1 1 0 0	DR 9 2 4 0 2 0 0 3 2 1 0 0 0 0 0 0 0 0 0 0 0 0 0	TOT 0 11 2 4 0 2 0 0 4 3 2 0 0 0 0	PF 2 1 3 1 2 2 0 0 2 0 1 0 0 1 0 0 0 0 0 0 0 0 0	FD 0 2 2 0 2 2 0 2 4 0 0 0 0 1 2 0 0 1 2 0	5 31 9 2 2 5 0 0 7 12 4 0 0	0 1 2 2 111 2 2 0 1 2 2 0 0 0 0 0 0 2 3	1 0 1 1 2 0 1 0 0 1 0 0 0 0 0 0 7	0 0 2 0 0 0 0 0 0 0 0 0 0 0 0 0 0 0 4	BS 0 2 1 0 0 0 0 0 0 0 1 0 0 1 0 0 5	BA 0 0 0 0 0 0 0 0 0 0 0 0 0 0 0 0 0 0 0	20 16 14 15 21 4 1 2 7 8 2 0 0 0	1 st FG% 3PT% FT% 2 nd FG% 3PT% FT% 3PT% FT%	16-26 3-10 2-2 16-24 2-7 6-10 32-50 5-17 8-12	61.5 30.0 100 66.7 28.6 60 64.0 29.4 66.7 bunds: 2
toor () () chsteiner (teat Jen Jan an ssler ard ard	F 29:1 C 23:1 G 23:1 G 27:1 G 19:1 G	03 58 1 26 23 22 29 34 34 08 37 53 13 13 3	2-7 14-15 3-6 1-1 1-4 1-1 0-1 0-1 3-3 5-8 2-3 0-0 0-0 0-0 32-50	1-4 0-0 2-5 0-0 0-2 0-0 0-1 0-1 1-1 1-3 0-0 0-0 0-0 0-0	0-0 3-3 1-2 0-0 0-1 3-5 0-0 0-0 0-0 0-0 1-1 0-0 0-0 0-0 0-0	08 0 2 0 0 0 0 0 0 0 0 0 1 1 1 1 0 0 0 0	DR 0 9 2 4 0 2 0 0 3 2 1 0 0 2 1 0 2 1 0 2 1 0 0 2 1 0 0 2 1 0 0 0 0 0 0 0 0 0 0 0 0 0	TOT 0 111 2 4 0 2 0 0 0 4 3 2 0 0 0 2 0 0 2 0 0 2 0 0 2 0 0 0 2 0 0 0 2 0 0 0 0 0 0 0 0 0 0 0 0 0	PF 2 1 3 1 2 2 0 0 2 0 1 0 0 1 0 0 0 0 0 0 0 0 0	FD 0 2 2 0 2 4 0 0 0 0 1 2 0 0 0 1 2 0 0 0	5 31 9 2 2 5 0 0 7 12 4 0 0 0	0 1 2 2 111 2 2 0 1 2 2 0 0 0 0 0 0 2 3	1 0 1 1 2 0 1 0 0 1 0 0 0 0 0 0 7	0 0 2 0 0 0 0 0 0 0 0 0 0 0 0 0 0 0 4	BS 0 2 1 0 0 0 0 0 0 0 1 0 0 1 0 0 5	BA 0 0 0 0 0 0 0 0 0 0 0 0 0 0 0 0 0 0 0	20 16 14 15 21 4 1 2 7 8 2 0 0 0	1 st FG% 3PT% FT% 2 nd FG% 3PT% FT% 3PT% FT%	16-26 3-10 2-2 16-24 2-7 6-10 32-50 5-17 8-12	30.0 100 66.7 28.6 60 64.0 29.4 66.7
toor ()	F 29:0 2 23:3 3 27:1 3 19:2 3 3 30:2 3 3 30:2 0 9:0 19:2 0 9:0 19:2 2 2 2 2 2 2 2 2 2 2 2 2 2 2 2 2 2 2	03 58 1 26 09 34 08 37 02 53 13 13 3 3 8 kies	2-7 44-15 3-6 1-1 1-4 1-1 0-1 0-1 3-3 5-8 2-3 0-0 0-0 0-0 32-50	1-4 0-0 2-5 0-0 0-2 0-0 0-1 0-1 1-1 1-3 0-0 0-0 0-0 0-0	0-0 3-3 1-2 0-0 0-1 3-5 0-0 0-0 0-0 0-0 0-0 0-0 0-0 8-12	08 0 2 0 0 0 0 0 0 0 0 0 1 1 1 1 0 0 0 0	DR 0 9 2 4 0 2 0 0 3 2 1 0 0 2 2 5	TOT 0 111 2 4 0 2 0 0 0 4 3 2 0 0 0 2 0 0 2 0 0 2 0 0 2 0 0 0 2 0 0 0 2 0 0 0 0 0 0 0 0 0 0 0 0 0	PF 2 1 3 1 2 2 0 0 2 0 1 0 1 1 4	FD 0 2 2 0 2 4 0 0 0 0 1 2 0 0 1 2 0 0 1 3	5 31 9 2 2 5 0 0 7 12 4 0 0 0 77 77	0 1 2 2 111 2 2 0 1 2 2 0 0 0 0 0 0 23	1 0 1 1 2 0 1 0 0 1 0 0 1 0 0 0 7 echn	0 0 2 0 0 0 0 0 0 0 0 0 0 0 0 0 0 0 0 0	BS 0 2 1 0 0 0 0 0 0 1 0 0 1 0 0 5 Fou	BA 0 0 0 0 0 0 0 0 0 0 0 0 0 0 0 0 0 0 1 5::N	20 16 14 15 21 4 1 2 7 8 2 0 0 0 22 ONE	1 st FG% 3PT% FT% 2 nd FG% 3PT% FT% 3PT% FT%	16-26 3-10 2-2 16-24 2-7 6-10 32-50 5-17 8-12	30.0 100 66.7 28.6 60 64.0 29.4 66.7
toor () () chsteiner (teat Jen Jan an ssler ard ard	F 29:0 2 23:3 3 27:1 3 19:2 3 3 30:2 3 3 30:2 0 9:0 19:2 0 9:0 19:2 2 2 2 2 2 2 2 2 2 2 2 2 2 2 2 2 2 2	03 58 1 26 09 34 08 37 02 53 13 13 3 3 8 kies	2-7 4-15 3-6 1-1 1-4 1-1 0-1 0-1 3-3 5-8 2-3 0-0 0-0 0-0 32-50	1-4 0-0 2-5 0-0 0-2 0-0 0-1 0-1 1-1 1-1 1-3 0-0 0-0 0-0 0-0 5-17	0-0 3-3 1-2 0-0 0-1 3-5 0-0 0-0 0-0 0-0 0-0 0-0 0-0 0-0 8-12	08 0 2 0 0 0 0 0 0 0 0 0 1 1 1 1 0 0 0 0	DR 0 9 2 4 0 2 0 0 3 2 1 0 0 2 2 5 Eag	TOT 0 11 2 4 0 2 0 0 4 3 2 0 0 0 2 30	PF 2 1 3 1 2 2 0 0 2 0 1 1 0 0 1 1 4	FD 0 2 2 0 2 4 0 0 0 1 2 0 0 1 2 0 0 1 2 0 0 1 2 1 3	5 31 9 2 2 5 0 0 7 12 4 0 0 0 77 77	0 1 2 2 111 2 2 0 1 2 2 0 0 0 0 0 0 2 3	1 0 1 1 2 0 1 0 0 1 0 0 1 0 0 0 7 echn	0 0 2 0 0 0 0 0 0 0 0 0 0 0 0 0	BS 0 2 1 0 0 0 0 0 0 1 0 0 1 0 0 5 Fou	BA 0 0 0 0 0 0 0 0 0 0 0 0 0 0 0 0 0 0 1 5::N	20 16 14 15 21 4 1 2 7 8 2 0 0 0 0 22 ONE	1 st FG% 3PT% FT% 2 nd FG% 3PT% FT% 3PT% FT%	16-26 3-10 2-2 16-24 2-7 6-10 32-50 5-17 8-12	30.0 100 66.7 28.6 60 64.0 29.4 66.7
toor ()	F 29:0 2 23:3 3 27:1 3 19:2 3 3 30:2 3 3 30:2 0 9:0 19:2 0 9:0 19:2 2 2 2 2 2 2 2 2 2 2 2 2 2 2 2 2 2 2	03 58 126 23 22 09 34 08 37 02 53 13 13 13 13 13 8 kies 3 8	2-7 4-15 3-6 1-1 1-4 1-1 0-1 0-1 3-3 5-8 2-3 0-0 0-0 32-50 88)	1-4 0-0 2-5 0-0 0-2 0-1 0-1 1-1 1-3 0-0 0-0 0-0 5-17	0-0 3-3 1-2 0-0 0-1 3-5 0-0 0-0 0-0 0-0 0-0 0-0 0-0 0-0 8-12	08 0 2 0 0 0 0 0 0 0 0 0 1 1 1 1 0 0 0 0	DR 0 9 2 4 0 2 0 0 2 0 0 3 2 2 1 0 0 2 2 5 Eag	ToT 0 111 2 4 0 2 0 0 4 3 2 0 0 4 3 3 0 2 30	PF 2 1 3 1 2 2 0 0 2 0 1 0 1 1 4 Hok	FD 0 2 2 0 2 4 0 0 2 4 0 0 0 1 2 0 0 0 1 2 3 13	5 31 9 2 2 5 0 0 7 12 4 0 0 7 7 77 Pe	0 1 2 2 111 2 2 0 1 2 2 0 0 0 0 0 2 3 Te	1 0 1 1 2 0 1 0 0 0 0 0 0 7 7 echn	0 0 2 0 0 0 0 0 0 0 0 0 0 0 0 0	BS 0 2 1 0 0 0 0 0 1 0 1 0 0 5 Fou d Sc nd	BA 0 0 0 0 0 0 0 0 0 0 0 0 0 0 0 0 0 0 0	20 16 14 15 21 4 1 2 7 8 2 0 0 0 0 22 ONE	1 st FG% 3PT% FT% 2 nd FG% 3PT% FT% 3PT% FT%	16-26 3-10 2-2 16-24 2-7 6-10 32-50 5-17 8-12	30.0 100 66.7 28.6 60 64.0 29.4 66.7
toor () achsteiner () deachsteiner () deat ung an ssler ard ssler ard 2 (1 st 19:17)	F 29:0 2 23:3 3 27:2 3 19:2 3 30:2 09:0 05:3 00: 20:3 06:3 00: 00: 00: 00: 00: 00: 00: 00: 00: 0	03 58 126 23 22 09 34 08 37 02 53 13 13 13 13 13 8 kies 3 8	2-7 44-15 3-6 1-1 1-4 1-1 0-1 0-1 3-3 5-8 2-3 0-0 0-0 0-0 32-50	1-4 0-0 2-5 0-0 0-2 0-1 1-1 1-1 1-3 0-0 0-0 0-0 5-17 Points	0-0 3-3 1-2 0-0 0-1 3-5 0-0 0-0 0-0 0-0 0-0 0-0 8-12 from vers	OR 0 2 0 0 0 0 0 0 0 1 1 1 1 0 0 0 5	DR 0 9 2 4 0 2 0 0 0 3 2 1 0 0 2 2 5 Eag 2 2 5	ToT 0 11 2 4 0 2 0 0 4 3 2 0 0 2 30 9 9 9 9 9 9 9 9 9 9 9 9 9	PF 2 1 3 1 2 2 0 0 2 0 1 1 0 0 1 1 4 Hok 15	FD 0 2 2 0 2 4 0 0 2 4 0 0 1 2 0 0 1 1 3 5 3	5 31 9 2 2 5 0 0 7 12 4 0 0 7 7 77 Pe	0 1 2 2 111 2 2 0 1 2 2 0 0 0 0 0 0 23	1 0 1 1 2 0 1 0 0 0 0 0 0 7 7 echn	0 0 2 0 0 0 0 0 0 0 0 0 0 0 0 0	BS 0 2 1 0 0 0 0 0 1 0 0 1 0 0 1 0 0 5 Fou	BA 0 0 0 0 0 0 0 0 0 0 0 0 0 0 0 0 0 0 0	20 16 14 15 21 4 1 2 7 8 2 0 0 0 0 22 ONE	1 st FG% 3PT% FT% 2 nd FG% 3PT% FT% 3PT% FT%	16-26 3-10 2-2 16-24 2-7 6-10 32-50 5-17 8-12	30.0 100 66.7 28.6 60 64.0 29.4 66.7
toor (boor (schsteiner (ten	F 29:0 C 23:3 G 27:3 G 30:3 O 95:0 O 05:0 O 20:3 O 20:3 O 05:0 O 05:0 O 00: O 00: O 00: O 00: O 00: O 00:	03 58 126 23 22 09 34 08 37 02 53 13 13 13 13 13 8 kies 3 8	2-7 44-15 3-6 1-1 1-4 1-1 0-1 0-1 3-3 5-8 2-3 0-0 0-0 32-50	1-4 0-0 2-5 0-0 0-2 0-0 0-1 0-1 1-1 1-3 0-0 0-0 0-0 0-0 5-17 Points Doints	0.0 3.3 1.2 0.0 0.1 3.5 0.0 0.0 0.0 0.0 1.1 0.0 0.0 0.0	OR 0 2 0 0 0 0 0 0 0 1 1 1 1 0 0 0 5	DR 0 9 2 4 0 2 0 0 3 2 1 0 0 2 2 5 Eag 2 2 2 2 2 2 2 2 2 2 2 2 2	Tor 0 11 2 4 0 2 0 0 4 3 2 0 0 2 30 9 9 11 2 4 0 0 0 2 30 9 11 2 4 11 2 4 11 2 11 2 11 2 11 2 11 2 11 2 11 2 11 2 11 2 11 2 11 2 11 2 11 11	PF 2 1 3 1 2 2 0 0 2 0 1 1 0 0 1 1 4 Hoki 1 5 48	FD 0 2 2 0 2 4 0 0 2 4 0 0 1 2 0 1 3 1 3 1 3	5 31 9 2 2 5 0 0 7 7 12 4 0 0 0 77 77 Pe	0 1 2 2 111 2 2 0 1 2 2 0 0 0 0 0 2 3 Te	1 0 1 2 0 1 0 0 1 0 0 0 0 7 7 0 0 0 0 7 7 0 0 0 0	0 0 2 0 0 0 0 0 2 0 0 0 0 0 0 0 0 0 0 0	BS 0 2 1 0 0 0 0 0 1 0 1 0 0 5 Fou d Sc nd	BA 0 0 0 0 0 0 0 0 0 0 0 0 0 0 0 0 0 0 0	20 16 14 15 21 4 1 2 7 8 2 0 0 0 0 22 ONE	1 st FG% 3PT% FT% 2 nd FG% 3PT% FT% 3PT% FT%	16-26 3-10 2-2 16-24 2-7 6-10 32-50 5-17 8-12	30.0 100 66.7 28.6 60 64.0 29.4 66.7
	onadio C Ils Ils Ils S Ils S S S S S S S S S S S S S S S S S S S	onadio G 27: Is 20: Is 13: Use 25: S 11: oleman 01: -	onadio G 27:26 Is 20:50 s 13:08 use 25:03 s 11:53 oleman 01:17 2 Reco	onadio G 27:26 3-7 Is 20:50 2:2 Is 13:08 0-2 use 25:03 2:5 I 11:53 1-1 oleman 01:17 0-1 21:54	onatio G 2726 9-7 1-3 Is 20:50 2-2 1-1 13:08 0-2 0-0 use 25:03 2-5 2-4 s 11:53 1-1 0-0 oleman 01:17 0-1 0-0 21:54 8-15 Record: 9-3	onatio G 2726 9-7 1-3 1-4 1-4 ls 2050 2-2 1-1 1-2 s 12503 2-5 2-2 1-1 1-2 s 12503 2-5 2-4 1-2 s 11:53 1-1 0-0 0-0 oleman 01:17 0-1 0-0 0-0 21:54 8-15 5-11 Record: 9-3	onadio G 27:28 3.7 1.3 1.4 1 Is 2050 2.2 1.1 1.2 0 s 13:08 0.2 0.0 0.0 0.2 0 use 25:03 2.5 2.4 1.2 0 oleman 01:17 0.1 0.0 0.0 0 21:54 8.15 5.11 8 21:54 8.15 5.11 8	onatio G 2726 3-7 1-3 1-4 1 0 Is 2050 2-2 1-1 1-2 0 0 s 1308 0-2 0-0 0-0 2 0 use 2503 2-5 2-4 1-2 0 1 s 11:53 1-1 0-0 0-0 0 0 oleman 01:17 0-1 0-0 0-0 0 21:54 8-15 5-11 8 15 Record: 9-3	onadio G 2728 3-7 1-3 1-4 1 0 0 1 Is 2050 2-2 1-1 1-2 0 0 0 s 1308 0-2 0-0 0-0 2 0 2 0 2 use 2503 2-5 2-4 1-2 0 1 1 s 1-1 0-0 0-0 0 0 0 0 0 oleman 01:17 0-1 0-0 0-0 0 0 0 21.54 8-15 5-11 8 15 23 Record: 9-3	Onadio G 272.83 3-7 1-3 1-4 1 0 1 0 1 0 1 0 1 0 1 0 1 0 1 0 1 0 1 0 1 <th1< th=""> <th1< th=""> <th1< th=""></th1<></th1<></th1<>	onadio G 2728 3-7 1-3 1-4 1 0 1 0 5 Is 2059 2-2 1-1 1-2 0 0 0 0 1 1 s 1238 0-2 0 0 0-0 2 0 2 4 1 use 2503 2-5 2-4 1-2 0 1 1 0 1 0 1 s 1153 1-1 0-1 0-0 0-0 0 0 0 0 0 oleman 01:17 0-1 0-0 0-0 0 0 0 0 0 0 21:54 8-15 5-11 8 15 2-3 13 14 Record: 9-3	onadio G 2726 3-7 1-3 1-4 1 0 1 0 5 8 s 2050 2-2 1 1-2 0 0 0 1 1 6 s 1308 0-2 0-0 0-0 2 0 2 0 2 4 1 0 use 2503 2-5 2-4 1-2 0 0 0 0 1 1 4 0 1 7 s 11:53 1-1 0-0 0-0 0 0 0 0 0 0 0 0 0 11:53 1-1 0-0 0-0 0 0 0 0 0 0 0 0 0 121:54 8-15 5-11 8 15 23 13 14 55 Record 9-3 Record 9-3 E 0 9 ET Behavante Ecute	Onadio G 2728 37 1.3 1.4 1 0 1 5 8 1 Is 2050 2.2 1.1 1.2 0 0 1 1 6 1 s 1038 0.2 0.0 0.0 2 0 2 1.4 1 0 1 1 6 1 use 2503 2.5 2.4 1.2 0 1 0 1 7 2 0<	Onadio G 272.6 3.7 1.3 1.4 1.4 1.0 1 0.5 8 1 2.5 18 2050 2.2 1.1 1.2 0.0 0.1 1.6 3.0 0. 1.6 3.0 0. 1.6 3.0 0. 1.6 3.0 0. 1.6 3.0 0. 1.6 3.0 0. 1.6 3.0 0. 1.6 3.0 0. 1.6 3.0 0. 0.1 1.6 3.0 0. 0.0 1.0 1.1 0.1 1.0 1.2 2. 2. 2. 3. 0.0 1.0 0.1 1.6 0.1 2.0 1.0 1.0 1.0 1.0 1.0 1.2 2. 2. 3. 0.0	onadio G 2726 3-7 1-3 1-4 1 0 0 1 0 5 8 8 1 2 2 15 2050 2-2 1 1-1 2-2 0 0 0 1 1 1 0 1 0 0 1 0 5 8 8 1 2 2 1308 0-2 0-0 0-0 2 0 2 0 2 4 1 0 1 0 1 0 0 use 25.03 2-5 2-4 1-2 0 1 1 0 0 0 0 0 0 2 0 2 0 1 1 0 0 s 1153 1-1 0-0 0-0 0 0 0 0 0 0 0 0 0 0 0 0 0 0	Onadio G 27.26 9.7 1.3 1.4 1 0 1 5 8 1 2 2 0 18 2050 2.2 1.1 1.2 0 0 0 1 1.6 3 0 1 0 0 0 1 1.6 0 0 0 1 1.0 0 0 1 1.0 0 0 0 1 1.0 0 0 0 1 1 0 1 0 0 0 0 1 1 1 1 1 0 1 0	Onadio G 2726 37 1/3 1/4 1 0 1 0 5 8 1 2 0 0 0 0 1 1 0 0 1 1 0 0 0 1 1 0 <th0< th=""> 0 0 <</th0<>	onadio G 2728 3-7 1-3 1-4 1 0 1 0 5 8 1 1 2 2 0 0 0 -17 Is 2050 2-2 1 1 1-2 0 0 1 1 6 3 0 1 0 0 0 9 s 1338 0-2 0-0 0-0 2 0 2 0 1 1 6 3 0 1 0 0 0 0 -9 s 1338 0-2 0-0 0-0 2 0 2 0 2 4 1 0 1 1 0 0 1 0 0 0 1 1 12 us 2533 2-5 2-4 1-2 0 1 0 0 0 0 0 0 0 2 2 2 2 0 1 1 0 0 0 1 1 12 s 11:53 1-1 0-0 0-0 0 0 0 0 0 0 0 0 2 0 2 0 1 1 0 0 0 0 0 oleman 01:17 0-1 0-0 0-0 0 0 0 0 0 0 0 0 0 0 0 0 0 0	Onadio G 2726 37 1 3 1 4 1 0 1 0 5 8 1 2 2 0 0 1 FTPs, S s 2050 22 1 1 1 0 0 1 1 0 1 1 0 1 0 1 1 0 0 0 0 1 1 0 1 1 0 1 1 0 1 1 0 1 1 0 <td>onadio G 2726 3-7 1-3 1-4 1 0 1 0 5 8 1 2 2 0 0 1-17 geodesic Sector S</td>	onadio G 2726 3-7 1-3 1-4 1 0 1 0 5 8 1 2 2 0 0 1-17 geodesic Sector S

GAME 14: FLORIDA STATE

GAME 13: WAKE FOREST

NC	'AA					Vir	gin /30/2	ia T 3 LJV	ketbal ech M Colis 24 Mer	at W	/ake Wins	e Fo	orest			Offic	ials: í	Roger /	iyers, Tony F	Ga A	me Du ttenda	ne: 2:00 PM ration: 1:53 nce: 10,055 ent Hampton
Virgin	nia Tech - 63		Re	cord: 9-	4 (1-1)																	
				FG	3P	FT	Re	bou	nds	Fo	uls	ΤР	AS	то	ST	Blo	cks	+/-	Sho	oting	By Pe	riod
NO.	Name		Min	M-A	M-A	M-A	OR	DR	тот	PF	FD	11	AB	10	31	BS	BA	+/*	1 st FG%	9	-24	37.5%
15	Lynn Kidd	С	29:20	7-15	0-0	0-0	1	4	5	3	4	14	3	3	0	0	0	-11	3PT	% ()-5	0.0%
0	Hunter Cattoor	G	32:36	5-7	1-3	3-3	0	6	6	3	2	14	2	1	0	0	0	-19	FT%	. 6	6-7	85.7%
2	MJ Collins	G	19:33	0-3	0-0	0-0	0	2	2	0	0	0	0	1	0	0	0	-13	2nd FG%	5 15	5-28	53.6%
3	Sean Pedulla	G	19:26	2-8	1-4	0-0	0	2	2	2	1	5	2	6	0	0	2	-13	3PT	% 5	-11	45.5%
4	Mekhi Long	G	18:58	2-3	0-1	1-4	2	3	5	2	2	5	0	2	0	1	0	-23	FT%		4-7	57.1%
10	Brandon Rechsteiner		20:34	2-3	0-1	0-0	0	4	4	1	0	4	1	3	0	0	0	-10	GM FG%	5 24	4-52	46.2%
31	Robbie Beran		16:42	3-6	2-4	0-0	0	2	2	4	1	8	2	2	0	2	0	0	3PT	% 5	-16	31.3%
34	Mylyjael Poteat		06:43	1-2	0-0	0-0	0	1	1	1	0	2	0	0	0	0	1	-11	FT%	10	0-14	71.4%
23	Tyler Nickel		28:31	2-4	1-2	6-7	0	2	2	1	5	11	1	0	1	0	0	-14	De	ad Bal	l Rebo	unds: 2.0
5	Patrick Wessler		03:57	0-1	0-1	0-0	0	0	0	1	0	0	0	0	0	1	0	-1				
13	Jaydon Young		03:40	0-0	0-0	0-0	0	1	1	0	0	0	1	0	0	0	0	0				
Tear	n						1	1	2			0		1								
Tota	ls			24-52	5-16	10-14	4	28	32	18	15	63	12	19	1	4	3	-23				
Wake	Forest - 86		Re	cord: 9-	3 (1-0)																	
				FG	3P	FT			inds	Fo		ΤР	AS	то	ST		cks	+/-			By Pe	
NO.	Name		Min	FG M-A	3P M-A	M-A	OR	DR	тот	PF	FD		-			BS	ва		1 st FG%	5 17	7-33	51.5%
NO.	Name Andrew Carr	F	Min 28:48	FG M-A 4-9	3P M-A 0-3	M-A 7-7	OR 2	DR 6	тот 8	PF 0	FD 5	15	0	2	2	BS 1	ВА 0	21	1 st FG% 3PT	5 17 % 2	7-33 2-4	51.5% 50.0%
NO.	Name Andrew Carr Efton Reid	C	Min 28:48 19:49	FG M-A 4-9 5-9	3P M-A 0-3 1-1	M-A 7-7 2-2	0R 2 2	DR 6 6	тот 8 8	РF 0 4	FD 5	15 13	0	2	2	вs 1 0	ва 0 1	21 10	1 st FG% 3PT FT%	5 17 % 2	7-33 2-4 8-9	51.5% 50.0% 88.9%
NO. 11 4 0	Name Andrew Carr Efton Reid Kevin Miller	G	Min 28:48 19:49 31:16	FG M-A 4-9 5-9 4-14	3P M-A 0-3 1-1 0-1	M-A 7-7 2-2 6-6	0R 2 2 0	DR 6 6 2	тот 8 8 2	PF 0 4 2	FD 5 1 5	15 13 14	0 2 2	2 1 3	2 2 1	BS 1 0 0	ва 0 1	21 10 18	1 st FG9 3PT FT% 2 nd FG9	5 17 % 2 6 8	7-33 2-4 8-9 3-35	51.5% 50.0% 88.9% 37.1%
NO. 11 4 0 2	Name Andrew Carr Efton Reid Kevin Miller Cameron Hildreth	G	Min 28:48 19:49 31:16 30:06	FG M-A 4-9 5-9 4-14 5-12	3P M-A 0-3 1-1 0-1 2-2	M-A 7-7 2-2 6-6 2-2	0R 2 2 0	DR 6 2 2	тот 8 2 2	PF 0 4 2 4	FD 5 1 5 2	15 13 14 14	0 2 2 1	2 1 3 0	2 2 1	BS 1 0 0	BA 0 1 1 0	21 10 18 18	1 st FG9 3PT FT% 2 nd FG9 3PT	5 17 % 2 5 10 % 5	7-33 2-4 8-9 3-35 i-15	51.5% 50.0% 88.9% 37.1% 33.3%
NO. 11 4 0 2 23	Name Andrew Carr Efton Reid Kevin Miller Cameron Hildreth Hunter Sallis	G	Min 28:48 19:49 31:16 30:06 33:57	FG M-A 4-9 5-9 4-14 5-12 8-14	3P M-A 0-3 1-1 0-1 2-2 2-6	M-A 7-7 2-2 6-6 2-2 2-4	OR 2 2 0 0 4	DR 6 6 2 2 5	тот 8 8 2 2 9	PF 0 4 2 4 1	FD 5 1 5 2 4	15 13 14 14 20	0 2 2 1	2 1 3 0	2 2 1 1 1	BS 1 0 0 0 2	BA 0 1 1 0 1	21 10 18 18 20	1 st FG9 3PT FT% 2 nd FG9 3PT FT%	5 11 % 2 6 13 % 5 6 11	7-33 2-4 8-9 3-35 i-15 1-12	51.5% 50.0% 88.9% 37.1% 33.3% 91.7%
NO. 11 4 0 2 23 25	Name Andrew Carr Efton Reid Kevin Miller Cameron Hildreth Hunter Sallis Zach Keller	G	Min 28:48 19:49 31:16 30:06 33:57 20:11	FG M-A 4-9 5-9 4-14 5-12 8-14 1-3	3P M-A 0-3 1-1 0-1 2-2 2-6 0-1	M-A 7-7 2-2 6-6 2-2 2-4 0-0	0R 2 2 0 0 4 0	DR 6 2 2 5 1	тот 8 8 2 2 9 1	PF 0 4 2 4 1 1	FD 5 1 5 2 4 1	15 13 14 14 20 2	0 2 2 1 1 2	2 1 3 0 0 0	2 2 1 1 1 2	BS 1 0 0 2 0	BA 0 1 1 0 1 1	21 10 18 18 20 13	1 st FG9 3PT FT% 2 nd FG9 3PT FT% GM FG9	5 17 % 2 5 18 5 18 5 18 5 18 5 18 5 18	7-33 2-4 8-9 3-35 i-15 1-12 0-68	51.5% 50.0% 88.9% 37.1% 33.3% 91.7% 44.1%
NO. 11 4 0 2 23 25 20	Name Andrew Carr Efton Reid Kevin Miller Cameron Hildreth Hunter Sallis Zach Keller Parker Friedrichsen	G	Min 28:48 19:49 31:16 30:06 33:57 20:11 20:29	FG M-A 4-9 5-9 4-14 5-12 8-14 1-3 1-3	3P M-A 0-3 1-1 0-1 2-2 2-6 0-1 1-3	M-A 7-7 2-2 6-6 2-2 2-4 0-0 0-0	0R 2 2 0 0 4 0 0	DR 6 6 2 2 5	TOT 8 8 2 2 9 1 0	PF 0 4 2 4 1 1 2	FD 5 1 5 2 4 1 0	15 13 14 14 20 2 3	0 2 2 1 1 2 0	2 1 3 0 0 0 0	2 2 1 1 1 2 0	BS 1 0 0 2 0 0 0	BA 0 1 1 0 1 1 1 0	21 10 18 18 20 13 11	1 st FG9 3PT FT% 2 nd FG9 3PT FT% GM FG9 3PT	5 17 % 2 5 10 5 10 5 10 5 30 76 7	7-33 2-4 8-9 3-35 i-15 1-12 0-68 '-19	51.5% 50.0% 88.9% 37.1% 33.3% 91.7% 44.1% 36.8%
NO. 11 4 0 2 23 25 20 1	Name Andrew Carr Efton Reid Kevin Miller Cameron Hildreth Hunter Sallis Zach Keller Parker Friedrichsen Marqus Marion	G	Min 28:48 19:49 31:16 30:06 33:57 20:11 20:29 11:12	FG M-A 4-9 5-9 4-14 5-12 8-14 1-3 1-3 1-2	3P M-A 0-3 1-1 0-1 2-2 2-6 0-1 1-3 0-0	M-A 7-7 2-2 6-6 2-2 2-4 0-0 0-0 0-0	OR 2 2 0 0 4 0 0 3	DR 6 2 2 5 1 0 1	TOT 8 8 2 2 9 1 0 4	PF 0 4 2 4 1 1 2 1 2 1	FD 5 1 5 2 4 1 0 0 0	15 13 14 14 20 2 3 2	0 2 2 1 1 2 0 0	2 1 3 0 0 0 0 0 0	2 2 1 1 1 2 0 0	BS 1 0 0 2 0 0 0 0 0	BA 0 1 1 0 1 1 0 0 0	21 10 18 18 20 13 11 2	1 st FG9 3PT FT% 2 nd FG9 3PT FT% GM FG9 3PT FT%	5 17 % 2 5 18 5 19 5 19 5 19 5 19 5 19 76 7 5 19	7-33 2-4 8-9 3-35 i-15 1-12 0-68 '-19 9-21	51.5% 50.0% 88.9% 37.1% 33.3% 91.7% 44.1% 36.8% 90.5%
NO. 11 4 0 2 23 25 20 1 10	Name Andrew Carr Etton Reid Kevin Miller Cameron Hildreth Hunter Sallis Zach Keller Parker Friedrichsen Marqus Marion Abramo Canka	G	Min 28:48 19:49 31:16 30:06 33:57 20:11 20:29 11:12 01:28	FG M-A 4-9 5-9 4-14 5-12 8-14 1-3 1-3 1-2 0-0	3P M-A 0-3 1-1 0-1 2-2 2-6 0-1 1-3 0-0 0-0 0-0	M-A 7-7 2-2 6-6 2-2 2-4 0-0 0-0 0-0 0-0 0-0	OR 2 2 0 0 4 0 3 0 3 0	DR 6 2 2 5 1 0 1 1	TOT 8 8 2 9 1 0 4 1	PF 0 4 2 4 1 1 2 1 2 1 0	FD 5 1 5 2 4 1 0 0 0 0	15 13 14 14 20 2 3 2 0	0 2 2 1 1 2 0 0 0	2 1 3 0 0 0 0 0 0 0	2 2 1 1 1 2 0 0 0 0	BS 1 0 0 2 0 0 0 0 0 0 0	BA 0 1 1 0 1 1 0 0 0 0	21 10 18 18 20 13 11 2 2	1 st FG9 3PT FT% 2 nd FG9 3PT FT% GM FG9 3PT FT%	5 17 % 2 5 18 5 19 5 19 5 19 5 19 5 19 76 7 5 19	7-33 2-4 8-9 3-35 i-15 1-12 0-68 '-19 9-21	51.5% 50.0% 88.9% 37.1% 33.3% 91.7% 44.1% 36.8%
NO. 11 4 0 2 23 25 20 1 10 45	Name Andrew Carr Efton Reid Kevin Miller Cameron Hidreth Hunter Sallis Zach Keller Parker Friedrichsen Marqus Marion Abramo Canka Vincent Ricchiuti	G	Min 28:48 19:49 31:16 30:06 33:57 20:11 20:29 11:12 01:28 01:22	FG M-A 4-9 5-9 4-14 5-12 8-14 1-3 1-3 1-3 1-2 0-0 1-2	3P M-A 0-3 1-1 0-1 2-2 2-6 0-1 1-3 0-0 0-0 0-0 1-2	M-A 7-7 2-2 6-6 2-2 2-4 0-0 0-0 0-0 0-0 0-0 0-0 0-0	OR 2 2 0 0 4 0 4 0 3 0 0 3 0 0	DR 6 2 2 5 1 0 1 1 0	TOT 8 8 2 9 1 0 4 1 0	PF 0 4 2 4 1 1 2 1 0 0 0	FD 5 1 5 2 4 1 0 0 0 0 0	15 13 14 14 20 2 3 2 0 3	0 2 2 1 1 2 0 0 0 1 0	2 1 3 0 0 0 0 0 0 0 0 0 0	2 2 1 1 1 2 0 0 0 0 0 0	BS 1 0 0 2 0 0 0 0 0 0 0 0 0 0	BA 0 1 1 0 1 1 0 0 0	21 10 18 20 13 11 2 2 0	1 st FG9 3PT FT% 2 nd FG9 3PT FT% GM FG9 3PT FT%	5 17 % 2 5 18 5 19 5 19 5 19 5 19 5 19 76 7 5 19	7-33 2-4 8-9 3-35 i-15 1-12 0-68 '-19 9-21	51.5% 50.0% 88.9% 37.1% 33.3% 91.7% 44.1% 36.8% 90.5%
NO. 11 4 0 2 23 25 20 1 10 45 52	Name Andrew Carr Efton Reid Kevin Miller Cameron Hidreth Hunter Sallis Zach Keller Parker Friedrichsen Marqus Marion Abramo Canka Vincent Ricchult Will Underwood	G	Min 28:48 19:49 31:16 30:06 33:57 20:11 20:29 11:12 01:28	FG M-A 4-9 5-9 4-14 5-12 8-14 1-3 1-3 1-2 0-0	3P M-A 0-3 1-1 0-1 2-2 2-6 0-1 1-3 0-0 0-0 0-0	M-A 7-7 2-2 6-6 2-2 2-4 0-0 0-0 0-0 0-0 0-0	0R 2 2 0 0 4 0 4 0 0 3 0 0 0 0 0 0 0	DR 6 2 2 5 1 0 1 1 0 0	TOT 8 8 2 2 9 1 0 4 1 0 4 1 0 0	PF 0 4 2 4 1 1 2 1 2 1 0	FD 5 1 5 2 4 1 0 0 0 0	15 13 14 14 20 2 3 2 0 3 0 3 0	0 2 2 1 1 2 0 0 0	2 1 3 0 0 0 0 0 0 0	2 2 1 1 1 2 0 0 0 0	BS 1 0 0 2 0 0 0 0 0 0 0	BA 0 1 1 0 1 1 0 0 0 0 0 0	21 10 18 18 20 13 11 2 2	1 st FG9 3PT FT% 2 nd FG9 3PT FT% GM FG9 3PT FT%	5 17 % 2 5 18 5 19 5 19 5 19 5 19 5 19 76 7 5 19	7-33 2-4 8-9 3-35 i-15 1-12 0-68 '-19 9-21	51.5% 50.0% 88.9% 37.1% 33.3% 91.7% 44.1% 36.8% 90.5%
NO. 11 4 0 2 23 25 20 1 10 45 52 Tear	Name Andrew Carr Eton Reid Kevin Miller Cameron Hidreth Hunter Sallis Zach Keller Parker Friedrichsen Marqus Marion Abramo Canka Vincent Ricchiuti Will Underwood n	G	Min 28:48 19:49 31:16 30:06 33:57 20:11 20:29 11:12 01:28 01:22	FG M-A 4-9 5-9 4-14 5-12 8-14 1-3 1-3 1-3 1-2 0-0 1-2 0-0	3P M-A 0-3 1-1 0-1 2-2 2-6 0-1 1-3 0-0 0-0 1-2 0-0	M-A 7-7 2-2 6-6 2-2 2-4 0-0 0-0 0-0 0-0 0-0 0-0 0-0 0-0	OR 2 2 0 0 4 0 0 3 0 0 0 0 0 0 0 0 0	DR 6 2 2 5 1 0 1 1 0 0 2 2	TOT 8 8 2 9 1 0 4 1 0 0 2 2	PF 0 4 2 4 1 1 2 1 0 0 0 0	FD 5 1 5 1 5 2 4 1 0 0 0 0 0 0 0 0 0 0 0 0 0 0 0 0 0 0	15 13 14 14 20 2 3 2 0 3 0 0 0	0 2 2 1 1 2 0 0 1 0 0	2 1 3 0 0 0 0 0 0 0 0 0 1	2 2 1 1 1 1 2 0 0 0 0 0 0 0 0	BS 1 0 0 2 0 0 0 0 0 0 0 0 0 0 0	BA 0 1 1 0 1 1 1 0 0 0 0 0 0 0 0	21 10 18 18 20 13 11 2 2 0 0 0	1 st FG9 3PT FT% 2 nd FG9 3PT FT% GM FG9 3PT FT%	5 17 % 2 5 18 5 19 5 19 5 19 5 19 5 19 76 7 5 19	7-33 2-4 8-9 3-35 i-15 1-12 0-68 '-19 9-21	51.5% 50.0% 88.9% 37.1% 33.3% 91.7% 44.1% 36.8% 90.5%
NO. 11 4 0 2 23 25 20 1 10 45 52	Name Andrew Carr Eton Reid Kevin Miller Cameron Hidreth Hunter Sallis Zach Keller Parker Friedrichsen Marqus Marion Abramo Canka Vincent Ricchiuti Will Underwood n	G	Min 28:48 19:49 31:16 30:06 33:57 20:11 20:29 11:12 01:28 01:22	FG M-A 4-9 5-9 4-14 5-12 8-14 1-3 1-3 1-3 1-2 0-0 1-2	3P M-A 0-3 1-1 0-1 2-2 2-6 0-1 1-3 0-0 0-0 0-0 1-2	M-A 7-7 2-2 6-6 2-2 2-4 0-0 0-0 0-0 0-0 0-0 0-0 0-0	0R 2 2 0 0 4 0 4 0 0 3 0 0 0 0 0 0 0	DR 6 2 2 5 1 0 1 1 0 0	TOT 8 8 2 2 9 1 0 4 1 0 4 1 0 0	PF 0 4 2 4 1 1 2 1 0 0 0	FD 5 1 5 1 5 2 4 1 0 0 0 0 0 0 0 0 0 0 0 0 0 0 0 0 0 0	15 13 14 14 20 2 3 2 0 3 0 3 0	0 2 2 1 1 2 0 0 1 0 0 1 0 0 9	2 1 3 0 0 0 0 0 0 0 0 0 0 0 1 7	2 2 1 1 1 1 2 0 0 0 0 0 0 0 0 0 0 9	BS 1 0 0 2 0 0 0 0 0 0 0 0 0 0	BA 0 1 1 0 1 1 0 0 0 0 0 0 0 0 0	21 10 18 18 20 13 11 2 2 0 0 0 23	1 st FG9 3PT FT% 2 nd FG9 3PT FT% GM FG9 3PT FT%	5 17 % 2 5 18 5 19 5 19 5 19 5 19 5 19 76 7 5 19	7-33 2-4 8-9 3-35 i-15 1-12 0-68 '-19 9-21	51.5% 50.0% 88.9% 37.1% 33.3% 91.7% 44.1% 36.8% 90.5%
NO. 11 4 0 2 23 25 20 1 10 45 52 Tear	Name Andrew Carr Eton Reid Kevin Miller Cameron Hidreth Hunter Sallis Zach Keller Parker Friedrichsen Marqus Marion Abramo Canka Vincent Ricchiuti Will Underwood n	G	Min 28:48 19:49 31:16 30:06 33:57 20:11 20:29 11:12 01:28 01:22	FG M-A 4-9 5-9 4-14 5-12 8-14 1-3 1-3 1-3 1-3 1-2 0-0 1-2 0-0 30-68	3P M-A 0-3 1-1 0-1 2-2 2-6 0-1 1-3 0-0 0-0 1-2 0-0 7-19	M-A 7-7 2-2 6-6 2-2 2-4 0-0 0-0 0-0 0-0 0-0 0-0 0-0 0-0 19-21	0R 2 2 0 0 4 0 0 3 0 0 0 0 0 0 11	DR 6 2 2 5 1 0 1 1 0 0 2 26	TOT 8 8 2 9 1 0 4 1 0 0 2 37	PF 0 4 2 4 1 1 2 1 0 0 0 0 15	FD 5 1 5 2 4 1 0 0 0 0 0 0 0 18	15 13 14 14 20 2 3 2 0 3 0 0 86	0 2 2 1 1 2 0 0 1 0 0 0 1 0 0 9 9	2 1 3 0 0 0 0 0 0 0 0 0 0 0 0 0 0 0 0 0 0	2 2 1 1 1 2 0 0 0 0 0 0 0 0 0 0 0 0 0 0	BS 1 0 0 2 0 0 0 0 0 0 0 0 0 0 0 5 Foul	BA 0 1 1 0 1 1 0 0 0 0 0 0 0 0 0 0 0 0 0	21 10 18 20 13 11 2 2 0 0 0 23 20NE	1 st FG9 3PT FT% 2 nd FG9 3PT FT% GM FG9 3PT FT%	5 17 % 2 5 18 5 19 5 19 5 19 5 19 5 19 76 7 5 19	7-33 2-4 8-9 3-35 i-15 1-12 0-68 '-19 9-21	51.5% 50.0% 88.9% 37.1% 33.3% 91.7% 44.1% 36.8% 90.5%
NO. 111 4 0 2 23 25 20 1 10 45 52 Tear Tota	Name Andrew Carr Etton Reid Kovin Miller Cameron Hildreth Unter Sallis Zach Keller Parker Friedrichsen Marqus Marion Abramo Canka Vincent Ricchiuti Wil Underwood n Is VTE	C G G C H	Min 28:48 19:49 31:16 30:06 33:57 20:11 20:29 11:12 01:28 01:22 01:22	FG M-A 4-9 5-9 4-14 5-12 8-14 1-3 1-3 1-2 0-0 1-2 0-0 1-2 0-0 30-68	3P M-A 0-3 1-1 0-1 2-2 2-6 0-1 1-3 0-0 0-0 1-2 0-0 7-19 Poin	M-A 7-7 2-2 6-6 2-2 2-4 0-0 0-0 0-0 0-0 0-0 0-0 0-0 0-0 19-21 ts from	0R 2 2 0 0 4 0 0 3 0 0 0 0 0 0 11	DR 6 2 2 5 1 0 1 1 0 0 2 26	TOT 8 8 2 9 1 0 4 1 0 0 2 37 ECH	PF 0 4 2 4 1 1 2 1 0 0 0 0 0 15	FD 5 1 5 2 4 1 0 0 0 0 0 0 0 18	15 13 14 14 20 2 3 2 0 3 0 0 86	0 2 2 1 1 2 0 0 1 0 0 1 0 0 9	2 1 3 0 0 0 0 0 0 0 0 0 0 0 0 0 1 7 echn	2 2 1 1 1 2 0 0 0 0 0 0 0 0 0 0 0 0 0 0	BS 1 0 0 0 0 0 0 0 0 0 0 0 0 0	BA 0 1 1 0 1 1 0 0 0 0 0 0 0 0 0 0 0 0 0	21 10 18 18 20 13 11 2 2 0 0 0 23 0NE	1 st FG9 3PT FT% 2 nd FG9 3PT FT% GM FG9 3PT FT%	5 17 % 2 5 18 5 19 5 19 5 19 5 19 5 19 76 7 5 19	7-33 2-4 8-9 3-35 i-15 1-12 0-68 '-19 9-21	51.5% 50.0% 88.9% 37.1% 33.3% 91.7% 44.1% 36.8% 90.5%
NO. 111 4 0 2 23 25 20 1 10 45 52 Tear Tota Bigg	Name Andrew Carr Etton Reid Kovin Miller Cameron Hidreth Cameron Hidreth Hunter Sallis Zach Keller Parker Friedrichsen Margus Marion Abramo Canka Vincent Ricchiuti Wil Underwood n I S VTE	CH 0:00) 2	Min 28:48 19:49 31:16 30:06 33:57 20:11 20:29 11:12 01:28 01:22 01:22	FG MA 4-9 5-9 4-14 5-12 8-14 1-3 1-3 1-2 0-0 1-2 0-0 1-2 0-0 30-68 (E) 5:01)	3P M-A 0-3 1-1 0-1 2-2 2-6 0-1 1-3 0-0 0-0 1-2 0-0 7-19 Poin	M-A 7-7 2-2 6-6 2-2 2-4 0-0 0-0 0-0 0-0 0-0 0-0 0-0 19-21 ts from overs	0R 2 2 0 0 4 0 0 3 0 0 0 0 0 0 11	DR 6 2 2 5 1 0 1 1 0 0 2 26 VT	TOT 8 8 2 2 9 1 0 4 1 0 0 2 37	PF 0 4 2 4 1 1 2 1 0 0 0 0 0 15	FD 5 1 5 2 4 1 0 0 0 0 0 0 0 18	15 13 14 14 20 2 3 2 0 3 0 0 86	0 2 2 1 1 2 0 0 1 0 0 1 0 0 1 0 0 9 Te	2 1 3 0 0 0 0 0 0 0 0 0 0 0 0 0 0 0 0 0 0	2 2 1 1 1 2 0 0 0 0 0 0 0 0 0 0 0 0 0 0	BS 1 0 0 2 0 0 0 0 0 0 0 0 0 0 0 0 0	BA 0 1 1 0 1 1 0 0 0 0 0 0 0 0 0 0 0 0 0	21 10 18 18 20 13 11 2 2 0 0 0 23 ONE	1 st FG9 3PT FT% 2 nd FG9 3PT FT% GM FG9 3PT FT%	5 17 % 2 5 18 5 19 5 19 5 19 5 19 5 19 76 7 5 19	7-33 2-4 8-9 3-35 i-15 1-12 0-68 '-19 9-21	51.5% 50.0% 88.9% 37.1% 33.3% 91.7% 44.1% 36.8% 90.5%
NO. 11 4 0 2 23 25 20 1 10 45 52 Tear Tota Bigg	Name Andrew Carr Etton Reid Kovin Miller Cameron Hildreth Cameron Hildreth Tacher Koller Parker Friedrichsen Margus Marion Abramo Canka Vincent Ricchuidi Will Underwood n Is set lead 0 (11 st 2	CH 0:00) 2	Min 28:48 19:49 31:16 30:06 33:57 20:11 20:29 11:12 01:28 01:22 01:22 01:22 WAP 28 (2 nd 11(2 nd	FG MA 4-9 5-9 4-14 5-12 8-14 1-3 1-3 1-2 0-0 1-2 0-0 1-2 0-0 30-68 (E) 5:01)	3P M-A 0-3 1-1 0-1 2-2 2-6 0-1 1-3 0-0 0-0 1-2 0-0 7-19 Poin Turn Pain	M-A 7-7 2-2 6-6 2-2 2-4 0-0 0-0 0-0 0-0 0-0 0-0 0-0 19-21 ts from overs	0R 2 2 0 0 4 0 0 3 0 0 0 0 0 0 11	DR 6 2 2 5 1 0 1 1 1 0 0 2 26 VT	TOT 8 8 2 9 1 0 4 1 0 0 2 37 ECH 7	PF 0 4 2 4 1 1 2 1 0 0 0 115 WA 2 3	FD 5 1 5 2 4 1 0 0 0 0 0 0 0 0 1 8	15 13 14 14 20 2 3 2 0 3 0 0 86	0 2 2 1 1 2 0 0 1 0 0 0 1 0 0 9 9	2 1 3 0 0 0 0 0 0 0 0 0 0 0 0 0 0 0 0 0 0	2 2 1 1 1 2 0 0 0 0 0 0 0 0 0 0 0 0 0 0	BS 1 0 0 0 0 0 0 0 0 0 0 0 0 0	BA 0 1 1 0 1 1 0 0 0 0 0 0 0 0 0 0 0 0 0	21 10 18 18 20 13 11 2 2 0 0 0 23 ONE	1 st FG9 3PT FT% 2 nd FG9 3PT FT% GM FG9 3PT FT%	5 17 % 2 5 18 5 19 5 19 5 19 5 19 5 19 76 7 5 19	7-33 2-4 8-9 3-35 i-15 1-12 0-68 '-19 9-21	51.5% 50.0% 88.9% 37.1% 33.3% 91.7% 44.1% 36.8% 90.5%
NO. 11 4 0 2 23 25 20 1 10 45 52 Tear Tota Bigg Best Lead	Name Andrew Carr Efton Reid Kovin Miller Cameron Hidreth Hunter Sallis Zach Koller Parker Friedrichsen Margus Marion Abramo Canka Vincent Ricchiuti Will Underwood n Is VTE est Ioad 0 (11 st 2 Scoring Run 5(2 rd 1)	CH 0:00) 2 5:53)	Min 28:48 19:49 31:16 30:06 33:57 20:11 20:29 11:12 01:22 01:22 01:22 WAR 28 (2 nd 1 11(2 nd 1)	FG MA 4-9 5-9 4-14 5-12 8-14 1-3 1-3 1-2 0-0 1-2 0-0 1-2 0-0 30-68 (E) 5:01)	3P MA 0-3 1-1 0-1 2-2 2-6 0-1 1-3 0-0 0-0 0-0 7-19 Poin Turn Pain Secc	M-A 7-7 2-2 6-6 2-2 2-4 0-0 0-0 0-0 0-0 0-0 0-0 0-0 0-0 19-21 ts from overs	0R 2 2 0 0 4 0 0 3 0 0 0 0 0 0 11	DR 6 2 2 5 1 0 1 1 1 0 0 2 26 VT	TOT 8 8 2 9 1 0 4 1 0 2 37	PF 0 4 2 4 1 1 2 1 0 0 0 0 0 15 W A 2 3 3 1	FD 5 1 5 2 4 1 0 0 0 0 0 0 0 0 0 0 0 0 0 0 0 0 0 0	15 13 14 14 20 2 3 2 0 3 0 0 86	0 2 2 1 1 2 0 0 1 0 0 1 0 0 1 0 0 9 Te	2 1 3 0 0 0 0 0 0 0 0 0 0 0 0 0 0 0 0 0 0	2 2 1 1 1 2 0 0 0 0 0 0 0 0 0 0 0 0 0 0	BS 1 0 0 2 0 0 0 0 0 0 0 0 0 0 0 0 0	BA 0 1 1 0 1 1 0 0 0 0 0 0 0 0 0 0 0 0 0	21 10 18 18 20 13 11 2 2 0 0 0 23 0 0 23 0 0 7 T	1 st FG9 3PT FT% 2 nd FG9 3PT FT% GM FG9 3PT FT%	5 17 % 2 5 18 5 19 5 19 5 19 5 19 5 19 76 7 5 19	7-33 2-4 8-9 3-35 i-15 1-12 0-68 '-19 9-21	51.5% 50.0% 88.9% 37.1% 33.3% 91.7% 44.1% 36.8% 90.5%

NC	ад					Vir	gini 24 D	ia Te	ketball BCh 8 L. Tuci 24 Mer	at Fl ker Ci	orio	la S	tate	в			Offic	isle- Is	mial	rckia Al	Game D Atten	ime: 4:00 F uration: 2: dance: 5,0
Virgin	nia Tech - 74		Re	cord: 9	-5 (1-2)												Onic	iais. Ja	anie Lu	JUNIC, NJ	Desal, mil	inael Houe
J				FG	3P	FT	Re	ebou	inds	For	ıls	тр	AS	то	ST	Blo	cks	. 1		Shooti	ng By P	eriod
NO.	Name		Min	M-A	M-A	M-A	OR	DR	тот	PF	FD	IP	AS	10	51	BS	ва	+/-	1 st	FG%	12-28	42.99
23	Tyler Nickel	F	20:14	2-4	1-2	4-5	1	0	1	1	3	9	1	2	0	0	0	6		3PT%	5-14	35.7%
15	Lynn Kidd	С	25:17	1-5	0-0	0-0	3	5	8	4	1	2	3	3	0	1	1	-6		FT%	1-3	33.39
0	Hunter Cattoo		37:42	6-8	5-6	2-2	1	4	5	1	3	19	1	2	1	0	0	-1	2 nd	FG%	13-23	56.5%
3	Sean Pedulla	G	33:42	9-17	3-6	5-8	0	2	2	4	7	26	2	4	0	0	0	6		3PT%	6-9	66.7%
4	Mekhi Long	G		1-3	0-1	2-4	0	4	4	3	2	4	1	1	0	2	0	9		FT%	12-17	70.6%
31			25:14	1-3	0-2	0-0	0	3	3	4	2	2	0	2	0	1	0	-11	GM	FG%	25-51	49.09
2	MJ Collins		22:04	4-8	2-5	0-1	1	3	4	1	1	10	1	1	0	0	0	-11		3PT%	11-23	47.8%
10	Brandon Rech	nsteiner	06:18	0-1	0-1	0-0	0	0	0	1	0	0	0	1	1	0	0	-9		FT%	13-20	65.0%
34	Mylyjael Potea	at	10:31	1-2	0-0	0-0	1	5	6	5	0	2	0	0	0	0	0	2		Dead	Ball Reb	ounds: 4,
Tear	m						0	2	2			0		0								
Tota	als			25-51	11-23	13-20	7	28	35	24	19	74	9	16	2	4	1	-3				
loric	da State - 77		Re	cord: 8	-6 (2-1)													ONE				
				FG	3P	FT			nds	For		ΤР	AS	то	ST	Blo	cks	+/-	, st		ng By P	
NO.	. Name	. F	Min	FG M-A	3P M-A	M-A	OR	DR	тот	PF	FD		-		- · ·	BS	CKS BA	+/-	1 st	FG%	10-26	38.5%
			Min 27:43	FG	3P M-A 0-4		OR 2	DR 6		PF 1		10	4	1	0	BS 0	cks BA 3	+/-	1 st			38.59 12.59
NO. 2	. Name Jamir Watkins De'Ante Gree		Min 27:43 10:11	FG M-A 3-14	3P M-A	M-A 4-5	0R 2 0	DR	тот 8	PF 1 0	FD 3 2	10 5	4	1	0	вs 0 0	cks BA 3 0	+/- 4 -5	Ĺ	FG% 3PT% FT%	10-26 1-8 6-7	38.59 12.59 85.79
NO. 2 5	. Name Jamir Watkins De'Ante Gree Baba Miller	n F	Min 27:43 10:11 26:21	FG M-A 3-14 1-2	3P M-A 0-4 0-0	м-а 4-5 3-3	OR 2	DR 6 0	тот 8 0	PF 1	FD 3	10	4	1	0	BS 0	cks BA 3	+/-	Ĺ	FG% 3PT%	10-26 1-8	38.59 12.59 85.79 51.49
NO. 2 5 11 1	. Name Jamir Watkins De'Ante Gree	n F F G	Min 27:43 10:11 26:21 16:41	FG M-A 3-14 1-2 3-5	3P M-A 0-4 0-0 1-2	M-A 4-5 3-3 1-3	0R 2 0 3	DR 6 0 7	тот 8 0 10	PF 1 0 5	FD 3 2 5	10 5 8	4 0 5	1 0 1	0 0 3	BS 0 0	cks BA 3 0	+/- 4 -5 5	Ĺ	FG% 3PT% FT% FG%	10-26 1-8 6-7 18-35	38.59 12.59 85.79 51.49 28.69
NO. 2 5 11 1	Name Jamir Watkins De'Ante Gree Baba Miller Jalen Warley	n F F G	Min 27:43 10:11 26:21 16:41	FG M-A 3-14 1-2 3-5 2-5	3P M-A 0-4 0-0 1-2 0-0	M-A 4-5 3-3 1-3 1-3	OR 2 0 3	DR 6 0 7 0	тот 8 0 10 3	PF 1 0 5 4	FD 3 2 5 2	10 5 8 5	4 0 5 1	1 0 1	0 0 3 0	BS 0 0 0	cks BA 3 0 0 0	+/- 4 -5 5 -4	2 nd	FG% 3PT% FT% FG% 3PT%	10-26 1-8 6-7 18-35 2-7	38.59 12.59 85.79 51.49 28.69 54.59
NO. 2 5 11 1 22	Name Jamir Watkins De'Ante Gree Baba Miller Jalen Warley Darin Green J Cameron Corl	n F F G Ir. G hen	Min 27:43 10:11 26:21 16:41 31:28	FG M-A 3-14 1-2 3-5 2-5 4-7	3P M-A 0-4 0-0 1-2 0-0 2-4	M-A 4-5 3-3 1-3 1-3 0-0	0R 2 0 3 3 0	DR 6 0 7 0 1	тот 8 0 10 3 1	PF 1 0 5 4 2	FD 3 2 5 2 0	10 5 8 5 10	4 0 5 1 2	1 0 1 1	0 0 3 0 3	BS 0 0 0 0 0	cks BA 3 0 0 0 0	+/- 4 -5 5 -4 6	2 nd	FG% 3PT% FT% FG% 3PT% FT%	10-26 1-8 6-7 18-35 2-7 12-22	38.59 12.59 85.79 51.49 28.69 54.59 45.99
NO. 2 5 11 1 22 3 10	Name Jamir Watkins De'Ante Gree Baba Miller Jalen Warley Darin Green J Cameron Cort	n F F G Ir. G hen	Min 27:43 10:11 26:21 16:41 31:28 16:43	FG M-A 3-14 1-2 3-5 2-5 4-7 4-4	3P M-A 0-4 0-0 1-2 0-0 2-4 0-0	M-A 4-5 3-3 1-3 1-3 0-0 1-1	0R 2 0 3 3 0 1	DR 6 0 7 0 1 2	тот 8 0 10 3 1 3	PF 1 0 5 4 2 1	FD 3 2 5 2 0 2	10 5 8 5 10 9	4 0 5 1 2 0	1 0 1 1 1 0	0 0 3 0 3 0	BS 0 0 0 0 0 1	cks BA 3 0 0 0 0 0	+/- 4 -5 5 -4 6	2 nd	FG% 3PT% FT% FG% 3PT% FT% FG%	10-26 1-8 6-7 18-35 2-7 12-22 28-61	38.59 12.59 85.79 51.49 28.69 54.59 45.99 20.09
NO. 2 5 11 1 22 3 10	Name Jamir Watkins De'Ante Gree Baba Miller Jalen Warley Darin Green J Cameron Corl Taylor Bol Box	n F G Ir. G hen wen	Min 27:43 10:11 26:21 16:41 31:28 16:43 13:31	FG M-A 3-14 1-2 3-5 2-5 4-7 4-4 2-4	3P M-A 0-4 0-0 1-2 0-0 2-4 0-0 0-1	M-A 4-5 3-3 1-3 1-3 0-0 1-1 2-4	OR 2 0 3 3 0 1 0	DR 6 0 7 0 1 2 0	тот 8 0 10 3 1 3 0	PF 1 0 5 4 2 1 2	FD 3 2 5 2 0 2 2	10 5 8 5 10 9 6	4 0 5 1 2 0 0	1 0 1 1 1 0 1	0 0 3 0 3 0 0 0	BS 0 0 0 0 0 1 0	cks BA 3 0 0 0 0 0 0 0	+/- 4 -5 5 -4 6 6 -1	2 nd	FG% 3PT% FG% 3PT% FT% FG% 3PT% FT%	10-26 1-8 6-7 18-35 2-7 12-22 28-61 3-15 18-29	38.59 12.59 85.79 51.49 28.69 54.59 45.99 20.09 62.19
NO. 2 5 11 1 22 3 10 23 0	Name Jamir Watkins De'Ante Green Baba Miller Jalen Warley Darin Green J Cameron Cort Taylor Bol Boo Primo Spears Chandler Jack	n F G Ir. G hen wen	Min 27:43 10:11 26:21 16:41 31:28 16:43 13:31 24:43	FG M-A 3-14 1-2 3-5 2-5 4-7 4-4 2-4 4-9	3P M-A 0-4 0-0 1-2 0-0 2-4 0-0 0-1 0-1	M-A 4-5 3-3 1-3 1-3 0-0 1-1 2-4 3-5	OR 2 0 3 3 0 1 0 0	DR 6 0 7 0 1 2 0 1	тот 8 0 10 3 1 3 0 1	PF 1 0 5 4 2 1 2 2 2	FD 3 2 5 2 0 2 2 5	10 5 8 5 10 9 6 11	4 0 5 1 2 0 0 2	1 0 1 1 1 0 1 3	0 0 3 0 3 0 0 1	BS 0 0 0 0 0 1 0 0 0	Cks BA 3 0 0 0 0 0 0 0 0 0	+/- 4 -5 5 -4 6 6 -1 0	2 nd	FG% 3PT% FG% 3PT% FT% FG% 3PT% FT%	10-26 1-8 6-7 18-35 2-7 12-22 28-61 3-15 18-29	38.59 12.59 85.79 51.49 28.69 54.59 45.99 20.09 62.19
NO. 2 5 11 1 22 3 10 23 0	Name Jamir Watkins De'Ante Green Baba Miller Jalen Warley Darin Green J Cameron Cort Taylor Bol Boo Primo Spears Chandler Jack	n F F G Ir. G hen wen Kson	Min 27:43 10:11 26:21 16:41 31:28 16:43 13:31 24:43 09:11	FG M-A 3-14 1-2 3-5 2-5 4-7 4-4 2-4 4-9 0-2	3P M-A 0-4 0-0 1-2 0-0 2-4 0-0 0-1 0-1 0-1	M-A 4-5 3-3 1-3 1-3 0-0 1-1 2-4 3-5 0-0	OR 2 0 3 0 1 0 0 1 0 1	DR 6 0 7 0 1 2 0 1 0 1 0	тот 8 0 10 3 1 3 0 1 1 1 1	PF 1 0 5 4 2 1 2 1 1 2 1	FD 3 2 5 2 0 2 2 5 0	10 5 8 5 10 9 6 11 0	4 0 5 1 2 0 0 2 1	1 0 1 1 1 0 1 3 1	0 0 3 0 3 0 0 1 1	BS 0 0 0 0 0 1 0 0 0 0	Cks BA 3 0 0 0 0 0 0 0 0 0 0 0 0	+/- 4 -5 5 -4 6 6 -1 0 -4 -1 7	2 nd	FG% 3PT% FG% 3PT% FT% FG% 3PT% FT%	10-26 1-8 6-7 18-35 2-7 12-22 28-61 3-15 18-29	38.59 12.59 85.79 51.49 28.69 54.59 45.99 20.09 62.19
NO. 2 5 11 1 22 3 10 23 0 20 33	Name Jamir Watkins De'Ante Grees Baba Miller Jalen Warley Darin Green J Cameron Cort Taylor Bol Box Primo Spears Chandler Jack Josh Nickelbe	n F F G Ir. G hen wen Kson	Min 27:43 10:11 26:21 16:41 31:28 16:43 13:31 24:43 09:11 09:31	FG M-A 3-14 1-2 3-5 2-5 4-7 4-4 2-4 4-9 0-2 0-2	3P M-A 0-4 0-0 1-2 0-0 2-4 0-0 2-4 0-0 0-1 0-1 0-1 0-1 0-2	M-A 4-5 3-3 1-3 1-3 0-0 1-1 2-4 3-5 0-0 2-2	0R 2 0 3 3 0 1 0 0 1 0 1 0 0	DR 6 0 7 0 1 2 0 1 2 0 1 0 0 2 0 2 0	тот 8 0 10 3 1 3 0 1 1 1 0 3 0 1 0 3 0 1 0 3 0 1 1 0 1 1 1 1 1 1 1 1 1 1 1 1 1	PF 1 0 5 4 2 1 2 1 0 0 0	FD 3 2 5 2 0 2 5 0 1	10 5 8 5 10 9 6 11 0 2 11 0	4 0 5 1 2 0 0 2 1 0	1 0 1 1 1 1 1 0 1 3 1 0 1 0 1 0	0 0 3 0 3 0 0 1 1 0	BS 0 0 0 0 0 1 0 0 0 0 0 0	Cks BA 3 0 0 0 0 0 0 0 0 0 0 0 0 0 0 0 0 0 0	+/- 4 -5 5 -4 6 6 -1 0 -4 -1	2 nd	FG% 3PT% FG% 3PT% FT% FG% 3PT% FT%	10-26 1-8 6-7 18-35 2-7 12-22 28-61 3-15 18-29	38.59 12.59 85.79 51.49 28.69 54.59 45.99 20.09 62.19
NO. 2 5 11 1 22 3 10 23 0 20 33	Name Jamir Watkins De'Ante Gree Baba Miller Jalen Warley Darin Green J Cameron Cort Taylor Bol Boo Primo Spears Chandler Jack Josh Nickelbe Jaylan Gainey Tom House	n F F G Ir. G hen wen Kson	Min 27:43 10:11 26:21 16:41 31:28 16:43 13:31 24:43 09:11 09:31 11:45	FG M-A 3-14 1-2 3-5 2-5 4-7 4-4 2-4 4-9 0-2 0-2 5-7	3P M-A 0-4 0-0 1-2 0-0 2-4 0-0 0-1 0-1 0-1 0-1 0-2 0-0	M-A 4-5 3-3 1-3 1-3 0-0 1-1 2-4 3-5 0-0 2-2 1-3	0R 2 0 3 3 0 1 0 0 1 0 0 1 0 1 0 1 1 0	DR 6 0 7 0 1 2 0 1 2 0 1 0 0 2	тот 8 0 10 3 1 3 0 1 1 1 0 3 3 0 1 1 0 3 1 1 3 0 1 1 3 0 1 3 0 1 3 1 3 0 1 3 1 3 0 1 3 1 1 1 3 1 1 1 1 1 1 1 1 1 1 1 1 1	PF 1 0 5 4 2 1 2 1 0 1 0 1 1 0 1 0 1 0 1 0 1 0 1 0	FD 3 2 5 2 0 2 2 5 0 1 2	10 5 8 5 10 9 6 11 0 2 11	4 0 5 1 2 0 0 2 1 0 0 2	1 0 1 1 1 0 1 3 1 0 1	0 0 3 0 3 0 1 1 0 0	BS 0 0 0 0 0 1 0 0 0 0 0 0 0 0	cks BA 3 0 0 0 0 0 0 0 0 0 0 0 0 0 0 1	+/- 4 -5 5 -4 6 6 -1 0 -4 -1 7	2 nd	FG% 3PT% FG% 3PT% FT% FG% 3PT% FT%	10-26 1-8 6-7 18-35 2-7 12-22 28-61 3-15 18-29	38.59 12.59 85.79 51.49 28.69 54.59 45.99 20.09 62.19
NO. 2 5 11 1 22 3 10 23 0 20 33 12	Name Jamir Watkins De'Ante Gree Baba Miller Jalen Warley Darin Green J Cameron Cort Taylor Bol Boo Primo Spears Chandler Jack Josh Nickelbe Jaylan Gainey Tom House m	n F F G Ir. G hen wen Kson	Min 27:43 10:11 26:21 16:41 31:28 16:43 13:31 24:43 09:11 09:31 11:45	FG M-A 3-14 1-2 3-5 2-5 4-7 4-4 2-4 4-9 0-2 0-2 5-7	3P M-A 0-4 0-0 1-2 0-0 2-4 0-0 0-1 0-1 0-1 0-1 0-2 0-0	M-A 4-5 3-3 1-3 1-3 0-0 1-1 2-4 3-5 0-0 2-2 1-3	0R 2 0 3 3 0 1 0 0 1 0 0 1 0 0 1 0 0 0	DR 6 0 7 0 1 2 0 1 2 0 1 0 0 2 0 2 0	тот 8 0 10 3 1 3 0 1 1 1 0 3 0 1 0 3 0 1 0 3 0 1 1 0 1 1 1 1 1 1 1 1 1 1 1 1 1	PF 1 0 5 4 2 1 2 1 0 1 0 1 1 0 1 0 1 0 1 0 1 0 1 0	FD 3 2 5 2 0 2 2 5 0 1 2 0 1 2 0	10 5 8 5 10 9 6 11 0 2 11 0	4 0 5 1 2 0 0 2 1 0 0 2	1 0 1 1 1 1 1 0 1 3 1 0 1 0 1 0	0 0 3 0 3 0 1 1 0 0	BS 0 0 0 0 0 1 0 0 0 0 0 0 0 0	cks BA 3 0 0 0 0 0 0 0 0 0 0 0 0 0 0 1	+/- 4 -5 5 -4 6 6 -1 0 -4 -1 7	2 nd	FG% 3PT% FG% 3PT% FT% FG% 3PT% FT%	10-26 1-8 6-7 18-35 2-7 12-22 28-61 3-15 18-29	Period 38.59 12.59 85.79 51.49 28.69 54.59 45.99 20.09 62.19 ounds: 5,
NO. 2 5 11 1 22 3 10 23 0 20 33 20 33 21 Tear	Name Jamir Watkins De'Ante Gree Baba Miller Jalen Warley Darin Green J Cameron Cort Taylor Bol Boo Primo Spears Chandler Jack Josh Nickelbe Jaylan Gainey Tom House m	n F F G Ir. G hen wen Kson	Min 27:43 10:11 26:21 16:41 31:28 16:43 13:31 24:43 09:11 09:31 11:45	FG M-A 3-14 1-2 3-5 2-5 4-7 4-4 2-4 4-9 0-2 0-2 5-7 0-0	3P M-A 0-4 0-0 1-2 0-0 2-4 0-0 0-1 0-1 0-1 0-1 0-2 0-0 0-0 0-0	M-A 4-5 3-3 1-3 1-3 0-0 1-1 2-4 3-5 0-0 2-2 1-3 0-0	0R 2 0 3 3 0 1 0 0 1 0 0 1 0 0 1 0 0 0	DR 6 0 7 0 1 2 0 1 2 0 2 0 2	TOT 8 0 10 3 1 3 0 1 1 0 3 0 2	PF 1 0 5 4 2 1 2 1 0 1 0 1 0 1 0	FD 3 2 5 2 0 2 2 5 0 1 2 0 1 2 0	10 5 8 5 10 9 6 11 0 2 11 0 0	4 0 5 1 2 0 0 2 1 0 0 2 1 0 0 0 15	1 0 1 1 1 1 0 1 3 1 0 1 0 0 0 10	0 0 3 0 3 0 0 1 1 0 0 0 1 1 0 0 0 8	BS 0 0 0 0 0 0 0 0 0 0 0 0 0 0 0 0 0	cks BA 3 0 0 0 0 0 0 0 0 0 0 0 0 0 0 0 1 0 0 4	+/- 4 -5 5 -4 6 6 6 -1 0 -4 -1 7 2 3	2 nd	FG% 3PT% FG% 3PT% FT% FG% 3PT% FT%	10-26 1-8 6-7 18-35 2-7 12-22 28-61 3-15 18-29	38.59 12.59 85.79 51.49 28.69 54.59 45.99 20.09 62.19
NO. 2 5 11 1 22 3 10 23 0 20 33 12 Tear Tota	Name Jamir Watkins De'Ante Gree Baba Miller Jalen Warley Darin Green J Cameron Cort Taylor Bol Boo Primo Spears Chandler Jack Josh Nickelbe Jaylan Gainey Tom House m Mas	n F F G hen wen xson erry /	Min 27:43 10:11 26:21 16:41 31:28 16:43 13:31 24:43 09:11 09:31 11:45 02:12	FG M-A 3-14 1-2 3-5 2-5 4-7 4-4 2-4 4-9 0-2 0-2 5-7 0-0 28-61	3P M-A 0-4 0-0 1-2 0-0 2-4 0-0 0-1 0-1 0-1 0-1 0-1 0-2 0-0 0-0 3-15	M-A 4-5 3-3 1-3 1-3 0-0 1-1 2-4 3-5 0-0 2-2 1-3 0-0	0R 2 0 3 3 0 1 0 0 1 0 0 1 0 0 1 0 0 0	DR 6 0 7 0 1 2 0 1 2 0 2 0 2	TOT 8 0 10 3 1 3 0 1 0 3 0 2 32	PF 1 0 5 4 2 1 2 1 0 1 0 1 0 1 0	FD 3 2 5 2 0 2 2 5 0 1 2 0 24	10 5 8 5 10 9 6 11 0 2 11 0 0 77	4 0 5 1 2 0 0 2 1 0 0 2 1 0 0 0 2 1 5 5 7 6	1 0 1 1 1 1 0 1 3 1 0 1 0 0 1 0 0 10 chn	0 0 3 0 3 0 0 1 1 1 0 0 0 1 1 1 0 0 0 8 8	BS 0 0 0 0 0 0 0 0 0 0 0 0 0 0 0 1	cks BA 3 0 0 0 0 0 0 0 0 0 0 0 0 0 0 0 0 0 0	+/- 4 -5 5 -4 6 6 6 -1 0 -4 -1 7 2 3	2 nd	FG% 3PT% FG% 3PT% FT% FG% 3PT% FT%	10-26 1-8 6-7 18-35 2-7 12-22 28-61 3-15 18-29	38.59 12.59 85.79 51.49 28.69 54.59 45.99 20.09 62.19
NO. 2 5 11 1 22 3 10 23 0 20 33 12 Tear Tota Bigg	Name Jamir Watkins De'Ante Greei Baba Miller Jalen Wartey Darin Green J Zameron Cort Taylor Bol Bo Primo Spears Josh Nickebe Jaylan Gainey Tom House m its Jest lead	n F F G ir. G hen wen kson erry / / 9 (2 nd 15:53)	Min 27:43 10:11 26:21 16:41 31:28 16:43 13:31 24:43 09:11 09:31 11:45 02:12	FG M-A 3-14 1-2 3-5 2-5 4-7 4-4 2-4 4-9 0-2 0-2 5-7 0-0 28-61	3P M-A 0-4 0-0 1-2 0-0 2-4 0-0 0-1 0-1 0-1 0-1 0-1 0-2 0-0 0-0 3-15	M-A 4-5 3-3 1-3 1-3 0-0 1-1 2-4 3-5 0-0 2-2 1-3 0-0 2-2 1-3 0-0 18-29 s from	0R 2 0 3 3 0 1 0 0 1 0 0 1 0 0 1 0 0 0	DR 6 0 7 0 1 2 0 1 0 0 2 0 2 2 1	TOT 8 0 10 3 1 3 1 1 3 0 1 1 0 3 0 2 32	PF 1 0 5 4 2 1 2 1 0 1 0 1 1 0 1 1 9	FD 3 2 5 2 0 2 2 5 0 1 2 0 24	10 5 8 5 10 9 6 11 0 2 11 0 0 77	4 0 5 1 2 0 0 2 1 0 0 2 1 0 0 0 2 1 5 5 7 6	1 0 1 1 1 1 0 1 3 1 0 1 0 0 10 0 0 0 0 0	0 0 3 0 3 0 0 1 1 1 0 0 0 1 1 1 0 0 0 8 8	BS 0 0 0 0 0 0 0 0 0 0 0 0 0 0 0 0 0 0 0	cks BA 3 0 0 0 0 0 0 0 0 0 0 0 0 0 0 0 0 0 0	+/- 4 -5 5 -4 6 6 6 -1 0 -4 -1 7 2 3	2 nd	FG% 3PT% FG% 3PT% FT% FG% 3PT% FT%	10-26 1-8 6-7 18-35 2-7 12-22 28-61 3-15 18-29	38.59 12.59 85.79 51.49 28.69 54.59 45.99 20.09 62.19
NO. 2 5 11 1 22 3 10 23 0 20 33 12 Tear Tota Bigg	Name Jamir Watkins De'Ante Gree Baba Miller Jalen Warley Darin Green J Cameron Cort Taylor Bol Boo Primo Spears Chandler Jack Josh Nickelbe Jaylan Gainey Tom House m Mas	n F F G ir. G hen wen sson arry / 9 (2 nd 15:53)	Min 27:43 10:11 26:21 16:41 31:28 16:43 13:31 24:43 09:11 09:31 11:45 02:12	FG MA 3-14 1-2 3-5 2-5 2-5 4-7 4-4 2-4 4-9 0-2 0-2 0-2 5-7 0-0 28-61 28-61 U 2:19)	3P M-A 0-4 0-0 1-2 0-0 2-4 0-0 0-1 0-1 0-1 0-1 0-0 0-0 3-15 Point	M-A 4-5 3-3 1-3 1-3 1-3 0-0 1-1 2-4 3-5 0-0 2-2 1-3 0-0 2-2 1-3 0-0 18-29 s from	0R 2 0 3 3 0 1 0 0 1 0 0 1 0 0 1 0 0 0	DR 6 0 7 0 1 2 0 1 0 2 0 2 21 VT	TOT 8 0 10 3 1 3 0 1 1 0 2 32 1	PF 1 0 5 4 2 1 1 2 2 1 0 1 0 1 1 9 5 5 5 5 5 5 5 5 5 5 5 5 5 5 5 5 5	FD 3 2 5 2 0 2 2 5 0 1 2 0 1 2 0 24	10 5 8 5 10 9 6 11 0 2 11 0 2 11 0 77	4 0 5 1 2 0 0 2 1 0 0 2 1 0 0 0 2 1 5 Te by l	1 0 1 1 1 0 1 3 1 0 1 0 1 0 0 10 0 0 0 0	0 0 3 0 0 0 1 1 0 0 0 1 1 0 0 0 0 8 ical	BS 0	cks BA 3 0 0 0 0 0 0 0 0 0 0 0 0 0 0 0 0 0 0	+/- 4 -5 5 -4 6 6 6 -1 0 -4 -1 7 2 3	2 nd	FG% 3PT% FG% 3PT% FT% FG% 3PT% FT%	10-26 1-8 6-7 18-35 2-7 12-22 28-61 3-15 18-29	38.59 12.59 85.79 51.49 28.69 54.59 45.99 20.09 62.19
NO. 2 5 11 1 22 3 10 23 0 20 33 12 Tear Tota Bigg Best	Name Jamir Watkins De'Ante Greei Baba Miller Jalen Wartey Darin Green J Zameron Cort Taylor Bol Bo Primo Spears Josh Nickebe Jaylan Gainey Tom House m its Jest lead	n F F G ir. G hen wen sson arry / 9 (2 nd 15:53)	Min 27:43 10:11 26:21 16:41 31:28 16:43 10:31 24:43 09:11 09:31 11:45 02:12 FSI 10 (2 nd 14(2 nd	FG MA 3-14 1-2 3-5 2-5 2-5 4-7 4-4 2-4 4-9 0-2 0-2 0-2 5-7 0-0 28-61 28-61 U 2:19)	BP M-A 0-4 0-0 1-2 0-0 0-0 2-4 0-0 0-1 0-1 0-1 0-1 0-1 0-2 0-0 0-0 3-15 Point Turno Paint	M-A 4-5 3-3 1-3 1-3 1-3 0-0 1-1 2-4 3-5 0-0 2-2 1-3 0-0 2-2 1-3 0-0 18-29 s from	OR 2 0 3 3 0 1 0 0 1 0 1 0 1 0 1 1 0 1 1	DR 6 0 7 0 1 2 0 1 0 0 2 2 21 V1 8	TOT 8 0 10 3 1 3 0 1 1 0 3 0 1 1 0 3 0 2 32 FS 1 4	PF 1 0 5 4 2 1 2 1 2 1 0 1 0 1 1 9 5 U 7	FD 3 2 5 2 0 2 2 5 0 1 2 0 1 2 0 24	10 5 8 5 10 9 6 11 0 2 11 0 0 77	4 0 5 1 2 0 0 2 1 0 0 2 1 0 0 0 2 1 1 0 0 0 2 1 Te	1 0 1 1 1 0 1 3 1 0 1 0 1 0 0 10 0 0 0 0	0 0 3 0 3 0 0 1 1 0 0 0 1 1 0 0 0 8 ical	BS 0 0 0 0 0 0 0 0 0 0 0 0 0 0 0 0 0 0 0	cks BA 3 0 0 0 0 0 0 0 0 0 0 0 0 0 0 0 0 0 0	+/- 4 -5 5 -4 6 6 6 -1 0 -4 -1 7 2 3	2 nd	FG% 3PT% FG% 3PT% FT% FG% 3PT% FT%	10-26 1-8 6-7 18-35 2-7 12-22 28-61 3-15 18-29	38.59 12.59 85.79 51.49 28.69 54.59 45.99 20.09 62.19
NO. 2 5 11 1 22 3 10 23 0 20 33 12 Tear Tota Bigg Best Lead	Name Jamir Watkins De'Ante Greee Baba Miller Jalen Warley Darin Green J Cameron Cott Taylor Bol Box Primo Spears Chandler Jack Josh Nickebe Jaylan Gainey Tom House m Is gest lead t Scoring Run	n F F G ir. G hen wen (soon yrry 9 (2 nd 15:53) 10(1 st 5:55)	Min 27:43 10:11 26:21 16:41 31:28 16:43 13:31 24:43 09:11 09:31 11:45 02:12 FSI 10 (2 nd	FG MA 3-14 1-2 3-5 2-5 2-5 4-7 4-4 2-4 4-9 0-2 0-2 0-2 5-7 0-0 28-61 28-61 U 2:19)	BP M-A 0-4 0-0 1-2 0-0 0-1 0-1 0-1 0-1 0-1 0-1 0-1 0-1 0-3 0-1 0-1 0-1 0-1 0-1 0-2 0-0 0-1 0-1 0-2 0-0 0-0 0-0 3-15 Point Paint Seco	M-A 4-5 3-3 1-3 1-3 0-0 1-1 2-4 3-5 0-0 2-2 1-3 0-0 2-2 1-3 0-0 18-29 s from	OR 2 0 3 3 0 1 0 0 1 0 1 0 1 0 1 1 0 1 1	DR 6 0 7 0 1 2 0 1 2 0 1 0 2 2 21 VI 8 22 VI	TOT 8 0 10 3 1 3 0 1 1 3 0 1 1 3 0 1 1 3 0 1 1 3 0 1 1 3 0 1 1 3 0 1 1 5 1 1 5 1 1 5 1 1 5 1 1 5 1 1 5 1 1 1 1 5 1 1 1 1 1 1 1 1 1 1 1 1 1	PF 1 0 5 4 2 1 2 1 2 1 0 1 0 1 1 0 1 1 9 5 0 7 1 2 2 1 1 1 1 1 1 1 1 1 1 1 1 1 1 1 1	FD 3 2 5 2 0 2 2 5 0 1 2 0 24	10 5 8 5 10 9 6 11 0 2 11 0 2 11 0 77	4 0 5 1 2 0 0 2 1 0 0 2 1 0 0 0 2 1 5 Te by l	1 0 1 1 1 0 1 0 1 0 1 0 0 10 chn 2 0 2 1 4	0 0 3 0 0 1 1 0 0 0 1 1 0 0 0 0 8 ical	BS 0	cks BA 3 0 0 0 0 0 0 0 0 0 0 0 0 0 0 0 0 0 0	+/- 4 -5 5 -4 6 6 6 -1 0 -4 -1 7 2 3	2 nd	FG% 3PT% FG% 3PT% FT% FG% 3PT% FT%	10-26 1-8 6-7 18-35 2-7 12-22 28-61 3-15 18-29	38.59 12.59 85.79 51.49 28.69 54.59 45.99 20.09 62.19

GAME 15: CLEMSON

NC	50n - 72		Rec	cord: 11-	4 (1-3)		Cle	ms 4 Ca	asketb on a' ssell C 13-24 N	t Vi	r gin ım, Bla	ia To acksb	ech	-	,	Officia	l s : Te	d Valer	tine, Tim Clough	Game Du Attend	me: 7:01 PM ination: 1:53 lance: 8,925 ly Morrissey
				FG	3P	FT	Re	bou	nds	Fo	uls	тр		то	ст	Blo	cks	. 1	Shooti	ng By Pe	eriod
NO.	Name		Min	M-A	M-A	M-A	OR	DR	тот	PF	FD	IP	AS	10	51	BS	BA	+/-	1 st FG%	16-29	55.2%
4	lan Schieffelin	F	24:12	7-10	1-1	0-1	5	3	8	3	2	15	2	0	0	0	1	-11	3PT%	7-13	53.8%
21	Chauncey Wiggins	F	22:02	5-7	2-4	0-0	1	2	3	0	0	12	0	0	0	1	0	-9	FT%	5-5	100%
24	PJ Hall	F	30:00	4-13	3-8	0-0	1	3	4	3	3	11	0	1	0	1	1	-11	2 nd FG%	12-34	35.3%
1	Chase Hunter	G	36:54	3-13	1-5	2-2	3	1	4	2	1	9	2	1	0	0	1	-10	3PT%	2-13	15.4%
11	Joseph Girard III	G	33:29	3-10	1-5	5-5	0	2	2	1	3	12	4	6	2	0	0	-14	FT%	2-3	66.7%
2	Dillon Hunter		20:40	2-4	1-3	0-0	0	0	0	0	0	5	2	0	1	0	1	-10	GM FG%	28-63	44.4%
10	RJ Godfrey		13:45	3-3	0-0	0-0	0	1	1	2	1	6	1	2	1	0	0	-5	3PT%	9-26	34.6%
33	Bas Leyte		03:45	0-0	0-0	0-0	0	0	0	3	0	0	0	0	0	1	0	-1	FT%	7-8	87.5%
0	Josh Beadle		15:13	1-3	0-0	0-0	0	3	3	0	0	2	2	1	0	0	1	-4	Dead	Ball Rebo	unds: 0, 0
Tear	n						0	3	3			0		0							
Tota	ls			28-63	9-26	7-8	10	18	28	14	10	72	13	11	4	3	5	-15			

Technical Fouls::NONE

													те	chn	ical	Foul	s::N	ONE			
/irgi	nia Tech - 87		Re	cord: 10)-5 (2-2)																
				FG	3P	FT	Re	bou	nds	Fo	uls	тв	AS	то	ст	Blo	cks	+/-	Shoot	ing By Pe	eriod
NO.	Name		Min	M-A	M-A	M-A	OR	DR	тот	PF	FD		AS	10	31	BS	BA	+/-	1 st FG%	20-31	64.5%
31	Robbie Beran	F	18:06	3-4	2-3	0-0	2	6	8	2	1	8	0	2	0	0	0	14	3PT%	9-14	64.3%
15	Lynn Kidd	С	23:23	3-6	0-0	0-0	0	2	2	2	0	6	1	0	1	2	0	1	FT%	4-5	80%
0	Hunter Cattoor	G	13:52	0-0	0-0	0-0	0	0	0	1	0	0	1	1	1	0	0	8	2 nd FG%	11-26	42.3%
2	MJ Collins	G	32:39	1-5	0-2	0-0	1	1	2	1	1	2	7	2	0	0	1	12	3PT%	4-10	40.0%
3	Sean Pedulla	G	34:33	9-16	6-10	8-8	0	4	4	0	6	32	7	2	4	0	1	12	FT%	8-9	88.9%
4	Mekhi Long		20:29	4-9	0-1	0-0	3	4	7	1	0	8	0	2	0	2	1	5	GM FG%	31-57	54.4%
34	Mylyjael Poteat		18:02	2-4	0-0	1-2	1	2	3	2	3	5	0	1	0	0	0	10	3PT%	13-24	54.2%
23	Tyler Nickel		27:59	8-11	5-7	3-4	0	4	4	1	3	24	1	1	1	1	0	12	FT%	12-14	85.7%
10	Brandon Rechsteiner		05:27	1-2	0-1	0-0	0	1	1	0	0	2	0	0	0	0	0	3	Dead	Ball Rebo	ounds: 1,
13	Jaydon Young		05:30	0-0	0-0	0-0	0	1	1	0	0	0	0	0	0	0	0	-2			
Tear	n						2	1	3			0		0							
Tota	als			31-57	13-24	12-14	9	26	35	10	14	87	17	11	7	5	3	15			

31-57 13-24 12-14 9 26 35 10 14 87 17 11 7 5 3 15 Technical Fouls::NONE

	Tigers	Hokies		-					
Biggest lead	4 (481 40.00)	15 (2 nd 0:42)		ligers	Hokies	Period by	/ Per	iod S	coring
		- (-)	Turnovers	13	19		1st	2nd	TOT
Best Scoring Run	7(2 nd 17:39)	8(1st 14:48)	Paint	28	34	-			
Lead Changes		1	Second Chance	12	8	Tigers	44	28	72
Times Tied		1	Fast Breaks	2	6	Hokies	53	34	87
Time with Lead	02:06	36:57	Bench	13	39	nokles	03	34	6/

GAME 16: MIAMI

NC	'AA						Mi 13/24	ami a Cassell 2023-24	Colise	ginia eum, Bl	Tec	h				01110	ieles D	on Groover, Jeff	Game Du Attend	ance: 8,9
Miam	i - 75		Re	cord: 12	2-4 (3-2)											onic	iais. n	un Groover, sen	iery Glark,	GIEG EV
-				FG	3P	FT	Re	boun	ds	Foul	^s тр	AS	то	ст	Blo	ocks	+/-	Shootii	ng By Pe	eriod
NO.	Name		Min	M-A	M-A	M-A	OR	DR 1	OT	PF F		AB	10	-	BS	BA	+/-	1 st FG%	12-34	35.3
15	Norchad Omie	er F	31:31	7-12	0-1	0-2	1	4	5	3 3	14	0	4	2	0	0	4	3PT%	3-15	20.0
0	Matthew Cleve	eland G	39:01	7-11	1-3	6-7	1	3	4	0 5	21	1	2	2	0	1	4	FT%	2-2	100
4	Bensley Josep	ph G	22:16	0-5	0-3	4-4	0	3	3	1 3	4	1	2	1	0	0	-9	2 nd FG%	15-23	65.2
5	Wooga Poplar	G	36:02	4-12	3-8	0-0	0	1	1	2 2		4	0	1	0	1	4	3PT%	6-10	60.04
24	Nijel Pack	G	34:46	7-12	3-5	2-3	2	6	8	1 3	19	5	0	1	1	1	5	FT%	10-14	71.4
23	AJ Casey		09:28	0-1	0-1	0-0	0	0	0	1 0	0	0	0	0	0	0	0	GM FG%	27-57	47.4
7	Kyshawn Geo	rge	26:52	2-4	2-4	0-0	0	2	2	4 2	6	2	3	2	1	0	12	3PT%	9-25	36.04
3	Christian Wats	son	00:02	0-0	0-0	0-0	0	0	0	0 0	0	0	0	0	0	0	0	FT%	12-16	75.04
13	Jakai Robinso	n	00:02	0-0	0-0	0-0	0	0	0	0 0	0	0	0	0	0	0	0	Dead	Ball Rebo	unds: 3
Tear	n						0	1	1		0		0							
Tota	is			27-57	9-25	12-16	4	20	24	12 1	3 75	13	11	9	2	3	4			
	nia Tech - 71		Re	cord: 10	1-6 (2-3)											ls::N	ONE	Shooti	na By Pe	ariod
/irgir			Re			FT	Re	bound	Is I	Fouls	TP		сhn TO				_		ng By Pe	
/irgir NO.	Name	F		cord: 10 FG	-6 (2-3) 3P	FT	Re	bound DR T	IS I	Fouls	TP		то		Blo	ls::N	ONE	Shootii 1 st FG% 3PT%		40.0
/irgir		F	Min	Cord: 10 FG M-A	-6 (2-3) ЗР м-А	FT M-A 0-0	Re or	bound DR T	IS I DT F	Fouls	6	AS 4	то 2	ST	Blo	IS::NO	+/- -2	1 st FG%	12-30	40.0° 30.0°
/irgir NO. 23	Name Tyler Nickel Robbie Beran		Min 37:17	Cord: 10 FG M-A 2-10	-6 (2-3) 3P M-A 2-8	FT M-A	Re	bound DR T 1 3	Is I DT F 1 2 5 4	Fouls	TP	AS	то	ST	Blo BS 0	IS::No ocks BA 0	ONE	1 st FG% 3PT% FT%	12-30 6-20	40.04 30.04
/irgir NO. 23 31	Name Tyler Nickel	F	Min 37:17 24:58	Cord: 10 FG M-A 2-10 3-7	н-6 (2-3) ЗР м-А 2-8 2-5	FT M-A 0-0 0-0	Re or 0 2	bound DR T 1 3	Is F DT F 1 : 5 !	Fouls PF FE 2 1 5 1	6 8	AS 4 0	TO 2 1	ST 1	Blc BS 0	Is::No ocks BA 0 1	+/- -2 2	1 st FG% 3PT%	12-30 6-20 0-0	40.0 30.0 0 57.1
/irgir NO. 23 31 15	Name Tyler Nickel Robbie Beran Lynn Kidd	F	Min 37:17 24:58 24:30	Cord: 10 FG M-A 2-10 3-7 8-8	-6 (2-3) 3P M-A 2-8 2-5 0-0	FT M-A 0-0 0-0 0-0	Re 0R 0 2 1	bound DR Tr 1 3 6	Is I DT F 1 : 5 : 4 : 7	Fouls PF FE 2 1 5 1 4 1	6 8 16	AS 4 0 2	TO 2 1 0	ST 1 1	Blc BS 0 0	Is::No bcks BA 0 1 0	+/- -2 2 -5	1 st FG% 3PT% FT% 2 nd FG%	12-30 6-20 0-0 16-28	40.0 30.0 57.1 30.8
/irgir 23 31 15 2	Name Tyler Nickel Robbie Beran Lynn Kidd MJ Collins	F C G G	Min 37:17 24:58 24:30 34:17	Cord: 10 FG M-A 2-10 3-7 8-8 1-6	H-6 (2-3) 3P M-A 2-8 2-5 0-0 1-5	FT M-A 0-0 0-0 0-0 3-4	Re or 0 2 1 1	bound DR T 1 3 3 6 7 1	Is F DT F 1 : 5 : 4 - 7 : 0 :	Fouls PF FE 2 1 5 1 4 1 1 2	6 8 16 6	AS 4 0 2 1	2 1 0 1	ST 1 1 1 0	Blc BS 0 0 0 0	0 0 0 1 0 0	+/- -2 2 -5 1	1 st FG% 3PT% FT% 2 nd FG% 3PT%	12-30 6-20 0-0 16-28 4-13	40.0 30.0 0 57.1 30.8 83.3
/irgir 23 31 15 2 3	Name Tyler Nickel Robbie Beran Lynn Kidd MJ Collins Sean Pedulla	F C G G	Min 37:17 24:58 24:30 34:17 38:30	cord: 10 FG M-A 2-10 3-7 8-8 1-6 13-23	-6 (2-3) 3P M-A 2-8 2-5 0-0 1-5 5-13	FT M-A 0-0 0-0 0-0 3-4 2-2	Re 0R 0 2 1 1 3	bound DR T 1 3 3 6 7 1	Is F DT F 1 : 5 : 4 - 7 - 3 -	Fouls PF FE 2 1 5 1 4 1 1 2 3 6	6 8 16 6 33	AS 4 0 2 1 4	TO 2 1 0 1 6	ST 1 1 1 0	Blc BS 0 0 0 0 0 0	0 0 0 0 1 0 0 1	+/- -2 2 -5 1 -1	1 st FG% 3PT% FT% 2 nd FG% 3PT% FT%	12-30 6-20 0-0 16-28 4-13 5-6	40.0 30.0 57.1 30.8 83.3 48.3
/irgir 23 31 15 2 3 34	Name Tyler Nickel Robbie Beran Lynn Kidd MJ Collins Sean Pedulla Mylyjael Potea	F C G G at	Min 37:17 24:58 24:30 34:17 38:30 15:03	cord: 10 FG M-A 2-10 3-7 8-8 1-6 13-23 1-2	-6 (2-3) 3P M-A 2-8 2-5 0-0 1-5 5-13 0-0	FT M-A 0-0 0-0 3-4 2-2 0-0	Re or 0 2 1 1 3 1	bound DR T 1 3 6 7 1 2	Is F DT F 1 : 5 : 4 - 7 - 7 - 7 - 3 - 3 -	Fouls PF FE 2 1 5 1 4 1 1 2 3 6 1 0	6 8 16 6 33 2	AS 4 0 2 1 4 0	TO 2 1 0 1 6 0	ST 1 1 1 0 1 0	Blc BS 0 0 0 0 0 2	0 0 0 0 1 0 0 1 0 0	+/- -2 2 -5 1 -1 -1	1 st FG% 3PT% FT% 2 nd FG% 3PT% FT% GM FG%	12-30 6-20 0-0 16-28 4-13 5-6 28-58	40.0 30.0 0 57.1 30.8 83.3 48.3 30.3
/irgir 23 31 15 2 3 34 4	Name Tyler Nickel Robbie Beran Lynn Kidd MJ Collins Sean Pedulla Mylyjael Potea Mekhi Long	F C G at	Min 37:17 24:58 24:30 34:17 38:30 15:03 15:03	Cord: 10 FG M-A 2-10 3-7 8-8 1-6 13-23 1-2 0-0	He (2-3) 3P M-A 2-8 2-5 0-0 1-5 5-13 0-0 0-0	FT M-A 0-0 0-0 3-4 2-2 0-0 0-0	Re 0R 0 2 1 1 3 1 0	bound DR Tr 1 3 6 7 1 2 3 3 3 0	IS I DT F 1 2 5 9 4 4 7 7 7 7 7 7 7 7 7 7 7 7 7 7 7 7 7 7	Fouls PF FE 2 1 5 1 4 1 1 2 3 6 1 0 1 1	6 8 16 33 2 0	AS 4 0 2 1 4 0 1	TO 2 1 0 1 6 0 1	ST 1 1 1 0 1 0 0	Blo BS 0 0 0 0 0 2 1	BA 0 1 0 1 0 1 0 0 1 0 0	+/- -2 -5 1 -1 -1 -6	1 st FG% 3PT% FT% 2 nd FG% 3PT% FT% 3PT% FT%	12-30 6-20 0-0 16-28 4-13 5-6 28-58 10-33	40.0 30.0 0 57.1 30.8 83.3 48.3 30.3 83.3
/irgir 23 31 15 2 3 34 4 10 13	Name Tyler Nickel Robbie Beran Lynn Kidd MJ Collins Sean Pedulla Mylyjael Potea Mekhi Long Brandon Rech Jaydon Young	F C G at	Min 37:17 24:58 24:30 34:17 38:30 15:03 15:03 03:56	cord: 10 FG M-A 2-10 3-7 8-8 1-6 13-23 1-2 0-0 0-0	He (2-3) 3P M-A 2-8 2-5 0-0 1-5 5-13 0-0 0-0 0-0 0-0	FT M-A 0-0 0-0 3-4 2-2 0-0 0-0 0-0 0-0	Re OR 0 2 1 1 3 1 0 0	bound DR Tr 1 3 6 7 1 2 3 3 3 0	Is I DT F 1 : 5 : 4 · 7 · 0 : 3 · 3 · 0 · 1 ·	Fouls PF FE 2 1 5 1 4 1 1 2 3 6 1 0 1 1 1 0	TP 6 8 16 6 33 2 0 0	AS 4 0 2 1 4 0 1 0	2 1 0 1 6 0 1 2	ST 1 1 1 0 1 0 0 0 0	Blo BS 0 0 0 0 0 2 1 0	BA 0 1 0 1 0 0 1 0 0 0 0 0 0	+/- -2 2 -5 1 -1 -1 -6 -1	1 st FG% 3PT% FT% 2 nd FG% 3PT% FT% 3PT% FT%	12-30 6-20 0-0 16-28 4-13 5-6 28-58 10-33 5-6	40.0° 30.0° 57.1° 30.8° 83.3° 48.3° 30.3°
/irgir 23 31 15 2 3 34 4 10	Name Tyler Nickel Robbie Beran Lynn Kidd MJ Collins Sean Pedulla Mylyjael Potez Mekhi Long Brandon Rech Jaydon Young m	F C G at	Min 37:17 24:58 24:30 34:17 38:30 15:03 15:03 03:56	cord: 10 FG M-A 2-10 3-7 8-8 1-6 13-23 1-2 0-0 0-0	He (2-3) 3P M-A 2-8 2-5 0-0 1-5 5-13 0-0 0-0 0-0 0-0	FT M-A 0-0 0-0 3-4 2-2 0-0 0-0 0-0 0-0	Re or 0 2 1 1 3 1 0 0 0 0	bound DR Tr 1 3 3 6 7 1 2 3 3 0 0 1	is i F F 1 : 5 : 4 : 7 : 7 : 7 : 7 : 8 : 9 : 7	Fouls PF FE 2 1 5 1 4 1 1 2 3 6 1 0 1 1 1 0	TP 6 8 16 6 33 2 0 0 0 0 0 0 0	AS 4 0 2 1 4 0 1 0	2 1 0 1 6 0 1 2 1 2	ST 1 1 1 0 1 0 0 0 0	Blo BS 0 0 0 0 0 2 1 0	BA 0 1 0 1 0 0 1 0 0 0 0 0 0	+/- -2 2 -5 1 -1 -1 -6 -1	1 st FG% 3PT% FT% 2 nd FG% 3PT% FT% 3PT% FT%	12-30 6-20 0-0 16-28 4-13 5-6 28-58 10-33 5-6	40.0° 30.0° 57.1° 30.8° 83.3° 48.3° 30.3°
/irgir 23 31 15 2 3 34 4 10 13 Tear	Name Tyler Nickel Robbie Beran Lynn Kidd MJ Collins Sean Pedulla Mylyjael Potez Mekhi Long Brandon Rech Jaydon Young m	F C G at	Min 37:17 24:58 24:30 34:17 38:30 15:03 15:03 03:56	Cord: 10 FG M-A 2-10 3-7 8-8 1-6 13-23 1-2 0-0 0-0 0-0 0-2	He (2-3) 3P M-A 2-8 2-5 0-0 1-5 5-13 0-0 0-0 0-0 0-2	FT M-A 0-0 0-0 3-4 2-2 0-0 0-0 0-0 0-0	Re or 0 2 1 1 3 1 0 0 0 0 0	bound DR Tr 1 3 3 6 7 1 2 3 3 0 0 1	is i F F 1 : 5 : 4 : 7 : 7 : 7 : 7 : 8 : 9 : 7	Fouls PF FE 2 1 5 1 4 1 1 2 3 6 1 0 1 1 1 0 0 0	TP 6 8 16 6 33 2 0 0 0 0 0 0 0	AS 4 0 2 1 4 0 1 0 0 0	TO 2 1 0 1 6 0 1 2 1 1 1 15	ST 1 1 1 1 0 1 0 0 0 0 0	Blo BS 0 0 0 0 0 0 0 2 1 0 0 0 2 1 3	BA 0 1 0 1 0 0 1 0 0 0 0 0	+/- -2 2 -5 1 -1 -1 -1 -7 -7 -4	1 st FG% 3PT% FT% 2 nd FG% 3PT% FT% 3PT% FT%	12-30 6-20 0-0 16-28 4-13 5-6 28-58 10-33 5-6	40.0° 30.0° 57.1° 30.8° 83.3° 48.3° 30.3°
/irgir 23 31 15 2 3 34 4 10 13 Tear	Name Tyler Nickel Robbie Beran Lynn Kidd MJ Collins Sean Pedulla Mylyjael Potez Mekhi Long Brandon Rech Jaydon Young m	F C G at	Min 37:17 24:58 24:30 34:17 38:30 15:03 15:03 03:56	Cord: 10 FG M-A 2-10 3-7 8-8 1-6 13-23 1-2 0-0 0-0 0-2 28-58	H-6 (2-3) 3P M-A 2-8 2-5 0-0 1-5 5-13 0-0 0-0 0-0 0-2 10-33	FT M-A 0-0 0-0 0-0 3-4 2-2 0-0 0-0 0-0 0-0 0-0 0-0 0-0	Re OR 0 2 1 1 3 1 0 0 0 0 8	bound DR Tr 1 3 6 7 1 2 3 3 0 0 1 26 3	Is F F F F F F F F F F F F F F	Fouls FF FE 2 1 5 1 4 1 1 2 3 6 1 0 1 1 1 0 0 0 18 12	TP 6 8 16 6 33 2 0 0 0 0 0 0 2 71	AS 4 0 2 1 4 0 1 0 0 12 Te	TO 2 1 0 1 6 0 1 2 1 1 1 15 chn	ST 1 1 1 1 0 0 0 0 0 0 0 0 1 1 0 0 0 0 0 0 0 0 0 0 0 0 0	Blo BS 0 0 0 0 0 0 2 1 0 0 2 1 0 0 5 Foul	BS::NO BA 0 1 0 0 1 0 0 0 0 0 0 0 0 0 0 0 0 0 0	+/- -2 2 -5 1 -1 -1 -1 -7 -4 ONE	1 st FG% 3PT% FT% 2 nd FG% 3PT% FT% 3PT% FT%	12-30 6-20 0-0 16-28 4-13 5-6 28-58 10-33 5-6	40.0° 30.0° 57.1° 30.8° 83.3° 48.3° 30.3°
/irgin NO. 23 31 15 2 3 34 4 10 13 Tear Tota	Name Tyler Nickel Robbie Beran Lynn Kidd MJ Collins Sean Pedulla Mylyjael Potes Mekhi Long Brandon Rech Jaydon Young n Ils	at Canes	Min 37:17 24:58 24:30 34:17 38:30 15:03 15:03 03:56 06:27	Cord: 10 FG M-A 2-10 3-7 8-8 1-6 13-23 1-2 0-0 0-0 0-2 28-58 28-58	-6 (2-3) 3P M-A 2-8 2-5 0-0 1-5 5-13 0-0 0-0 0-0 0-2 10-33 Points	FT M·A 0·0 0·0 0·0 0·0 0·0 0·0 0·0 0	Re OR 0 2 1 1 3 1 0 0 0 0 8	bound DR T 1 3 3 6 7 1 2 3 3 0 0 1 2 6 3 7 1 2 3 3 0 0 1 1 2 6 3 7 1 2 3 3 2 7 1 2 3 3 2 7 1 2 3 3 2 7 1 7 1 2 3 2 3 2 7 1 7 1 2 3 2 3 2 7 1 7 1 2 3 2 3 2 3 3 2 7 1 7 1 2 3 2 3 2 3 2 7 1 2 3 2 3 2 3 2 3 2 3 3 2 3 3 3 2 3	Is F F F F F F F F F F F F F F F F F F F	Fouls PF FE 2 1 5 1 4 1 1 2 3 6 1 0 1 1 1 0 0 0 18 12 Okies	TP 6 8 16 6 33 2 0 0 0 0 0 0 2 71	AS 4 0 2 1 4 0 1 0 0 0	TO 2 1 0 1 6 0 1 2 1 1 1 15 cchn	ST 1 1 1 1 0 0 0 0 0 0 0 4 ical	Blo BS 0 0 0 0 0 0 0 2 1 0 0 0 2 1 0 0 5 Foul	BA 0 1 0 1 0 0 1 0 0 0 0 0 0 0 0 0 0 0 0 0	+/- -2 2 -5 1 -1 -1 -1 -7 -4 ONE	1 st FG% 3PT% FT% 2 nd FG% 3PT% FT% 3PT% FT%	12-30 6-20 0-0 16-28 4-13 5-6 28-58 10-33 5-6	40.0° 30.0° 57.1° 30.8° 83.3° 48.3° 30.3°
/irgin NO. 23 31 15 2 34 4 10 13 Tear Tota Bigg	Name Tyler Nickel Robbie Beran Lynn Kidd MJ Collins Sean Pedulla Mylyjael Potea Mekhi Long Brandon Rech Jaydon Young n Is	G at Canes 7 (2 nd 16:26)	Min 37:17 24:58 24:30 34:17 38:30 15:03 15:03 03:56 06:27 Hoki 9 (1 st 1	Cord: 10 FG M-A 2-10 3-7 8-8 1-6 13-23 1-2 0-0 0-2 28-58 28-58 1:00)	Image: bit is a constraint of the second s	FT M·A 0·0 0·0 0·0 0·0 0·0 0·0 0·0 0	Re OR 0 2 1 1 3 1 0 0 0 0 8	bound DR T 1 3 3 6 7 1 2 3 3 0 0 1 2 6 7 1 2 3 3 0 0 1 2 6 3 2 3 3 2 0 0 1 1 2 2 3 3 2 5 0 0 1 1 2 2 3 2 3 2 5 1 1 2 3 2 5 1 1 2 3 2 5 1 1 2 3 2 5 1 1 2 3 2 5 1 1 2 3 2 5 1 1 2 3 2 5 1 3 5 1 2 1 2	Is F 5 4 6 7 0 3 3 1 1 1 1 1 1 1 1 1 1 1 1 1	Fouls PF FE 2 1 5 1 4 1 1 2 3 66 1 0 0 0 18 12 0 kies 12	TP 6 8 16 6 33 2 0 0 0 0 0 0 2 71	AS 4 0 2 1 4 0 1 0 0 12 Te	TO 2 1 0 1 6 0 1 2 1 1 1 15 chn	ST 1 1 1 1 0 0 0 0 0 0 0 4 ical	Blo BS 0 0 0 0 0 0 0 2 1 0 0 0 2 1 0 0 5 Foul	BS::NO BA 0 1 0 0 1 0 0 0 0 0 0 0 0 0 0 0 0 0 0	+/- -2 2 -5 1 -1 -1 -1 -7 -4 ONE	1 st FG% 3PT% FT% 2 nd FG% 3PT% FT% 3PT% FT%	12-30 6-20 0-0 16-28 4-13 5-6 28-58 10-33 5-6	40.0° 30.0° 57.1° 30.8° 83.3° 48.3° 30.3°
/irgir NO. 23 31 15 2 33 4 4 10 13 Tear Tota Bigg Best	Name Tyler Nickel Robbie Beran Lynn Kidd MJ Collins Sean Pedulla Mylyjael Potea Mekhi Long Brandon Rech Jaydon Young n Is sest lead Scoring Run	at Canes	Min 37:17 24:58 24:30 34:17 38:30 15:03 15:03 03:56 06:27 Hoki 9 (1 st 1 8(1 st 1)	Cord: 10 FG M-A 2-10 3-7 8-8 1-6 13-23 1-2 0-0 0-0 0-2 28-58 28-58 1:00) 5:59)	-6 (2-3) 3P M-A 2-8 2-5 0-0 1-5 5-13 0-0 0-0 0-0 0-2 10-33 Points	FT M-A 0-0 0-0 0-0 0-0 0-0 0-0 0-0 0-0 0-0 0	Re OR 0 2 1 1 3 1 0 0 0 0 8	bound DR Tr 1 3 	Is F 5 : 1 : 5 : 4 : 6 : 1 : 5 : 1 : 5 : 1 : 5 : 1 : 5 : 1 : 5 : 1 : 5 : 1 : 1 : 5 : 1 : 1 : 5 : 1 : 1 : 5 : 1 : 1 : 1 : 5 : 1 : 1 : 1 : 1 : 1 : 1 : 1 : 1	Fouls PF FE 2 1 5 1 4 1 1 2 3 6 1 0 1 1 1 0 0 0 18 12 Okies	TP 6 8 16 6 33 2 0 0 0 0 0 0 0 0 0 0 0 0 0 0	AS 4 0 2 1 4 0 1 0 0 12 Te	TO 2 1 0 1 6 0 1 2 1 1 1 15 cchn	ST 1 1 1 1 0 1 0 0 0 0 0 4 ical eriod	Blo BS 0 0 0 0 0 0 0 2 1 0 0 0 2 1 0 0 5 Foul	BA 0 1 0 1 0 0 1 0 0 0 0 0 0 0 0 0 0 0 0 0	+/- -2 2 -5 1 -1 -1 -1 -7 -4 ONE	1 st FG% 3PT% FT% 2 nd FG% 3PT% FT% 3PT% FT%	12-30 6-20 0-0 16-28 4-13 5-6 28-58 10-33 5-6	40.0° 30.0° 57.1° 30.8° 83.3° 48.3° 30.3°
/irgir NO. 23 31 15 2 34 4 10 13 Tear Tota Bigg Best Lead	Name Tyler Nickel Robbie Beran Lynn Kidd MJ Collins Sean Pedulla Mylyjael Potea Mekhi Long Brandon Rech Jaydon Young n Is	Canes 7 (2 nd 16:26) 10(2 nd 19:37)	Min 37:17 24:58 24:30 34:17 38:30 15:03 15:03 03:56 06:27 Hoki 9 (1 st 1 8(1 st 1)	Cord: 10 FG M-A 2-10 3-7 8-8 1-6 13-23 1-2 0-0 0-0 0-2 28-58 (C) (C) (C) (C) (C) (C) (C) (C)	-6 (2-3) 3P M-A 2-8 2-5 0-0 1-5 5-13 0-0 0-0 0-0 0-2 10-33 Points Turno Paint	FT M-A 0-0 0-0 0-0 0-0 0-0 0-0 0-0 0-0 0-0 0	Re OR 0 2 1 1 3 1 0 0 0 0 8 ance	bound DR Tr 1 3 	Is F 5 : 1 : 5 : 4 : 6 : 1 : 5 : 1 : 5 : 1 : 5 : 1 : 5 : 1 : 5 : 1 : 5 : 1 : 1 : 5 : 1 : 1 : 5 : 1 : 1 : 5 : 1 : 1 : 1 : 5 : 1 : 1 : 1 : 1 : 1 : 1 : 1 : 1	Fouls PF FE 2 1 5 1 4 1 1 2 3 66 1 0 0 0 18 12 12 32	TP 6 8 16 6 33 2 0	AS 4 0 2 1 4 0 1 0 1 12 Te riod	TO 2 1 0 1 2 1 1 1 5 5 5 5 5 5 5 5 5 5 5 5 5	ST 1 1 1 1 0 0 0 0 0 0 0 0 0 0 0 0 0	Blo BS 0 0 0 0 0 2 1 0 0 3 Foul a 1 Sc nd	BA O 0 1 0 1 0 1 0 0 1 0 0 1 0 1 0 0	+/- -2 2 -5 1 -1 -1 -1 -7 -4 ONE	1 st FG% 3PT% FT% 2 nd FG% 3PT% FT% 3PT% FT%	12-30 6-20 0-0 16-28 4-13 5-6 28-58 10-33 5-6	40.0° 30.0° 57.1° 30.8° 83.3° 48.3° 30.3°

GAME 18: NC STATE

GAME 17: VIRGINIA

NC	ZAA				Virgi		Virg	l Baski J inia ohn Pau Fech M	Tec	ch at	t Vi ena,	rgin Chark	ia attesvil			iciale-	BILCO	winaton	, Jr., Brian O'Ci	Game D Attend	ime: 7:00 PM uration: 1:55 ance: 14,547
Virgin	nia Tech - 57		Re	cord: 10	.7 (2.4)										0	ciuis.	0.00	anguon	, ori, brian o or		9 11010013011
Ting.			1	FG	3P	FT	Rai	oun	de	Fou	ıle					Blo	cks		Shooti	ng By P	eriod
NO.	Name		Min	M-A	M-A	M-A	OR		от	PF		TP	AS	то	ST	BS	BA	+/-	1 st FG%	6-22	27.3%
31	Robbie Beran	F	18:39	4-7	2-4	0-0	0	6	6	4	1	10	0	2	0	1	0	-3	3PT%	4-12	33.3%
15	Lynn Kidd	С	16:13	1-3	0-0	0-0	0	2	2	0	0	2	2	1	0	0	0	-8	FT%	2-2	100%
0	Hunter Cattoor	G	38:23	5-10	2-5	0-0	0	4	4	4	3	12	3	1	2	0	0	-6	2 nd FG%	15-32	46.9%
2	MJ Collins	G	33:59	1-3	1-3	0-0	0	1	1	2	0	3	2	0	1	0	0	-3	- 3PT%	7-18	38.9%
3	Sean Pedulla	G	32:47	6-16	4-9	2-2	1	5	6	2	2	18	5	7	0	0	2	-4	FT%	2-2	100%
4	Mekhi Long		08:39	1-3	0-1	0-0	0	2	2	0	0	2	0	0	0	0	0	-3	GM FG%	21-54	38.9%
23	Tyler Nickel		23:57	2-8	2-7	2-2	0	4	4	0	2	8	1	3	0	0	0	-6	3PT%	11-30	36.7%
34	Mylyjael Poteat		20:10	1-3	0-0	0-0	3	2	5	2	3	2	1	1	0	0	0	-3	FT%	4-4	100.0%
10	Brandon Rechstei	ner	07:13	0-1	0-1	0-0	0	2	2	0	0	0	0	0	0	0	0	-4	Dead	Ball Reb	ounds: 0, 0
Tear	n						0	0	0			0		0							
Tota	ls			21-54	11-30) 4-4	4	28 3	32	14	11	57	14	15	3	1	2	-8			
-									_				Te	hchn	ical	Foul	s::N	ONE			
Virair	nia - 65		Re	cord: 12	2-5 (3-3)																
				FG	3P	FT	Re	bour	nds	Fo	uls					Blo	cks		Shooti	ng By P	eriod
NO.	Name		Min	M-A	M-A	M-A	OR	DR	тот	PF	FD	TP	AS	то	ST	BS	ва	+/-	1 st FG%	10-30	33.3%
22	Jordan Minor	F	26:29	5-8	0-0	6-8	2	3	5	3	4	16	2	1	2	0	1	4	3PT%	4-10	40.0%
2	Reece Beekman	G	37:48	6-13	2-3	2-3	0	4	4	0	3	16	4	4	4	0	0	3	FT%	1-2	50%
4	Andrew Rohde	G	24:59	0-4	0-3	0-0	0	2	2	1	1	0	3	0	1	0	0	6	2nd FG%	15-24	62.5%
11	Isaac McKneely	G	34:21	3-8	0-2	2-2	0	2	2	1	1	8	3	1	1	0	0	7	3PT%	0-4	0.0%
13	Ryan Dunn	G	25:46	3-4	0-0	0-0	1	6	7	2	2	6	0	1	1	1	0	3	FT%	10-14	71.4%
1	Dante Harris		16:57	2-5	0-2	1-3	0	2	2	3	2	5	5	0	1	1	0	5	GM FG%	25-54	46.3%
0	Blake Buchanan		11:22	4-5	0-0	0-0	1	2	3	0	1	8	1	0	0	0	0	7	3PT%	4-14	28.6%
34	Jacob Groves		14:49	2-5	2-4	0-0	1	2	3	1	0	6	0	0	0	0	0	2	FT%	11-16	68.8%
35	Leon Bond III		04:54	0-1	0-0	0-0	0	1	1	0	0	0	0	0	0	0	0	6	Dead	Ball Reb	ounds: 1, 1
10	Taine Murray		02:34	0-1	0-0	0-0	0	0	0	0	0	0	0	0	0	0	0	-3			
Tear	n						0	4	4			0		0							
Tota	ls			25-54	4-14	11-16	5	28	33	11	14	65	18	7	10	2	1	8			
													Te	echn	ical	Foul	s::N	ONE			
		VAT	UV	A	D : .	ts from		VA		AVL											
Bigg	est lead 4 (1	st 18:34) 1	13 (2 nd	16:25)		overs	1	6	ιι	6	P	erio	-			Scori					
Best	1	,	· .	6:25)	Paint			20		36			1s	st 2	2nd	TC	T				
	Changes	10.04)		0.20)		nd Ch	ance		+	8		VAT	18	в	39	57	7				
									+				+	_		-	_				
1 IIIIe	es Tied	3	3		Fast	Breaks	5	17		4		UVA	25	-	40	65	- 1				

NC	744						/irg	inia 1/20/2	ketbal Tec 4 PNC 24 Me	h at Aren	NC a, Ra	Sta										ne: 12:00 uration: 2 ance: 15,1
Virai	nia Tech - 84		Re	cord: 11	1-7 (3-4	a										0	Officia	Is: Rog	er Aye	ers, Tomn	ny Morriss	ey, Sean
				FG	3P	FT	Re	ebou	inds	Fo	uls	тр	AS	то	ST	Blo	ocks	+/-			ng By P	eriod
	Name		Min	M-A	M-A	M-A		DR	тот	PF	FD		-		-	BS	BA		1 st		11-25	44.09
31	Robbie Beran		24:44	3-4	1-1	4-4	0	3	3	3	2	11	0	1	2	1	0	7		3PT%	3-7	42.9
	Lynn Kidd	С	23:57	6-8	0-0	2-2	0	6	6	1	2	14	3	1	2	0	1	-2		FT%	8-9	88.9
0	Hunter Cattoor	G	33:22	4-8	3-6	8-10	0	4	4	1	6	19	2	1	1	0	1	5	2nd	FG%	15-24	62.5
2	MJ Collins	G	29:24	3-9	1-3	0-0	1	2	3	1	1	7	1	3	1	0	0	8		3PT%	6-12	50.0
3	Sean Pedulla	G	36:11	5-10	1-3	2-3	0	2	2	3	5	13	9	7	0	0	1	8		FT%	15-19	78.9
4	Mekhi Long		13:42	0-2	0-1	0-0	0	3	3	3	0	0	1	0	0	0	1	-2	GM	IFG%	26-49	53.1
34	Mylyjael Poteat		15:04	1-2	0-0	6-8	1	1	2	2	4	8	0	0	1	0	0	8		3PT%	9-19	47.4
10	Brandon Rechsteiner		02:24	0-0	0-0	0-0	0	1	1	0	0	0	0	4	0	0	0	-1		FT%	23-28	82.1
23	Tyler Nickel		21:12	4-6	3-5	1-1	0	0	0	2	2	12	0	0	0	0	0	-1		Dead	Ball Reb	ounds: 4
Tear	m						3	1	4			0		3								
Tota	als			26-49	9-19	23-28	5	23	28	16	22	84	16	20	7	1	4	6				
NC S	tate - 70		Re	FG	3-5 (5-2 3P) FT	Re	bou	nds	Fo	uls	тр	46	то	ст	Blo	cks			Shooti	ng By P	eriod
	. Name		Min			<u> </u>		bou DR		Fo PF	uls FD	TP	AS	то	ST	Blo BS	CKS BA	+/-	1 st	Shooti FG%	ng By P 15-31	
	. Name D.J. Burns Jr.	F	Min	FG M-A 3-8	3P M-A 0-0	FT M-A 2-2	0R 1	DR 3	тот 4	PF 4		8	3	то 3	2	BS 1	ва 0	-8	1 st			48.4
NO.	. Name D.J. Burns Jr. DJ Horne	G	Min 17:24 34:16	FG M-A 3-8 6-13	3P M-A	FT M-A 2-2 1-2	0R 1 0	DR 3 0	тот 4 0	PF 4 1	FD 1	8 16		3	2	BS 1 0	ва 0 1	-8 0	Ċ	FG% 3PT% FT%	15-31	48.4 28.6
NO. 30	Name D.J. Burns Jr. DJ Horne Jayden Taylor	G	Min 17:24 34:16 29:49	FG M-A 3-8 6-13 4-12	3P M-A 0-0 3-6 0-4	FT M-A 2-2 1-2 7-8	0R 1 0 0	DR 3	тот 4 0 5	PF 4 1 5	FD 1 1 4	8 16 15	3 3 1	3 4 2	2 3 3	BS 1 0 0	BA 0 1 0	-8 0 -10	Ċ	FG% 3PT%	15-31 2-7	48.4 28.6 0
NO. 30 0	Name D.J. Burns Jr. DJ Horne Jayden Taylor Dennis Parker, Jr.	G G	Min 17:24 34:16 29:49 17:21	FG M-A 3-8 6-13 4-12 1-3	3P M-A 0-0 3-6 0-4 0-1	FT M-A 2-2 1-2 7-8 1-2	0R 1 0 0 2	DR 3 0 5 0	тот 4 0 5 2	PF 4 1 5 1	FD 1 4 1	8 16 15 3	3 3 1 1	3 4 2 0	2 3 3 0	BS 1 0	BA 0 1 0 0	-8 0 -10 -5	Ċ	FG% 3PT% FT%	15-31 2-7 0-0	48.4 28.6 0 37.9
NO. 30 0 1 11 14	Name D.J. Burns Jr. DJ Horne Jayden Taylor Dennis Parker, Jr. Casey Morsell	G	Min 17:24 34:16 29:49 17:21 38:15	FG M-A 3-8 6-13 4-12 1-3 4-7	3P M-A 0-0 3-6 0-4 0-1 2-3	FT M-A 2-2 1-2 7-8 1-2 9-10	OR 1 0 2 3	DR 3 0 5 0 0	TOT 4 0 5 2 3	PF 4 1 5 1 3	FD 1 4 1 6	8 16 15 3 19	3 3 1 1 2	3 4 2 0 2	2 3 3 0 3	BS 1 0 0 0 1	BA 0 1 0 0 0	-8 0 -10 -5 -3	Ċ	FG% 3PT% FT% ¹ FG%	15-31 2-7 0-0 11-29	48.4 28.6 0 37.9 36.4
NO. 30 0 1	Name D.J. Burns Jr. DJ Horne Jayden Taylor Dennis Parker, Jr. Casey Morsell Mohamed Diarra	G G	Min 17:24 34:16 29:49 17:21 38:15 21:19	FG M-A 3-8 6-13 4-12 1-3 4-7 3-6	3P M-A 0-0 3-6 0-4 0-1 2-3 0-1	FT M-A 2-2 1-2 7-8 1-2 9-10 0-0	OR 1 0 2 3 3	DR 3 0 5 0 0 5 5	TOT 4 0 5 2 3 8	PF 4 1 5 1 3 5	FD 1 1 4 1 6 3	8 16 15 3 19 6	3 3 1 1 2 0	3 4 2 0 2 2	2 3 3 0 3 1	BS 1 0 0 0 1 0	BA 0 1 0 0 0 0	-8 0 -10 -5	2 ^{nc}	FG% 3PT% FT% ¹ FG% 3PT%	15-31 2-7 0-0 11-29 4-11	48.4 28.6 0 37.9 36.4 83.3
NO. 30 0 1 11 14 23 34	Name D.J. Burns Jr. DJ Horne Jayden Taylor Dennis Parker, Jr. Casey Morsell Mohamed Diarra Ben Middlebrooks	G G	Min 17:24 34:16 29:49 17:21 38:15 21:19 10:39	FG M-A 3-8 6-13 4-12 1-3 4-7 3-6 1-5	3P M-A 0-0 3-6 0-4 0-1 2-3 0-1 0-0	FT M-A 2-2 1-2 7-8 1-2 9-10 0-0 0-0	OR 1 0 2 3 3 2	DR 3 0 5 0 0 5 5 1	TOT 4 0 5 2 3 8 3	PF 4 1 5 1 3 5 3	FD 1 1 4 1 6 3 0	8 16 15 3 19 6 2	3 3 1 1 2 0 0	3 4 2 0 2 2 3	2 3 3 0 3 1	BS 1 0 0 1 0 2	BA 0 1 0 0 0 0 0	-8 0 -10 -5 -3 1 -4	2 ^{nc}	FG% 3PT% FT% ¹ FG% 3PT% FT%	15-31 2-7 0-0 11-29 4-11 20-24 26-60 6-18	48.4 28.6 0 37.9 36.4 83.3 43.3 33.3
NO. 30 0 1 11 14 23 34 12	Name D.J. Burns Jr. DJ Horne Jayden Taylor Dennis Parker, Jr. Casey Morsell Mohamed Diarra Ben Middlebrooks Michael O'Connell	G G	Min 17:24 34:16 29:49 17:21 38:15 21:19 10:39 25:35	FG M-A 3-8 6-13 4-12 1-3 4-7 3-6 1-5 3-5	3P M-A 0-0 3-6 0-4 0-1 2-3 0-1 0-0 0-2	FT N-A 2-2 1-2 7-8 1-2 9-10 0-0 0-0 0-0 0-0	OR 1 0 2 3 3 2 2 2	DR 3 0 5 0 0 5 1 1	TOT 4 0 5 2 3 8 3 3 3	PF 4 1 5 1 3 5 3 0	FD 1 1 4 1 6 3 0 0 0	8 16 15 3 19 6 2 6	3 3 1 1 2 0 5	3 4 2 0 2 2 3 1	2 3 3 0 3 1 1 1	BS 1 0 0 1 0 2 0	BA 0 1 0 0 0 0 0 0 0 0	-8 0 -10 -5 -3 1 -4 1	2 ^{nc}	FG% 3PT% FT% ¹ FG% 3PT% FT% FT%	15-31 2-7 0-0 11-29 4-11 20-24 26-60	48.49 28.69 37.99 36.49 83.39 43.39 33.39
NO. 30 0 1 11 14 23 34 12 2	Name D.J. Burns Jr. D.J Horne Jayden Taylor Dennis Parker, Jr. Casey, Morsell Mohamed Diarra Ben Middlebrooks Michael O'Connell Kam Woods	G G	Min 17:24 34:16 29:49 17:21 38:15 21:19 10:39 25:35 03:33	FG M-A 3-8 6-13 4-12 1-3 4-7 3-6 1-5 3-5 0-0	3P M-A 0-0 3-6 0-4 0-1 2-3 0-1 0-0 0-2 0-0	FT M-A 2-2 1-2 7-8 1-2 9-10 0-0 0-0 0-0 0-0 0-0 0-0	0R 1 0 2 3 3 2 2 0	DR 3 0 5 0 0 5 1 1 1 0	TOT 4 0 5 2 3 8 3 3 3 0	PF 4 1 5 1 3 5 3 0 0 0	FD 1 1 4 1 6 3 0 0 0	8 16 15 3 19 6 2 6 0	3 3 1 1 2 0 5 0	3 4 2 0 2 2 3 1 0	2 3 0 3 1 1 1 0	BS 1 0 0 1 0 2 0 0 0	BA 0 1 0 0 0 0 0 0 0 0 0 0	-8 0 -10 -5 -3 1 -4 1 -3	2 ^{nc}	FG% 3PT% FT% 3PT% FG% FT% FG% 3PT% FT%	15-31 2-7 0-0 11-29 4-11 20-24 26-60 6-18	48.4' 28.6' 0' 37.9' 36.4' 83.3' 43.3' 33.3' 83.3'
NO. 30 0 1 11 14 23 34 12 2 10	Name D.J. Burns Jr. D.J. Horne Jayden Taylor Dennis Parker, Jr. Casey Morsell Mohamed Diarra Ben Middlebrooks Michael O'Connell Kam Woods Breon Pass	G G	Min 17:24 34:16 29:49 17:21 38:15 21:19 10:39 25:35	FG M-A 3-8 6-13 4-12 1-3 4-7 3-6 1-5 3-5	3P M-A 0-0 3-6 0-4 0-1 2-3 0-1 0-0 0-2	FT N-A 2-2 1-2 7-8 1-2 9-10 0-0 0-0 0-0 0-0	0R 1 0 2 3 3 2 2 0 0 0	DR 3 0 5 0 0 5 1 1 1 0 0	TOT 4 0 5 2 3 8 3 3 0 0 0	PF 4 1 5 1 3 5 3 0	FD 1 1 4 1 6 3 0 0 0	8 16 15 3 19 6 2 6 0 3	3 3 1 1 2 0 5	3 4 2 2 2 3 1 0 0	2 3 3 0 3 1 1 1	BS 1 0 0 1 0 2 0	BA 0 1 0 0 0 0 0 0 0 0	-8 0 -10 -5 -3 1 -4 1	2 ^{nc}	FG% 3PT% FT% 3PT% FG% FT% FG% 3PT% FT%	15-31 2-7 0-0 11-29 4-11 20-24 26-60 6-18 20-24	48.4' 28.6' 0' 37.9' 36.4' 83.3' 43.3' 33.3' 83.3'
NO. 30 0 1 11 14 23 34 12 2 10 Tear	Name D.J. Burns Jr. D.J. Horne Jayden Taylor Dennis Parker, Jr. Casey Morsell Mohamed Diara Ben Middlebrooks Michael O'Connell Kam Woods Breon Pass m	G G	Min 17:24 34:16 29:49 17:21 38:15 21:19 10:39 25:35 03:33	FG M-A 3-8 6-13 4-12 1-3 4-7 3-6 1-5 3-5 0-0 1-1	3P M-A 0-0 3-6 0-4 0-1 2-3 0-1 0-0 0-2 0-0 1-1	FT M-A 2-2 1-2 7-8 1-2 9-10 0-0 0-0 0-0 0-0 0-0 0-0 0-0 0-0 0-0	0R 1 0 2 3 3 2 2 0 0 0 0	DR 3 0 5 0 0 5 1 1 0 0 4	TOT 4 0 5 2 3 8 3 3 0 0 4	PF 4 1 5 1 3 5 3 0 0 0 0 0	FD 1 1 4 1 6 3 0 0 0 0 0 0	8 16 15 3 19 6 2 6 0 3 0	3 3 1 1 2 0 5 0 0 0	3 4 2 2 2 3 1 0 0 1	2 3 0 3 1 1 1 0 0	BS 1 0 0 1 0 2 0 0 0 0 0	BA 0 1 0 0 0 0 0 0 0 0 0 0	-8 0 -10 -5 -3 1 -4 1 -3 1	2 ^{nc}	FG% 3PT% FT% 3PT% FG% FT% FG% 3PT% FT%	15-31 2-7 0-0 11-29 4-11 20-24 26-60 6-18 20-24	48.4' 28.6' 0' 37.9' 36.4' 83.3' 43.3' 33.3' 83.3'
NO. 30 0 1 11 14 23 34 12 2 10	Name D.J. Burns Jr. D.J. Horne Jayden Taylor Dennis Parker, Jr. Casey Morsell Mohamed Diara Ben Middlebrooks Michael O'Connell Kam Woods Breon Pass m	G G	Min 17:24 34:16 29:49 17:21 38:15 21:19 10:39 25:35 03:33	FG M-A 3-8 6-13 4-12 1-3 4-7 3-6 1-5 3-5 0-0	3P M-A 0-0 3-6 0-4 0-1 2-3 0-1 0-0 0-2 0-0 1-1	FT M-A 2-2 1-2 7-8 1-2 9-10 0-0 0-0 0-0 0-0 0-0 0-0 0-0 0-0 0-0	0R 1 0 2 3 3 2 2 0 0 0 0	DR 3 0 5 0 0 5 1 1 1 0 0	TOT 4 0 5 2 3 8 3 3 0 0 0	PF 4 1 5 1 3 5 3 0 0 0 0 0	FD 1 1 4 1 6 3 0 0 0	8 16 15 3 19 6 2 6 0 3	3 3 1 1 2 0 5 0	3 4 2 2 2 3 1 0 0	2 3 0 3 1 1 1 0	BS 1 0 0 1 0 2 0 0 0	BA 0 1 0 0 0 0 0 0 0 0 0 0	-8 0 -10 -5 -3 1 -4 1 -3	2 ^{nc}	FG% 3PT% FT% 3PT% FG% FT% FG% 3PT% FT%	15-31 2-7 0-0 11-29 4-11 20-24 26-60 6-18 20-24	48.4 28.6 0 37.9 36.4 83.3 43.3 33.3 83.3
NO. 30 0 1 11 14 23 34 12 2 10 Tear	Name D.J. Burns Jr. D.J. Burns Jr. Dayden Taylor Dennis Parker, Jr. Casey Morsell Mohamed Diarra Ben Middlebrooks Michael O'Connell Kam Woods Breon Pass m Is	G G	Min 17:24 34:16 29:49 17:21 38:15 21:19 10:39 25:35 03:33 01:50	FG M-A 3-8 6-13 4-12 1-3 4-7 3-6 1-5 3-5 0-0 1-1	3P M-A 0-0 3-6 0-4 0-1 2-3 0-1 0-0 0-2 0-0 1-1	FT M-A 2-2 1-2 7-8 1-2 9-10 0-0 0-0 0-0 0-0 0-0 0-0 0-0 0-0 0-0	0R 1 0 2 3 3 2 2 0 0 0 0	DR 3 0 5 0 0 5 1 1 0 0 4	TOT 4 0 5 2 3 8 3 3 0 0 4	PF 4 1 5 1 3 5 3 0 0 0 0 0	FD 1 1 4 1 6 3 0 0 0 0 0 0	8 16 15 3 19 6 2 6 0 3 0	3 3 1 1 2 0 0 5 0 0 15	3 4 2 0 2 2 3 1 0 0 1 18	2 3 3 0 3 1 1 1 0 0 0	BS 1 0 0 0 1 0 2 0 0 0 0 0 0 0 4	BA 0 1 0 0 0 0 0 0 0 0 0 0	-8 0 -10 -5 -3 1 -4 1 -3 1 -3 1	2 ^{nc}	FG% 3PT% FT% 3PT% FG% FT% FG% 3PT% FT%	15-31 2-7 0-0 11-29 4-11 20-24 26-60 6-18 20-24	48.4 28.6 0 37.9 36.4 83.3 43.3 33.3 83.3
NO. 30 0 1 11 14 23 34 12 2 10 Tear Tota	Name D.J. Burns Jr. D.J. Burns Jr. D.J. Horne Jayden Taylor Dennis Parker, Jr. Casey Morsell Mohamed Diara Ben Middlebrooks Michael O'Connell Kam Woods Breon Pass m ts VT	G G G	Min 17:24 34:16 29:49 17:21 38:15 21:19 10:39 25:35 03:33 01:50 ST	FG M-A 3-8 6-13 4-12 1-3 4-7 3-6 1-5 3-5 0-0 1-1 26-60	3P M-A 0-0 3-6 0-4 0-1 2-3 0-1 0-0 0-2 0-0 1-1 6-18	FT M-A 2-2 1-2 7-8 1-2 9-10 0-0 0-0 0-0 0-0 0-0 0-0 0-0 0-0 0-0	0R 1 0 2 3 3 2 2 0 0 0 0	DR 3 0 5 0 0 5 1 1 0 0 4	TOT 4 0 5 2 3 8 3 3 0 0 4 32	PF 4 1 5 1 3 5 3 0 0 0 0 222	FD 1 4 1 6 3 0 0 0 0 0 0 16	8 16 15 3 19 6 2 6 0 3 0 78	3 3 1 1 2 0 0 5 0 0 5 0 0 15	3 4 2 0 2 2 3 1 0 0 0 1 1 18	2 3 3 0 3 1 1 1 1 0 0 0 14 ical	BS 1 0 0 0 1 0 2 0 0 0 0 0 4 Foul	BA 0 1 0 0 0 0 0 0 0 0 0 0 0 0 0 0 1 1 s::N	-8 0 -10 -5 -3 1 -4 1 -3 1 -3 1	2 ^{nc}	FG% 3PT% FT% 3PT% FG% FT% FG% 3PT% FT%	15-31 2-7 0-0 11-29 4-11 20-24 26-60 6-18 20-24	48.4 28.6 0 37.9 36.4 83.3 43.3 33.3 83.3
NO. 30 0 1 11 14 23 34 12 2 10 Tear Tota Bigg	Name D.J. Burns Jr. D.J. Burns Jr. D.J. Horne Jayden Taylor Dennis Parker, Jr. Casey Morseli Mohamod Diarra Ben Middherooks Michael O'Connell Kam Woods Breon Pass m tais Tagest lead 14 (2 rd 2	G G G 2:21)	Min 17:24 34:16 29:49 17:21 38:15 21:19 10:39 25:35 03:33 01:50 ST	FG M-A 3-8 6-13 4-12 1-3 4-7 3-6 1-5 3-5 0-0 1-1 26-60	3P M-A 0-0 3-6 0-4 0-1 2-3 0-1 0-0 0-2 0-0 1-1 6-18	FT M-A 2-2 1-2 7-8 1-2 9-10 0-0 0-0 0-0 0-0 0-0 0-0 0-0 20-24 s from	0R 1 0 2 3 3 2 2 0 0 0 0	DR 3 0 5 0 0 5 1 1 0 0 4 19	TOT 4 0 5 2 3 8 3 3 0 0 4 32 S	PF 4 1 5 1 3 5 3 0 0 0 0 0 22 T	FD 1 4 1 6 3 0 0 0 0 0 0 16	8 16 15 3 19 6 2 6 0 3 0 78 riod	3 3 1 1 2 0 0 5 0 0 0 5 0 0 0 15 Te by F	3 4 2 0 2 2 3 1 0 0 0 1 1 18	2 3 0 3 1 1 1 1 0 0 0 14 ical	BS 1 0 0 0 1 0 0 0 0 0 0 0 0 0 0 0 0 0	BA 0 1 0 0 0 0 0 0 0 0 0 0 0 0 0 0 1 1 s::N	-8 0 -10 -5 -3 1 -4 1 -3 1 -3 1	2 ^{nc}	FG% 3PT% FT% 3PT% FG% FT% FG% 3PT% FT%	15-31 2-7 0-0 11-29 4-11 20-24 26-60 6-18 20-24	48.4' 28.6' 0' 37.9' 36.4' 83.3' 43.3' 33.3' 83.3'
NO. 30 0 1 11 14 23 34 12 2 10 Tear Tota Bigg	Name D.J. Burns Jr. D.J. Burns Jr. D.J. Horne Jayden Taylor Dennis Parker, Jr. Casey Morsell Mohamed Diara Ben Middlebrooks Michael O'Connell Kam Woods Breon Pass m ts VT	G G G 2:21)	Min 17:24 34:16 29:49 17:21 38:15 21:19 10:39 25:35 03:33 01:50 ST	FG M-A 3-8 6-13 4-12 1-3 4-7 3-6 1-5 3-5 0-0 1-1 26-60	3P M-A 0-0 3-6 0-4 0-1 2-3 0-1 0-0 0-2 0-0 1-1 6-18 Point:	FT M-A 2-2 1-2 7-8 1-2 9-10 0-0 0-0 0-0 0-0 0-0 0-0 0-0 20-24 s from	0R 1 0 2 3 3 2 2 0 0 0 0	DR 3 0 5 0 0 5 1 1 0 0 4 19 VT	TOT 4 0 5 2 3 8 3 0 0 4 32 5 2 3 2 3 2 3 3 3 3 3 3 3 3 3 3 3 3 3	PF 4 1 5 1 3 5 3 0 0 0 22 T 5	FD 1 1 1 4 1 6 3 0 0 0 0 0 0 16 Per	8 16 15 3 19 6 2 6 0 3 0 78 78	3 3 1 1 2 0 0 5 0 0 5 0 0 15 Te by F	3 4 2 2 3 1 0 0 1 1 18 echn 2nc	2 3 3 0 3 1 1 1 0 0 1 1 1 1 1 0 0 1 1 1 1 0 0 1 1 1 1 0 0 0 1 1 1 1 0 0 0 1 1 1 1 0 0 0 1 1 1 1 0 0 0 0 0 0 0 0 0 0 0 0 0	BS 1 0 0 0 1 0 0 0 0 0 0 0 0 0 0 0 0 0	BA 0 1 0 0 0 0 0 0 0 0 0 0 0 0 0 0 1 1 s::N	-8 0 -10 -5 -3 1 -4 1 -3 1 -3 1	2 ^{nc}	FG% 3PT% FT% 3PT% FG% FT% FG% 3PT% FT%	15-31 2-7 0-0 11-29 4-11 20-24 26-60 6-18 20-24	48.4' 28.6' 0' 37.9' 36.4' 83.3' 43.3' 33.3' 83.3'
NO. 30 0 1 11 14 23 34 12 2 10 Tear Tota Bigg	Name D.J. Burns Jr. D.J. Burns Jr. D.J. Horne Jayden Taylor Dennis Parker, Jr. Casey Morseli Mohamod Diarra Ben Middherooks Michael O'Connell Kam Woods Breon Pass m tais Tagest lead 14 (2 rd 2	G G G 2:21)	Min 17:24 34:16 29:49 17:21 38:15 21:19 10:39 25:35 03:33 01:50 ST 6 (1 st 17 8(2 nd 1	FG M-A 3-8 6-13 4-12 1-3 4-7 3-6 1-5 3-5 0-0 1-1 26-60	3P M-A 0-0 3-6 0-4 0-1 2-3 0-1 0-0 0-2 0-0 1-1 6-18 Point: Turno Paint	FT M-A 2-2 1-2 7-8 1-2 9-10 0-0 0-0 0-0 0-0 0-0 0-0 0-0 20-24 s from	OR 1 0 2 3 2 2 0 0 0 13	DR 3 0 5 0 5 1 1 0 0 4 19 VT 22	TOT 4 0 5 2 3 8 3 0 0 4 32 5 2 3 2 3 2 3 3 3 3 3 3 3 3 3 3 3 3 3	PF 4 1 5 1 3 5 3 0 0 0 222 T 5 2	FD 1 4 1 6 3 0 0 0 0 0 0 16	8 16 15 3 19 6 2 6 0 3 0 78 78	3 3 1 1 2 0 0 5 0 0 0 5 0 0 0 15 Te by F	3 4 2 0 2 2 3 1 0 0 1 1 8 echn	2 3 3 0 3 1 1 1 0 0 1 1 1 1 1 0 0 1 1 1 1 0 0 1 1 1 1 0 0 0 1 1 1 1 0 0 0 1 1 1 1 0 0 0 1 1 1 1 0 0 0 0 0 0 0 0 0 0 0 0 0	BS 1 0 0 0 1 0 0 0 0 0 0 0 0 0 0 0 0 0	BA 0 1 0 0 0 0 0 0 0 0 0 0 0 0 0 0 1 1 s::N	-8 0 -10 -5 -3 1 -4 1 -3 1 -3 1	2 ^{nc}	FG% 3PT% FT% 3PT% FG% FT% FG% 3PT% FT%	15-31 2-7 0-0 11-29 4-11 20-24 26-60 6-18 20-24	48.4' 28.6' 0' 37.9' 36.4' 83.3' 43.3' 33.3' 83.3'
NO. 30 0 1 11 14 23 34 12 2 10 Tear Tota Bigg Best	Name D.J. Burns Jr. D.J. Burns Jr. D.J. Horne Jayden Taylor Dennis Parker, Jr. Casey Morseli Mohamed Diarra Ben Middlebrooks Michael O'Conneli Kam Woods Breon Pass m ts VT pest lead 14 (2 rd 15 Cooring Run 8(1 rd 15	2:21) (:04)	Min 17:24 34:16 29:49 17:21 38:15 21:19 10:39 25:35 03:33 01:50 ST 6 (1 st 17 8(2 nd 1	FG M-A 3-8 6-13 4-12 1-3 4-7 3-6 1-5 3-5 0-0 1-1 26-60 26-60 37)	3P MA 0-0 3-6 0-4 0-1 2-3 0-1 0-0 0-2 0-0 1-1 6-18 Point: Turno Paint Secon	FT M-A 2-2 1-2 7-8 1-2 9-10 0-0 0-0 0-0 0-0 0-0 0-0 0-0 0-0 0-0	OR 1 0 2 3 2 2 0 0 0 13	DR 3 0 5 0 0 5 1 1 0 0 4 19 VT 22 32	TOT 4 0 5 2 3 8 3 3 0 0 4 32 32 1 2 3 1 2 3 3 1 2 3 3 3 3 3 3 3 3 3 3 3 3 3	PF 4 1 5 1 3 5 3 0 0 0 22 T 5 2 8 0 0	FD 1 1 1 4 1 6 3 0 0 0 0 0 0 16 Per	8 16 15 3 19 6 2 6 0 3 0 78 78	3 3 1 1 2 0 0 5 0 0 5 0 0 15 Te by F	3 4 2 2 3 1 0 0 1 1 18 echn 2nc	2 3 3 0 3 1 1 1 1 0 0 0 1 4 ical d Sc	BS 1 0 0 0 1 0 0 0 0 0 0 0 0 0 0 0 0 0	BA 0 1 0 0 0 0 0 0 0 0 0 0 0 0 0 0 1 1 s::N	-8 0 -10 -5 -3 1 -4 1 -3 1 -3 1	2 ^{nc}	FG% 3PT% FT% 3PT% FG% FT% FG% 3PT% FT%	15-31 2-7 0-0 11-29 4-11 20-24 26-60 6-18 20-24	48.4 28.6 0 37.9 36.4 83.3 43.3 33.3 83.3

GAME 19: BOSTON COLLEGE

NC	CAA.					Во	stor	4 Cas	sketba bileg sell Co 3-24 M	e at	Virg	ginia oksbu	Tec	h			Officia	ls: Pa	Driscoll, John C	Game Du Attend	ne: 9:05 Pl ration: 1:5 ance: 8,92 ent Hampto
losto	on College - 71		Rec	ord: 11			_	_		_	. 1	_	_					_			
	Name			FG M-A	3P	FT		bou		Fo PF		ΤР	AS	то	ST	Blo	CKS RA	+/-		ng By Pe	
		F	Min 22:40	M-A 4-4	M-A 1-1	M-A 0-0	0	DR 2	2		0	9	2			BS	ВА 0	-7	1 st FG% 3PT%	14-31	45.2%
10	Prince Aligbe	F		4-4 7-10	1-1	0-0		-	2	0	~	-	- 1	0	0	0	~		3PT% FT%	3-9 2-3	33.3% 66.7%
12 21	Quinten Post Devin McGlockton	F	27:19 34:56	7-10 9-13	1-2	0-1	1	6	10	3	2	15 19	0	4	3	2	1	3			
21		G	22:19	0-1	0-1	2-2	0	5	1	0	1	2	2	2		0	0	-4	2 nd FG%	16-29	55.2%
	Chas Kelley III	G	36:01	3-8	0-1	0-0		2		-		2	2		0		~		3PT%	3-9	33.3%
3 15	Jaeden Zackery Claudell Harris Jr.	G	25:29	5-16	3-9	1-2	2	4	4	3	3	14	2	3	1	0	1	-1	FT%	3-6	50%
45	Mason Madsen		13:05	0-2	0-1	0-0	0	4	4	0	2	0	2	2	0	0	2	-5	GM FG%	30-60	50.0%
45		_	10:21	2-3	0-1	2-3	2	0	2	2	2	~	1	~	-		~	~	3PT%	6-18	33.3%
2	Armani Mighty Donald Hand Jr.			2-3			_	0	2	-	2	6		1	1	0	0	-3	FT%	5-9	55.6%
13			07:50	0-3	0-2	0-0	0	1		1	1	0	0	0	0	0	0	-2	Dead	Ball Rebo	unds: 3, 0
Tear		_					3	0	3			0		0	-	-		-			
Fota	lis			30-60	6-18	5-9	13	22	35	13	14	71	14	15	7	2	4	-5			
	nia Tech - 76		Ber	ord: 12	-7 (4-4)								Т	echn	ical	Foul	s::N(DNE			
irgi																			Shooti		
irgir				FG	3P	FT	R	ebo	unds	F	ouls	-		-	ст	Blo	cks			пд ву Ре	riod
	. Name		Min		3P M-A	FT M-A	1.11		unds	1.5	DUIS FD	тр	AS	то	ѕт	Blc BS	BA	+/-	1 st FG%	17-28	60.7%
	. Name Robbie Beran	F		FG			1.11	R DF		1.5	FD	ТР 9	AS 2	то 1	ST	-		+/- 3			
٩O.			Min	FG M-A	M-A	M-A	0	R DF	1 101	PI	FD 1		-	TO 1	ST 1 2	BS	BA		1 st FG%	17-28	60.7%
NO. 31	Robbie Beran	C	Min 34:28	FG M-A 3-5	M-A 1-2	M-A 2-2	01	1 DF	тот 2	91 3	FD 1	9	2	TO 1 1 2	1	BS 0	ва 0	3	1 st FG% 3PT%	17-28 6-12	60.7% 50.0%
NO . 31	Robbie Beran Lynn Kidd	C	Min 34:28 24:59	FG M-A 3-5 4-9	M-A 1-2 0-0	M-A 2-2 2-2	01 1 0	1 5 3	2 5	91 3 2	FD 1 2 5	9 10	2 0	1	1 2	вs 0 1	ва 0 0	3 1	1 st FG% 3PT% FT%	17-28 6-12 4-4	60.7% 50.0% 100%
NO. 31 15 0	Robbie Beran Lynn Kidd Hunter Cattoor	G	Min 34:28 24:59 35:32	FG M-A 3-5 4-9 4-6	M-A 1-2 0-0 3-5	M-A 2-2 2-2 6-6	01 01 0 0	1 5 3	2 5 3	91 3 2 1	FD 1 2 5	9 10 17	2 0 3	1 1 2	1 2	BS 0 1	BA 0 0	3 1 1	1 st FG% 3PT% FT% 2 nd FG%	17-28 6-12 4-4 9-25	60.7% 50.0% 100% 36.0%
NO . 31 15 0 2	Robbie Beran Lynn Kidd Hunter Cattoor MJ Collins	G	Min 34:28 24:59 35:32 33:10	FG M-A 3-5 4-9 4-6 5-12	M-A 1-2 0-0 3-5 1-6	M-A 2-2 2-2 6-6 0-0	01 01 0 0 0	1 DF	2 5 3 1	PI 3 2 1 0	FD 1 2 5 1	9 10 17 11	2 0 3 3	1 1 2 1	1 2	BS 0 1 1 0	BA 0 0 0	3 1 1 6	1 st FG% 3PT% FT% 2 nd FG% 3PT%	17-28 6-12 4-4 9-25 2-10	60.7% 50.0% 100% 36.0% 20.0%

 20:08
 2-4
 1-2
 0-0
 0
 0
 1
 0
 5
 3
 0
 0
 0
 1
 6
 3PT%
 5:2
 3:6%

 20:08
 2:4
 1-2
 0
 0
 0
 0
 0
 1
 0
 0
 FT%
 1:4
 16
 10:0%
 Dead Ball Rebounds 0.1

 26:53
 8:22
 16:16
 5
 17
 22
 14
 13
 76
 16
 11
 8
 4
 2
 1.5
 Dead Ball Rebounds 0.1

	Eagles	Hokies							
Biggest lead		in the second	Points from	Eagles	Hokies	Period b	/ Per	iod Se	coring
	- ()	13 (1 st 3:25)	Turnovers	10	19		1st	2nd	TOT
Best Scoring Run	5(1st 17:30)	8(1st 3:25)	Paint	44	28				-
Lead Changes		2	Second Chance	11	4	Eagles	33	38	71
Times Tied	:	3	Fast Breaks	4	6	Hokies	44	32	76
Time with Lead	01:53	35:37	Bench	20	13	nokies	44	32	76
							_		

GAME 20: GEORGIA TECH

NCAA					Ge	org 27/24	l Bask ia Te Casse 2023-2	ch a	at Vin	gin i Blacks	ia T	ech		Offi	icials	: Bill Co	winator	I Jr., Clarence A		ration: 2 ance: 8,9
eorgia Tech - 67		Re	cord: 9	-11 (2-7)																
		1	FG	3P	FT	Rel	ooun	ds	Foul	s	Т				Blo	cks		Shooti	ng By Pe	riod
NO. Name		Min	M-A	M-A	M-A	OR	DR T	от	PF F	Т	Pľ	AS .	то	ST	BS	BA	+/-	1 st FG%	10-34	29.49
11 Baye Ndongo	F	28:39	7-13	0-0	2-5	5	4	9	2 4	1	6	0	1	0	2	0	-13	3PT%	5-13	38.5
23 Ibrahima Sack	ko F	06:38	0-0	0-0	0-0	0	0	0	0 0) (0	0	0	0	0	-10	FT%	3-5	60
2 Naithan Georg	ge G	32:13	3-10	1-2	0-0	2	0	2	1 1	1	7	8	1	0	0	0	-10	2 nd FG%	15-32	46.9
13 Miles Kelly	G	26:10	4-9	1-3	2-2	0	3	3	2 4	1	1	1	0	1	1	0	-13	3PT%	3-9	33.3
14 Kowacie Reev	ves Jr. G	25:13	2-10	2-6	0-0	0	0	0	0 1	6	5	1	1	0	0	1	-25	FT%	6-9	66.7
1 Kyle Sturdivar	nt	17:48	3-10	1-4	2-2	1	2	3	2	9		3	1	1	0	0	-13	GM FG%	25-66	37.9
3 Dallan "Deebo	" Coleman	10:52	1-4	1-3	0-0	0	4	4	2 1	3	3	0	0	0	0	1	-3	3PT%	8-22	36.4
5 Tafara Gapare	9	11:05	0-2	0-1	0-0	0	0	0	0 1	0		0	0	0	0	0	-14	FT%	9-14	64.3
12 Tyzhaun Clau	ide	23:33	3-3	0-0	2-3	3	0	3	4 3	8 8	3	0	1	0	2	0	-7	Dead	Ball Rebo	unds: 3
24 Amaree Abrar	n	06:46	0-1	0-0	1-2	0	0	0	0 1	1		0	0	0	0	0	-14			
4 Carter Murphy	/	11:03	2-4	2-3	0-0	0	1	1	3 () 6	5	1	0	0	0	1	2			
Team						2	4	6		()		0							
Totals			25-66	8-22	9-14	13	18 :	31	16 1	76	7	14	5	2	5	3	-24			
NO. Name		Min	M-A	M-A	M-A		ebou 7 DR	тот		FD	TP	AS	то	ST	BS	OCKS BA	+/-	1 st FG%	ng By Pe 17-33	51.5
31 Robbie Beran	F	26:27	4-7	1-3	5-6	1	8	9	3	3	14	2	1	0	0	0	20	3PT%	5-14	35.7
15 Lynn Kidd	C	15:32	7-9	0-0	4-4	3	1	4	4		18	1	1	0	0	1	4	FT%	5-5	
0 Hunter Cattoo	r G	38:07	4-7	3-6	0-1	0														100
2 MJ Collins	G	33:39					4	4	3	3	11	5	1	1	0	0	21	2 nd FG%	15-25	
3 Sean Pedulla	G		3-9	1-4	0-0	0		4	3	3 0	11 7	5 4	1	1	0			2 nd FG%	15-25	60.0
 Sean reduila 	G		3-9 3-8	1-4 3-6	0-0		3			~				1 °		0	21			60.0 53.8
3 Sean Pedulla 34 Mylyjael Potea	-					0	3	3	1	0 3	7	4	2	1	0	0	21 20	2 nd FG% 3PT%	15-25 7-13	60.0 53.8 83.3
• ••••••	-	35:25	3-8	3-6	0-0	0	3 2 5	3	1	0 3 3	7 9	4 5	2	1	0	0 1 0	21 20 18	2 nd FG% 3PT% FT%	15-25 7-13 10-12	60.0 53.8 83.3 55.2
34 Mylyjael Potea	at	35:25 23:17	3-8 6-9	3-6 0-0	0-0	001	3 2 5 2	3 2 6	1 1 2	0 3 3	7 9 18	4 5 1	2 1 1	1 0 0	0 0 2	0 1 0 3	21 20 18 15	2 nd FG% 3PT% FT% GM FG%	15-25 7-13 10-12 32-58	60.0 53.8 83.3 55.2 44.4
34 Mylyjael Potes 23 Tyler Nickel	at nsteiner	35:25 23:17 22:07	3-8 6-9 4-7	3-6 0-0 3-6	0-0 6-6 0-0	0011	3 2 5 2 0	3 2 6 3	1 1 2 2	0 3 3 0	7 9 18 11	4 5 1 3	2 1 1 0	1 0 0 0 0	0 0 2 1	0 1 0 3 0	21 20 18 15 6 3 3	2 nd FG% 3PT% FT% GM FG% 3PT% FT%	15-25 7-13 10-12 32-58 12-27	60.0 53.8 83.3 55.2 44.4 88.2
34 Mylyjael Potes23 Tyler Nickel10 Brandon Rech	at nsteiner	35:25 23:17 22:07 01:32	3-8 6-9 4-7 0-1	3-6 0-0 3-6 0-1	0-0 6-6 0-0 0-0	0 0 1 1 0	3 2 5 2 0	3 2 6 3 0	1 1 2 2 0	0 3 3 0 0	7 9 18 11 0 0	4 5 1 3 0	2 1 1 0 0	1 0 0 0 0 0 0 0	0 0 2 1 0 0 0	0 1 0 3 0 0	21 20 18 15 6 3 3 5	2 nd FG% 3PT% FT% GM FG% 3PT% FT%	15-25 7-13 10-12 32-58 12-27 15-17	60.0 53.8 83.3 55.2 44.4 88.2
34 Mylyjael Potes23 Tyler Nickel10 Brandon Rech13 Jaydon Young	at nsteiner 9 er	35:25 23:17 22:07 01:32 01:32	3-8 6-9 4-7 0-1 0-0	3-6 0-0 3-6 0-1 0-0	0-0 6-6 0-0 0-0 0-0	0 0 1 1 0 0	3 2 5 2 0 1	3 2 6 3 0	1 1 2 2 0 1	0 3 3 0 0 0	7 9 18 11 0 0 0 3	4 5 1 3 0 1	2 1 1 0 0 0 0 0 0	1 0 0 0 0	0 0 2 1 0 0	0 1 0 3 0 0 0	21 20 18 15 6 3 3	2 nd FG% 3PT% FT% GM FG% 3PT% FT%	15-25 7-13 10-12 32-58 12-27 15-17	60.0 53.8 83.3 55.2 44.4 88.2
 34 Mylyjael Potea 23 Tyler Nickel 10 Brandon Rech 13 Jaydon Young 5 Patrick Wessl 	at nsteiner 9 er	35:25 23:17 22:07 01:32 01:32 01:11	3-8 6-9 4-7 0-1 0-0 0-0	3-6 0-0 3-6 0-1 0-0 0-0	0-0 6-6 0-0 0-0 0-0 0-0	0 0 1 1 0 0 0	3 2 5 2 0 1 0 1	3 2 6 3 0 1 0	1 1 2 2 0 1 0	0 3 3 0 0 0 0	7 9 18 11 0 0	4 5 1 3 0 1 0	2 1 1 0 0 0 0	1 0 0 0 0 0 0 0	0 0 2 1 0 0 0	0 1 3 0 0 0 0	21 20 18 15 6 3 3 5	2 nd FG% 3PT% FT% GM FG% 3PT% FT%	15-25 7-13 10-12 32-58 12-27 15-17	60.0 53.8 83.3 55.2 44.4 88.2
34 Mylyjael Potea 23 Tyler Nickel 10 Brandon Rech 13 Jaydon Young 5 Patrick Wessl 11 John Camden Team	at nsteiner 9 er	35:25 23:17 22:07 01:32 01:32 01:11	3-8 6-9 4-7 0-1 0-0 0-0	3-6 0-0 3-6 0-1 0-0 0-0	0-0 6-6 0-0 0-0 0-0 0-0	0 0 1 1 0 0 0 0 0 0	3 2 5 2 0 1 0 1 2	3 2 6 3 0 1 0 1	1 1 2 2 0 1 0	0 3 3 0 0 0 0 0	7 9 18 11 0 0 0 3	4 5 1 3 0 1 0	2 1 1 0 0 0 0 0 0	1 0 0 0 0 0 0 0	0 0 2 1 0 0 0	0 1 3 0 0 0 0	21 20 18 15 6 3 3 5	2 nd FG% 3PT% FT% GM FG% 3PT% FT%	15-25 7-13 10-12 32-58 12-27 15-17	60.0 53.8 83.3 55.2 44.4 88.2
34 Mylyjael Potea 23 Tyler Nickel 10 Brandon Rech 13 Jaydon Young 5 Patrick Wessl 11 John Camden Team	at nsteiner 9 er	35:25 23:17 22:07 01:32 01:32 01:11	3-8 6-9 4-7 0-1 0-0 0-0 1-1	3-6 0-0 3-6 0-1 0-0 0-0 1-1	0-0 6-6 0-0 0-0 0-0 0-0 0-0 0-0	0 0 1 1 0 0 0 0 0 0	3 2 5 2 0 1 0 1 2	3 2 6 3 0 1 0 1 4	1 2 2 0 1 0 0	0 3 3 0 0 0 0 0	7 9 18 11 0 0 0 3 0	4 5 1 3 0 1 0 1 23	2 1 1 0 0 0 0 0 0 0 7	1 0 0 0 0 0 0 0 0 2	0 0 2 1 0 0 0 0 0 3	0 1 0 3 0 0 0 0 0 0 0	21 20 18 15 6 3 3 5 5 5 24	2 nd FG% 3PT% FT% GM FG% 3PT% FT%	15-25 7-13 10-12 32-58 12-27 15-17	60.0 53.8 83.3 55.2 44.4 88.2
34 Mylyjael Potea 23 Tyler Nickel 10 Brandon Rech 13 Jaydon Young 5 Patrick Wessl 11 John Camden Team	at nsteiner 9 er	35:25 23:17 22:07 01:32 01:32 01:11	3-8 6-9 4-7 0-1 0-0 0-0 1-1 32-58	3-6 0-0 3-6 0-1 0-0 1-1 12-27	0-0 6-6 0-0 0-0 0-0 0-0 0-0 15-17	0 0 1 1 0 0 0 0 0 0	3 2 5 2 0 1 0 1 2 29	3 2 6 3 0 1 0 1 4 37	1 1 2 0 1 0 0 1 1 7	0 3 3 0 0 0 0 0 0	7 9 18 11 0 0 3 0 91	4 5 1 3 0 1 0 1 23 Te	2 1 0 0 0 0 0 7 chn	1 0 0 0 0 0 0 0 0 0 2 ical	0 0 2 1 0 0 0 0 0 0 7 0	0 1 0 0 0 0 0 0 5	21 20 18 15 6 3 3 5 5 5 24	2 nd FG% 3PT% FT% GM FG% 3PT% FT%	15-25 7-13 10-12 32-58 12-27 15-17	60.0 53.8 83.3 55.2 44.4 88.2
 34 Mylyjael Potea 23 Tyler Nickel 10 Brandon Rech 13 Jaydon Young 5 Patrick Wessi 11 John Camden 	at Insteiner Der GT	35:25 23:17 22:07 01:32 01:32 01:11 01:11 01:11	3-8 6-9 4-7 0-1 0-0 0-0 1-1 32-58	3-6 0-0 3-6 0-1 0-0 0-0 1-1 12-27 Points	0-0 6-6 0-0 0-0 0-0 0-0 0-0 15-1	0 0 1 1 0 0 0 0 0 0	3 2 5 2 0 1 0 1 2 29 GT	3 2 6 3 0 1 0 1 1 4 37	1 2 2 0 1 0 0 0 17	0 3 3 0 0 0 0 0 0	7 9 18 11 0 0 3 0 91	4 5 1 3 0 1 0 1 23 Te	2 1 1 0 0 0 0 0 0 7 7 chn	1 0 0 0 0 0 0 0 0 0 0 0 0 0 0 0 0 0 0 0	0 0 2 1 0 0 0 0 0 0 0 7 0 0 0 0 7 8 7 8 7 8	0 1 0 0 0 0 0 0 5 1 1 5 ::N	21 20 18 15 6 3 3 5 5 5 24	2 nd FG% 3PT% FT% GM FG% 3PT% FT%	15-25 7-13 10-12 32-58 12-27 15-17	60.0 53.8 83.3 55.2 44.4 88.2
34 Mylyjael Poter 23 Tyler Nickel 10 Brandon Rech 13 Jaydon Young 5 Patrick Wessl 11 John Camden Team Totals Biggest lead	at steiner er 3 (1 st 17:36) (35:25 23:17 22:07 01:32 01:32 01:11 01:11 Hokie 24 (2 nd)	3-8 6-9 4-7 0-1 0-0 1-1 32-58 95 0:27)	3-6 0-0 3-6 0-1 0-0 0-0 1-1 12-27 Points Turno	0-0 6-6 0-0 0-0 0-0 0-0 0-0 15-1	0 0 1 1 0 0 0 0 0 0	3 2 5 2 0 1 0 1 2 29 GT	3 2 6 3 0 1 0 1 4 37 Ho	1 2 2 0 1 0 0 1 0 0 1 7 17	0 3 3 0 0 0 0 0 0	7 9 18 11 0 0 3 0 91	4 5 1 3 0 1 0 1 23 Te	2 1 0 0 0 0 0 7 chn	1 0 0 0 0 0 0 0 0 0 2 ical	0 0 2 1 0 0 0 0 0 0 0 7 0 0 0 0 7 8 7 8 7 8	0 1 0 0 0 0 0 0 5	21 20 18 15 6 3 3 5 5 5 24	2 nd FG% 3PT% FT% GM FG% 3PT% FT%	15-25 7-13 10-12 32-58 12-27 15-17	60.0 53.8 83.3 55.2 44.4 88.2
34 Mylyjael Potea 23 Tyler Nickel 10 Brandon Rech 13 Jaydon Young 5 Patrick Wessi 11 John Camden Team Totals Biggest lead Best Scoring Run	at steiner er 3 (1 st 17:36) (35:25 23:17 22:07 01:32 01:32 01:11 01:11 Hokie 24 (2 nd)	3-8 6-9 4-7 0-1 0-0 1-1 32-58 95 0:27)	3-6 0-0 3-6 0-1 0-0 1-1 12-27 Points Turno Paint	0-0 6-6 0-0 0-0 0-0 0-0 0-0 15-13	0 0 1 1 0 0 0 0 0 0 0 0 0 0 7 8	3 2 5 2 0 1 1 0 1 2 29 GT 10 30	3 2 6 3 0 1 0 1 1 4 37 Ho	1 1 2 2 0 1 0 0 1 0 0 0 1 7 kies 4 36	0 3 3 0 0 0 0 0 0	7 9 18 11 0 0 3 0 91	4 5 1 3 0 1 0 1 23 Te	2 1 1 0 0 0 0 0 0 7 7 chn	1 0 0 0 0 0 0 0 0 0 0 0 0 0 0 0 0 0 0 0	0 0 2 1 0 0 0 0 0 5 0 0 0 0 0 0 0 0 0 0 0 0 0	0 1 0 0 0 0 0 0 5 1 1 5 ::N	21 20 18 15 6 3 3 5 5 5 24	2 nd FG% 3PT% FT% GM FG% 3PT% FT%	15-25 7-13 10-12 32-58 12-27 15-17	60.0 53.8 83.3 55.2 44.4 88.2
34 Mylyjael Poter 23 Tyler Nickel 10 Brandon Rech 13 Jaydon Young 5 Patrick Wessl 11 John Camden Team Totals Biggest lead	at steiner er 3 (1 st 17:36) (35:25 23:17 22:07 01:32 01:32 01:11 01:11 01:11 Hokie 24 (2 nd (11(2 nd 4	3-8 6-9 4-7 0-1 0-0 1-1 32-58 95 0:27)	3-6 0-0 3-6 0-1 0-0 0-0 1-1 12-27 Points Turno	0-0 6-6 0-0 0-0 0-0 0-0 0-0 0-0 15-17	0 0 1 1 0 0 0 0 0 0 0 0 0 0 7 8	3 2 5 2 0 1 0 1 2 29 GT	3 2 6 3 0 1 0 1 4 37 Ho	1 2 2 0 1 0 0 1 0 0 1 7 17	0 3 3 0 0 0 0 0 0	7 9 18 11 0 0 3 0 91	4 5 1 3 0 1 0 1 23 Te	2 1 1 0 0 0 0 0 7 chn Per 1st	1 0 0 0 0 0 0 0 0 0 0 0 0 0 0 0 0 0 0 0	0 0 2 1 0 0 0 0 0 5 0 0 0 0 0 0 0 0 0 0 0 0 0	0 1 0 3 0 0 0 0 0 0 5 5 s::N	21 20 18 15 6 3 3 5 5 5 24	2 nd FG% 3PT% FT% GM FG% 3PT% FT%	15-25 7-13 10-12 32-58 12-27 15-17	100 60.0 53.8 83.3 55.2 44.4 88.2 unds: 1

Team Totals

GAME 22: MIAMI

GAME 21: DUKE

NC	ад						D	uke 4 Case	sketba at Vi sell Col I-24 Me	rgin	ia Blac	Fech ksbur	1								Game Du Attend	me: 7:01 PM iration: 1:52 lance: 8,925
Duke	- 77		Re	cord: 16	-4 (7-2)												Om	ciais: I	ed va	sentne, Let	Cassell,	Doug Shows
				FG	3P	FT	Re	bou	nds	Fou	ıls	тр	AS	то	ST	Blo	ocks	+/-	Г	Shootin	ng By Pe	eriod
NO.	Name		Min	M-A	M-A	M-A	OR	DR	тот	PF	FD	11	Å,	10	31	BS	BA		1 ⁵	t FG%	15-29	51.7%
25	Mark Mitchell	F		4-6	0-0	0-0	2	6	8	2	1	8	1	6	0	2	1	7		3PT%	5-9	55.6%
30	Kyle Filipowski	С	30:38	6-9	0-1	2-5	1	7	8	4	4	14	2	3	1	0	0	3		FT%	0-0	0%
0	Jared McCain	G	38:28	3-10	1-6	2-2	1	9	10	2	1	9	3	0	0	0	1	7	2 ⁿ	d FG%	16-27	59.3%
1	Caleb Foster	G		3-6	2-2	0-0	0	0	0	2	1	8	2	1	0	0	0	3		3PT%	4-8	50.0%
5	Tyrese Proctor	G		5-8	2-3	0-0	0	3	3	1	0	12	5	2	0	0	0	8		FT%	6-10	60%
3	Jeremy Roach		29:05	5-11	4-5	2-2	0	0	0	3	1	16	4	2	0	0	1	12	GI	M FG%	31-56	55.4%
15	Ryan Young		14:30	5-6	0-0	0-1	3	2	5	4	2	10	2	0	0	1	0	9		3PT%	9-17	52.9%
13	Sean Stewart		03:45	0-0	0-0	0-0	1	0	1	0	0	0	0	0	0	0	0	1		FT%	6-10	60.0%
Tear	n						2	1	3			0		0						Dead	Ball Rebo	ounds: 3, 2
Tota	lls			31-56	9-17	6-10	10	28	38	18	10	77	19	14	1	3	3	10				
	nia Tech - 67			FG	3P	FT	-	bou		Fou	-	ΤР	AS	то	ST	Blo		+/-			ng By Pe	
	Name		Min	M-A	M-A	M-A		DR		PF	FD			-		BS	BA	•••	1 ⁵	t FG%	11-26	42.3%
31	Robbie Beran	F	31:34	3-7	1-5	0-0	0															
15	Lynn Kidd	C						2	2	3	1	7	3	0	1	1	1	-8		3PT%	3-11	27.3%
2			22:50	5-9	0-0	2-2	0	4	4	2	2	12	1	0	0	1	0	1		FT%	4-4	27.3% 100%
	Hunter Cattoor	G	39:28	5-8	2-4	2-2 3-3	0 0	4 0	4 0	2	2 4	12 15	1 0	0	0 1	1 0	0	1	2 ⁿ	FT% d FG%	4-4 15-32	27.3% 100% 46.9%
-	MJ Collins	G	39:28 33:57	5-8 7-13	2-4 3-6	2-2 3-3 0-0	0 0	4 0 2	4 0 2	2 1 0	2 4 1	12 15 17	1 0 3	0 0 1	0 1 0	1 0 1	0 0 0	1 -11 -3	2 ⁿ	FT% d FG% 3PT%	4-4 15-32 3-11	27.3% 100% 46.9% 27.3%
3	MJ Collins Sean Pedulla	G	39:28 33:57 38:28	5-8 7-13 4-15	2-4 3-6 0-6	2-2 3-3 0-0 4-5	0 0 0	4 0 2 3	4 0 2 3	2 1 0 2	2 4 1 7	12 15 17 12	1 0 3 6	0 0 1 1	0 1 0 1	1 0 1	0 0 0	1 -11 -3 -10		FT% d FG% 3PT% FT%	4-4 15-32 3-11 5-8	27.3% 100% 46.9% 27.3% 62.5%
3 23	MJ Collins Sean Pedulla Tyler Nickel	G	39:28 33:57 38:28 16:33	5-8 7-13 4-15 0-1	2-4 3-6 0-6 0-1	2-2 3-3 0-0 4-5 0-0	0 0 0 0 0 0 0	4 0 2 3 2	4 0 2 3 2	2 1 0 2 0	2 4 1 7 0	12 15 17 12 0	1 0 3 6 1	0 0 1 1 0	0 1 0 1	1 0 1 0	0 0 0 0 0 0	1 -11 -3 -10 -8		FT% d FG% 3PT% FT% M FG%	4-4 15-32 3-11 5-8 26-58	27.3% 100% 46.9% 27.3% 62.5% 44.8%
3 23 34	MJ Collins Sean Pedulla Tyler Nickel Mylyjael Poteat	G	39:28 33:57 38:28	5-8 7-13 4-15	2-4 3-6 0-6	2-2 3-3 0-0 4-5	0 0 0	4 0 2 3 2 3	4 0 2 3	2 1 0 2	2 4 1 7	12 15 17 12 0 4	1 0 3 6	0 0 1 1 0 2	0 1 0 1	1 0 1	0 0 0	1 -11 -3 -10		FT% d FG% 3PT% FT% M FG% 3PT%	4-4 15-32 3-11 5-8	27.3% 100% 46.9% 27.3% 62.5% 44.8% 27.3%
3 23 34 Tean	MJ Collins Sean Pedulla Tyler Nickel Mylyjael Poteat	G	39:28 33:57 38:28 16:33	5-8 7-13 4-15 0-1 2-5	2-4 3-6 0-6 0-1 0-0	2-2 3-3 0-0 4-5 0-0 0-2	0 0 0 0 0 0 0	4 0 2 3 2 3 0	4 0 2 3 2 6	2 1 0 2 0 2	2 4 1 7 0 3	12 15 17 12 0 4 0	1 0 3 6 1 1	0 0 1 1 0	0 1 0 1	1 0 1 0 0	0 0 0 0 0 2	1 -11 -3 -10 -8 -11		FT% d FG% 3PT% FT% M FG% 3PT% FT%	4-4 15-32 3-11 5-8 26-58 6-22 9-12	27.3% 100% 46.9% 27.3% 62.5% 44.8%
3 23 34	MJ Collins Sean Pedulla Tyler Nickel Mylyjael Poteat	G	39:28 33:57 38:28 16:33	5-8 7-13 4-15 0-1	2-4 3-6 0-6 0-1	2-2 3-3 0-0 4-5 0-0 0-2	0 0 0 0 0 3	4 0 2 3 2 3	4 0 2 3 2 6	2 1 0 2 0	2 4 1 7 0 3	12 15 17 12 0 4	1 0 3 6 1 1 1	0 0 1 1 0 2 0 4	0 1 1 1 0 4	1 0 0 0 3	0 0 0 0 2 3	1 -11 -3 -10 -8 -11		FT% d FG% 3PT% FT% M FG% 3PT% FT%	4-4 15-32 3-11 5-8 26-58 6-22 9-12	27.3% 100% 46.9% 27.3% 62.5% 44.8% 27.3% 75.0%
3 23 34 Tean	MJ Collins Sean Pedulla Tyler Nickel Mylyjael Poteat n Is	G G	39:28 33:57 38:28 16:33 17:10	5-8 7-13 4-15 0-1 2-5 26-58	2-4 3-6 0-6 0-1 0-0	2-2 3-3 0-0 4-5 0-0 0-2	0 0 0 0 0 3	4 0 2 3 2 3 0 16	4 0 2 3 2 6 1 20	2 1 0 2 0 2	2 4 1 7 0 3	12 15 17 12 0 4 0	1 0 3 6 1 1 1	0 0 1 1 0 2 0 4	0 1 1 1 0 4	1 0 0 0 3	0 0 0 0 2 3	1 -11 -3 -10 -8 -11		FT% d FG% 3PT% FT% M FG% 3PT% FT%	4-4 15-32 3-11 5-8 26-58 6-22 9-12	27.3% 100% 46.9% 27.3% 62.5% 44.8% 27.3% 75.0%
3 23 34 Tean Tota	MJ Collins Sean Pedulla Tyler Nickel Mylyjael Poteat m Is	G G Devils	39:28 33:57 38:28 16:33 17:10 Hokie	5-8 7-13 4-15 0-1 2-5 26-58	2-4 3-6 0-6 0-1 0-0	2-2 3-3 0-0 4-5 0-0 0-2 9-12	0 0 0 0 0 3 1	4 0 2 3 2 3 0 16	4 2 3 2 6 1 20	2 1 0 2 0 2	2 4 1 7 0 3	12 15 17 12 0 4 0 67	1 0 3 6 1 1 1 15	0 0 1 1 0 2 0 4	0 1 1 1 0 4	1 0 0 0 3	0 0 0 2 3	1 -11 -3 -10 -8 -11 -10 ONE		FT% d FG% 3PT% FT% M FG% 3PT% FT%	4-4 15-32 3-11 5-8 26-58 6-22 9-12	27.3% 100% 46.9% 27.3% 62.5% 44.8% 27.3% 75.0%
3 23 34 Tean Tota Bigg	MJ Collins Sean Pedulla Tyler Nickel Mylyjael Poteat n Is gest lead 14	G G G J Uevils	39:28 33:57 38:28 16:33 17:10 Hokie 5 (1 st 15	5-8 7-13 4-15 0-1 2-5 26-58 26-58	2-4 3-6 0-6 0-1 0-0 6-22 Points	2-2 3-3 0-0 4-5 0-0 0-2 9-12	0 0 0 0 0 3 1	4 2 3 2 3 0 16	4 2 3 2 6 1 20 vils F	2 1 2 0 2 10	2 4 1 7 0 3	12 15 17 12 0 4 0 67	1 0 3 6 1 1 1 15	0 0 1 1 0 2 0 4	0 1 1 1 0 4 ical	1 0 0 0 3 Foul	0 0 0 2 3	1 -11 -3 -10 -8 -11 -10 ONE		FT% d FG% 3PT% FT% M FG% 3PT% FT%	4-4 15-32 3-11 5-8 26-58 6-22 9-12	27.3% 100% 46.9% 27.3% 62.5% 44.8% 27.3% 75.0%
3 23 34 Tean Tota Bigg Best	MJ Collins Sean Pedulla Tyler Nickel Mylyjael Poteat n sis sest lead 14 t Scoring Run 12	G G G 4 (2 nd 1:21) 2(1 st 9:42)	39:28 33:57 38:28 16:33 17:10 Hokie	5-8 7-13 4-15 0-1 2-5 26-58 26-58 5 :17) 58)	2-4 3-6 0-6 0-1 0-0 6-22 Points Turno Paint	2-2 3-3 0-0 4-5 0-0 0-2 9-12 9-12	0 0 0 0 0 3 1 4	4 0 2 3 2 3 0 16 7 4	4 0 2 3 2 6 1 20 vils F 7 2	2 1 0 2 0 2 10 10	2 4 1 7 0 3	12 15 17 12 0 4 0 67	1 0 3 6 1 1 15 15 iod b	0 0 1 1 0 2 0 4 echn y Pe	0 1 1 1 0 4 iical erioo	1 0 0 0 3 Foul	0 0 0 2 3 Is::N	1 -11 -3 -10 -8 -11 -10 ONE		FT% d FG% 3PT% FT% M FG% 3PT% FT%	4-4 15-32 3-11 5-8 26-58 6-22 9-12	27.3% 100% 46.9% 27.3% 62.5% 44.8% 27.3% 75.0%
3 23 34 Tean Tota Bigg Best	MJ Collins Sean Pedulla Tyler Nickel Mylyjael Poteat n Is sest lead 14 t Scoring Run 12 d Changes	G G G 4 (2 nd 1:21) (2(1 st 9:42) 1	39:28 33:57 38:28 16:33 17:10 Hokie 5 (1 st 15	5-8 7-13 4-15 0-1 2-5 26-58 55 55 55 55 55 55 55 55 55 55 55 55 5	2-4 3-6 0-6 0-1 0-0 6-22 Points Turno Paint Secon	2-2 3-3 0-0 4-5 0-0 0-2 9-12 9-12 s from vers	0 0 0 0 0 3 1 4	4 0 2 3 2 3 0 16 7 7 4 4	4 0 2 3 2 6 1 20 vils F 7 2 5	2 1 0 2 0 2 10 10 11 36 8	2 4 1 7 0 3	12 15 17 12 0 4 0 67	1 0 3 6 1 1 1 15	0 0 1 1 0 2 0 4 echn	0 1 1 1 0 4 iical erioo	1 0 0 0 3 Foul	0 0 0 2 3 Is::N	1 -11 -3 -10 -8 -11 -10 ONE		FT% d FG% 3PT% FT% M FG% 3PT% FT%	4-4 15-32 3-11 5-8 26-58 6-22 9-12	27.3% 100% 46.9% 27.3% 62.5% 44.8% 27.3% 75.0%
3 23 34 Tean Tota Bigg Best Lead	MJ Collins Sean Pedulla Tyler Nickel Mylyjael Poteat n sis sest lead 14 t Scoring Run 12	G G G 4 (2 nd 1:21) 2(1 st 9:42)	39:28 33:57 38:28 16:33 17:10 Hokie 5 (1 st 15	5-8 7-13 4-15 0-1 2-5 26-58 26 -58 5 :17)	2-4 3-6 0-6 0-1 0-0 6-22 Points Turno Paint	2-2 3-3 0-0 4-5 0-0 0-2 9-12 9-12 s from vers	0 0 0 0 0 3 1 4	4 0 2 3 2 3 0 16 7 4	4 0 2 3 2 6 1 20 vils F 7 2 5 5	2 1 0 2 0 2 10 10	2 4 1 7 0 3	12 15 17 12 0 4 0 67 Peri	1 0 3 6 1 1 15 15 iod b	0 0 1 1 0 2 0 4 echn y Pe	0 1 1 1 0 4 iical eriod t 2 i 4	1 0 0 0 3 Foul	0 0 0 2 3 Is::N	1 -11 -3 -10 -8 -11 -10 ONE		FT% d FG% 3PT% FT% M FG% 3PT% FT%	4-4 15-32 3-11 5-8 26-58 6-22 9-12	27.3% 100% 46.9% 27.3% 62.5% 44.8% 27.3% 75.0%

NCAA					v	irgi 03/24	nia 1 Watso	ketball Fech 20 Cent 24 Mer	at l	Miar Coral C	mi (l Gable:	FL)								Attend	ance: 7,2
Virginia Tech - 74		Ro	cord: 13	3-9 (5-6)												0	ficials	Rayn	nie Styon	s, A.J. Des	ai, Sean H
virginia recir - 74		ne	FG	3P	FT	Be	bou	nds	Fo	uls					Blo	cks			Shooti	ng By P	eriod
NO. Name		Min	M-A	M-A	M-A	OR	DR	тот		FD	ΤР	AS	то	ST	BS	BA	+/-	1 st	FG%	14-30	46.7%
31 Robbie Bera	un F	29:33	4-5	1-2	1-2	2	1	3	2	2	10	3	0	0	1	0	-8	Ľ	3PT%	5-14	35.7%
15 Lynn Kidd	C	23:36	3-5	0-0	0-0	1	10	11	3	0	6	1	2	1	1	1	1		FT%	2-4	50%
0 Hunter Catt			6-13	5-11	2-3	1	0	1	4	5	19	3	0	0	0	0	-7	ond	FG%	14-28	50.09
2 MJ Collins	G	33:24	0-5	0-3	0-0	0	3	3	1	0	0	3	0	1	0	0	-4	~	3PT%	6-16	37.59
3 Sean Pedul	a G	35:41	8-18	3-10	2-6	2	3	5	4	4	21	5	7	1	0	0	-6		FT%	5-10	50%
34 Mylyjael Po	eat	15:09	3-4	0-0	2-3	0	1	1	4	2	8	Ő	1	2	0	1	-7	GM	FG%	28-58	48.39
23 Tyler Nickel		23:16	4-8	2-4	0-0	1	1	2	4	1	10	0	1	2	0	1	-6		3PT%	11-30	36.79
13 Jaydon You		01:58	0-0	0-0	0-0	0	0	0	0	0	0	0	0	0	0	0	-3		FT%	7-14	50.09
Team	9					0	2	2		-	0		0	-		-	-	L	Dead	Ball Reb	
Totals			28-58	11-30	7-14	7	21	28	22	14	74	15	11	7	2	3	-8				
									_				chn	ical	- Foul	s::N					
liami (FI) - 82		Re	cord: 14	5.7 (6.5)																	
Miami (FL) - 82		Re	cord: 15	5-7 (6-5) 3P	FT	Be	bou	nds	Fo	uls					Blo				Shooti	na Bv P	eriod
Miami (FL) - 82 NO. Name		Re					bou DR		-	uls FD	TP	AS	то	ST	Blo	CKS	+/-	1 st	Shooti FG%	ng By P 9-26	
	nier F	Min	FG	3P	FT				PF				TO	ST 1		cks		1 st			34.69
NO. Name		Min 26:17	FG M-A	3P M-A 0-0	FT M-A	OR 0	DR 7	тот 7	PF 5	FD 4	16	1	3	1	BS 1	cks BA	+/- 17	1 st	FG%	9-26	34.69 42.99
NO. Name 15 Norchad Or 0 Matthew Cla	eveland G	Min 26:17 32:44	FG M-A 5-7	3P M-A 0-0 1-2	FT M-A 6-6	OR	DR	тот	PF	FD		1	-	-	BS	CKS BA	+/- 17 3	Ĺ	FG% 3PT% FT%	9-26 3-7 5-6	34.69 42.99 83.39
NO. Name 15 Norchad Or 0 Matthew Ck 5 Wooga Pop	eveland G ar G	Min 26:17 32:44 34:05	FG M-A 5-7 4-9	3P M-A 0-0 1-2 1-2	FT M-A 6-6 6-6	0R 0 5 1	DR 7 8	тот 7 13	PF 5 3	FD 4 4	16 15	1 0 2	3 3 0	1	BS 1 0 0	cks BA 0	+/- 17 3 13	Ĺ	FG% 3PT% FT% FG%	9-26 3-7 5-6 15-27	34.69 42.99 83.39 55.69
NO. Name 15 Norchad Or 0 Matthew Ck 5 Wooga Pop 7 Kyshawn G	eveland G ar G	Min 26:17 32:44 34:05 34:03	FG M-A 5-7 4-9 1-5	3P M-A 0-0 1-2 1-2 2-2	FT M-A 6-6 6-6 4-4	0R 0 5 1 2	DR 7 8 3	тот 7 13 4	PF 5 3 1	FD 4 4 2	16 15 7	1 0 2 2	3 3 0 2	1 0 1	BS 1 0 0	cks BA 0 0	+/- 17 3 13 10	Ĺ	FG% 3PT% FT%	9-26 3-7 5-6 15-27 4-9	34.69 42.99 83.39 55.69 44.49
NO. Name 15 Norchad Or 0 Matthew Ck 5 Wooga Pop 7 Kyshawn G 24 Nijel Pack	eveland G ar G eorge G G	Min 26:17 32:44 34:05 34:03	FG M-A 5-7 4-9 1-5 5-8	3P M-A 0-0 1-2 1-2	FT M-A 6-6 6-6 4-4 4-5	0R 0 5 1	DR 7 8 3 3	тот 7 13 4 5	PF 5 3 1 1 1	FD 4 2 3	16 15 7 16	1 0 2	3 3 0	1 0 1 4 1	BS 1 0 0	cks BA 0 0 0	+/- 17 3 13 10 -2	2 nd	FG% 3PT% FT% FG% 3PT% FT%	9-26 3-7 5-6 15-27 4-9 22-23	34.6% 42.9% 83.3% 55.6% 44.4% 95.7%
NO. Name 15 Norchad Or 0 Matthew Cli 5 Wooga Pop 7 Kyshawn G 24 Nijel Pack 4 Bensley Jos	eveland G ar G eorge G G	Min 26:17 32:44 34:05 34:03 35:08	FG M-A 5-7 4-9 1-5 5-8 4-15	3P M-A 0-0 1-2 1-2 2-2 1-5	FT M-A 6-6 6-6 4-4 4-5 5-6	0R 0 5 1 2 0	DR 7 8 3 3 1	тот 7 13 4 5 1	PF 5 3 1	FD 4 4 2 3 5	16 15 7 16 14	1 0 2 2 2	3 3 0 2 2	1 0 1 4	BS 1 0 0 1 0	cks BA 0 0 0 1	+/- 17 3 13 10 -2 8	2 nd	FG% 3PT% FT% FG% 3PT% FT% FG%	9-26 3-7 5-6 15-27 4-9 22-23 24-53	34.69 42.99 83.39 55.69 44.49 95.79 45.39
NO. Name 15 Norchad Or 0 Matthew Ck 5 Wooga Pop 7 Kyshawn G 24 Nijel Pack 4 Bensley Jos 10 Paul Djobet	eorge G eorge G eoph	Min 26:17 32:44 34:05 34:03 35:08 21:31	FG M-A 5-7 4-9 1-5 5-8 4-15 5-7	3P M-A 0-0 1-2 1-2 2-2 1-5 2-4 0-1	FT M-A 6-6 6-6 4-4 4-5 5-6 2-2	0R 0 5 1 2 0 1 0	DR 7 8 3 3 1 1	тот 7 13 4 5 1 2	PF 5 3 1 1 1 2 0	FD 4 4 2 3 5 2	16 15 7 16 14 14 0	1 0 2 2 2 1 0	3 3 0 2 2 0 0	1 0 1 4 1 0 0	BS 1 0 1 0 1 0 1 0	cks BA 0 0 1 1 0 0	+/- 17 3 13 10 -2 8 2	2 nd	FG% 3PT% FT% FG% 3PT% FT%	9-26 3-7 5-6 15-27 4-9 22-23	34.69 42.99 83.39 55.69 44.49 95.79 45.39 43.89
NO. Name 15 Norchad Or 0 Matthew Ck 5 Wooga Pop 7 Kyshawn G 24 Nijel Pack 4 Bensley Jos 10 Paul Djobet	eorge G eorge G eoph	Min 26:17 32:44 34:05 34:03 35:08 21:31 03:44	FG M-A 5-7 4-9 1-5 5-8 4-15 5-7 0-2	3P M-A 0-0 1-2 1-2 2-2 1-5 2-4	FT M-A 6-6 6-6 4-4 4-5 5-6 2-2 0-0	0R 0 5 1 2 0 1	DR 7 8 3 3 1 1 1 0	TOT 7 13 4 5 1 2 0	PF 5 3 1 1 1 2	FD 4 4 2 3 5 2 1	16 15 7 16 14 14	1 0 2 2 2 1	3 3 0 2 2 0	1 0 1 4 1 0	BS 1 0 0 1 0 1	Cks BA 0 0 0 1 1 1 0	+/- 17 3 13 10 -2 8	2 nd	FG% 3PT% FG% 3PT% FT% FG% 3PT% FT%	9-26 3-7 5-6 15-27 4-9 22-23 24-53 7-16 27-29	34.69 42.99 83.39 55.69 44.49 95.79 45.39 45.39 43.89 93.19
NO. Name 15 Norchad Or 0 Matthew Cli 5 Wooga Pop 7 Kyshawn G 24 Nijel Pack 4 Bensley Jos 10 Paul Djobet 1 Michael Nw	eorge G eorge G eoph	Min 26:17 32:44 34:05 34:03 35:08 21:31 03:44 05:10	FG M-A 5-7 4-9 1-5 5-8 4-15 5-8 4-15 5-7 0-2 0-0	3P M-A 0-0 1-2 1-2 2-2 1-5 2-4 0-1 0-0	FT M-A 6-6 4-4 4-5 5-6 2-2 0-0 0-0	OR 0 5 1 2 0 1 0 0 0	DR 7 8 3 3 1 1 0 0	TOT 7 13 4 5 1 2 0 0	PF 5 3 1 1 1 2 0 1	FD 4 4 2 3 5 2 1 1 1	16 15 7 16 14 14 0 0	1 0 2 2 2 1 0 0	3 3 0 2 2 0 0 0	1 0 1 4 1 0 0 0	BS 1 0 1 0 1 0 1 0 0 0	cks BA 0 0 0 1 1 0 0 0 0 0	+/- 17 3 13 10 -2 8 2 -2	2 nd	FG% 3PT% FG% 3PT% FT% FG% 3PT% FT%	9-26 3-7 5-6 15-27 4-9 22-23 24-53 7-16	34.69 42.99 83.39 55.69 44.49 95.79 45.39 45.39 43.89 93.19
15 Norchad Or 0 Matthew Cli 5 Wooga Pop 7 Kyshawn G 24 Nijel Pack 4 Bensley Jos 10 Paul Djobet 1 Michael Nw 23 AJ Casey	eorge G eorge G eoph	Min 26:17 32:44 34:05 34:03 35:08 21:31 03:44 05:10	FG M-A 5-7 4-9 1-5 5-8 4-15 5-8 4-15 5-7 0-2 0-0	3P M-A 0-0 1-2 1-2 2-2 1-5 2-4 0-1 0-0 0-0	FT M-A 6-6 4-4 4-5 5-6 2-2 0-0 0-0	OR 0 5 1 2 0 1 0 0 0 0 1	DR 7 8 3 1 1 0 0 1	TOT 7 13 4 5 1 2 0 0 0 1	PF 5 3 1 1 1 2 0 1	FD 4 4 2 3 5 2 1 1 0	16 15 7 16 14 14 0 0 0	1 0 2 2 2 1 0 0	3 3 0 2 2 0 0 0 1	1 0 1 4 1 0 0 0	BS 1 0 1 0 1 0 1 0 0 0	cks BA 0 0 0 1 1 0 0 0 0 0	+/- 17 3 13 10 -2 8 2 -2	2 nd	FG% 3PT% FG% 3PT% FT% FG% 3PT% FT%	9-26 3-7 5-6 15-27 4-9 22-23 24-53 7-16 27-29	34.6% 42.9% 83.3% 55.6% 44.4% 95.7% 45.3% 43.8% 93.1%
NO. Name 15 Norchad Or 0 Matthew Ck 5 Wooga Pop 7 Kyshawn G 24 Nijel Pack 4 Bensley Jos 10 Paul Djobet 1 Michael Nw 23 AJ Casey Team	eorge G eorge G eoph	Min 26:17 32:44 34:05 34:03 35:08 21:31 03:44 05:10	FG M-A 5-7 4-9 1-5 5-8 4-15 5-8 4-15 5-7 0-2 0-0 0-0	3P M-A 0-0 1-2 1-2 2-2 1-5 2-4 0-1 0-0 0-0	FT M-A 6-6 6-6 4-4 4-5 5-6 2-2 0-0 0-0 0-0 0-0	OR 0 5 1 2 0 1 0 0 0 0 1	DR 7 8 3 1 1 0 0 1 2	TOT 7 13 4 5 1 2 0 0 1 3	PF 5 3 1 1 1 2 0 1 0	FD 4 4 2 3 5 2 1 1 0	16 15 7 16 14 14 0 0 0 0	1 0 2 2 1 0 0 0 8	3 3 0 2 2 0 0 0 1 0 1 1	1 0 1 4 1 0 0 0 0 0 7	BS 1 0 1 0 1 0 0 0 0 3	cks BA 0 0 0 1 1 1 0 0 0 0 0	+/- 17 3 13 10 -2 8 2 -2 -9 8	2 nd	FG% 3PT% FG% 3PT% FT% FG% 3PT% FT%	9-26 3-7 5-6 15-27 4-9 22-23 24-53 7-16 27-29	34.6% 42.9% 83.3% 55.6% 44.4% 95.7% 45.3% 43.8% 93.1%
NO. Name 15 Norchad Or 0 Matthew Ck 5 Wooga Pop 7 Kyshawn G 24 Nijel Pack 4 Bensley Jos 10 Paul Djobet 1 Michael Nw 23 AJ Casey Team	sveland C ar C eorge C G eeph oko	Min 26:17 32:44 34:05 34:03 35:08 21:31 03:44 05:10 07:18	FG M-A 5-7 4-9 1-5 5-8 4-15 5-8 4-15 5-7 0-2 0-0 0-0	3P M-A 0-0 1-2 1-2 2-2 1-5 2-4 0-1 0-0 0-0	FT M-A 6-6 6-6 4-4 4-5 5-6 2-2 0-0 0-0 0-0 0-0	OR 0 5 1 2 0 1 0 0 0 0 1	DR 7 8 3 1 1 0 0 1 2	TOT 7 13 4 5 1 2 0 0 1 3	PF 5 3 1 1 1 2 0 1 0	FD 4 4 2 3 5 2 1 1 0	16 15 7 16 14 14 0 0 0 0	1 0 2 2 1 0 0 0 8	3 3 0 2 2 0 0 0 1 0 1 1	1 0 1 4 1 0 0 0 0 0 7	BS 1 0 1 0 1 0 0 0 0 3	cks BA 0 0 0 1 1 1 0 0 0 0 0 0	+/- 17 3 13 10 -2 8 2 -2 -9 8	2 nd	FG% 3PT% FG% 3PT% FT% FG% 3PT% FT%	9-26 3-7 5-6 15-27 4-9 22-23 24-53 7-16 27-29	34.6% 42.9% 83.3% 55.6% 44.4% 95.7% 45.3% 43.8% 93.1%
NO. Name 15 Norchad Or 0 Matthew Ck 5 Wooga Pop 7 Kyshawn G 24 Nijel Pack 4 Bensley Jos 10 Paul Djobet 1 Michael Nw 23 AJ Casey Team Totals	vveland G ar G sorge G keph oko VaT	Min 26:17 32:44 34:05 34:03 35:08 21:31 03:44 05:10 07:18 MIA	FG M-A 5-7 4-9 1-5 5-8 4-15 5-7 0-2 0-0 0-0 24-53	3P M-A 0-0 1-2 1-2 2-2 1-5 2-4 0-1 0-0 0-0 7-16	FT M-A 6-6 6-6 4-4 4-5 5-6 2-2 0-0 0-0 0-0 0-0 27-29 from	OR 0 5 1 2 0 1 0 0 0 0 1 10	DR 7 8 3 1 1 0 0 1 2 26	TOT 7 13 4 5 1 2 0 0 1 3	PF 5 3 1 1 1 2 0 1 0 1 1 4	FD 4 4 2 3 5 2 1 1 0 22	16 15 7 16 14 14 0 0 0 0 82	1 0 2 2 1 0 0 0 8	3 3 0 2 2 0 0 0 1 0 1 1 1 0 0	1 0 1 4 1 0 0 0 0 0 7 ical	BS 1 0 0 1 0 1 0 0 0 0 3 Foul	cks BA 0 0 0 1 1 1 0 0 0 0 0 0 2	+/- 17 3 13 10 -2 8 2 -2 -9 8	2 nd	FG% 3PT% FG% 3PT% FT% FG% 3PT% FT%	9-26 3-7 5-6 15-27 4-9 22-23 24-53 7-16 27-29	34.6% 42.9% 83.3% 55.6% 44.4% 95.7% 45.3% 43.8% 93.1%
NO. Name 15 Norchad Or 0 Matthew Ck 5 Wooga Pop 7 Kyshawn G 24 Nijel Pack 4 Bensley Joc 10 Paul Djobet 1 Michael Nw 23 AJ Casey Team Totals Biggest lead	eveland G ar G eorge G eeph oko VaT 10 (1 st 0:37) s	Min 26:17 32:44 34:05 34:03 35:08 21:31 03:44 05:10 07:18 MIA 9 (2 nd 0:	FG M-A 5-7 4-9 1-5 5-8 4-15 5-7 0-2 0-0 0-0 24-53 24-53	3P M-A 0-0 1-2 1-2 2-2 1-5 2-4 0-1 0-0 0-0 7-16 Points	FT M-A 6-6 6-6 4-4 4-5 5-6 2-2 0-0 0-0 0-0 0-0 27-29 from	OR 0 5 1 2 0 1 0 0 0 0 1 10	DR 7 8 3 1 1 1 0 0 1 2 26 //aT 13	TOT 7 13 4 5 1 2 0 0 1 3 36 MIA 14	PF 5 3 1 1 1 2 0 1 0 1 1 4	FD 4 4 2 3 5 2 1 1 0 22	16 15 7 16 14 14 0 0 0 0 82 82	1 0 2 2 1 0 0 0 0 8 8	3 3 0 2 2 0 0 0 1 0 1 1 1 0 0	1 0 1 4 1 0 0 0 0 0 7 ical	BS 1 0 0 1 0 1 0 0 0 0 3 Foul	cks BA 0 0 0 1 1 1 0 0 0 0 0 0 2	+/- 17 3 13 10 -2 8 2 -2 -9 8	2 nd	FG% 3PT% FG% 3PT% FT% FG% 3PT% FT%	9-26 3-7 5-6 15-27 4-9 22-23 24-53 7-16 27-29	34.69 42.99 83.39 55.69 44.49 95.79 45.39 45.39 43.89 93.19
NO. Name 15 Norchad Or 0 Matthew Ch 5 Wooga Pop 7 Kyshawn G 24 Nijel Pack 4 Bensley Jos 10 Paul Djobet 1 Michael Nw 23 AJ Casey Team Totals Biggest lead Best Scoring Ru	eveland C ar C eorge C eeph C ooko VaT 10 (1 st 0:37) i n 11(1 st 0:37) i	Min 26:17 32:44 34:05 34:03 35:08 21:31 03:44 05:10 07:18 MIA 9 (2 nd 0:	FG M-A 5-7 4-9 1-5 5-8 4-15 5-7 0-2 0-0 0-0 0-0 24-53 24-53 P T 47) P	3P M-A 0-0 1-2 1-2 2-2 1-5 2-4 0-1 0-0 0-0 7-16 Points to the second secon	FT M-A 6-6 6-6 4-4 4-5 5-6 2-2 0-0 0-0 0-0 0-0 0-0 27-29 27-29	0R 0 5 1 2 0 1 0 0 0 1 1 0 0 1 1 10	DR 7 8 3 1 1 0 0 1 2 26 VaT 13 32	TOT 7 13 4 5 1 2 0 0 1 3 36 MIA 14 26	PF 5 3 1 1 1 2 0 1 0 1 1 4	FD 4 4 2 3 5 2 1 1 0 22 22 Perio	16 15 7 16 14 14 0 0 0 82 0 d t	1 0 2 2 2 1 0 0 0 0 0 8 8 Te	3 3 0 2 2 0 0 0 1 0 0 1 1 0 11 echn eriod 2nd	1 0 1 4 1 0 0 0 0 0 7 ical	BS 1 0 1 0 1 0 1 0 0 0 0 5 Foul oring	cks BA 0 0 0 1 1 1 0 0 0 0 0 0 2	+/- 17 3 13 10 -2 8 2 -2 -9 8	2 nd	FG% 3PT% FG% 3PT% FT% FG% 3PT% FT%	9-26 3-7 5-6 15-27 4-9 22-23 24-53 7-16 27-29	34.69 42.99 83.39 55.69 44.49 95.79 45.39 45.39 43.89 93.19
NO. Name 15 Norchad Or 0 Matthew Ch 5 Wooga Pop 7 Kyshawn G 24 Nijel Pack 4 Bensley Jos 10 Paul Djobet 1 Michael Nw 23 AJ Casey Team Totals Biggest lead Best Scoring Ru Lead Changes	veland C ar C eorge C eph C oko 10 (1 st 0:37) g n 11(1 st 0:37) g 8 8	Min 26:17 32:44 34:05 34:03 35:08 21:31 03:44 05:10 07:18 MIA 9 (2 nd 0:	FG M-A 5-7 4-9 1-5 5-8 4-15 5-7 0-2 0-0 0-0 24-53 24-53 PT 47) F S	3P M-A 0-0 1-2 1-2 2-2 1-5 2-4 0-1 0-0 0-0 7-16 Points I Geomts I Curnov Paint Second	FT M-A 6-6 4-4 4-5 5-6 2-2 0-0 0-0 0-0 0-0 0-0 27-29 77-29	0R 0 5 1 2 0 1 0 0 0 1 1 0 0 1 1 10	DR 7 8 3 1 1 0 0 1 2 26 //aT 13 32 10	TOT 7 13 4 5 1 2 0 0 1 3 36 MIA 14 26 16	PF 5 3 1 1 1 2 0 1 0 1 1 4	FD 4 4 2 3 5 2 1 1 0 22	16 15 7 16 14 14 0 0 0 82 0 d t	1 0 2 2 2 1 0 0 0 0 8 Te	3 3 0 2 2 0 0 0 1 0 1 1 0 11 echn	1 0 1 4 1 0 0 0 0 0 7 ical	BS 1 0 1 0 1 0 1 0 0 0 1 0 0 0 5 Foul orring	cks BA 0 0 0 1 1 1 0 0 0 0 0 0	+/- 17 3 13 10 -2 8 2 -2 -9 8	2 nd	FG% 3PT% FG% 3PT% FT% FG% 3PT% FT%	9-26 3-7 5-6 15-27 4-9 22-23 24-53 7-16 27-29	34.6% 42.9% 83.3% 55.6% 44.4% 95.7% 45.3% 43.8% 93.1%
NO. Name 15 Norchad Or 0 Matthew Ch 5 Wooga Pop 7 Kyshawn G 24 Nijel Pack 4 Bensley Jos 10 Paul Djobet 1 Michael Nw 23 AJ Casey Team Totals Biggest lead Best Scoring Ru	eveland C ar C eorge C eeph C ooko VaT 10 (1 st 0:37) i n 11(1 st 0:37) i	Min 26:17 32:44 34:05 34:03 35:08 21:31 03:44 05:10 07:18 MIA 9 (2 nd 0:	FG M-A 5-7 4-9 1-5 5-8 4-15 5-7 0-2 0-0 0-0 0-0 24-53 24-53 F F	3P M-A 0-0 1-2 1-2 2-2 1-5 2-4 0-1 0-0 0-0 7-16 Points to the second secon	FT M-A 6-6 4-4 4-5 5-6 2-2 0-0 0-0 0-0 0-0 0-0 27-29 77-29	0R 0 5 1 2 0 1 0 0 0 1 1 0 0 1 1 10	DR 7 8 3 1 1 0 0 1 2 26 VaT 13 32	TOT 7 13 4 5 1 2 0 0 1 3 36 MIA 14 26	PF 5 3 1 1 1 2 0 1 0 1 1 4	FD 4 4 2 3 5 2 1 1 0 22 22 Perio	16 15 7 16 14 14 0 0 0 0 82 0 0 82	1 0 2 2 2 1 0 0 0 0 0 8 8 Te	3 3 0 2 2 0 0 0 1 0 0 1 1 0 11 echn eriod 2nd	1 0 1 4 1 0 0 0 0 0 7 ical	BS 1 0 1 0 1 0 1 0 0 0 1 0 0 0 5 Foul orring	cks BA 0 0 0 1 1 1 0 0 0 0 0 0	+/- 17 3 13 10 -2 8 2 -2 -9 8	2 nd	FG% 3PT% FG% 3PT% FT% FG% 3PT% FT%	9-26 3-7 5-6 15-27 4-9 22-23 24-53 7-16 27-29	34.6% 42.9% 83.3% 55.6% 44.4% 95.7% 45.3% 43.8% 93.1%

Game Time: 9:05 PM Game Duration: 2:18 Attendance: 8 925

GAME 24: FLORIDA STATE	GA	ME 24:	FLORIDA	STATE
------------------------	----	--------	----------------	-------

GAME 23: NOTRE DAME

NC	ZAA.				0		rgir	nia 1 I Pavi	sketba Fech ilion at t I-24 Me	at N he Jo	loti yce (re Da	ame	e Dami	e	0	fficials	s: Ted)	/alentin		Game Du Attend	me: 6:00 Ph ration: 2:0 ance: 7,39
/irgi	nia Tech - 66		Re	cord: 13		<i>_</i>													_			
				FG	3P	FT			nds	Fou		ΤР	AS	то	ST		cks	+/-			ng By Pe	
	Name		Min	M-A	M-A	M-A		DR		PF			-		-	BS	BA			FG%	15-26	57.7%
31	Robbie Beran	F	32:21	3-6	1-2	1-2	1	12	13	4	3	8	1	1	0	0	0	7		3PT%	6-11	54.5%
15	Lynn Kidd	С	15:32	1-3	0-0	0-0	1	0	1	3	1	2	0	0	0	0	0	-6		FT%	3-5	60%
0	Hunter Cattoor	G	35:07	7-16	4-11	0-0	0	2	2	1	2	18	2	1	1	0	0	-7	2nd	FG%	10-31	32.3%
2	MJ Collins	G	35:34	1-6	0-4	0-0	1	2	3	2	1	2	5	1	0	0	0	-13		3PT%	2-13	15.4%
3	Sean Pedulla	G	33:47	4-12	1-2	4-5	0	2	2	2	4	13	3	6	2	0	0	-3		FT%	5-6	83.3%
34	Mylyjael Poteat		18:32	6-8	0-0	2-3	3	2	5	2	2	14	1	2	0	0	0	-8	GM	FG%	25-57	43.9%
23	Tyler Nickel		20:46	3-5	2-4	1-1	0	1	1	2	1	9	1	0	0	0	0	-4		3PT%	8-24	33.3%
13	Jaydon Young		02:08	0-0	0-0	0-0	0	0	0	0	0	0	0	0	0	0	0	-1		FT%	8-11	72.7%
10	Brandon Rechsteiner		06:13	0-1	0-1	0-0	0	0	0	0	0	0	0	0	0	0	0	-5		Dead	Ball Rebo	unds: 2, 0
-																						
l ear	n						1	0	1			0		0								
Tea Tota				25-57	8-24	8-11		0 21	1 28	16	14	0 66	13	0 11	3	0	0	-8				
Tota			Re	25-57						16	14		-	11	•		-	-8 ONE				
Tota	ls		Re				7	21			14 uls	66	Т	11 echn	ical	Fou	-	ONE		Shootii	ng By Pe	eriod
rota otre	ls		Re	cord: 8-	16 (3-1	D)	7 7 R	21 8 bo	28				-	11	ical	Fou	ls::N			Shootin FG%	ng By Pe 14-31	eriod 45.2%
rota otre	Dame - 74	F		FG	16 (3-1 3P	D) FT	7 7 R	21 8 bo	28 unds	Fo	uls	66	Т	11 echn	ical	Fou	ls::N	ONE	1 st		5 / .	
Fota lotre NO.	Dame - 74	F	Min	FG M-A	16 (3-1 ЗР м-а) FT M-A	7 Re OR	21 eboi	28 unds TOT	Fo	uls	66 TP	Te AS	11 echn	ical ST	Fou Ble BS	IS::N DCKS BA	0NE +/-	1 st	FG%	14-31	45.2%
Tota lotre NO.	Dame - 74 Name Carey Booth		Min 24:26	FG M-A 3-5	16 (3-1 3P M-A 0-2) FT M-A 2-2	7 7 08 0	21 eboi DR 2	28 unds TOT 2	Fo PF 0	uls FD	66 TP 8	Te AS 1	11 echn TO 0	ical ST 0	Fou Blo BS 0	Is::N ocks BA 0	ONE +/- 14	1 st	FG% 3PT%	14-31 3-12	45.2% 25.0%
NO.	Dame - 74 Name Carey Booth Tae Davis	F	Min 24:26 25:04	FG M-A 3-5 1-4	3P M-A 0-2 0-0) FT M-A 2-2 1-2	7 7 08 0 1	21 eboi DR 2 2	28 unds TOT 2 3	Fo PF 0 3	uls FD 1	66 TP 8 3	T (11 echn TO 0 1	ical ST 0 1	Fou Blo BS 0 0	IS::N DCKS BA 0 0	+/- 14 -6	1 st 2 nd	FG% 3PT% FT%	14-31 3-12 4-4	45.2% 25.0% 100%
NO. 0 13 14	Dame - 74 Name Carey Booth Tae Davis Kebba Njie	F	Min 24:26 25:04 25:19	FG M-A 3-5 1-4 4-7	3P M-A 0-2 0-0 0-0	D) FT 2-2 1-2 3-3	7 7 08 0 1 3	21 21 2 2 2 3	28 unds TOT 2 3 6	Fo PF 0 3 3	uls FD 1 5	66 TP 8 3 11	Te AS 1 1 1	11 echn 0 1 2	ical ST 0 1 0	Fou Blo BS 0 0 0	Is::N BA 0 0 0	+/- 14 -6 9	1 st 2 nd	FG% 3PT% FT% FG%	14-31 3-12 4-4 13-24	45.2% 25.0% 100% 54.2%
NO. 13 14 3	Is Dame - 74 Name Carey Booth Tae Davis Kebba Njie Markus Burton	F G	Min 24:26 25:04 25:19 35:17	FG M-A 3-5 1-4 4-7 6-18	3P M-A 0-2 0-0 0-0 0-5) FT M-A 2-2 1-2 3-3 4-4	7 7 08 0 1 3 0	21 21 2 2 2 3 4	28 unds ToT 2 3 6 4	F0 PF 0 3 3 3	uls FD 1 1 5 5	66 TP 8 3 11 16	AS 1 1 1 8	11 echn 0 1 2 1	ical ST 0 1 0 6	Fou Bld BS 0 0 0 0	DCks BA 0 0 0 0	+/- 14 -6 9 3	1 st 2 nd	FG% 3PT% FT% FG% 3PT%	14-31 3-12 4-4 13-24 4-8	45.2% 25.0% 100% 54.2% 50.0%
NO. 13 14 3 11	Is Dame - 74 Name Carey Booth Tae Davis Kebba Njie Markus Burton Braeden Shrewsberry	F G	Min 24:26 25:04 25:19 35:17 32:33	Cord: 8- FG M-A 3-5 1-4 4-7 6-18 4-7	3P M-A 0-2 0-0 0-0 0-5 4-6) FT M-A 2-2 1-2 3-3 4-4 0-0	7 0R 0 1 3 0 0	21 21 2 2 3 4 5	28 unds TOT 2 3 6 4 5	Fo PF 0 3 3 3 0	uls FD 1 1 5 5 0	66 TP 8 3 11 16 12	AS 1 1 1 8 0	11 echn 0 1 2 1 1	0 1 0 1 1 0 1	Fou Blo BS 0 0 0 0 0 0 0	0 0 0 0 0 0 0 0 0 0	+/- 14 -6 9 3 2	1 st 2 nd GM	FG% 3PT% FT% FG% 3PT% FT%	14-31 3-12 4-4 13-24 4-8 9-13	45.2% 25.0% 100% 54.2% 50.0% 69.2%
NO. 0 13 14 3 11 1	Is Dame - 74 Name Carey Booth Tae Davis Kebba Njie Markus Burton Braeden Shrewsberry Julian Roper II	F G	Min 24:26 25:04 25:19 35:17 32:33 18:37	FG M-A 3-5 1-4 4-7 6-18 4-7 3-4	3P M-A 0-2 0-0 0-0 0-5 4-6 1-2	FT M-A 2-2 1-2 3-3 4-4 0-0 0-2	7 0 0 1 3 0 0 1	21 2 2 2 3 4 5 4	28 100 2 3 6 4 5 5	Fo PF 0 3 3 3 0 1	uls FD 1 5 5 0 2	66 TP 8 3 11 16 12 7	AS 1 1 1 8 0 1	11 echn 0 1 2 1 1 1	ical ST 0 1 0 6 1 0	Fou Blo BS 0 0 0 0 0 0 0 0 0 0	0 0 0 0 0 0 0 0 0 0 0 0 0 0	+/- 14 -6 9 3 2 3	1 st 2 nd GM	FG% 3PT% FT% FG% 3PT% FT% FG%	14-31 3-12 4-4 13-24 4-8 9-13 27-55	45.2% 25.0% 100% 54.2% 50.0% 69.2% 49.1%
NO. 0 13 14 3 11 1 25	Is Dame - 74 Name Carey Booth Tae Davis Kebba Njie Markus Burton Braeden Shrewsberry Julian Roper II Matt Zona	F G	Min 24:26 25:04 25:19 35:17 32:33 18:37 10:11	FG M-A 3-5 1-4 4-7 6-18 4-7 3-4 2-3	3P M-A 0-2 0-0 0-0 0-5 4-6 1-2 1-2) FT M-A 2-2 1-2 3-3 4-4 0-0 0-2 0-0	7 0R 0 1 3 0 0 1 2	21 DR 2 2 3 4 5 4 0	28 TOT 2 3 6 4 5 5 2	Fo PF 0 3 3 3 0 1 2	uls FD 1 5 5 0 2 0	66 TP 8 3 11 16 12 7 5	AS 1 1 1 8 0 1 0	11 echn 0 1 2 1 1 1 1 0	ical ST 0 1 0 6 1 0 0	Fou Bla BS 0 0 0 0 0 0 0 0 0 0 0 0 0	DCKS BA 0 0 0 0 0 0 0 0 0 0	+/- 14 -6 9 3 2 3 7	1 st 2 nd GM	FG% 3PT% FT% 5G% 3PT% FT% 3PT% FT%	14-31 3-12 4-4 13-24 4-8 9-13 27-55 7-20 13-17	45.2% 25.0% 100% 54.2% 50.0% 69.2% 49.1% 35.0%
0 0 13 14 3 11 1 25 20	Is Dame - 74 Name Carey Both Tae Davis Kebba Njie Markus Burton Braeden Shrewsberry Julian Roper Julian Roper Julian Roper Julian Roper J.R. Konieczny Logan Imes	F G	Min 24:26 25:04 25:19 35:17 32:33 18:37 10:11 11:15	Cord: 8- FG M-A 3-5 1-4 4-7 6-18 4-7 3-4 2-3 2-5	16 (3-11 3P M-A 0-2 0-0 0-0 0-5 4-6 1-2 1-2 0-2) FT M-A 2-2 1-2 3-3 4-4 0-0 0-2 0-0 0-0 0-0	7 7 0 0 1 3 0 0 1 2 0	21 DR 2 2 2 3 4 5 4 0 1	28 TOT 2 3 6 4 5 5 2 1	Fo PF 0 3 3 3 0 1 2 0	uls FD 1 5 5 0 2 0 0	66 8 3 11 16 12 7 5 4	AS 1 1 1 1 8 0 1 0 0	11 echn 0 1 2 1 1 1 1 0 0	ST 0 1 0 6 1 0 0 0	Fou Bla BS 0 0 0 0 0 0 0 0 0 0 0 0 0 0 0 0 0 0	DCks BA 0 0 0 0 0 0 0 0 0 0 0 0 0 0	+/- 14 -6 9 3 2 3 7 -1	1 st 2 nd GM	FG% 3PT% FT% 5G% 3PT% FT% 3PT% FT%	14-31 3-12 4-4 13-24 4-8 9-13 27-55 7-20 13-17	45.2% 25.0% 100% 54.2% 50.0% 69.2% 49.1% 35.0% 76.5%

27-55 7-20 13-17 8 26 34 14 16 74 14 8 8 0 0 8 Technical Fouls::NONE

	VT	ND							
			Points from	VT	ND	Perio	d by F	Period S	Scoring
	/	11 (2 nd 2:16)	Turnovers	5	12		1st	2nd	TOT
Best Scoring Run	11(1 st 1:58)	14(2 nd 17:33)	Paint	32	32		39	27	
Lead Changes		5	Second Chance	10	7	VI	39	27	66
Times Tied		6	Fast Breaks	8	11	ND	35	39	74
Time with Lead	13:34	20:54	Bench	23	24	ND	35	39	74

NC	'АА								24 Men							Offici	ials: B	il Covir	igton .	Jr., Tony H	lenderson	Earl Walt
-																						
lorid	la State - 75		Re	cord: 13	<u>, </u>	·												_	_			
	Name		Min	FG M-A	3P M-A	FT M-A		bou DR		Fou		ΤР	AS	то	ST	Blo BS	BA	+/-		Shootii FG%	14-23	eriod 60.94
2	Jamir Watkins	: F		M-A 7-9	M-A 3-3	M-A 9-11	Он 2	<u>р</u> н 4	6	₽⊧ 4	FD 7	26	4	3	2	вs 3	ва 0	-3	151	3PT%	4-8	50.04
5	De'Ante Greer			1-2	0-0	0-0	0	2	2	4	0	20	4	1	0	1	0	1		5P1%	4-0 7-11	63.6
11	Baba Miller	F		3-6	1-3	2-5	2	2	2	4	3	2	1	1	0	0	0	-6	on	d FG%	10-22	45.5
1	Jalen Warley	G		0-3	0-0	2-4	0	1	1	4	3	2	2	0	3	0	1	-4	2	3PT%	4-10	40.04
22	Darin Green J		6 26:26	4-8	3-6	3-3	0	2	2	4	2	14	1	1	1	0	0	-1		FT%	4-10	40.0 ⁴ 66.7 ⁴
3	Cameron Corl		23:12	4-5	0-0	0-1	1	1	2	2	2	8	1	2	1	0	0	-8	G	IFG%	24-45	53.39
10	Taylor Bol Boy		09:51	1-2	0-1	0-0	1	1	2	0	0	2	0	0	0	0	0	-2	Gn	3PT%	24-45 8-18	44.49
23	Primo Spears		19:49	2-6	1-4	1-2	0	2	2	5	2	6	2	3	2	0	0	-5		FT%	19-29	65.5%
20	Josh Nickelbe	arry	06:50	0-1	0-1	2-2	0	0	0	õ	1	2	0	0	1	õ	õ	-5	-		Ball Rebo	
0	Chandler Jack		15:14	1-2	0-0	0-0	0	1	1	1	0	2	2	0	0	0	0	-6		Deau	Sall Nebu	101105.3
33	Jaylan Gainey		08:33	1-1	0-0	0-1	0	1	1	1	1	2	0	1	0	0	0	-1				
Tean							0	1	1			0		1	-							
Tota	ls			24-45	8-18	19-29	6	17	23	26	21	75	13	13	10	4	1	-8				
					÷ .•		÷					. •										
													То	ohni		Eaul	01-1A1/					
/ii-	is Tesh 02				10 /6 -								Те	chni	cal	Foul	s::N	ONE				
/irgir	nia Tech - 83		Re	cord: 14			Be	aboi	inds	Eo	ule	1		1	1			ONE	_	Shootij	n By Pe	riod
-	nia Tech - 83 Name		Re	CORD: 14 FG M-A	-10 (6-1 3P M-A	/) FT M-A			inds דסד		uls FD	тр	Te AS	chni TO	1		S::No	DNE +/-	151	Shootii FG%	ng By Pe 11-26	
-		F	Min	FG	3P	FT						TP		1	1	Blo	ocks		1 st			42.39
NO. 31	Name	F	Min 13:53	FG M-A	3P M-A	FT M-A	OR	DR	тот	PF	FD		AS	то	ST	Blo	ocks BA	+/-	1 st	FG%	11-26	42.39 54.59
NO. 31	Name Robbie Beran	C	Min 13:53 28:40	FG M-A 1-4	3P M-A 0-2	FT M-A 0-0	оя 1	DR 3	тот 4	PF 4	FD 1	2	AS 0	то 0	ST 0	Blo BS	BA 1	+/-	Ĺ	FG% 3PT%	11-26 6-11	42.39 54.59 84.69
NO. 31 15	Name Robbie Beran Lynn Kidd	C	Min 13:53 28:40 38:36	FG M-A 1-4 4-9	3P M-A 0-2 0-0	FT M-A 0-0 4-6	0R 1 6	DR 3 9	тот 4 15	PF 4 0	FD 1 6	2 12	AS 0	TO 0 1	ST 0 0	Blo BS 1 0	BA 1	+/- 1 4	Ĺ	FG% 3PT% FT%	11-26 6-11 11-13	42.39 54.59 84.69 39.39
NO. 31 15 0	Name Robbie Beran Lynn Kidd Hunter Cattoo	r G	Min 13:53 28:40 38:36 25:16	FG M-A 1-4 4-9 6-12	3P M-A 0-2 0-0 4-6	FT M-A 0-0 4-6 4-4	0R 1 6 1	DR 3 9 3	тот 4 15 4	PF 4 0 1	FD 1 6 5	2 12 20	AS 0 1 3	TO 0 1 0	ST 0 0	Blo BS 1 0 0	BA 1 1 2	+/- 1 4 2	Ĺ	FG% 3PT% FT% FG%	11-26 6-11 11-13 11-28	42.39 54.59 84.69 39.39 41.79
NO. 31 15 0 2	Name Robbie Beran Lynn Kidd Hunter Cattoo MJ Collins	r G G G	Min 13:53 28:40 38:36 25:16	FG M-A 1-4 4-9 6-12 1-5	3P M-A 0-2 0-0 4-6 1-3	FT M-A 0-0 4-6 4-4 4-4	0R 1 6 1 0	DR 3 9 3 2	тот 4 15 4 2	PF 4 0 1 4	FD 1 6 5 2	2 12 20 7	AS 0 1 3 2	TO 0 1 0 3	ST 0 0 2	Blo BS 1 0 0 0	0 cks BA 1 1 2 0	+/- 1 4 2 12	2 ^{ne}	FG% 3PT% FT% FG% 3PT%	11-26 6-11 11-13 11-28 5-12	42.39 54.59 84.69 39.39 41.79 89.59
NO. 31 15 0 2 3	Name Robbie Beran Lynn Kidd Hunter Cattoo MJ Collins Sean Pedulla	r G G G	Min 13:53 28:40 38:36 325:16 29:30	FG M-A 1-4 4-9 6-12 1-5 2-9	3P M-A 0-2 0-0 4-6 1-3 1-3	FT M-A 0-0 4-6 4-4 4-4 14-16	OR 1 6 1 0 2	DR 3 9 3 2 2	TOT 4 15 4 2 4	PF 4 0 1 4 4 4	FD 1 6 5 2 11	2 12 20 7 19	AS 0 1 3 2 4	TO 0 1 0 3 4	ST 0 0 2 1	Blo BS 1 0 0 0	BA 1 1 2 0 0	+/- 1 4 2 12 10	2 ^{ne}	FG% 3PT% FT% FG% 3PT% FT%	11-26 6-11 11-13 11-28 5-12 17-19	42.39 54.59 84.69 39.39 41.79 89.59 40.79
NO. 31 15 0 2 3 34	Name Robbie Beran Lynn Kidd Hunter Cattoo MJ Collins Sean Pedulla Mylyjael Potea	r G G at	Min 13:53 28:40 38:36 25:16 29:30 10:27	FG M-A 1-4 4-9 6-12 1-5 2-9 0-1	3P M-A 0-2 0-0 4-6 1-3 1-3 0-0	FT M-A 0-0 4-6 4-4 4-4 14-16 0-0	0R 1 6 1 0 2 0	DR 3 3 2 2 2 0	тот 4 15 4 2 4 0	PF 4 0 1 4 4 0 0	FD 1 6 5 2 11 0	2 12 20 7 19 0	AS 0 1 3 2 4 0	TO 0 1 0 3 4 0	ST 0 0 2 1 1	Blo BS 1 0 0 0 0 0	BA 1 1 2 0 0 0	+/- 1 4 2 12 10 5	2 ^{ne}	FG% 3PT% FT% d FG% 3PT% FT% FT%	11-26 6-11 11-13 11-28 5-12 17-19 22-54	42.39 54.59 84.69 39.39 41.79 89.59 40.79 47.89
NO. 31 15 0 2 3 34 23	Name Robbie Beran Lynn Kidd Hunter Cattoo MJ Collins Sean Pedulla Mylyjael Potea Tyler Nickel	r G G at	Min 13:53 28:40 38:36 25:16 29:30 10:27 29:12	FG M-A 1-4 4-9 6-12 1-5 2-9 0-1 6-9	3P M-A 0-2 0-0 4-6 1-3 1-3 0-0 3-4	FT M-A 0-0 4-6 4-4 4-4 14-16 0-0 0-0	0R 1 6 1 0 2 0 1	DR 3 9 3 2 2 0 2	TOT 4 15 4 2 4 0 3	PF 4 0 1 4 4 0 2	FD 1 6 5 2 11 0 0	2 12 20 7 19 0 15	AS 0 1 3 2 4 0 0	TO 0 1 0 3 4 0 1	ST 0 0 2 1 1 2	Blo BS 1 0 0 0 0 0 0	0 BA 1 1 2 0 0 0 0 0 0	+/- 1 4 2 12 10 5 8	2 ^{ne}	FG% 3PT% FT% 4 FG% 3PT% FT% 3PT% 5T%	11-26 6-11 11-13 11-28 5-12 17-19 22-54 11-23	42.39 54.59 84.69 39.39 41.79 89.59 40.79 47.89 87.59
NO. 31 15 0 2 3 34 23 13	Name Robbie Beran Lynn Kidd Hunter Cattoo MJ Collins Sean Pedulla Mylyjael Potea Tyler Nickel Jaydon Young	r G G at Isteiner	Min 13:53 28:40 38:36 25:16 29:30 10:27 29:12 11:43	FG M-A 1-4 4-9 6-12 1-5 2-9 0-1 6-9 1-2	3P M-A 0-2 0-0 4-6 1-3 1-3 1-3 0-0 3-4 1-2	FT M-A 0-0 4-6 4-4 4-4 14-16 0-0 0-0 0-0 0-0	0R 1 6 1 0 2 0 1 0	DR 3 9 3 2 2 0 2 1	TOT 4 15 4 2 4 0 3 1	PF 4 0 1 4 4 0 2 1 1	FD 1 6 5 2 11 0 0 0	2 12 20 7 19 0 15 3	AS 0 1 3 2 4 0 0 0	TO 0 1 0 3 4 0 1 0	ST 0 0 2 1 1 2 0	Blo BS 1 0 0 0 0 0 0 0 0	0 BA 1 1 2 0 0 0 0 0 0 0 0	+/- 1 4 2 12 10 5 8 2	2 ^{ne}	FG% 3PT% FT% 4 FG% 3PT% FT% 3PT% 5T%	11-26 6-11 11-13 11-28 5-12 17-19 22-54 11-23 28-32	42.39 54.59 84.69 39.39 41.79 89.59 40.79 47.89 87.59
NO. 31 15 0 2 3 34 23 13 10	Name Robbie Beran Lynn Kidd Hunter Cattoo MJ Collins Sean Pedulla Mylyjael Poter Tyler Nickel Jaydon Young Brandon Rech John Camden	r G G at Isteiner	Min 13:53 28:40 38:36 25:16 29:30 10:27 29:12 11:43 08:47	FG M-A 1-4 4-9 6-12 1-5 2-9 0-1 6-9 1-2 1-2	3P M-A 0-2 0-0 4-6 1-3 1-3 1-3 0-0 3-4 1-2 1-2	FT M-A 0-0 4-6 4-4 4-4 14-16 0-0 0-0 0-0 0-0 0-0	0R 1 6 1 0 2 0 1 0 0 1 0 0 0	DR 3 9 3 2 2 0 2 1 0	TOT 4 15 4 2 4 0 3 1 0	PF 4 0 1 4 4 0 2 1 3	FD 1 6 5 2 11 0 0 0 0 0	2 12 20 7 19 0 15 3 3	AS 0 1 3 2 4 0 0 0 0 2	TO 0 1 0 3 4 0 1 0 1 0	ST 0 0 2 1 1 2 0 0	Blo BS 1 0 0 0 0 0 0 0 0 0 0 0	0 BA 1 1 2 0 0 0 0 0 0 0 0 0 0 0 0 0	+/- 1 4 2 12 10 5 8 2 -1	2 ^{ne}	FG% 3PT% FT% 4 FG% 3PT% FT% 3PT% 5T%	11-26 6-11 11-13 11-28 5-12 17-19 22-54 11-23 28-32	42.39 54.59 84.69 39.39 41.79 89.59 40.79 47.89 87.59
NO. 31 15 0 2 3 4 23 13 10 11	Name Robbie Beran Lynn Kidd Hunter Cattoo MJ Collins Sean Pedulla Mylyjael Potee Tyler Nickel Jaydon Young Brandon Rech John Camden n	r G G at Isteiner	Min 13:53 28:40 38:36 25:16 29:30 10:27 29:12 11:43 08:47	FG M-A 1-4 4-9 6-12 1-5 2-9 0-1 6-9 1-2 1-2	3P M-A 0-2 0-0 4-6 1-3 1-3 1-3 0-0 3-4 1-2 1-2	FT M-A 0-0 4-6 4-4 4-4 14-16 0-0 0-0 0-0 0-0 0-0	0R 1 6 1 0 2 0 1 0 0 0 0 2	DR 3 9 3 2 2 0 2 1 0 0 2 1 0 0	TOT 4 15 4 2 4 0 3 1 0 0 0	PF 4 0 1 4 4 0 2 1 3	FD 1 6 5 2 11 0 0 0 0 0	2 12 20 7 19 0 15 3 3 2	AS 0 1 3 2 4 0 0 0 0 2	TO 0 1 0 3 4 0 1 0 1 1 1	ST 0 0 2 1 1 2 0 0	Blo BS 1 0 0 0 0 0 0 0 0 0 0 0	0 BA 1 1 2 0 0 0 0 0 0 0 0 0 0 0 0 0	+/- 1 4 2 12 10 5 8 2 -1	2 ^{ne}	FG% 3PT% FT% 4 FG% 3PT% FT% 3PT% 5T%	11-26 6-11 11-13 11-28 5-12 17-19 22-54 11-23 28-32	42.39 54.59 84.69 39.39 41.79 89.59 40.79 47.89 87.59
NO. 31 15 0 2 3 4 23 13 10 11 Tean	Name Robbie Beran Lynn Kidd Hunter Cattoo MJ Collins Sean Pedulla Mylyjael Potee Tyler Nickel Jaydon Young Brandon Rech John Camden n	r G G at Isteiner	Min 13:53 28:40 38:36 25:16 29:30 10:27 29:12 11:43 08:47	FG M-A 1-4 4-9 6-12 1-5 2-9 0-1 6-9 1-2 1-2 1-2 0-1	3P M-A 0-2 0-0 4-6 1-3 1-3 1-3 0-0 3-4 1-2 1-2 0-1	FT M-A 0-0 4-6 4-4 4-4 14-16 0-0 0-0 0-0 0-0 0-0 2-2	0R 1 6 1 0 2 0 1 0 0 0 0 2	DR 3 9 3 2 2 0 2 1 0 0 0 0 0 0	TOT 4 15 4 2 4 0 3 1 0 0 2	PF 4 0 1 4 4 4 0 2 1 3 3 2	FD 1 6 5 2 11 0 0 0 0 1	2 12 20 7 19 0 15 3 3 2 0	AS 0 1 3 2 4 0 0 2 0 12	TO 0 1 0 3 4 0 1 0 1 1 0 1 1 1 0	ST 0 0 2 1 1 2 0 0 0 0 0 0	Blo BS 1 0 0 0 0 0 0 0 0 0 0 0 1	BA BA 1 1 2 0 0 0 0 0 0 0 0 0 0 0 0 0 0 0	+/- 1 4 2 12 10 5 8 2 -1 -3 8	2 ^{ne}	FG% 3PT% FT% 4 FG% 3PT% FT% 3PT% 5T%	11-26 6-11 11-13 11-28 5-12 17-19 22-54 11-23 28-32	42.39 54.59 84.69 39.39 41.79 89.59 40.79 47.89 87.59
NO. 31 15 0 2 3 4 23 13 10 11 Tean	Name Robbie Beran Lynn Kidd Hunter Cattoo MJ Collins Sean Pedulla Mylyjael Potee Tyler Nickel Jaydon Young Brandon Rech John Camden n	r G G at Isteiner	Min 13:53 28:40 38:36 25:16 29:30 10:27 29:12 11:43 08:47	FG M-A 1-4 4-9 6-12 1-5 2-9 0-1 6-9 1-2 1-2 1-2 0-1 22-54	3P M-A 0-2 0-0 4-6 1-3 1-3 0-0 3-4 1-2 1-2 0-1 11-23	FT M-A 0-0 4-6 4-4 14-16 0-0 0-0 0-0 0-0 0-0 2-2 28-32	0R 1 6 1 0 2 0 1 0 0 0 0 2 13	DR 3 9 3 2 2 0 2 1 0 0 0 0 2 2 1 0 0 0 2 2	TOT 4 15 4 2 4 0 3 1 0 0 2 35	PF 4 0 1 4 4 0 2 1 3 2 21	FD 1 6 5 2 11 0 0 0 1 26	2 12 20 7 19 0 15 3 3 2 0 83	AS 0 1 3 2 4 0 0 2 0 2 0 12 Te	TO 0 1 0 3 4 0 1 1 0 11 0 11 chni	ST 0 0 2 1 1 2 0 0 0 0 0 0 6 cal	Blo BS 1 0 0 0 0 0 0 0 0 0 0 0 0 1 Foul	bocks BA 1 1 2 0 0 0 0 0 0 0 0 0 0 0 0 0	+/- 1 4 2 12 10 5 8 2 -1 -3 8	2 ^{ne}	FG% 3PT% FT% 4 FG% 3PT% FT% 3PT% 5T%	11-26 6-11 11-13 11-28 5-12 17-19 22-54 11-23 28-32	42.39 54.59 84.69 39.39 41.79 89.59 40.79 47.89 87.59
NO. 31 15 0 2 3 4 23 13 10 11 Tean Tota	Name Robbie Beran Lynn Kidd Hunter Cattoo MJ Collins Sean Pedulla Mylyjael Potea Tyler Nickel Jaydon You Jaydon You John Camden m Is	r G G at Insteiner	Min 13:53 28:40 38:36 25:16 29:30 10:27 29:12 11:43 08:47 03:56 Hokie	FG M-A 1-4 4-9 6-12 1-5 2-9 0-1 6-9 1-2 1-2 1-2 0-1 22-54 98	3P M-A 0-2 0-0 4-6 1-3 1-3 1-3 0-0 3-4 1-2 1-2 0-1 11-23 Points	FT M-A 0-0 4-6 4-4 4-4 14-16 0-0 0-0 0-0 0-0 0-0 2-2 28-32 28-32	0R 1 6 1 0 2 0 1 0 0 0 0 2 13	DR 3 9 3 2 2 0 2 2 1 0 0 2 1 0 0 2 2 1 0 0 2 2 1 0 0 0 0	TOT 4 15 4 2 4 0 3 1 0 0 2 35 s Hc	PF 4 0 1 4 4 4 0 2 1 3 2 2 1 3 2 2 1 21	FD 1 6 5 2 11 0 0 0 1 26	2 12 20 7 19 0 15 3 3 2 0 83	AS 0 1 3 2 4 0 0 2 0 2 0 12 Te	TO 0 1 0 3 4 0 1 1 0 11 11 0 11 0 11 0 11 0 11 0 1 1 0 0 1 1 0 0 1 1 0 0 1 1 0 0 1 1 0 0 1 1 0 0 1 1 0 0 1 1 0 0 1 1 0 0 1 1 0 0 1 1 0 0 1 1 0 0 1 1 0 0 0 1 1 0 0 1 1 0 0 1 1 0 0 1 1 0 0 1 0 0 1 1 1 0 0 1 1 1 0 0 1 1 1 0 0 1 1 1 0 0 1 1 1 0 1 1 1 1 1 1 1 1 1 1 1 1 1	ST 0 0 2 1 1 2 0 0 0 0 0 0 0 0 0 0 0 0 0 0	Blo BS 1 0 0 0 0 0 0 0 0 0 0 0 1 Foul	Pocks BA 1 1 2 0 0 0 0 0 0 0 0 0 0 0 0 0 0 0 0 0	+/- 1 4 2 12 10 5 8 2 -1 -3 8	2 ^{ne}	FG% 3PT% FT% 4 FG% 3PT% FT% 3PT% 5T%	11-26 6-11 11-13 11-28 5-12 17-19 22-54 11-23 28-32	42.39 54.59 84.69 39.39 41.79 89.59 40.79 47.89 87.59
NO. 31 15 0 2 3 4 23 13 10 11 Tean Tota Bigg	Name Robbie Beran Lynn Kidd Hunter Cattoo MJ Collins Sean Pedulla Mylyjael Potea Tyler Nickel Jaydon Young Brandon Rech John Camden m Is	r G G at Insteiner 4 (1 st 17:24)	Min 13:53 28:40 38:36 25:16 29:30 10:27 29:12 11:43 08:47 03:56 Hokie 11 (2 nd	FG M-A 1-4 4-9 6-12 1-5 2-9 0-1 6-9 1-2 1-2 0-1 22-54 22-54 85	3P M-A 0-2 0-0 4-6 1-3 1-3 0-0 3-4 1-2 1-2 0-1 11-23	FT M-A 0-0 4-6 4-4 4-4 14-16 0-0 0-0 0-0 0-0 0-0 2-2 28-32 28-32	0R 1 6 1 0 2 0 1 0 0 0 0 2 13	DR 3 9 3 2 2 0 2 1 0 0 0 0 2 2 1 0 0 0 2 2	TOT 4 15 4 2 4 0 3 1 0 0 2 35 Hc	PF 4 0 1 4 4 4 0 2 1 3 2 2 1 3 2 21 0 kies 23	FD 1 6 5 2 11 0 0 0 1 26	2 12 20 7 19 0 15 3 3 2 0 83	AS 0 1 3 2 4 0 0 2 0 2 0 12 Te	TO 0 1 0 3 4 0 1 1 0 11 0 11 chni	ST 0 0 2 1 1 2 0 0 0 0 0 0 6 cal	Blo BS 1 0 0 0 0 0 0 0 0 0 0 0 1 Foul	bocks BA 1 1 2 0 0 0 0 0 0 0 0 0 0 0 0 0	+/- 1 4 2 12 10 5 8 2 -1 -3 8	2 ^{ne}	FG% 3PT% FT% 4 FG% 3PT% FT% 3PT% 5T%	11-26 6-11 11-13 11-28 5-12 17-19 22-54 11-23 28-32	42.39 54.59 84.69 39.39 41.79 89.59 40.79 47.89 87.59
NO. 31 15 0 2 3 13 10 11 Tean Tota Bigg Best	Name Robbie Beran Lynn Kidd Hunter Cattoo MJ Collins Sean Pedulla Mylyjael Potes Jaydon Young Brandon Rect John Camden n Is sest lead Scoring Run	r G G at Insteiner 4 (1 st 17:24)	Min 13:53 28:40 38:36 25:16 29:30 10:27 29:12 11:43 08:47 03:56 Hokie 11 (2 nd 8(2 nd 16	FG M-A 1-4 4-9 6-12 1-5 2-9 0-1 6-9 1-2 1-2 1-2 0-1 22-54 22-54 22-54	3P M-A 0-2 0-0 4-6 1-3 1-3 0-0 3-4 1-2 1-2 0-1 11-23 Points Turnor Paint	FT M-A 0-0 4-6 4-4 4-4 14-16 0-0 0-0 0-0 0-0 0-0 2-2 28-32 28-32	OR 1 6 1 0 2 0 1 0 0 0 0 0 2 13	DR 3 9 3 2 2 0 2 1 0 2 1 0 0 2 2 1 0 0 2 2 1 0 0 2 2 1 0 0 2 2 7 7	TOT 4 15 4 2 4 0 3 1 0 0 2 35 HC	PF 4 0 1 4 4 4 0 2 1 3 2 2 1 3 2 2 1 21	FD 1 6 5 2 11 0 0 0 1 26	2 12 20 7 19 0 15 3 3 2 0 83	AS 0 1 3 2 4 0 0 2 0 12 Te od by	TO 0 1 0 3 4 0 1 1 0 11 11 0 11 0 11 0 11 0 11 0 1 1 0 0 1 1 0 0 1 1 0 0 1 1 0 0 1 1 0 0 1 1 0 0 1 1 0 0 1 1 0 0 1 1 0 0 1 1 0 0 1 1 0 0 1 1 0 0 1 1 0 0 0 1 1 0 0 1 1 0 0 1 1 0 0 1 1 0 0 1 0 0 1 1 1 0 0 1 1 1 0 0 1 1 1 0 0 1 1 1 0 0 1 1 1 0 1 1 1 1 1 1 1 1 1 1 1 1 1	ST 0 0 2 1 1 2 0 0 0 0 0 0 0 0 0 0 0 0 0 0	Blo BS 1 0 0 0 0 0 0 0 0 0 0 0 0 0 0 0 0 0 0	Pocks BA 1 1 2 0 0 0 0 0 0 0 0 0 0 0 0 0 0 0 0 0	+/- 1 4 2 12 10 5 8 2 -1 -3 8	2 ^{ne}	FG% 3PT% FT% 4 FG% 3PT% FT% 3PT% 5T%	11-26 6-11 11-13 11-28 5-12 17-19 22-54 11-23 28-32	42.39 54.59 84.69 39.39 41.79 89.59 40.79 47.89 87.59
NO. 31 15 0 2 3 34 23 13 10 11 Tean Tota Bigg	Name Robbie Beran Lynn Kidd Hunter Cattoo MJ Collins Sean Pedulla Mylyjael Potea Tyler Nickel Jaydon Young Brandon Rech John Camden m Is	Noles 4 (1 st 17:24)	Min 13:53 28:40 38:36 25:16 29:30 10:27 29:12 11:43 08:47 03:56 Hokia 11 (2 nd 16	FG M-A 1-4 4-9 6-12 1-5 2-9 0-1 6-9 1-2 1-2 1-2 0-1 22-54 22-54 22-54	3P M-A 0-2 0-0 4-6 1-3 1-3 0-0 3-4 1-2 1-2 0-1 11-23 Points Turnor Paint	FT M-A 0-0 4-6 4-4 14-16 0-0 0-0 0-0 0-0 2-2 28-32 28-32 28-32 cfrom vers	OR 1 6 1 0 2 0 1 0 0 0 2 13 13	DR 3 9 3 2 2 0 2 2 1 0 0 2 1 0 0 0 2 2 1 0 0 0 2 2 1 0 0 0 2 2 1 0 0 2 2 1 0 0 0 2 2 3 3 9 9 3 3 2 2 2 0 0 9 9 3 2 2 2 0 9 9 3 3 2 2 2 0 9 9 3 3 2 2 2 0 9 9 3 2 2 2 0 9 9 9 3 2 2 2 0 9 9 9 3 2 2 2 0 9 9 9 3 2 2 2 0 9 9 9 3 2 2 2 0 9 9 9 3 2 2 2 0 0 9 9 9 3 2 2 2 0 0 9 9 9 3 2 2 2 0 0 9 9 9 3 2 2 9 9 9 9 9 9 9 9 9 9 9 9 9 9	TOT 4 15 4 2 4 0 3 1 0 0 2 35 HC	PF 4 0 1 4 4 4 0 2 1 3 2 2 1 3 2 2 1 0 kies 23 16	FD 1 6 5 2 11 0 0 0 1 26	2 12 20 7 19 0 15 3 3 2 0 83 83	AS 0 1 3 2 4 0 0 2 0 12 Te od by es	TO 0 1 0 3 4 0 1 0 1 1 0 11 0 11 0 11 0 11 0 11 0 11 0 11 0 1 1 0 1 1 0 1 1 0 1 1 0 1 1 0 1 1 0 1 1 0 1 1 0 1 1 1 0 1 1 1 0 1 1 1 0 1 1 1 0 1 1 1 0 1 1 1 1 1 1 0 1 1 1 1 1 1 1 1 1 1 1 1 1	ST 0 0 2 1 1 2 0 0 0 0 0 0 0 0 0 0 0 0 0 0	Blo BS 1 0 0 0 0 0 0 0 0 0 0 0 0 0 0 0 0 0 0	BA 1 2 0 1 1 1 1 1 1 1 1 1 1 1 1	+/- 1 4 2 12 10 5 8 2 -1 -3 8	2 ^{ne}	FG% 3PT% FT% 4 FG% 3PT% FT% 3PT% 5T%	11-26 6-11 11-13 11-28 5-12 17-19 22-54 11-23 28-32	42.39 54.59 84.69 39.39 41.79 89.59 40.79 47.89 87.59

Official Basketball Box Score - Final Florida State at Virginia Tech

GAME 25: NORTH CAROLINA

GAME 26: VIRGINIA

Official Basketball Box Score - Final Game Time: 220 PM Virginia Tech at North Carolina Game Time: 220 PM 002172 Dans Smill-Genet, Chapti Hil	
2023-24 Men's Basketball Officials: Pat Driscoll, Raymie Styons, Greg Evans Virginia Tech - 61 Record: 14-11 (6-6)	
NO. Name FG 3P FT Rebounds Foul PA Store Store<	
15 Lynn Kidd C 15:21 5.7 0.0 1.1 1 1 2 4 2 11 0 0 0 0 2 FT% 5.7 7.1.4% 0 Hunter Cattoor G 34:07 3-10 1.6 4-4 0 4 2 4 11 3 2 0 0 -6 2 nd FG% 14:33 42.4%	
2 MJ Collins G 3901 7·15 2·6 2·2 0 3 2 1 18 3 1 0 1 3 3 1 0 1 3 3 1 0 1 3 3 1 1 0 1 3 3 1 1 0 1 3 3 1	
23 Tyler Nickel 27:40 5-8 4-6 0-0 0 1 1 0 14 1 1 1 3 0 -12 3PT% 7-26 26.9% 13 Jaydon Young 11:21 0-2 0-2 2-2 1 1 2 2 0 0 0 -8 FT% 18-20 90.0%	
5 Patrick Wessler 03:13 0-1 0-0 0-0 1 1 2 1 0 0 0 0 0 0 1 1 1 Dead Ball Rebounds: 3, 0 10 Brandon Rechsteiner 02:00 0-1 0-1 0-0 0	
Totals 28-67 7-26 18-20 8 23 31 19 18 11 3 6 5 3 5 -15 Technical Fouls::NONE	
North Carolina - 96 Record: 20-6 (12-3) FG 3P FT Rebounds Fouls TP AS TO ST Blocks +/- Shooting By Period NO. Name Min MA MA OR DR TOT PF FD TP AS TO ST BS BA +/- Shooting By Period	
5 Armando Bacot F 3024 11-16 0-0 3-3 4 8 12 3 4 25 1 1 1 0 13 397% 3-12 25.0% 55 Harrison Ingram F 36.07 4-11 0-4 4-5 5 12 1 1 1 1 1 3 397% 3-12 25.0% 55 Harrison Ingram F 36.07 4-11 0-4 4-5 5 12 1 0 0 1 14 FT% 11-13 84.6% 2 Elikor Cadeau G 232.04 4-7 0-2 0-0 2 2 1 1 1 1 14 FT% 11-13 84.6% 2 Elikor Cadeau G 232.04 4-7 0-2 0-2 2 1 8 4 0 0 0 19 EMP64 17.06 65.7% 65.7%	
3 Cormac Ryan G 31:50 4-11 4-7 4-4 1 1 2 3 2 16 2 0 1 1 0 15 3PT% 4-9 44.4% 4 RJ Davis G 35:35 6-13 3-8 5-6 1 1 2 3 6 20 5 2 0 1 1 5 FT% 8-10 80%	
24 JackLyn Withers 08:44 2-4 0-0 0-1 1 1 2 1 1 4 0 0 2 1 0 1 1 -1 33.3% 13 Jalen Washington 09:36 3-4 0-0 1-2 1 1 2 1 7 0 0 0 1 0 2 FT% 19-23 82.6%	
8 Paxson Wojcik 03:24 0-0 0-0 0	
Technical Fouls::NONE	
Biggest lead 5 (1 ^{s1} 18:25) 16 (2 nd 18:26) Best Scoring Run 6(1 ^{s1} 6:17) 11(2 nd 18:26) Paint 36 54 I I I I I I I I I I I I I I I I I I I	
Lead Changes 1 Second Chance 9 17 VI 39 42 81 Times Tied 1 Fast Breaks 2 6 UNC 50 46 96 Time with Lead 02:07 36:25 Bench 31 15 1 50 46 96	
GAME 27: PITT	GAME 28: SYRACUSE
GAME 27: PITT	GAME 28: SYRACUSE
GAME 27: PITT	GAME 28: SYRACUSE
GAME 27: PITT	GAME 28: SYRACUSE
GAME 27: PITT	GAME 28: SYRACUSE
GAME 27: PITT	GAME 28: SYRACUSE
GAME 27: PITT	GAME 28: SYRACUSE
GAME 27: PITT	GAME 28: SYRACUSE
GAME 27: PITT	GAME 28: SYRACUSE
GAME 27: PITT	GAME 28: SYRACUSE
GAME 27: PITT	GAME 28: SYRACUSE
GAME 27: PITT	GAME 28: SYRACUSE
GAME 27: PITT	GAME 28: SYRACUSE
GAME 27: PITT	GAME 28: SYRACUSE
GAME 27: PITT	GAME 28: SYRACUSE
GAME 27: PITT	GAME 28: SYRACUSE
GAME 27: PITT	GAME 28: SYRACUSE
GAME 27: PITT	GAME 28: SYRACUSE
GAME 27: PITT	GAME 28: SYRACUSE
GAME 27: PITT	GAME 28: SYRACUSE

BOX S	SCORES
GAME 29: WAKE FOREST	GAME 30: LOUISVILLE
GAME 31: NOTRE DAME	GAME 32: ACC TOURNAMENT
	•



HUNTER CATTOOR GR. • G • 6-3 • 200 ORLANDO, FLA. BISHOP MOORE



MJ COLLINS SO. • G • 6-4 • 195 CLOVER, S.C. COMBINE ACADEMY



SEAN PEDULLA JR. • G • 6-1 • 195 EDMOND, OKLA. EDMOND MEMORIAL



MEKHI LONG GR. • F • 6-7 • 200 BRYANS ROAD, MD. OLD DOMINION



PATRICK WESSLER R-FR. • C • 7-0 • 255 MATTHEWS, N.C. COMBINE ACADEMY



BRANDON RECHSTEINER FR. • G • 6-1 • 185 ACWORTH, GA. ETOWAH



JOHN CAMDEN R-SO. • F • 6-8 • 220 DOWNINGTOWN, PA. BREWSTER ACADEMY



JAYDON YOUNG FR. • G • 6-4 • 205 GOLDSBORO, N.C. GREENSBORO DAY SCHOOL



LYNN KIDD SR. • C • 6-10 • 235 GAINESVILLE, FLA. CLEMSON



TYLER NICKEL SO. • G/F • 6-7 • 220 HARRISONBURG, VA. NORTH CAROLINA



ROBBIE BERAN GR. • F • 6-9 • 215 RICHMOND, VA. NORTHWESTERN



MICHAEL WARD SO. • G • 6-2 • 175 BETHESDA, MD. WALT WHITMAN



MYLYJAEL POTEAT SR. • F • 6-9 • 265 REIDSVILLE, N.C. RICE



CONNER VENABLE FR. • G • 6-3 • 190 WASHINGTON, D.C. THE HEIGHTS SCHOOL



MIKE YOUNG Head Coach 5th Season



J.D. BYERS Assistant coach 1st season



KEVIN GILTNER Assistant Coach 5th Season



CHRISTIAN WEBSTER Assistant coach 8th season